Race 8: Carlton Draught Rating 0 - 56 Handicap - 1400m

24 January 2025 - 6:23PM



Track Rating: Good 4, Weather: Fine, Rail Position: +6m 1200m Chute, +9m Remainder



Section Field Time	es						Overall 1:25.55 (0:15.12)	L1200 1:10.43 (0:10.78)	L1000 0:59.65 (0:11.38)	L800 0:48.27 (0:11.73)	L600 0:36.54 (0:11.98)	L400 0:24.56 (0:11.91)	
Position	#	Horse/Jockey	Barrier	Top Speed [km/h]	Fastest Section	First 400m							Distance Travelled From Winner [m]
1	1	ELLIOTTO	8	68.5	0:10.88	0:26.24	1:25.55	1:10.19 [5]	0:59.31 [6]	0:47.90 [5]	0:36.22 [4]	0:24.45 [3]	
		Jacob Opperman		1400-1200	1200-1000		(0:15.36)	(0:10.88)	(0:11.41)	(0:11.68)	(0:11.77)	(0:11.80)	
2	8	TICK TOCK BOOM	3	66.9	0:10.96	0:26.20	1:25.60	1:10.36 [4]	0:59.40 [5]	0:47.99 [4]	0:36.22 [5]	0:24.43 [4]	-5
		Sairyn Fawke		1400-1200	1200-1000		(0:15.24)	(0:10.96)	(0:11.41)	(0:11.77)	(0:11.79)	(0:11.90)	
3	11	WE'VE GOTTA DEEL	2	66.9	0:11.02	0:26.44	1:25.76	1:10.34 [7]	0:59.32 [7]	0:47.91 [7]	0:36.15 [7]	0:24.41 [7]	-7
		Polly Brewster		1400-1200	1200-1000		(0:15.42)	(0:11.02)	(0:11.41)	(0:11.76)	(0:11.74)	(0:11.89)	
4	12	BRAZANO	5	67.1	0:10.92	0:26.61	1:25.83	1:10.14 [9]	0:59.22 [9]	0:47.72 [9]	0:36.02 [8]	0:24.36 [8]	-3
		Brooke King		1400-1200	1200-1000		(0:15.69)	(0:10.92)	(0:11.50)	(0:11.70)	(0:11.66)	(0:11.73)	
5	2	MORTGAGE MAN	11	67.8	0:10.88	0:26.69	1:25.88	1:10.07 [11]	0:59.19 [10]	0:47.76 [10]	0:36.04 [9]	0:24.21 [9]	-7
		Jason Holder		1400-1200	1200-1000		(0:15.81)	(0:10.88)	(0:11.43)	(0:11.72)	(0:11.83)	(0:11.72)	
6	9	EXALTED KATE	1	68.1	0:10.75	0:26.13	1:26.11	1:10.73 [6]	0:59.98 [4]	0:48.44 [6]	0:36.58 [6]	0:24.79 [6]	-3
		Justin Potter		1400-1200	1200-1000		(0:15.38)	(0:10.75)	(0:11.54)	(0:11.86)	(0:11.79)	(0:12.08)	
7	4	TESTA DEXTA	7	67.6	0:10.85	0:26.07	1:26.13	1:10.91 [3]	1:00.06 [3]	0:48.80 [2]	0:36.99 [2]	0:25.14 [1]	-3
		Alice Lindsay		1400-1200	1200-1000		(0:15.22)	(0:10.85)	(0:11.26)	(0:11.81)	(0:11.85)	(0:12.12)	
8	7	MERCURY FLYER	10	66.3	0:11.02	0:26.77	1:26.19	1:10.44 [10]	0:59.42 [11]	0:47.94 [11]	0:36.34 [10]	0:24.40 [10]	+1
		Tala Hutchinson		1400-1200	1200-1000		(0:15.75)	(0:11.02)	(0:11.48)	(0:11.60)	(0:11.94)	(0:11.83)	
9	5	VEE ROD	9	66.9	0:11.08	0:26.55	1:26.61	1:11.14 [8]	1:00.06 [8]	0:48.54 [8]	0:36.67 [11]	0:24.59 [11]	+4
		Alan Lai		1400-1200	1200-1000		(0:15.47)	(0:11.08)	(0:11.52)	(0:11.87)	(0:12.08)	(0:12.05)	
10	3	SWISSTA	4	68.2	0:10.89	0:26.03	1:27.01	1:11.87 [2]	1:00.98 [2]	0:49.73 [1]	0:38.00 [1]	0:25.96 [2]	-9
		Kayla Crowther		1400-1200	1200-1000		(0:15.14)	(0:10.89)	(0:11.25)	(0:11.73)	(0:12.04)	(0:12.37)	

Scratched: Cork Harbour (#6), Myrtle Creek (#10), Heidi Heidi Ho (#13)

Report Created: Fri 24 January 2025 19:13:58 GMT+11 (Note: Timing is based on positional data)

#

Saddle cloth number

DNF Did not finish

DNT Did not track

[] Position in running at each section and finish

- -:--- No data available at this section
- NA No data available
 - Background shading for fastest section





Race 8: Carlton Draught Rating 0 - 56 Handicap - 1400m

24 January 2025 - 6:23PM

Track Rating: Good 4, Weather: Fine, Rail Position: +6m 1200m Chute, +9m Remainder



RACIN	G SA

Section Field Tim	es						Overall 1:25.55 (0:15.12)	L1200 1:10.43 (0:10.78)	L1000 0:59.65 (0:11.38)	L800 0:48.27 (0:11.73)	L600 0:36.54 (0:11.98)	L400 0:24.56 (0:11.91)	
Position	#	Horse/Jockey	Barrier	Top Speed [km/h]	Fastest Section	First 400m							Distance Travelled From Winner [m]
11	14	CHIARO	6	68.2	0:10.79	0:25.90	1:27.04	1:11.93 [1]	1:01.14 [1]	0:49.70 [3]	0:37.87 [3]	0:25.80 [5]	-12
		Monika Wolanin		1400-1200	1200-1000		(0:15.11)	(0:10.79)	(0:11.44)	(0:11.83)	(0:12.07)	(0:12.36)	

Scratched: Cork Harbour (#6), Myrtle Creek (#10), Heidi Heidi Ho (#13)

Report Created: Fri 24 January 2025 19:13:58 GMT+11 (Note: Timing is based on positional data)

[] Position in running at each section and finish #

-:--- No data available at this section

NA No data available

Background shading for fastest section

DNF Did not finish

DNT Did not track



Saddle cloth number



Race 8: Carlton Draught Rating 0 - 56 Handicap - 1400m

24 January 2025 - 6:23PM

Track Rating: Good 4, Weather: Fine, Rail Position: +6m 1200m Chute, +9m Remainder



RACINGSA

L200 Section **Field Times** 0:12.65 (0:12.65)Position Horse/Jockev **Top Speed** First Distance # Barrier Fastest Margin **Travelled From** [km/h] Section 400m Winner [m] 1 ELLIOTTO 8 68.5 0:10.88 0:26.24 0:12.65 [1] 1:25.55 1 Jacob Opperman 1400-1200 1200-1000 (0:12.65) 2 8 TICK TOCK BOOM 3 66.9 0:10.96 0:26.20 0:12.53 [2] 0.29L -5 Sairyn Fawke 1400-1200 1200-1000 (0:12.53) 11 WE'VE GOTTA DEEL -7 2 66.9 0:11.02 0:26.44 0:12.52 [5] 1.29L 3 Polly Brewster 1400-1200 1200-1000 (0:12.52)12 BRAZANO 5 67.1 0:10.92 0:12.63 [4] 1.7L -3 4 0:26.61 Brooke King 1400-1200 1200-1000 (0:12.63) 2 MORTGAGE MAN 0:12.49 [6] 2.01L -7 11 67.8 0:10.88 0:26.69 5 (0:12.49) Jason Holder 1400-1200 1200-1000 9 EXALTED KATE 68.1 0:12.71 [7] 3.41L -3 6 1 0:10.75 0:26.13 Justin Potter 1400-1200 1200-1000 (0:12.71)7 4 TESTA DEXTA 7 67.6 0:10.85 0:26.07 0:13.02 [3] 3.5L -3 Alice Lindsay 1400-1200 1200-1000 (0:13.02)8 7 MERCURY FLYER 10 0:11.02 0:12.57 [10] 3.86L +1 66.3 0:26.77 Tala Hutchinson 1400-1200 1200-1000 (0:12.56)5 VEE ROD +4 9 9 66.9 0:11.08 0:26.55 0:12.54 [11] 6.41L Alan Lai 1400-1200 1200-1000 (0:12.54) 10 3 SWISSTA 4 68.2 0:10.89 0:26.03 0:13.59 [8] 8.82L -9 Kayla Crowther 1400-1200 1200-1000 (0:13.59)

Scratched: Cork Harbour (#6), Myrtle Creek (#10), Heidi Heidi Ho (#13)

Report Created: Fri 24 January 2025 19:13:58 GMT+11 (Note: Timing is based on positional data)

#

Position in running at each section and finish []

No data available at this section

No data available NA

Background shading for fastest section

DNF Did not finish

Saddle cloth number

DNT Did not track



Page 3/15

Race 8: Carlton Draught Rating 0 - 56 Handicap - 1400m

24 January 2025 - 6:23PM





Track Rating: Good 4, Weather: Fine, Rail Position: +6m 1200m Chute, +9m Remainder

Section Field Time	es						L200 0:12.65 (0:12.65)				
Position	#	Horse/Jockey	Barrier	Top Speed [km/h]	Fastest Section	First 400m		Margin			Distance Travelled From Winner [m]
11	14	CHIARO	6	68.2	0:10.79	0:25.90	0:13.44 [9]	9.01L			-12
		Monika Wolanin		1400-1200	1200-1000		(0:13.44)				

Scratched: Cork Harbour (#6), Myrtle Creek (#10), Heidi Heidi Ho (#13)

Report Created: Fri 24 January 2025 19:13:58 GMT+11 (Note: Timing is based on positional data)

[] Position in running at each section and finish #

-:--- No data available at this section

NA No data available

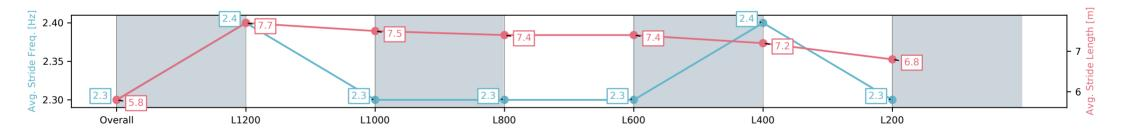
Background shading for fastest section

Saddle cloth numberDNF Did not finish

DNF Did not finish DNT Did not track



Horse/Jockey Name	ELLIOT	۲O/Jacob Opperman		Thomas Farms RC Murray Bridge SA - Professional					
Finish Rank	1		Sec.	Race 8	: Carlton Draught Rating 0 - 56 H	Handicap - 1400m			
Fastest Section Time (Section)	0:10.88 ((L1200)	m. S		24 January 2025 - 6:23PM	n	Murray Bridge		
Top Speed [km/h] (Section)	68.5 (Ov		RACING <mark>SA</mark>	Track R	ating: Good 4, Weather: Fine, Rail P	osition: +6m 1200m	Murray Bridge Racing Club		
Race State	Finished	1			Chute, +9m Remainder				
Section	Overall	L1200	L1000	L800	L600	L400	L200		
Section Times	1:25.55 [1] (0:15.36)		:59.31 [6] (0:11.41)	0:47.90 [5] (0:11.68)	0:36.22 [4] (0:11.77)	0:24.45 [3] (0:11.80)	0:12.65 [1] (0:12.65)		
Average Speed [km/h]	46.9	66.6	64.5	63.3	62.5	61.0	57.0		
Top Speed [km/h]	67.5	68.5	65.5	64.1	64.0	62.7	58.8		
Avg. Dist. to Rail [m]	9.4	3.9	4.9	5.3	5.5	7.0	8.3		
Avg. Stride Freq. [Hz]	2.3	2.4	2.3	2.3	2.3	2.4	2.3		
Avg. Stride Length [m]	5.8	7.7	7.5	7.4	7.4	7.2	6.8		
0 3 6 9 12 46 9 12	5 66.6	64.5 5.	63.3	<u>4</u> <u>62.5</u>	3 61.0	57.0	-60 -50 Speed [km/h]		
Overail	L1200	L1000	L800	L600	L400	L200			



Report Created: Fri 24 January 2025 19:14:00 GMT+11 (Note: Timing is based on positional data)

[] Ranking at each section and finish

-:--- No data available at this section



Horse/Jockey Name	TICK TO	CK BOOM/Sairyn Fawke		Thomas	Farms RC Murray Bridg	e SA - Professional	
Finish Rank	2			Race 8:	Carlton Draught Rating 0 -	56 Handicap - 1400m	-
Fastest Section Time (Section)	0:10.96 (L1200)	m		24 January 2025 - 6:2	23PM	Murrau Bridae
Top Speed [km/h] (Section)	66.9 (Ove	erall)	RACINO	GSA Track Ra	ting: Good 4, Weather: Fine, Ra	ail Position: +6m 1200m	Racing Club
Race State	Finished				Chute, +9m Remain	der	
Section	Overall	L1200	L1000	L800	L600	L400	L200
Section Times	1:25.60 [2] (0:15.24)	1:10.36 [4] (0:10.96)	0:59.40 [5] (0:11.41)	0:47.99 [4] (0:11.77)	0:36.22 [5] (0:11.79)	0:24.43 [4] (0:11.90)	0:12.53 [2] (0:12.53)
Average Speed [km/h]	47.2	66.0	64.3	62.2	62.1	60.5	57.4
Top Speed [km/h]	66.3	66.9	65.1	63.4	62.7	61.3	59.8
Avg. Dist. to Rail [m]	6.2	3.1	3.6	3.4	4.2	5.7	5.4
Avg. Stride Freq. [Hz]	2.2	2.3	2.2	2.2	2.2	2.2	2.2
Avg. Stride Length [m]	6.0	7.8	7.9	7.7	7.7	7.5	7.3
0 3 6 9 12 47.2 Overall	66.0 L1200	5 64.3 L1000	62.2 L800	5 62.1 L600	4 60.5 L400	2 57.4 L200	-60 -50 Page -200
2.25 - 2.20 - 2.2 2.20 - 2.2 Overall	2.3 7.8 L1200	2.2 L1000	2.2 L800	2.2 L600	2.2 L400	2.2 L200	Avg. Stride Length [m]

Report Created: Fri 24 January 2025 19:14:01 GMT+11 (Note: Timing is based on positional data)

[] Ranking at each section and finish

-:--- No data available at this section

NA No data available



Horse/Jockey Name	WE'VE G	OTTA DEEL/Polly Brewster		Thomas	Farms RC Murray Bridge	e SA - Professional	
Finish Rank	3			Race 8:	Carlton Draught Rating 0 - 5	56 Handicap - 1400m	
Fastest Section Time (Section)	0:11.02 (L1200)	hu hu	~	24 January 2025 - 6:2	3PM	Murrau Bridae
Top Speed [km/h] (Section)	66.9 (Ov	erall)	RACIN	G <mark>SA</mark> Track Ra	ting: Good 4, Weather: Fine, Ra	il Position: +6m 1200m	Murray Bridge Racing Club
Race State	Finished	I			Chute, +9m Remaine	der	
Section	Overall	L1200	L1000	L800	L600	L400	L200
Section Times	1:25.76 [3] (0:15.42)	1:10.34 [7] (0:11.02)	0:59.32 [7] (0:11.41)	0:47.91 [7] (0:11.76)	0:36.15 [7] (0:11.74)	0:24.41 [7] (0:11.89)	0:12.52 [5] (0:12.52)
Average Speed [km/h]	46.7	65.5	64.0	62.1	62.1	60.6	57.5
Top Speed [km/h]	66.3	66.9	65.4	63.5	63.1	63.2	59.9
Avg. Dist. to Rail [m]	5.6	2.8	2.8	2.7	3.4	2.9	3.4
Avg. Stride Freq. [Hz]	2.5	2.5	2.4	2.4	2.4	2.3	2.3
Avg. Stride Length [m]	5.3	7.3	7.3	7.3	7.3	7.2	7.0
0 3 6 9 12 0 46.7 0 Verall	65.5 7 L1200	7-64.0 L1000	7 62.1 L800	7 62.1 L600	7 <u>60.6</u> L400	57.5 L200	-60 [/w/] -50 Speed [km/h]
2.5 - 2.5 - 2.5 - 2.5 - 2.5 - 2.4 - 5.3 - 5.3	2.5	2.4	2.4	2.4	2.3	2.3	Avg. Stride Length [m]
Overall	L1200	L1000	L800	L600	L400	L200	

Report Created: Fri 24 January 2025 19:14:02 GMT+11 (Note: Timing is based on positional data)

[] Ranking at each section and finish

-:--- No data available at this section



Finish Rank Fastest Section Time (Section) Top Speed [km/h] (Section) Race State Section	4 0:10.92 (L 67.1 (Ove Finished Overall 1:25.83 [4]		RACING L1000		24 January 2025 - 6:2 24 January 2025 - 6:2 ing: Good 4, Weather: Fine, Ra Chute, +9m Remain	3PM il Position: +6m 1200m	Murray Bridge Racing Club
Top Speed [km/h] (Section) Race State	67.1 (Ove Finished Overall	rall)			24 January 2025 - 6:2 ing: Good 4, Weather: Fine, Ra	3PM il Position: +6m 1200m	Murray Bridge Racing Club
Race State	Finished Overall			G <mark>SA Track Rat</mark>	ing: Good 4, Weather: Fine, Ra	il Position: +6m 1200m	Racing Club
	Overall	L1200	1 1000		Chute, +9m Remain	dor	
Section		L1200	L 1000			1 <u>0</u> 1	
	1:25.83 [4]		21000	L800	L600	L400	L200
Section Times	(0:15.69)	1:10.14 [9] (0:10.92)	0:59.22 [9] (0:11.50)	0:47.72 [9] (0:11.70)	0:36.02 [8] (0:11.66)	0:24.36 [8] (0:11.73)	0:12.63 [4] (0:12.63)
Average Speed [km/h]	45.8	66.2	63.9	62.8	63.1	61.4	57.0
Top Speed [km/h]	65.8	67.1	65.5	63.6	64.5	64.4	59.2
Avg. Dist. to Rail [m]	7.6	2.8	4.1	3.8	5.5	8.4	10.6
Avg. Stride Freq. [Hz]	2.3	2.4	2.3	2.3	2.4	2.4	2.3
Avg. Stride Length [m]	5.6	7.6	7.6	7.4	7.3	7.1	7.0
0 3 6 9 12 - 45.8 Overall	9 L1200	63.9 9 L1000	9 9 L800	63.1 L600	61.4 L400	4 57.0 L200	-60 -50 Speed [km/m]
EXECUTE 2.40 - 2.35 - 2.30 - 2.3 - 5.6 Overall	2.4 7.6 L1200	2.3 L1000	2.3 L800	2.4 7.3 L600	2.4 7.1 L400	2.3 L200	Avg. Stride Length [m]

Report Created: Fri 24 January 2025 19:14:03 GMT+11 (Note: Timing is based on positional data)

[] Ranking at each section and finish

-:--- No data available at this section



Horse/Jockey Name	MORTGA	AGE MAN/Jason Holder		Thomas	Farms RC Murray Bridg	e SA - Professional	
Finish Rank	5		<u>Set</u>	Race 8:	Carlton Draught Rating 0 -	56 Handicap - 1400m	
Fastest Section Time (Section)	0:10.88 (L1200)	The second		24 January 2025 - 6:2	3PM	Murray Bridge
Top Speed [km/h] (Section)	67.8 (Ove		RACIN	IG <mark>SA</mark> Track Ra	ting: Good 4, Weather: Fine, Ra	il Position: +6m 1200m	Racing Club
Race State	Finished				Chute, +9m Remain	der	
Section	Overall	L1200	L1000	L800	L600	L400	L200
Section Times	1:25.88 [5] (0:15.81)	1:10.07 [11] (0:10.88)	0:59.19 [10] (0:11.43)	0:47.76 [10] (0:11.72)	0:36.04 [9] (0:11.83)	0:24.21 [9] (0:11.72)	0:12.49 [6] (0:12.49)
Average Speed [km/h]	45.5	66.2	64.0	62.3	61.6	61.5	57.6
Top Speed [km/h]	66.4	67.8	65.0	63.5	62.6	62.2	60.2
Avg. Dist. to Rail [m]	7.9	0.7	2.8	2.7	3.7	9.4	11.0
Avg. Stride Freq. [Hz]	2.2	2.4	2.3	2.3	2.3	2.4	2.3
Avg. Stride Length [m]	5.7	7.7	7.6	7.5	7.4	7.2	6.9
0 3 6 9 12 12 12 12 12 12 12 12 12 12	11	64.0 10	62.3 10	9	9	57.6	-60 Paads . bAA
Overall	L1200	L1000	L800	L600	L400	L200	् र
2.4 - 2.3 - 2.3 - 2.2 - 2.2 - 5.7	2.4 7.7	2.3	2.3	2.3	2.4	2.3 6.9	- 9 - Avg. Stride Length [m]
Overall	L1200	L1000	L800	L600	L400	L200	<

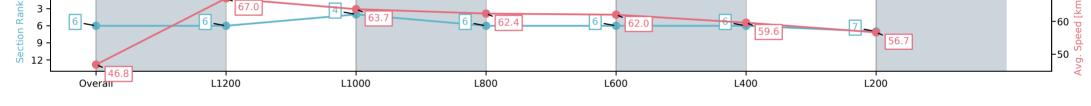
Report Created: Fri 24 January 2025 19:14:04 GMT+11 (Note: Timing is based on positional data)

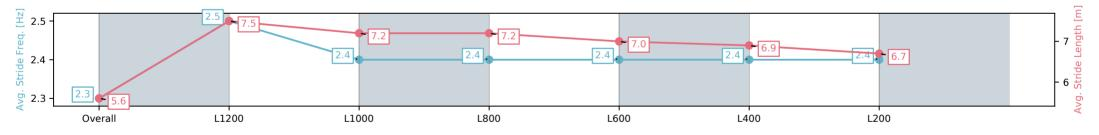
[] Ranking at each section and finish

-:--- No data available at this section



Horse/Jockey Name	EXALTED	KATE/Justin Potter		Thomas	Farms RC Murray Bridge	e SA - Professional	
Finish Rank	6			Race 8: 0	Carlton Draught Rating 0 - 5	56 Handicap - 1400m	-
Fastest Section Time (Section)	0:10.75 (L	_1200)	m	3	24 January 2025 - 6:2	3PM	Murrau Bridge
Top Speed [km/h] (Section)	68.1 (Ove	rall)	RACINGS	A Track Rat	ting: Good 4, Weather: Fine, Ra		Murray Bridge Racing Club
Race State	Finished				Chute, +9m Remaine		
Section	Overall	L1200	L1000	L800	L600	L400	L200
Section Times	1:26.11 [6] (0:15.38)	1:10.73 [6] (0:10.75)	0:59.98 [4] (0:11.54)	0:48.44 [6] (0:11.86)	0:36.58 [6] (0:11.79)	0:24.79 [6] (0:12.08)	0:12.71 [7] (0:12.71)
Average Speed [km/h]	46.8	67.0	63.7	62.4	62.0	59.6	56.7
Top Speed [km/h]	67.0	68.1	65.4	63.6	63.7	60.7	59.4
Avg. Dist. to Rail [m]	5.1	0.6	4.4	5.2	4.0	6.0	8.0
Avg. Stride Freq. [Hz]	2.3	2.5	2.4	2.4	2.4	2.4	2.4
Avg. Stride Length [m]	5.6	7.5	7.2	7.2	7.0	6.9	6.7
0	+						
	67.0	4 63.7	6 62.4	6 62.0	6 - 6		-60 p





Report Created: Fri 24 January 2025 19:14:05 GMT+11 (Note: Timing is based on positional data)

[] Ranking at each section and finish

-:--- No data available at this section



Horse/Jockey Name	TESTA D	EXTA/Alice Lindsay		Thomas	Farms RC Murray Bridg	ge SA - Professional	
Finish Rank	7			Race 8: 0	Carlton Draught Rating 0 -	56 Handicap - 1400m	
Fastest Section Time (Section)	0:10.85 (L	_1200)	m		24 January 2025 - 6:	23PM	Murray Bridge Racing Club
Fop Speed [km/h] (Section)	67.6 (Ove	rall)	RACIN	GSA Track Rat	Track Rating: Good 4, Weather: Fine, Rail Position: +6m 1200m		
Race State	Finished				Chute, +9m Remain	nder	
Section	Overall	L1200	L1000	L800	L600	L400	L200
Section Times	1:26.13 [7] (0:15.22)	1:10.91 [3] (0:10.85)	1:00.06 [3] (0:11.26)	0:48.80 [2] (0:11.81)	0:36.99 [2] (0:11.85)	0:25.14 [1] (0:12.12)	0:13.02 [3] (0:13.02)
Average Speed [km/h]	47.3	66.7	65.3	62.4	61.8	59.5	55.3
Top Speed [km/h]	66.6	67.6	66.6	63.5	62.7	61.5	58.3
Avg. Dist. to Rail [m]	8.1	3.5	4.2	4.5	4.3	5.7	6.9
Avg. Stride Freq. [Hz]	2.4	2.6	2.5	2.5	2.5	2.5	2.5
Avg. Stride Length [m]	5.4	7.2	7.2	7.0	6.8	6.5	6.2
0 3 6 9 9 12	66.7	3 65.3	262.4	61.8	1 59.5	3	-60 -50
Overaii	L1200	L1000	L800	L600	L400	L200	
2.6 - 2.5 - 2.4 - 2.4 - 5.4	2.6	2.5	2.5	2.5	2.5 6.5	2.5	- 7 - 6
Qverall	11200	11000	1800	1 600	1 400	1200	

L600

L400

L800

Report Created: Fri 24 January 2025 19:14:06 GMT+11 (Note: Timing is based on positional data)

L1200

L1000

[] Ranking at each section and finish

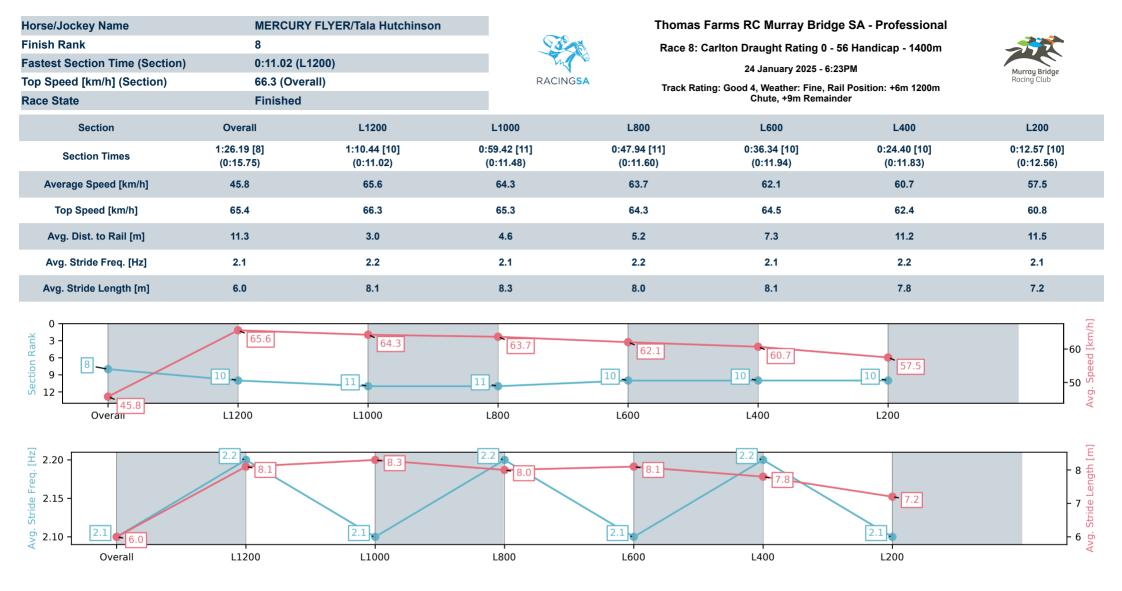
Overall

-:--- No data available at this section

NA No data available



L200

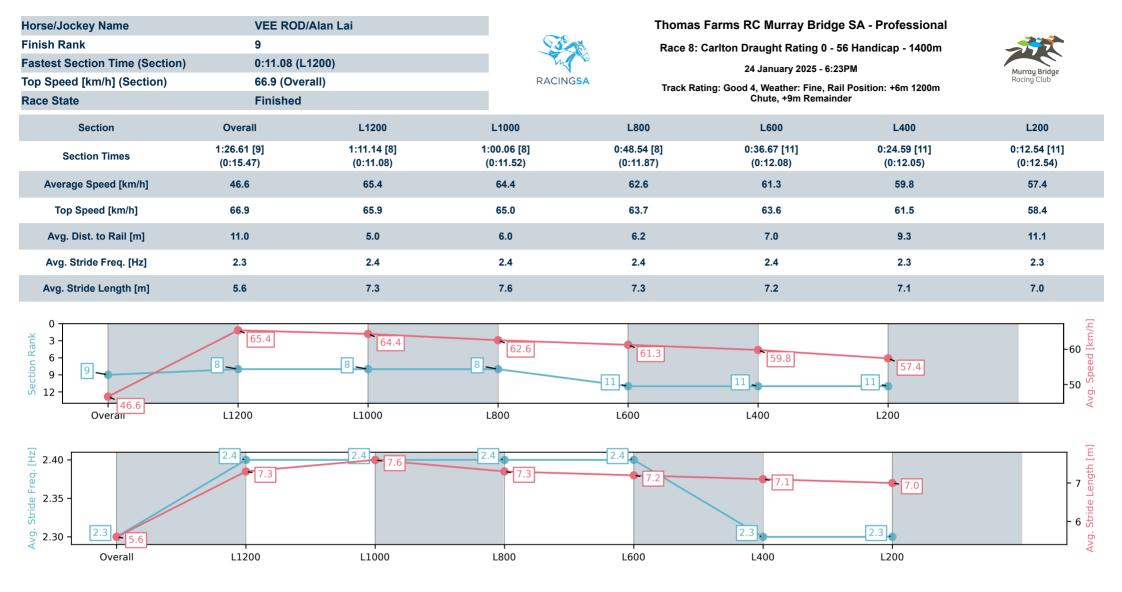


Report Created: Fri 24 January 2025 19:14:07 GMT+11 (Note: Timing is based on positional data)

[] Ranking at each section and finish

-:--- No data available at this section





- [] Ranking at each section and finish
- -:--- No data available at this section
- NA No data available



							
Horse/Jockey Name	SWISSTA	VKayla Crowther		Thomas F	Farms RC Murray Brido	je SA - Professional	
Finish Rank	10			Race 8: C	arlton Draught Rating 0 -	56 Handicap - 1400m	-
Fastest Section Time (Section)	0:10.89 (L	L1200)	m		24 January 2025 - 6:2	23PM	Murrau Bridae
Top Speed [km/h] (Section)	68.2 (Ove	erall)	RACIN	IG <mark>SA</mark> Track Rati	ng: Good 4, Weather: Fine, R		Racing Club
Race State	Finished				Chute, +9m Remain	der	
Section	Overall	L1200	L1000	L800	L600	L400	L200
Section Times	1:27.01 [10] (0:15.14)	1:11.87 [2] (0:10.89)	1:00.98 [2] (0:11.25)	0:49.73 [1] (0:11.73)	0:38.00 [1] (0:12.04)	0:25.96 [2] (0:12.37)	0:13.59 [8] (0:13.59)
Average Speed [km/h]	47.5	66.4	64.5	62.2	60.4	58.2	53.0
Top Speed [km/h]	68.2	67.2	66.1	63.8	61.5	60.2	56.0
Avg. Dist. to Rail [m]	7.2	3.0	2.2	2.1	2.5	4.2	5.3
Avg. Stride Freq. [Hz]	2.3	2.3	2.3	2.3	2.3	2.3	2.1
Avg. Stride Length [m]	5.6	7.9	7.8	7.6	7.2	7.2	6.9
0 3 - 6 - 9 - 10 - 21 2	2 66.4	64.5	62.2	1 - 60.4	2 58.2	8-53.0	-60 Page [km/h]
Overaii	L1200	L1000	L800	L600	L400	L200	∢
EH 2.3 - 2.3	2.3 7.9	2.3	2.3	2.3	2.3	6.9	- 8 - 4 - 2 - 4 - 4 - 4 - 4 - 4 - 4 - 4 - 4
Overall	L1200	L1000	L800	L600	L400	L200	Á.

Report Created: Fri 24 January 2025 19:14:09 GMT+11 (Note: Timing is based on positional data)

[] Ranking at each section and finish

-:--- No data available at this section



Horse/Jockey Name	CHIARO/	Monika Wolanin	Thomas Farms RC Murray Bridge SA - Professional				
Finish Rank	11 0:10.79 (L1200)			Race 8: C	Race 8: Carlton Draught Rating 0 - 56 Handicap - 1400m 24 January 2025 - 6:23PM		
Fastest Section Time (Section)			The second				
Top Speed [km/h] (Section) 68.2 (Overall)		RACIN	NG <mark>SA</mark> Track Rati	Track Rating: Good 4, Weather: Fine, Rail Position: +6m 1200m			
Race State	Finished				Chute, +9m Remain	der	
Section	Overall	L1200	L1000	L800	L600	L400	L200
Section Times	1:27.04 [11] (0:15.11)	1:11.93 [1] (0:10.79)	1:01.14 [1] (0:11.44)	0:49.70 [3] (0:11.83)	0:37.87 [3] (0:12.07)	0:25.80 [5] (0:12.36)	0:13.44 [9] (0:13.44)
Average Speed [km/h]	47.7	66.9	63.5	60.9	60.0	58.3	53.6
Top Speed [km/h]	67.6	68.2	65.1	62.4	61.1	59.5	55.5
Avg. Dist. to Rail [m]	8.4	3.3	1.7	0.5	2.4	5.7	5.9
Avg. Stride Freq. [Hz]	2.5	2.6	2.5	2.5	2.5	2.5	2.4
Avg. Stride Length [m]	5.3	7.1	7.1	6.9	6.4	6.5	6.3
0 3 6 9 12 12	1 66.9	63.5	60.9	3 60.0	58.3	53.6	-60 Peed [km/h]
Overaii	L1200	LIOOO	L800	L600	L400	L200	
EH 2.6 - 2.5 - 2.5 - 2.5 - 2.5 - 2.4 - 5.3	2.6	2.5	2.5	2.5 6.4	2.5	6.3	Avg. Stride Length [m]
✓ Overall	L1200	L1000	L800	L600	L400	L200	¥

L600

L400

L800

L1000

Report Created: Fri 24 January 2025 19:14:10 GMT+11 (Note: Timing is based on positional data)

L1200

[] Ranking at each section and finish

-:--- No data available at this section

NA No data available

Overall



L200