Thomas Farms RC Murray Bridge SA

Race 1: Magic Millions 8th March 2025 Maiden Plate - 900m

24 January 2025 - 2:08PM



Track Rating: Good 4, Weather: Fine, Rail Position: +6m 1200m Chute, +9m Remainder



	ection ield Time	es						Overall 0:53.17 (0:08.69)	L800 0:44.48 (0:10.75)	L600 0:33.73 (0:10.80)	L400 0:22.93 (0:11.05)	L200 0:11.88 (0:11.88)		
I	Position	#	Horse/Jockey	Barrier	Top Speed [km/h]	Fastest Section	First 400m						Margin	Distance Travelled From Winner [m]
	1	13	ARTISSI	4	68.1	0:10.88	0:25.39	0:53.17	0:44.27 [6]	0:33.31 [5]	0:22.38 [5]	0:11.50 [4]	0:53.17	
			Taylor Johnstone		800-600	400-200		(0:08.90)	(0:10.96)	(0:10.93)	(0:10.88)	(0:11.50)		
	2	8	WADAANA	3	69.6	0:10.75	0:24.89	0:53.29	0:44.61 [1]	0:33.86 [1]	0:23.05 [1]	0:12.00 [1]	0.79L	+2
			Felicity Atkinson		1000-800	800-600		(0:08.68)	(0:10.75)	(0:10.81)	(0:11.05)	(0:12.00)		
	3	5	HYDROSPHERE	2	70.8	0:10.82	0:25.21	0:53.33	0:44.61 [2]	0:33.54 [4]	0:22.72 [4]	0:11.75 [2]	1.04L	+3
			Ben Price		800-600	600-400		(0:08.72)	(0:11.07)	(0:10.82)	(0:10.97)	(0:11.75)		
	4	9	BRIMARVI ROSEMARIE	5	68.5	0:10.79	0:25.48	0:53.43	0:44.34 [10]	0:33.34 [9]	0:22.55 [8]	0:11.63 [8]	1.67L	-1
			Teagan Voorham		800-600	600-400		(0:09.09)	(0:11.00)	(0:10.79)	(0:10.92)	(0:11.63)		
	5	12	SO GRAND	7	68.7	0:10.92	0:25.37	0:53.45	0:44.56 [5]	0:33.54 [6]	0:22.61 [7]	0:11.69 [5]	1.79L	+3
			Brooke King		800-600	400-200		(0:08.89)	(0:11.02)	(0:10.93)	(0:10.92)	(0:11.69)		
	6	2	PIRATE	9	69.1	0:10.81	0:25.48	0:53.56	0:44.52 [9]	0:33.55 [7]	0:22.74 [6]	0:11.78 [7]	2.55L	+2
			Lachlan Neindorf		800-600	600-400		(0:09.04)	(0:10.97)	(0:10.81)	(0:10.96)	(0:11.78)		
	7	11	PRANCE 'N' BOW	12	68.3	0:10.97	0:25.86	0:53.60	0:44.56 [8]	0:33.46 [11]	0:22.42 [11]	0:11.45 [10]	2.77L	+4
			Rochelle Milnes		600-400	400-200		(0:09.04)	(0:11.10)	(0:11.04)	(0:10.97)	(0:11.45)		
	8	10	LAI FLIPPER	1	68.2	0:10.81	0:24.93	0:53.63	0:44.86 [4]	0:34.05 [3]	0:23.04 [3]	0:11.86 [6]	3.0L	-4
			Justin Potter		1000-800	800-600		(0:08.77)	(0:10.81)	(0:11.01)	(0:11.18)	(0:11.86)		
	9	7	ΤΟΤΕΜΟ ΗΑΥΑΙ	8	68.1	0:10.86	0:25.46	0:53.70	0:44.68 [7]	0:33.66 [8]	0:22.66 [9]	0:11.80 [9]	3.45L	+3
			Zoe Lloyd		600-400	400-200		(0:09.02)	(0:11.02)	(0:11.00)	(0:10.86)	(0:11.80)		
	10	14	PRINCESS NOW	6	69.1	0:10.82	0:24.98	0:53.77	0:45.04 [3]	0:34.22 [2]	0:23.19 [2]	0:12.13 [3]	3.86L	+2
			Polly Brewster		1000-800	800-600		(0:08.73)	(0:10.82)	(0:11.03)	(0:11.06)	(0:12.13)		

Scratched: Storming In (#3), Golde 'N' Fire (#4), Persian Jewel (#6), Pacific Jewel (#15), La Joya (#16)

Report Created: Fri 24 January 2025 15:17:21 GMT+11 (Note: Timing is based on positional data)

[] Position in running at each section and finish #

-:--- No data available at this section

NA No data available

Background shading for fastest section

DNF Did not finish **DNT** Did not track

Saddle cloth number





Thomas Farms RC Murray Bridge SA

Race 1: Magic Millions 8th March 2025 Maiden Plate - 900m

24 January 2025 - 2:08PM

Track Rating: Good 4, Weather: Fine, Rail Position: +6m 1200m Chute, +9m Remainder



Distance

Travelled From Winner [m] +4

Sectio Field T							Overall 0:53.17 (0:08.69)	L800 0:44.48 (0:10.75)	L600 0:33.73 (0:10.80)	L400 0:22.93 (0:11.05)	L200 0:11.88 (0:11.88)		
Positi	on #	Horse/Jockey	Barrier	Top Speed [km/h]	Fastest Section	First 400m	(0.00100)	(0110110)	(0110100)	(011100)	(011100)	I	Margin
11	1	KALBARRI	11	68.8	0:10.97	0:25.59	0:54.69	0:45.57 [11]	0:34.60 [10]	0:23.58 [10]	0:12.36 [11]		9.78L
		Jessica Tzaferis		1000-800	800-600		(0:09.12)	(0:10.97)	(0:11.02)	(0:11.22)	(0:12.36)		

Scratched: Storming In (#3), Golde 'N' Fire (#4), Persian Jewel (#6), Pacific Jewel (#15), La Joya (#16)

Report Created: Fri 24 January 2025 15:17:21 GMT+11 (Note: Timing is based on positional data)

#

[] Position in running at each section and finish

RACINGSA

-:--- No data available at this section

No data available NA

Background shading for fastest section

DNF Did not finish

DNT Did not track

Saddle cloth number



Horse/Jockey Name	ARTISSI/Taylor Johnsto	ne		Thomas Fa	arms RC Murray Bridge SA - Professional	
Finish Rank	1			Race 1: Magi	ic Millions 8th March 2025 Maiden Plate - 900m	
Fastest Section Time (Section)	0:10.88 (L400)		m. So		24 January 2025 - 2:08PM	Murrau Bridae
Top Speed [km/h] (Section)	68.1 (L800)		RACINGSA	Track Rating	g: Good 4, Weather: Fine, Rail Position: +6m 1200m	Murray Bridge Racing Club
Race State	Finished			_	Chute, +9m Remainder	
Section	Overall	L800	I	L600	L400	L200
Section Times	0:53.17 [1] (0:08.90)	0:44.27 [6] (0:10.96)		33.31 [5] 9:10.93)	0:22.38 [5] (0:10.88)	0:11.50 [4] (0:11.50)
Average Speed [km/h]	40.5	66.3		66.8	66.2	62.7
Top Speed [km/h]	63.7	67.6		68.1	67.6	64.3
Avg. Dist. to Rail [m]	3.7	3.2		3.9	9.4	9.6
Avg. Stride Freq. [Hz]	2.3	2.5		2.5	2.5	2.5
Avg. Stride Length [m]	4.4	7.3		7.3	7.1	6.9





Report Created: Fri 24 January 2025 15:17:22 GMT+11 (Note: Timing is based on positional data)

[] Ranking at each section and finish

-:--- No data available at this section



Horse/Jockey Name	WADAANA/Felicity Atki	nson		Thomas Far	ms RC Murray Bridge SA - Professional	
Finish Rank	2		Sec.	Race 1: Magic	Millions 8th March 2025 Maiden Plate - 900m	
Fastest Section Time (Section)	0:10.75 (L800)		m		24 January 2025 - 2:08PM	Murrau Bridge
Top Speed [km/h] (Section)	69.6 (Overall)		RACING <mark>SA</mark>	Track Rating:	Good 4, Weather: Fine, Rail Position: +6m 1200m	Murray Bridge Racing Club
Race State	Finished			-	Chute, +9m Remainder	
Section	Overall	L800		L600	L400	L200
Section Times	0:53.29 [2] (0:08.68)	0:44.61 [1] (0:10.75)		0:33.86 [1] (0:10.81)	0:23.05 [1] (0:11.05)	0:12.00 [1] (0:12.00)
Average Speed [km/h]	41.6	67.9		67.8	65.2	60.1
Top Speed [km/h]	66.5	69.6		68.4	67.5	62.8
Avg. Dist. to Rail [m]	3.4	4.3		4.1	4.2	3.6
Avg. Stride Freq. [Hz]	2.4	2.5		2.5	2.5	2.4
Avg. Stride Length [m]	4.4	7.3		7.4	7.2	7.0
0		1		1	1	70 [





Report Created: Fri 24 January 2025 15:17:22 GMT+11 (Note: Timing is based on positional data)

[] Ranking at each section and finish

-:--.- No data available at this section



Horse/Jockey Name	HYDROSPHERE/Ben Price			Thomas I	Farms RC Murray Bridge SA - Professional	
Finish Rank	3		Sec.	Race 1: Ma	igic Millions 8th March 2025 Maiden Plate - 900m	
Fastest Section Time (Section)	0:10.82 (L600)		m. so		24 January 2025 - 2:08PM	Murray Bridge
Top Speed [km/h] (Section)	70.8 (L800)		RACINGSA	Track Rati	ing: Good 4, Weather: Fine, Rail Position: +6m 1200m	Murray Bridge Racing Club
Race State	Finished				Chute, +9m Remainder	
Section	Overall	L800		L600	L400	L200
Section Times	0:53.33 [3] (0:08.72)	0:44.61 [2] (0:11.07)		0:33.54 [4] (0:10.82)	0:22.72 [4] (0:10.97)	0:11.75 [2] (0:11.75)
Average Speed [km/h]	41.4	66.2		68.0	65.6	61.2
Top Speed [km/h]	65.7	67.1		70.8	67.8	63.2
Avg. Dist. to Rail [m]	2.9	4.6		5.3	7.0	6.9
Avg. Stride Freq. [Hz]	2.4	2.5		2.6	2.5	2.5
Avg. Stride Length [m]	4.4	7.2		7.1	7.2	6.9





Report Created: Fri 24 January 2025 15:17:23 GMT+11 (Note: Timing is based on positional data)

[] Ranking at each section and finish

-:--- No data available at this section



Horse/Jockey Name	BRIMARVI ROSEMAR	IE/Teagan Voorham		Thomas F	arms RC Murray Bridge SA - Professional	
Finish Rank	4			Race 1: Mag	gic Millions 8th March 2025 Maiden Plate - 900m	
Fastest Section Time (Section)	0:10.79 (L600)		my so		24 January 2025 - 2:08PM	Murrau Bridge
Top Speed [km/h] (Section)	68.5 (L800)		RACINGSA	Track Ratir	g: Good 4, Weather: Fine, Rail Position: +6m 1200m	Murray Bridge Racing Club
Race State	Finished				Chute, +9m Remainder	
Section	Overall	L800		L600	L400	L200
Section Times	0:53.43 [4] (0:09.09)	0:44.34 [10] (0:11.00)		0:33.34 [9] (0:10.79)	0:22.55 [8] (0:10.92)	0:11.63 [8] (0:11.63)
Average Speed [km/h]	39.7	66.1		67.5	66.0	61.9
Top Speed [km/h]	64.2	67.7		68.5	68.1	64.8
Avg. Dist. to Rail [m]	3.9	3.1		2.8	5.6	5.3
Avg. Stride Freq. [Hz]	2.3	2.6		2.5	2.5	2.4
Avg. Stride Length [m]	4.4	7.2		7.4	7.3	7.0





Report Created: Fri 24 January 2025 15:17:24 GMT+11 (Note: Timing is based on positional data)

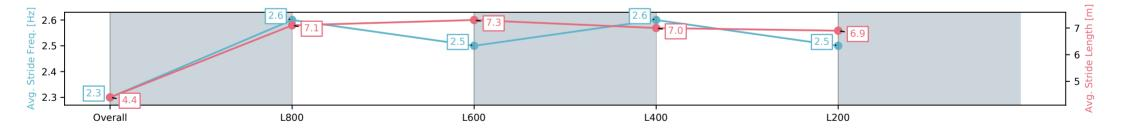
[] Ranking at each section and finish

-:--.-- No data available at this section



Horse/Jockey Name	SO GRAND/Brooke King			Thomas F	arms RC Murray Bridge SA - Professional	
Finish Rank	5			Race 1: Mag	gic Millions 8th March 2025 Maiden Plate - 900m	
Fastest Section Time (Section)	0:10.92 (L400)		m		24 January 2025 - 2:08PM	Murrau Bridge
Top Speed [km/h] (Section)	68.7 (L800)		RACINGSA	Track Ratin	g: Good 4, Weather: Fine, Rail Position: +6m 1200m	Murray Bridge Racing Club
Race State	Finished				Chute, +9m Remainder	
Section	Overall	L800		L600	L400	L200
Section Times	0:53.45 [5] (0:08.89)	0:44.56 [5] (0:11.02)):33.54 [6] (0:10.93)	0:22.61 [7] (0:10.92)	0:11.69 [5] (0:11.69)
Average Speed [km/h]	40.5	66.4		67.4	65.9	61.6
Top Speed [km/h]	64.4	68.0		68.7	68.6	64.7
Avg. Dist. to Rail [m]	5.2	5.0		5.8	12.2	14.1
Avg. Stride Freq. [Hz]	2.3	2.6		2.5	2.6	2.5
Avg. Stride Length [m]	4.4	7.1		7.3	7.0	6.9





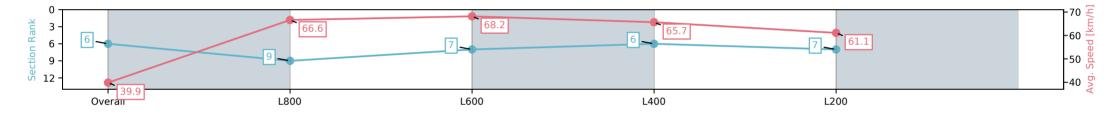
Report Created: Fri 24 January 2025 15:17:24 GMT+11 (Note: Timing is based on positional data)

[] Ranking at each section and finish

-:--.- No data available at this section



Horse/Jockey Name	PIRATE/Lachlan Neind	lorf		Thomas Farm	ns RC Murray Bridge SA - Professional	
Finish Rank	6			Race 1: Magic I	Millions 8th March 2025 Maiden Plate - 900m	
Fastest Section Time (Section)	0:10.81 (L600)		m. So		24 January 2025 - 2:08PM	Murray Bridge
Top Speed [km/h] (Section)	69.1 (L800)		RACINGSA	Track Rating: 0	Good 4, Weather: Fine, Rail Position: +6m 1200m	Murray Bridge Racing Club
Race State	Finished			-	Chute, +9m Remainder	
Section	Overall	L800	Le	600	L400	L200
Section Times	0:53.56 [6] (0:09.04)	0:44.52 [9] (0:10.97)		.55 [7] 0.81)	0:22.74 [6] (0:10.96)	0:11.78 [7] (0:11.78)
Average Speed [km/h]	39.9	66.6	6	8.2	65.7	61.1
Top Speed [km/h]	64.2	68.7	6	9.1	68.7	63.6
Avg. Dist. to Rail [m]	7.0	5.0	6	5.0	13.2	15.8
Avg. Stride Freq. [Hz]	2.2	2.4	2	2.5	2.5	2.4
Avg. Stride Length [m]	4.6	7.5	7	7.5	7.4	7.1





Report Created: Fri 24 January 2025 15:17:25 GMT+11 (Note: Timing is based on positional data)

[] Ranking at each section and finish

-:--.-- No data available at this section



Horse/Jockey Name	PRANCE 'N' BOW/Roc	helle Milnes		Thomas Fa	rms RC Murray Bridge SA - Professional	
Finish Rank	7			Race 1: Magio	c Millions 8th March 2025 Maiden Plate - 900m	
Fastest Section Time (Section)	0:10.97 (L400)		m		24 January 2025 - 2:08PM	Murray Bridge
Top Speed [km/h] (Section)	68.3 (L600)		RACINGSA	Track Rating	: Good 4, Weather: Fine, Rail Position: +6m 1200m	Murray Bridge Racing Club
Race State	Finished				Chute, +9m Remainder	
Section	Overall	L800		L600	L400	L200
Section Times	0:53.60 [7] (0:09.04)	0:44.56 [8] (0:11.10)		:33.46 [11] (0:11.04)	0:22.42 [11] (0:10.97)	0:11.45 [10] (0:11.45)
Average Speed [km/h]	40.0	66.4		66.7	65.6	62.9
Top Speed [km/h]	62.6	67.1		67.9	68.3	64.6
Avg. Dist. to Rail [m]	8.4	6.8		5.7	7.1	5.1
Avg. Stride Freq. [Hz]	2.3	2.6		2.5	2.5	2.5
Avg. Stride Length [m]	4.3	6.8		6.9	6.8	6.8





Report Created: Fri 24 January 2025 15:17:26 GMT+11 (Note: Timing is based on positional data)

[] Ranking at each section and finish

-:--- No data available at this section



Horse/Jockey Name	LAI FLIPPER/Justin Potter			Thomas	Farms RC Murray Bridge SA - Professional	
Finish Rank	8			Race 1: M	agic Millions 8th March 2025 Maiden Plate - 900m	
Fastest Section Time (Section)	0:10.81 (L800)		m		24 January 2025 - 2:08PM	Murrau Bridge
Top Speed [km/h] (Section)	68.2 (Overall)		RACING <mark>SA</mark>	Track Ra	ting: Good 4, Weather: Fine, Rail Position: +6m 1200m	Murray Bridge Racing Club
Race State	Finished				Chute, +9m Remainder	
Section	Overall	L800		L600	L400	L200
Section Times	0:53.63 [8] (0:08.77)	0:44.86 [4] (0:10.81)		0:34.05 [3] (0:11.01)	0:23.04 [3] (0:11.18)	0:11.86 [6] (0:11.86)
Average Speed [km/h]	40.9	67.0		65.6	64.4	60.7
Top Speed [km/h]	66.6	68.2		67.3	65.8	63.5
Avg. Dist. to Rail [m]	4.8	1.3		1.3	4.0	4.5
Avg. Stride Freq. [Hz]	2.4	2.6		2.5	2.5	2.4
Avg. Stride Length [m]	4.4	7.3		7.4	7.2	7.1





Report Created: Fri 24 January 2025 15:17:27 GMT+11 (Note: Timing is based on positional data)

[] Ranking at each section and finish

-:--- No data available at this section

NA No data available



Page 10/13

Horse/Jockey Name	TOTEMO HAYAI/Zoe L	loyd		Thomas Farms RC Murray Bridge SA - Profess	ional
Finish Rank	9			Race 1: Magic Millions 8th March 2025 Maiden Plate -	- 900m
Fastest Section Time (Section)	0:10.86 (L400)		my to	24 January 2025 - 2:08PM	Murray Bridge
Top Speed [km/h] (Section)	68.1 (L600)		RACING <mark>SA</mark>	Track Rating: Good 4, Weather: Fine, Rail Position: +6m 12	Murray Bridge Racing Club 200m
Race State	Finished			Chute, +9m Remainder	
Section	Overall	L800	L600	L400	L200
Section Times	0:53.70 [9] (0:09.02)	0:44.68 [7] (0:11.02)	0:33.66 [(0:11.00		0:11.80 [9] (0:11.80)
Average Speed [km/h]	40.0	66.4	66.9	66.3	61.1
Top Speed [km/h]	64.6	67.4	67.8	68.1	63.9
Avg. Dist. to Rail [m]	4.8	4.3	5.9	9.8	10.7
Avg. Stride Freq. [Hz]	2.4	2.6	2.5	2.5	2.4
Avg. Stride Length [m]	4.1	7.2	7.3	7.2	7.1





Report Created: Fri 24 January 2025 15:17:27 GMT+11 (Note: Timing is based on positional data)

[] Ranking at each section and finish

-:--.-- No data available at this section





Horse/Jockey Name	PRINCESS NOW/Polly Brewster			Thomas Fa		
Finish Rank	10			Race 1: Magi	ic Millions 8th March 2025 Maiden Plate - 900m	
Fastest Section Time (Section)	0:10.82 (L800)		my to		24 January 2025 - 2:08PM	Murray Bridge
Top Speed [km/h] (Section)	69.1 (Overall)		RACING <mark>SA</mark>	Track Rating	g: Good 4, Weather: Fine, Rail Position: +6m 1200m	Murray Bridge Racing Club
Race State	Finished				Chute, +9m Remainder	
Section	Overall	L800		L600	L400	L200
Section Times	0:53.77 [10] (0:08.73)	0:45.04 [3] (0:10.82)		0:34.22 [2] (0:11.03)	0:23.19 [2] (0:11.06)	0:12.13 [3] (0:12.13)
Average Speed [km/h]	41.3	67.8		66.6	65.1	59.3
Top Speed [km/h]	65.3	69.1		68.3	67.0	62.6
Avg. Dist. to Rail [m]	5.3	5.4		5.0	8.3	7.7
Avg. Stride Freq. [Hz]	2.4	2.5		2.5	2.5	2.4
Avg. Stride Length [m]	4.4	7.4		7.3	7.1	7.0





Report Created: Fri 24 January 2025 15:17:28 GMT+11 (Note: Timing is based on positional data)

[] Ranking at each section and finish

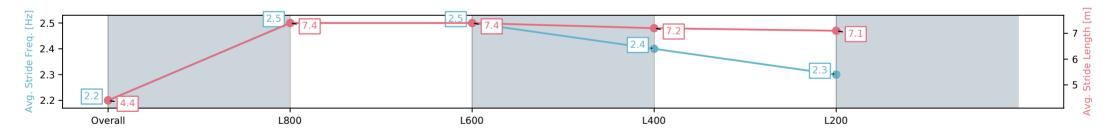
No data available at this section -:----





Horse/Jockey NameKALBARRI/Jessica TzaferisFinish Rank11		iferis	Thomas Farms RC Murray Bridge SA - Professional			
				Race 1: Magic Millions 8th March 2025 Maiden Plate - 900m		
Fastest Section Time (Section)	0:10.97 (L800)		m	24 January 2025 - 2:08PM		Murray Bridge
Top Speed [km/h] (Section)	68.8 (Overall)		RACINGSA	Track Rating: Good 4, Weather: Fine, Rail Position: +6m 1200m		Murray Bridge Racing Club
Race State	Finished				Chute, +9m Remainder	
Section	Overall	L800		L600	L400	L200
Section Times	0:54.69 [11] (0:09.12)	0:45.57 [11] (0:10.97)	0:34.60 [10] (0:11.02)		0:23.58 [10] (0:11.22)	0:12.36 [11] (0:12.36)
Average Speed [km/h]	39.7	66.8	67.1		64.2	58.2
Top Speed [km/h]	62.7	68.8	68.2		66.3	62.0
Avg. Dist. to Rail [m]	7.6	5.6	7.2		13.3	13.0
Avg. Stride Freq. [Hz]	2.2	2.5		2.5	2.4	2.3
Avg. Stride Length [m]	4.4	7.4		7.4	7.2	7.1





Report Created: Fri 24 January 2025 15:17:29 GMT+11 (Note: Timing is based on positional data)

[] Ranking at each section and finish

-:--.- No data available at this section

NA No data available



Page 13/13