## Thomas Farms RC Murray Bridge SA

Race 8: Aussie Twilight Races Fri 24th Jan Handicap - 1200m

11 January 2025 - 4:43PM



Track Rating: Good 4, Weather: Fine, Rail Position: +4m 1200m Chute, +7m Remainder



Section Field Tim	es						Overall 1:11.81 (0:14.32)	L1000 0:57.49 (0:10.86)	L800 0:46.63 (0:11.26)	L600 0:35.38 (0:11.66)	L400 0:23.72 (0:11.59)	L200 0:12.12 (0:12.12)		
Position	#	Horse/Jockey	Barrier	Top Speed [km/h]	Fastest Section	First 400m							Margin	Distance Travelled From Winner [m]
1	5	OAK PARK REBEL	10	67.1	0:11.09	0:25.95	1:11.81	0:56.96 [10]	0:45.86 [9]	0:34.77 [9]	0:23.28 [6]	0:12.02 [3]	1:11.81	
		Jason Holder		1000-800	800-600		(0:14.85)	(0:11.10)	(0:11.09)	(0:11.49)	(0:11.26)	(0:12.02)		
2	7	RUNAWAY STATEMENT	8	67.1	0:11.07	0:25.66	1:11.88	0:57.29 [5]	0:46.22 [7]	0:35.05 [6]	0:23.56 [4]	0:12.20 [1]	0.45L	+1
		Lachlan Neindorf		1000-800	1000-800		(0:14.59)	(0:11.07)	(0:11.17)	(0:11.49)	(0:11.36)	(0:12.20)		
3	16	KNIGHT DANCER	4	66.6	0:11.08	0:25.78	1:12.05	0:57.35 [7]	0:46.27 [8]	0:35.09 [8]	0:23.50 [7]	0:11.95 [8]	1.51L	-3
		Manoel Nunes		1000-800	1000-800		(0:14.70)	(0:11.08)	(0:11.18)	(0:11.59)	(0:11.55)	(0:11.95)		
4	3	GIVE SOME LIP	1	66.1	0:11.05	0:26.09	1:12.08	0:57.04 [11]	0:45.99 [11]	0:34.78 [11]	0:23.35 [10]	0:12.00 [7]	1.68L	-6
		Ben Price		1000-800	1000-800	1	(0:15.04)	(0:11.05)	(0:11.21)	(0:11.43)	(0:11.35)	(0:12.00)	1	
5	8	NARALINGA	5	66.6	0:11.26	0:25.97	1:12.15	0:57.44 [8]	0:46.18 [10]	0:34.90 [10]	0:23.42 [11]	0:12.13 [6]	2.12L	+0
		Kayla Crowther		1000-800	1000-800		(0:14.71)	(0:11.26)	(0:11.28)	(0:11.48)	(0:11.28)	(0:12.13)		
6	11	ROCKTAGON	2	67.0	0:10.96	0:25.62	1:12.27	0:57.61 [6]	0:46.65 [6]	0:35.44 [6]	0:23.70 [8]	0:12.28 [5]	2.88L	-4
		Justin Potter		1200-1000	1000-800		(0:14.66)	(0:10.96)	(0:11.21)	(0:11.74)	(0:11.42)	(0:12.28)	-	
7	14	IN THE DARKNESS	11	68.3	0:10.86	0:25.59	1:12.52	0:57.79 [9]	0:46.93 [5]	0:35.84 [4]	0:24.31 [3]	0:12.61 [4]	4.44L	+0
		Jessica Tzaferis		1200-1000	1000-800		(0:14.73)	(0:10.86)	(0:11.09)	(0:11.53)	(0:11.70)	(0:12.61)		
8	13	EROICA	6	66.7	0:10.96	0:25.44	1:12.57	0:58.09 [4]	0:47.13 [3]	0:36.07 [2]	0:24.48 [1]	0:12.82 [2]	4.76L	-1
		Jade Doyle		1000-800	1000-800		(0:14.48)	(0:10.96)	(0:11.06)	(0:11.59)	(0:11.66)	(0:12.82)		
9	12	VEXATIOUS DANCER	3	66.3	0:11.04	0:25.49	1:12.70	0:58.25 [3]	0:47.21 [4]	0:35.97 [5]	0:24.25 [5]	0:12.59 [9]	5.58L	-3
		Todd Pannell		1000-800	1000-800		(0:14.45)	(0:11.04)	(0:11.24)	(0:11.72)	(0:11.66)	(0:12.59)		
10	15	COSTLESS	9	66.6	0:10.86	0:25.17	1:12.84	0:58.53 [1]	0:47.67 [1]	0:36.41 [1]	0:24.67 [2]	0:12.72 [10]	6.4L	-3
		Teagan Voorham		1200-1000	1000-800		(0:14.31)	(0:10.86)	(0:11.26)	(0:11.74)	(0:11.95)	(0:12.72)		

## Scratched: Three Rings (#1), The Stalker (#2), High On Sugar (#4), Hot Off (#6), Kate's Tiara (#10)

Report Created: Sat 11 January 2025 17:38:26 GMT+11 (Note: Timing is based on positional data)

#

[] Position in running at each section and finish

- -:--- No data available at this section
- NA No data available
  - Background shading for fastest section

**DNF** Did not finish **DNT** Did not track

Saddle cloth number







## **Thomas Farms RC Murray Bridge SA**

Race 8: Aussie Twilight Races Fri 24th Jan Handicap - 1200m

11 January 2025 - 4:43PM

Track Rating: Good 4, Weather: Fine, Rail Position: +4m 1200m Chute, +7m Remainder



Sect Field	ion I Time	S						Overall 1:11.81 (0:14.32)	L1000 0:57.49 (0:10.86)	L800 0:46.63 (0:11.26)	L600 0:35.38 (0:11.66)	L400 0:23.72 (0:11.59)	L200 0:12.12 (0:12.12)		
Pos	ition	#	Horse/Jockey	Barrier	Top Speed [km/h]	Fastest Section	First 400m							Margin	Distance Travelled From Winner [m]
1	1	9	FLEETING CHANCE	7	67.0	0:10.95	0:25.28	1:16.14	1:01.80 [2]	0:50.85 [2]	0:39.49 [3]	0:27.43 [9]	0:14.56 [11]	27.08L	-7
			Dom Tourneur		1200-1000	1000-800		(0:14.34)	(0:10.95)	(0:11.36)	(0:12.06)	(0:12.87)	(0:14.56)		

Scratched: Three Rings (#1), The Stalker (#2), High On Sugar (#4), Hot Off (#6), Kate's Tiara (#10)

Report Created: Sat 11 January 2025 17:38:26 GMT+11 (Note: Timing is based on positional data)

#

[] Position in running at each section and finish

-:--- No data available at this section

RACINGSA

No data available NA

Background shading for fastest section

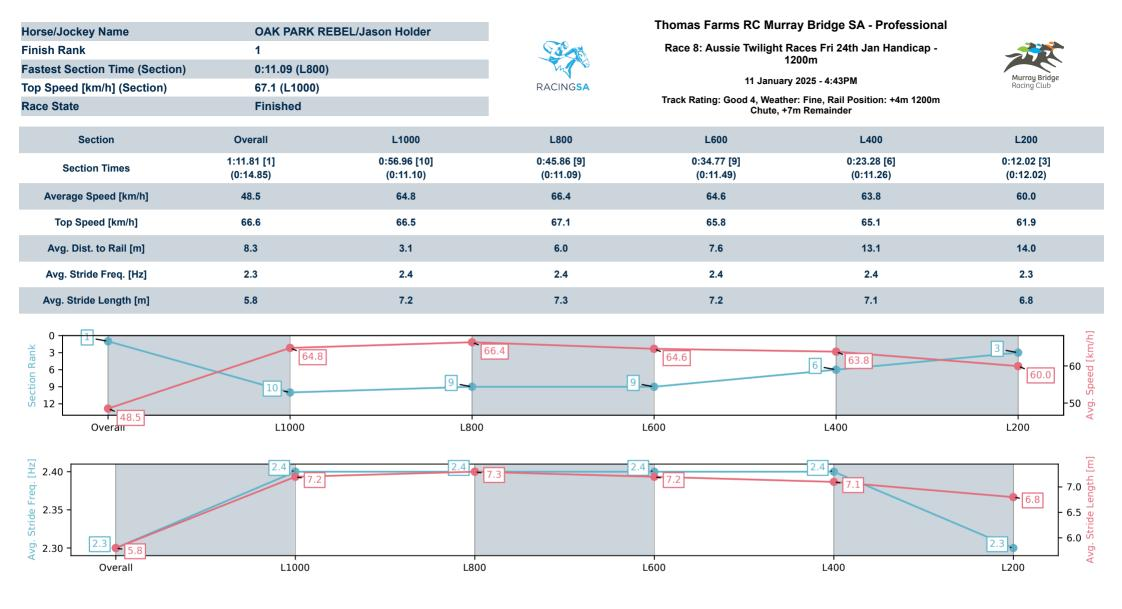
DNF Did not finish

Saddle cloth number

DNT Did not track







Report Created: Sat 11 January 2025 17:38:27 GMT+11 (Note: Timing is based on positional data)

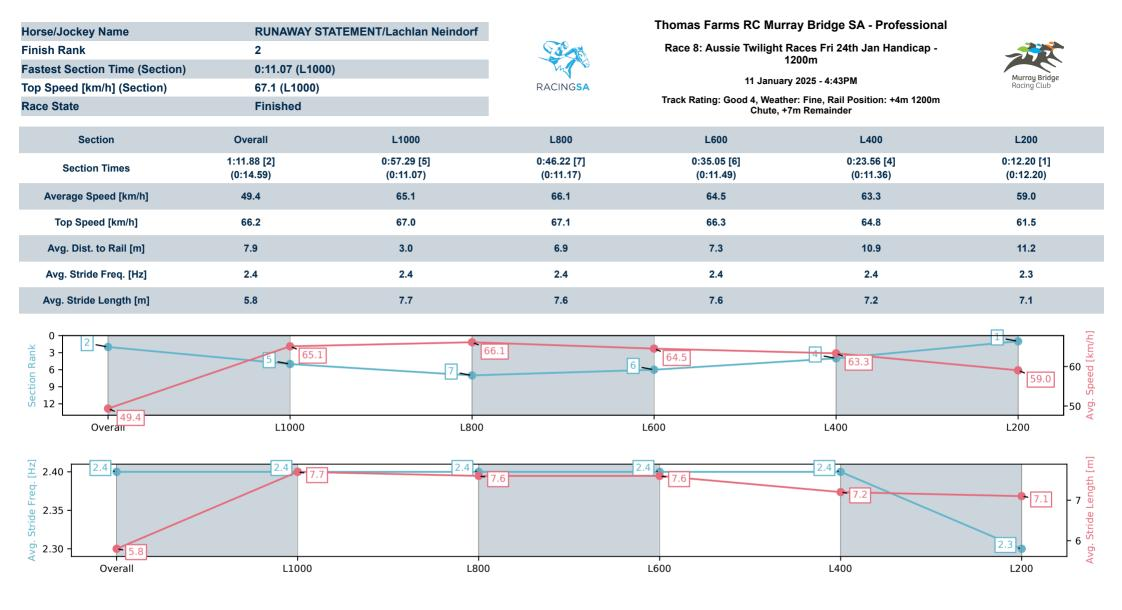
[] Ranking at each section and finish

-:--- No data available at this section

NA No data available



Page 3/13



Report Created: Sat 11 January 2025 17:38:28 GMT+11 (Note: Timing is based on positional data)

[] Ranking at each section and finish

-:--- No data available at this section





Report Created: Sat 11 January 2025 17:38:29 GMT+11 (Note: Timing is based on positional data)

[] Ranking at each section and finish

-:--- No data available at this section

NA No data available



Page 5/13

Horse/Jockey Name	GIVE SOME LIP/Be	n Price		Thomas Farms RC Mur	ray Bridge SA - Professional		
Finish Rank	4			Race 8: Aussie Twilight			
Fastest Section Time (Section)	0:11.05 (L1000)		h. S		Murrau Bridge		
Top Speed [km/h] (Section)	66.1 (L1000)		RACINGSA		y 2025 - 4:43PM	Racing Club	
Race State	Finished			Track Rating: Good 4, weath Chute, +	er: Fine, Rail Position: +4m 1200m 7m Remainder		
Section	Overall	L1000	L800	L600	L400	L200	
Section Times	1:12.08 [4] (0:15.04)	0:57.04 [11] (0:11.05)	0:45.99 [11] (0:11.21)	0:34.78 [11] (0:11.43)	0:23.35 [10] (0:11.35)	0:12.00 [7] (0:12.00)	
Average Speed [km/h]	47.8	65.2	64.9	63.5	63.6	60.0	
Top Speed [km/h]	64.3	65.8	66.1	64.7	64.7	61.5	
Avg. Dist. to Rail [m]	1.7	0.7	3.0	2.7	9.1	11.3	
Avg. Stride Freq. [Hz]	2.2	2.3	2.3	2.3	2.3	2.3	
Avg. Stride Length [m]	6.2	7.8	7.7	7.8	7.6	7.4	
0 3 6 9 12 4 47.8 Overall	65.2 11 L1000	11 L800		63.5 11 L600	63.6 10 L400	60.0 -50 50 EL200	
2.20 - 2.	2.3 7.8 L1000	2.3 L800	7.7	2.3 7.8 L600	2.3 7.6 L400	2.3 7.5 7.5 7.5 - 7.5 - 7.5 - 7.5 - 7.5 - 7.5 - 7.5 - 7.5 - 7.5 - 6.5 - 7.5 - 6.5 - 7.5	

Report Created: Sat 11 January 2025 17:38:30 GMT+11 (Note: Timing is based on positional data)

[] Ranking at each section and finish

-:--.-- No data available at this section

NA No data available



Page 6/13

Horse/Jockey Name	NARALINGA/Kayla	Crowther					
Finish Rank	5			Race 8: Aussie Twilight Races Fri 24th Jan Handicap - 1200m			
Fastest Section Time (Section)	0:11.26 (L1000)		m		Murrau Bridge		
Top Speed [km/h] (Section)	66.6 (L1000)		RACINGSA		y 2025 - 4:43PM	Racing Club	
Race State	Finished			Track Rating: Good 4, Weath Chute, +			
Section	Overall	L1000	L800	L600	L400	L200	
Section Times	1:12.15 [5] (0:14.71)	0:57.44 [8] (0:11.26)	0:46.18 [10] (0:11.28)	0:34.90 [10] (0:11.48)	0:23.42 [11] (0:11.28)	0:12.13 [6] (0:12.13)	
Average Speed [km/h]	49.0	64.0	65.1	64.6	64.6 63.8		
Top Speed [km/h]	64.5	64.7	66.6	65.2 65.0		61.5	
Avg. Dist. to Rail [m]	5.2	1.2	5.1	7.6	14.1	14.2	
Avg. Stride Freq. [Hz]	2.3	2.3	2.4	2.4	2.5	2.4	
Avg. Stride Length [m]	5.8	7.2	7.2	7.1	6.8	6.6	
0 3 6 9 12 49.0	64.0	10		64.6	63.8	59.3 59.3 50 So	
Overail 2.5 - 2.4 - 2.3 - 5.8	L1000	L800	2	L600	L400	L200 - 7.0 [W] - 6.5 Find the formation of the formation	
Overall	L1000	L800		L600	L400	L200	

Report Created: Sat 11 January 2025 17:38:30 GMT+11 (Note: Timing is based on positional data)

[] Ranking at each section and finish

-:--.-- No data available at this section



Horse/Jockey Name	ROCKTAGON/Justi	n Potter		Thomas Farms RC Mur	ray Bridge SA - Professional	
Finish Rank	6			Race 8: Aussie Twilight		
Fastest Section Time (Section)	0:10.96 (L1000)		The		1200m	Nurrau Pridaa
Top Speed [km/h] (Section)	67.0 (Overall)		RACINGSA		ry 2025 - 4:43PM	Murray Bridge Racing Club
Race State	Finished			Track Rating: Good 4, Weath Chute, +	ner: Fine, Rail Position: +4m 1200m ·7m Remainder	
Section	Overall	L1000	L800	L600	L400	L200
Section Times	1:12.27 [6] (0:14.66)	0:57.61 [6] (0:10.96)	0:46.65 [6] (0:11.21)	0:35.44 [6] (0:11.74)	0:23.70 [8] (0:11.42)	0:12.28 [5] (0:12.28)
Average Speed [km/h]	49.1	65.7	65.1	62.4	63.1	58.7
Top Speed [km/h]	64.8	67.0	66.3	64.6	64.6	61.2
Avg. Dist. to Rail [m]	2.5	1.0	3.5	4.5	8.2	8.1
Avg. Stride Freq. [Hz]	2.2	2.4	2.3	2.3	2.4	2.3
Avg. Stride Length [m]	6.2	7.7	7.7	7.5	7.3	7.0
0 3 6 9 9 12 49.1	6 - 65.7	6	5.1	6 62.4	8	-65 -60 -55 -50 Peed -50 Peed
Overan	L1000	L800		L600	L400	L200
2.4 - 2.3 - 2.2 - 2.2 - 6.2	2.4 7.7	2.3	.7	2.3	2.4	- 7.5 - 7.5 - 7.0 - 7.0 - 6.5 - 6.5 - 6.5 - 7.0
Overall	L1000	L800		L600	L400	L200

Report Created: Sat 11 January 2025 17:38:31 GMT+11 (Note: Timing is based on positional data)

[] Ranking at each section and finish

-:--- No data available at this section



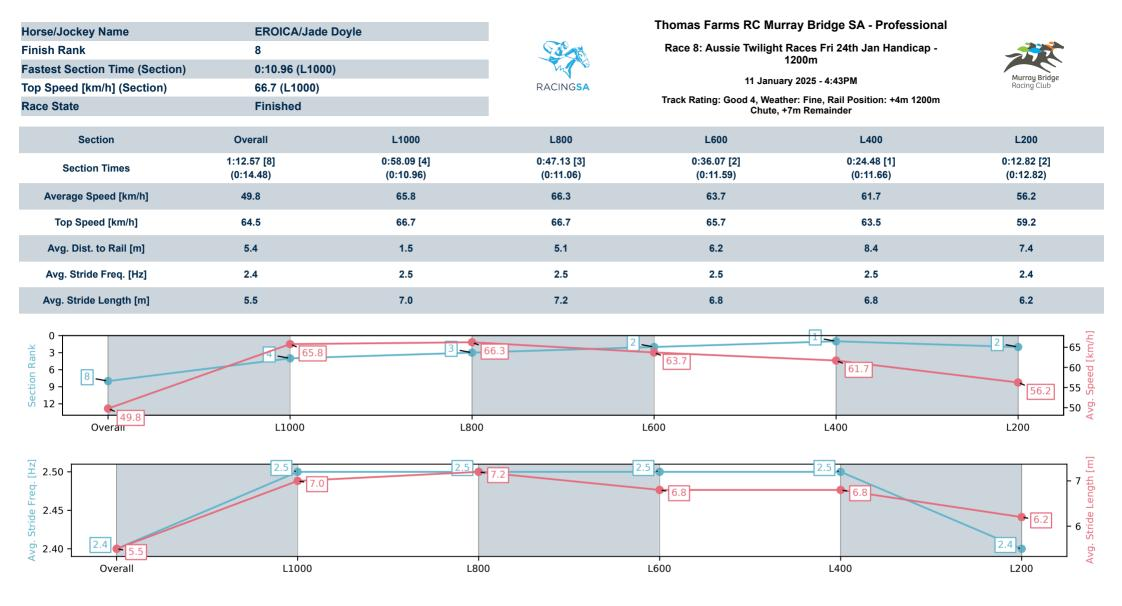
Horse/Jockey Name	IN THE DARKNESS	/Jessica Tzaferis		Thomas Farms RC Mur	ray Bridge SA - Professional	
Finish Rank	7		Contraction of the second seco	Race 8: Aussie Twilight I		
Fastest Section Time (Section)	0:10.86 (L1000)		The		l200m	
Top Speed [km/h] (Section)	68.3 (Overall)		RACINGSA	11 Januar	Racing Club	
Race State	Finished			Track Rating: Good 4, Weath Chute, +	er: Fine, Rail Position: +4m 1200m 7m Remainder	
Section	Overall	L1000	L800	L600	L400	L200
Section Times	1:12.52 [7] (0:14.73)	0:57.79 [9] (0:10.86)	0:46.93 [5] (0:11.09)	0:35.84 [4] (0:11.53)	0:24.31 [3] (0:11.70)	0:12.61 [4] (0:12.61)
Average Speed [km/h]	49.0	66.3	66.5	64.3	61.5	57.0
Top Speed [km/h]	66.6	68.3	67.5	65.9	65.2	60.0
Avg. Dist. to Rail [m]	7.6	3.4	6.5	7.0	10.2	10.1
Avg. Stride Freq. [Hz]	2.3	2.4	2.4	2.4	2.3	2.2
Avg. Stride Length [m]	5.8	7.3	7.4	7.5	7.3	7.1
0 3 - 6 - 9 - 12 - 12 - 12 -	9	5 - 66	5.5	4 64.3	361.5	-60 Paads : 60 -50 OK
Overan	L1000	L800		L600	L400	L200
EN 2.4 - 2.3	2.4	2.4 7	.4	2.4 7.5	2.3	7.1 - 7 - 7 - 7 - 7 - 7 - 7 - 7 - 7 - 7 -
Overall	L1000	L800		L600	L400	L200

Report Created: Sat 11 January 2025 17:38:32 GMT+11 (Note: Timing is based on positional data)

[] Ranking at each section and finish

-:--- No data available at this section





Report Created: Sat 11 January 2025 17:38:33 GMT+11 (Note: Timing is based on positional data)

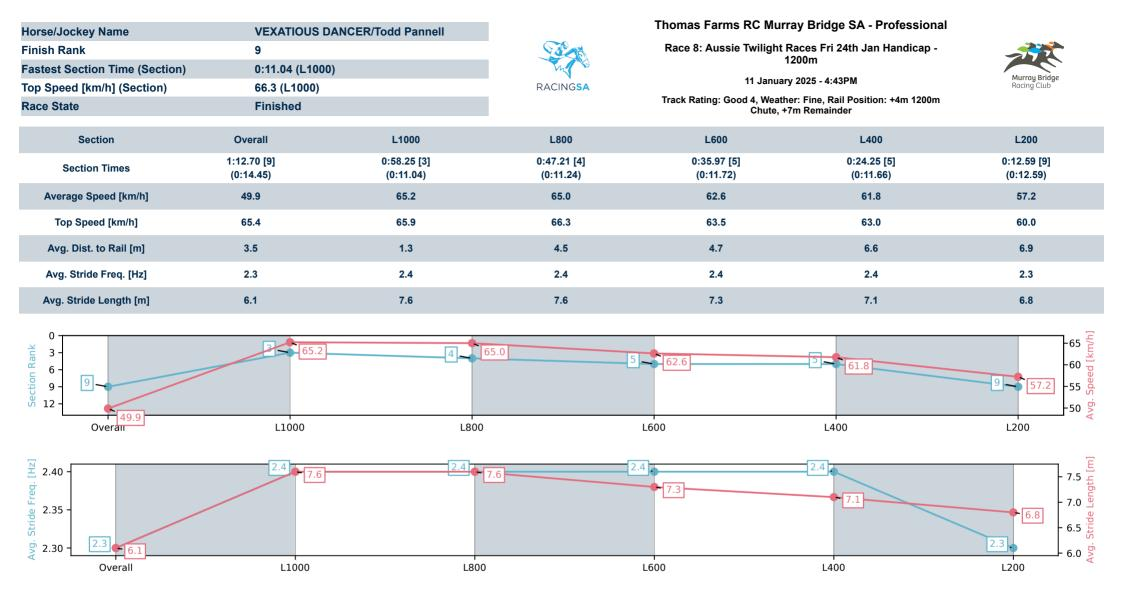
[] Ranking at each section and finish

-:--- No data available at this section

NA No data available



Page 10/13

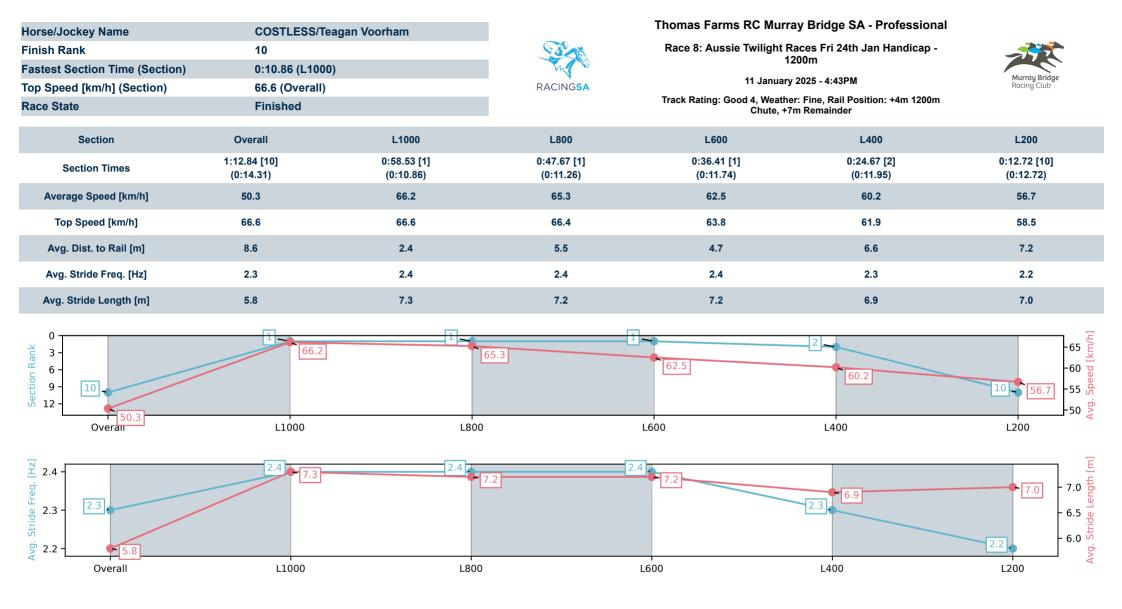


Report Created: Sat 11 January 2025 17:38:33 GMT+11 (Note: Timing is based on positional data)

[] Ranking at each section and finish

-:--- No data available at this section





Report Created: Sat 11 January 2025 17:38:34 GMT+11 (Note: Timing is based on positional data)

[] Ranking at each section and finish

-:--- No data available at this section



Horse/Jockey Name	FLEETING CHANC	E/Dom Tourneur		Thomas Farms RC Mur	ray Bridge SA - Professional	
Finish Rank	11		CIER AND	Race 8: Aussie Twilight		
Fastest Section Time (Section)	0:10.95 (L1000)		The second second		1200m	
Top Speed [km/h] (Section)	67.0 (Overall)		RACINGSA	11 Januar	<b>Murray Bridge</b> Racing Club	
Race State	Finished			Track Rating: Good 4, Weath Chute, +	er: Fine, Rail Position: +4m 1200m 7m Remainder	
Section	Overall	L1000	L800	L600	L400	L200
Section Times	1:16.14 [11] (0:14.34)	1:01.80 [2] (0:10.95)	0:50.85 [2] (0:11.36)	0:39.49 [3] (0:12.06)	0:27.43 [9] (0:12.87)	0:14.56 [11] (0:14.56)
Average Speed [km/h]	50.1	65.8	64.2	60.1	56.0	49.4
Top Speed [km/h]	67.0	66.4	65.5	61.9	58.4	53.8
Avg. Dist. to Rail [m]	5.9	1.0	3.6	1.7	3.6	4.1
Avg. Stride Freq. [Hz]	2.2	2.3	2.2	2.2	2.1	2.0
Avg. Stride Length [m]	6.3	8.1	8.0	7.6	7.4	6.9
0 3 6 9 12 0 11 0 Verall	2 65.8 L1000	2 6 L800	4.2	3 60.1 L600	9 56.0 L400	-65 -60 -55 -55 -50 -50 -50 -50 -50 -50 -50 -5
2.2 2.1 2.0 0verall	2.3 8.1 L1000	2.2 L800		2:2 0 7.6 L600	2.1 L400	Avg. Stride Length [m]

Report Created: Sat 11 January 2025 17:38:35 GMT+11 (Note: Timing is based on positional data)

[] Ranking at each section and finish

-:--- No data available at this section

NA No data available



Page 13/13