

Thomas Farms RC Murray Bridge SA

Race 1: Magic Millions Two-Year-Old Plate - 1000m

11 January 2025 - 12:31PM

Track Rating: Good 4, Weather: Fine, Rail Position: +4m 1200m Chute, +7m Remainder



Section Field Time	es						Overall 0:58.60 (0:13.89)	L800 0:44.71 (0:11.16)	L600 0:33.55 (0:11.19)	L400 0:22.36 (0:10.80)	L200 0:11.56 (0:11.56)		
Position	#	Horse/Jockey	Barrier	Top Speed [km/h]	Fastest Section	First 400m						Margin	Distance Travelled From Winner [m]
1	3	LA ROUX	4	68.5	0:10.67	0:25.26	0:58.60	0:44.56 [2]	0:33.34 [3]	0:22.23 [3]	0:11.56 [1]	0:58.60	
		Lachlan Neindorf		600-400	400-200		(0:14.04)	(0:11.22)	(0:11.11)	(0:10.67)	(0:11.56)		
2	4	EAGERLY AWAITS	3	69.3	0:10.83	0:25.04	0:59.03	0:45.15 [1]	0:33.99 [1]	0:22.80 [1]	0:11.97 [2]	2.8L	-3
		Manoel Nunes		600-400	400-200		(0:13.88)	(0:11.16)	(0:11.19)	(0:10.83)	(0:11.97)		
3	6	MACCLESFIELD	1	69.8	0:11.04	0:25.25	0:59.44	0:45.31 [3]	0:34.19 [2]	0:23.08 [2]	0:12.04 [3]	5.4L	-5
		Jessica Tzaferis		1000-800	400-200		(0:14.13)	(0:11.12)	(0:11.11)	(0:11.04)	(0:12.04)		
4	2	OLDPOP	2	67.9	0:11.08	0:25.35	0:59.82	0:45.55 [4]	0:34.47 [4]	0:23.25 [4]	0:12.07 [4]	7.9L	-3
		Matthew Chadwick		1000-800	800-600		(0:14.27)	(0:11.08)	(0:11.22)	(0:11.18)	(0:12.07)		
5	1	DUNALI	5	67.0	0:11.19	0:25.60	1:00.13	0:45.72 [5]	0:34.53 [5]	0:23.29 [5]	0:12.03 [5]	9.9L	-2
		Alice Lindsay		1000-800	800-600		(0:14.41)	(0:11.19)	(0:11.24)	(0:11.26)	(0:12.03)		

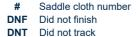
Scratched: Starburst (#5)

Report Created: Sat 11 January 2025 13:14:34 GMT+11 (Note: Timing is based on positional data)

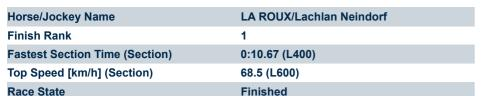
[] Position in running at each section and finish
-:--- No data available at this section

NA No data available

Background shading for fastest section









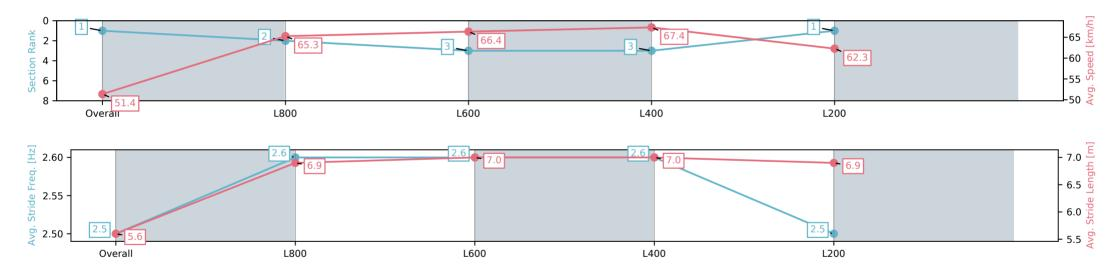
Race 1: Magic Millions Two-Year-Old Plate - 1000m

11 January 2025 - 12:31PM

Track Rating: Good 4, Weather: Fine, Rail Position: +4m 1200m Chute, +7m Remainder



Section	Overall	L800	L600	L400	L200
Section Times	0:58.60 [1] (0:14.04)	0:44.56 [2] (0:11.22)	0:33.34 [3] (0:11.11)	0:22.23 [3] (0:10.67)	0:11.56 [1] (0:11.56)
Average Speed [km/h]	51.4	65.3	66.4	67.4	62.3
Top Speed [km/h]	66.3	66.2	68.0	68.5	65.3
Avg. Dist. to Rail [m]	1.4	4.7	5.5	6.6	5.0
Avg. Stride Freq. [Hz]	2.5	2.6	2.6	2.6	2.5
Avg. Stride Length [m]	5.6	6.9	7.0	7.0	6.9





[] Ranking at each section and finish

:--.- No data available at this section

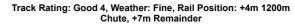


Horse/Jockey Name	EAGERLY AWAITS/Manoel Nunes
Finish Rank	2
Fastest Section Time (Section)	0:10.83 (L400)
Top Speed [km/h] (Section)	69.3 (L600)
Race State	Finished



Race 1: Magic Millions Two-Year-Old Plate - 1000m

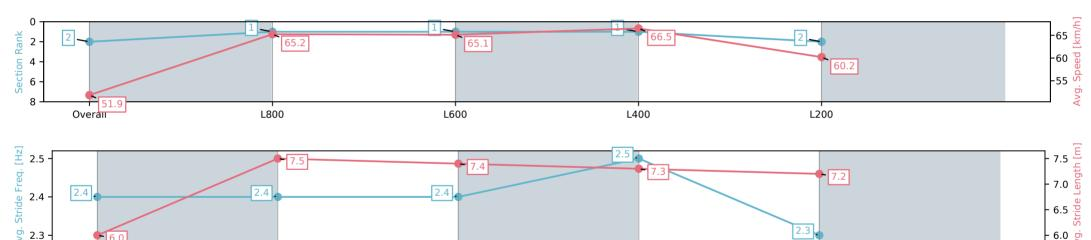
11 January 2025 - 12:31PM



L200



Section	Overall	L800	L600	L400	L200
Section Times	0:59.03 [2] (0:13.88)	0:45.15 [1] (0:11.16)	0:33.99 [1] (0:11.19)	0:22.80 [1] (0:10.83)	0:11.97 [2] (0:11.97)
Average Speed [km/h]	51.9	65.2	65.1	66.5	60.2
Top Speed [km/h]	66.9	66.9	68.5	69.3	64.3
Avg. Dist. to Rail [m]	1.3	3.1	3.1	5.1	5.1
Avg. Stride Freq. [Hz]	2.4	2.4	2.4	2.5	2.3
Avg. Stride Length [m]	6.0	7.5	7.4	7.3	7.2



L400

L600



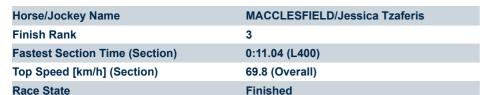
L800

Ranking at each section and finish

-:--- No data available at this section

Overall







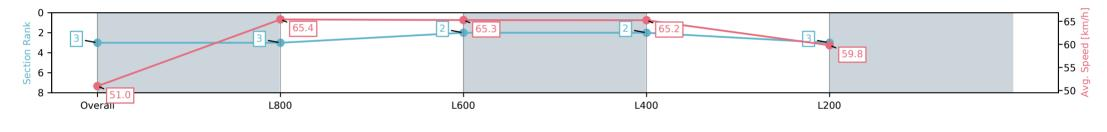
Race 1: Magic Millions Two-Year-Old Plate - 1000m

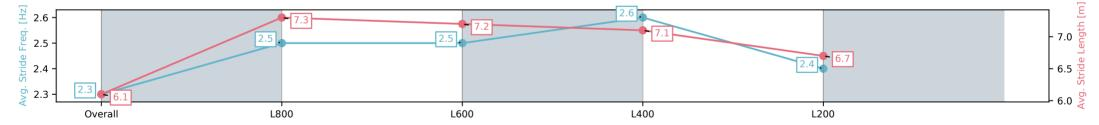
11 January 2025 - 12:31PM



Track Rating: Good 4, Weather: Fine, Rail Position: +4m 1200m Chute, +7m Remainder

Section	Overall	L800	L600	L400	L200
Section Times	0:59.44 [3] (0:14.13)	0:45.31 [3] (0:11.12)	0:34.19 [2] (0:11.11)	0:23.08 [2] (0:11.04)	0:12.04 [3] (0:12.04)
Average Speed [km/h]	51.0	65.4	65.3	65.2	59.8
Top Speed [km/h]	69.8	68.5	66.2	66.4	64.1
Avg. Dist. to Rail [m]	2.8	2.5	1.9	3.8	5.1
Avg. Stride Freq. [Hz]	2.3	2.5	2.5	2.6	2.4
Avg. Stride Length [m]	6.1	7.3	7.2	7.1	6.7







[] Ranking at each section and finish

:--.- No data available at this section



Horse/Jockey Name	OLDPOP/Matthew Chadwick
Finish Rank	4
Fastest Section Time (Section)	0:11.08 (L800)
Top Speed [km/h] (Section)	67.9 (Overall)
Race State	Finished



Race 1: Magic Millions Two-Year-Old Plate - 1000m

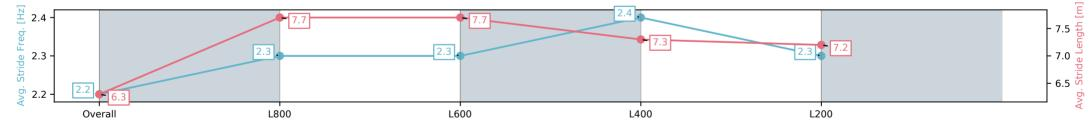
11 January 2025 - 12:31PM



Track Rating: Good 4, Weather: Fine, Rail Position: +4m 1200m Chute, +7m Remainder

Section	Overall	L800	L600	L400	L200
Section Times	0:59.82 [4] (0:14.27)	0:45.55 [4] (0:11.08)	0:34.47 [4] (0:11.22)	0:23.25 [4] (0:11.18)	0:12.07 [4] (0:12.07)
Average Speed [km/h]	50.5	65.8	65.1	64.4	59.7
Top Speed [km/h]	66.8	67.9	66.4	66.9	62.4
Avg. Dist. to Rail [m]	1.6	3.3	3.7	6.9	5.8
Avg. Stride Freq. [Hz]	2.2	2.3	2.3	2.4	2.3
Avg. Stride Length [m]	6.3	7.7	7.7	7.3	7.2



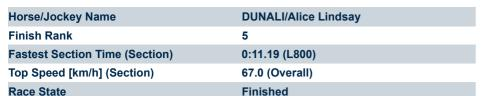


Report Created: Sat 11 January 2025 13:14:38 GMT+11 (Note: Timing is based on positional data)

Ranking at each section and finish

:--.- No data available at this section

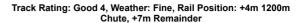






Race 1: Magic Millions Two-Year-Old Plate - 1000m

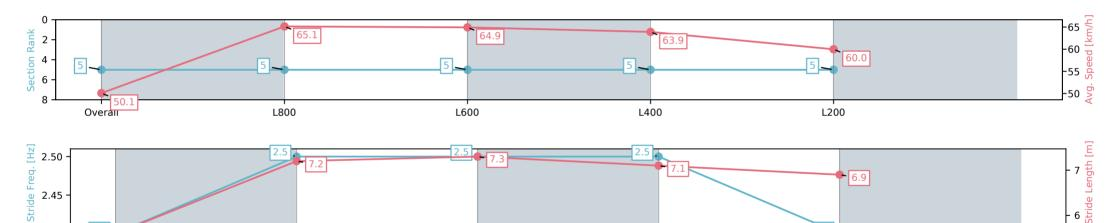
11 January 2025 - 12:31PM



L200



Section	Overall	L800	L600	L400	L200
Section Times	1:00.13 [5] (0:14.41)	0:45.72 [5] (0:11.19)	0:34.53 [5] (0:11.24)	0:23.29 [5] (0:11.26)	0:12.03 [5] (0:12.03)
Average Speed [km/h]	50.1	65.1	64.9	63.9	60.0
Top Speed [km/h]	65.9	67.0	66.4	66.0	62.2
Avg. Dist. to Rail [m]	2.9	3.8	3.4	3.3	2.6
Avg. Stride Freq. [Hz]	2.4	2.5	2.5	2.5	2.4
Avg. Stride Length [m]	5.6	7.2	7.3	7.1	6.9



L400

L600



L800

[] Ranking at each section and finish

Overall

:--.- No data available at this section

NA No data available



Page 6/6