Race 8: Thomas Farms Handicap - 1600m

21 December 2024 - 4:45PM



Track Rating: Good 4, Weather: Fine, Rail Position: +3m 1200m Chute, True Remainder



Section Field Time	es						Overall 1:36.68 (0:13.30)	L1400 1:23.38 (0:11.10)	L1200 1:12.28 (0:11.70)	L1000 1:00.57 (0:12.02)	L800 0:48.56 (0:12.16)	L600 0:36.41 (0:11.92)	
Position	#	Horse/Jockey	Barrier	Top Speed [km/h]	Fastest Section	First 400m							Distance Travelled From Winner [m]
1	11	DEVIL'S DEXTER	5	65.5	0:11.25	0:24.67	1:36.68	1:23.26 [2]	1:12.01 [2]	1:00.34 [2]	0:48.33 [2]	0:36.19 [2]	
		Alana Livesey		1600-1400	1400-1200		(0:13.42)	(0:11.25)	(0:11.67)	(0:12.01)	(0:12.14)	(0:11.82)	
2	3	RABTAT	8	64.9	0:11.28	0:25.71	1:36.97	1:22.54 [10]	1:11.26 [9]	0:59.79 [8]	0:47.95 [6]	0:36.06 [6]	+4
		Todd Pannell		1600-1400	1400-1200		(0:14.43)	(0:11.28)	(0:11.47)	(0:11.84)	(0:11.89)	(0:11.88)	
3	1	FRANCE'S BOY	4	66.8	0:11.10	0:24.39	1:36.97	1:23.68 [1]	1:12.58 [1]	1:00.88 [1]	0:48.86 [1]	0:36.70 [1]	-3
		Zoe Lloyd		1600-1400	1400-1200		(0:13.28)	(0:11.10)	(0:11.70)	(0:12.02)	(0:12.16)	(0:11.92)	
4	2	LOMAX	3	64.5	0:11.34	0:26.02	1:37.01	1:22.33 [11]	1:10.99 [11]	0:59.55 [11]	0:47.73 [10]	0:35.85 [10]	+7
		Lachlan Neindorf		1600-1400	1400-1200		(0:14.68)	(0:11.34)	(0:11.44)	(0:11.82)	(0:11.88)	(0:11.97)	
5	7	FALAISE	10	64.2	0:11.34	0:25.45	1:37.06	1:22.95 [6]	1:11.61 [6]	1:00.06 [7]	0:47.99 [8]	0:35.99 [9]	+2
		Jacob Opperman		1600-1400	1400-1200		(0:14.11)	(0:11.34)	(0:11.55)	(0:12.07)	(0:12.00)	(0:11.72)	
6	5	SPARKUP	9	64.7	0:11.33	0:25.26	1:37.17	1:23.24 [4]	1:11.91 [4]	1:00.31 [5]	0:48.14 [7]	0:36.13 [8]	+2
		Ben Price		1600-1400	1400-1200		(0:13.93)	(0:11.33)	(0:11.60)	(0:12.17)	(0:12.01)	(0:11.77)	
7	12	VIXENETTE	1	65.1	0:11.39	0:25.41	1:37.26	1:23.32 [5]	1:11.85 [5]	1:00.46 [4]	0:48.53 [4]	0:36.65 [3]	-7
		Rochelle Milnes		1400-1200	1200-1000		(0:13.94)	(0:11.47)	(0:11.39)	(0:11.93)	(0:11.88)	(0:11.90)	
8	6	FOX GEM	11	65.1	0:11.13	0:25.51	1:37.38	1:23.00 [9]	1:11.87 [7]	1:00.51 [6]	0:48.57 [5]	0:36.66 [5]	+6
		Jake Toeroek		1600-1400	1400-1200		(0:14.38)	(0:11.13)	(0:11.36)	(0:11.94)	(0:11.91)	(0:11.97)	
9	13	SIRMAZE	2	64.1	0:11.34	0:24.90	1:37.38	1:23.82 [3]	1:12.48 [3]	1:00.83 [3]	0:48.83 [3]	0:36.76 [4]	+1
		Jessica Tzaferis		1600-1400	1400-1200		(0:13.56)	(0:11.34)	(0:11.65)	(0:12.00)	(0:12.07)	(0:11.89)	
10	8	WEST CLIFF	7	64.5	0:11.36	0:25.71	1:37.53	1:23.18 [8]	1:11.82 [8]	1:00.28 [10]	0:48.20 [11]	0:36.14 [11]	+5
		Taylor Johnstone		1400-1200	1400-1200		(0:14.35)	(0:11.36)	(0:11.54)	(0:12.08)	(0:12.06)	(0:11.92)	

Scratched: Diamonds Choice (#9), Fast Bubbles (#10)

Report Created: Sat 21 December 2024 17:43:46 GMT+11 (Note: Timing is based on positional data)

#

[] Position in running at each section and finish

-:--- No data available at this section

NA No data available

Background shading for fastest section

DNFDid not finishDNTDid not track

Saddle cloth number



Page 1/15

Race 8: Thomas Farms Handicap - 1600m

21 December 2024 - 4:45PM



Track Rating: Good 4, Weather: Fine, Rail Position: +3m 1200m Chute, True Remainder



Section Field Tim	es						Overall 1:36.68 (0:13.30)	L1400 1:23.38 (0:11.10)	L1200 1:12.28 (0:11.70)	L1000 1:00.57 (0:12.02)	L800 0:48.56 (0:12.16)	L600 0:36.41 (0:11.92)	
Position	#	Horse/Jockey	Barrier	Top Speed [km/h]	Fastest Section	First 400m							Distance Travelled From Winner [m]
11	4	SILENT DON	6	64.6	0:11.42	0:25.78	1:37.72	1:23.39 [7]	1:11.94 [10]	1:00.52 [9]	0:48.61 [9]	0:36.71 [7]	-6
		Margaret Collett		1400-1200	1200-1000		(0:14.33)	(0:11.45)	(0:11.42)	(0:11.91)	(0:11.90)	(0:11.99)	

Scratched: Diamonds Choice (#9), Fast Bubbles (#10)

Report Created: Sat 21 December 2024 17:43:46 GMT+11 (Note: Timing is based on positional data)

[] Position in running at each section and finish #

-:--- No data available at this section

No data available NA

Background shading for fastest section

DNF Did not finish

Saddle cloth number

DNT Did not track





Race 8: Thomas Farms Handicap - 1600m

Track Rating: Good 4, Weather: Fine, Rail Position: +3m 1200m Chute, True Remainder

21 December 2024 - 4:45PM



RACINGSA

Section Field Time	es						L400 0:24.48 (0:11.87)	L200 0:12.61 (0:12.61)		
Position	#	Horse/Jockey	Barrier	Top Speed [km/h]	Fastest Section	First 400m			Margin	Distance Travelled From Winner [m]
1	11	DEVIL'S DEXTER	5	65.5	0:11.25	0:24.67	0:24.37 [2]	0:12.61 [1]	1:36.68	
		Alana Livesey		1600-1400	1400-1200		(0:11.76)	(0:12.61)		
2	3	RABTAT	8	64.9	0:11.28	0:25.71	0:24.18 [6]	0:12.45 [5]	1.88L	+4
		Todd Pannell		1600-1400	1400-1200		(0:11.73)	(0:12.45)		
3	1	FRANCE'S BOY	4	66.8	0:11.10	0:24.39	0:24.78 [1]	0:12.81 [2]	1.9L	-3
		Zoe Lloyd		1600-1400	1400-1200		(0:11.97)	(0:12.81)		
4	2	LOMAX	3	64.5	0:11.34	0:26.02	0:23.88 [10]	0:12.22 [9]	2.17L	+7
		Lachlan Neindorf		1600-1400	1400-1200		(0:11.66)	(0:12.22)		
5	7	FALAISE	10	64.2	0:11.34	0:25.45	0:24.27 [7]	0:12.41 [7]	2.53L	+2
		Jacob Opperman		1600-1400	1400-1200		(0:11.86)	(0:12.41)		
6	5	SPARKUP	9	64.7	0:11.33	0:25.26	0:24.36 [8]	0:12.44 [8]	3.26L	+2
		Ben Price		1600-1400	1400-1200		(0:11.92)	(0:12.44)		
7	12	VIXENETTE	1	65.1	0:11.39	0:25.41	0:24.75 [3]	0:12.76 [4]	3.81L	-7
		Rochelle Milnes		1400-1200	1200-1000		(0:11.99)	(0:12.76)		
8	6	FOX GEM	11	65.1	0:11.13	0:25.51	0:24.69 [5]	0:12.85 [6]	4.64L	+6
		Jake Toeroek		1600-1400	1400-1200		(0:11.84)	(0:12.85)		
9	13	SIRMAZE	2	64.1	0:11.34	0:24.90	0:24.87 [4]	0:12.89 [3]	4.65L	+1
		Jessica Tzaferis		1600-1400	1400-1200		(0:11.98)	(0:12.89)		
10	8	WEST CLIFF	7	64.5	0:11.36	0:25.71	0:24.22 [11]	0:12.44 [10]	5.62L	+5
		Taylor Johnstone		1400-1200	1400-1200		(0:11.78)	(0:12.44)		

Scratched: Diamonds Choice (#9), Fast Bubbles (#10)

Report Created: Sat 21 December 2024 17:43:47 GMT+11 (Note: Timing is based on positional data)

#

[] Position in running at each section and finish

-:--.- No data available at this section

No data available

Background shading for fastest section

DNF Did not finish

DNT Did not track

Saddle cloth number





Race 8: Thomas Farms Handicap - 1600m

21 December 2024 - 4:45PM





Track Rating: Good 4, Weather: Fine, Rail Position: +3m 1200m Chute, True Remainder

Section Field Times							L400 0:24.48 (0:11.87)	24.48 0:12.61						
Position	#	Horse/Jockey	Barrier	Top Speed [km/h]	Fastest Section	First 400m			Margin					Distance Travelled From Winner [m]
11	4	SILENT DON	6	64.6	0:11.42	0:25.78	0:24.72 [9]	0:12.60 [11]	6.87L					-6
		Margaret Collett		1400-1200	1200-1000		(0:12.12)	(0:12.60)						

Scratched: Diamonds Choice (#9), Fast Bubbles (#10)

Report Created: Sat 21 December 2024 17:43:47 GMT+11 (Note: Timing is based on positional data)

[] Position in running at each section and finish

-:--.- No data available at this section

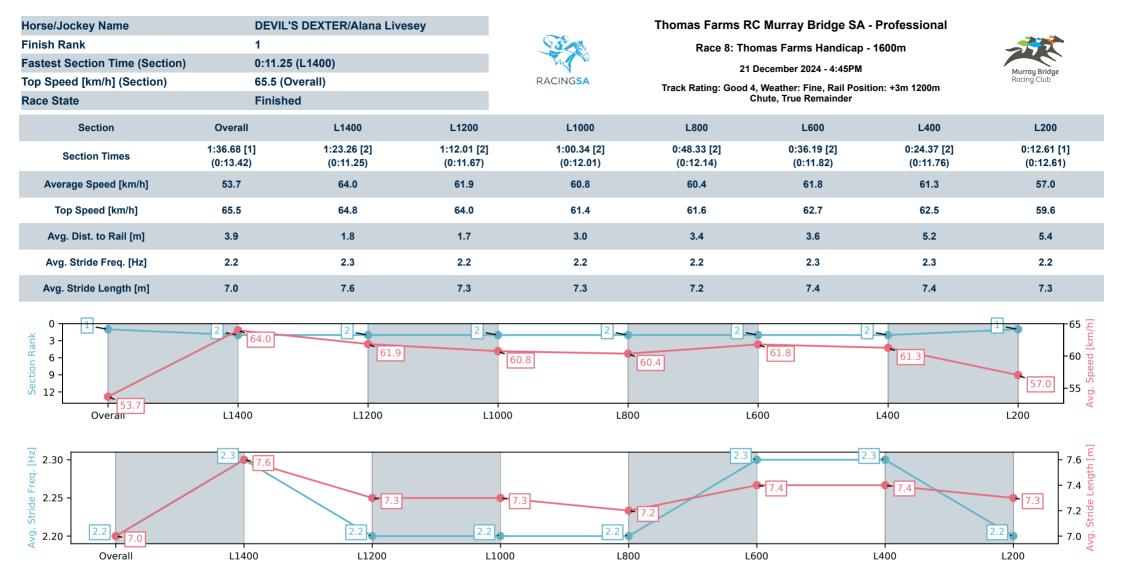
NA No data available

Background shading for fastest section

Saddle cloth number DNF Did not finish

DNT Did not track



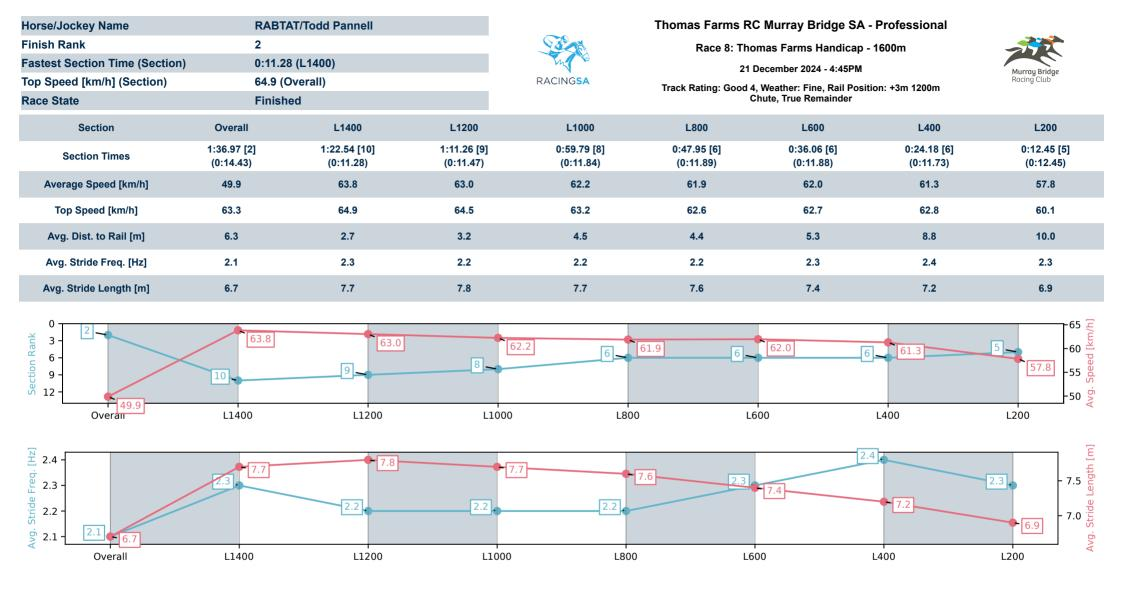


Report Created: Sat 21 December 2024 17:43:49 GMT+11 (Note: Timing is based on positional data)

[] Ranking at each section and finish

-:---- No data available at this section



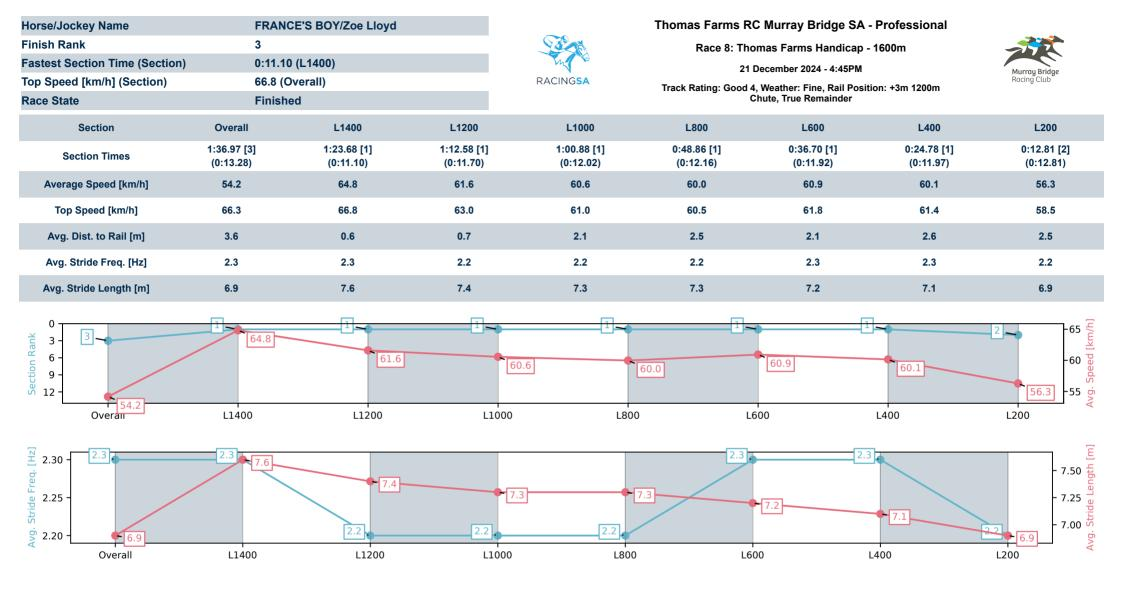


Report Created: Sat 21 December 2024 17:43:50 GMT+11 (Note: Timing is based on positional data)

[] Ranking at each section and finish

-:---- No data available at this section



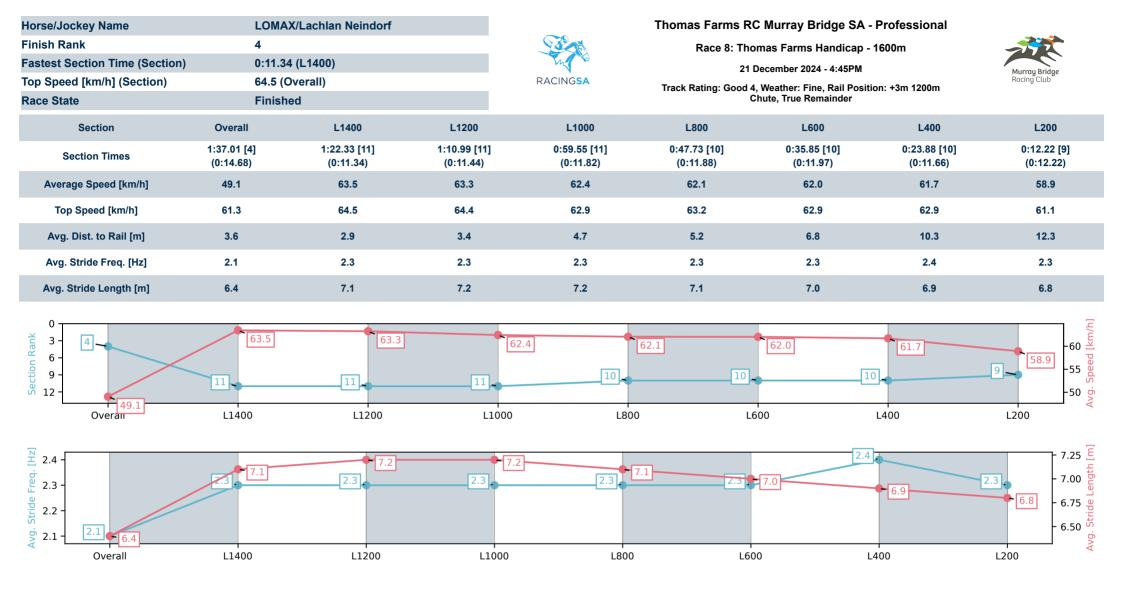


Report Created: Sat 21 December 2024 17:43:51 GMT+11 (Note: Timing is based on positional data)

[] Ranking at each section and finish

-:---- No data available at this section



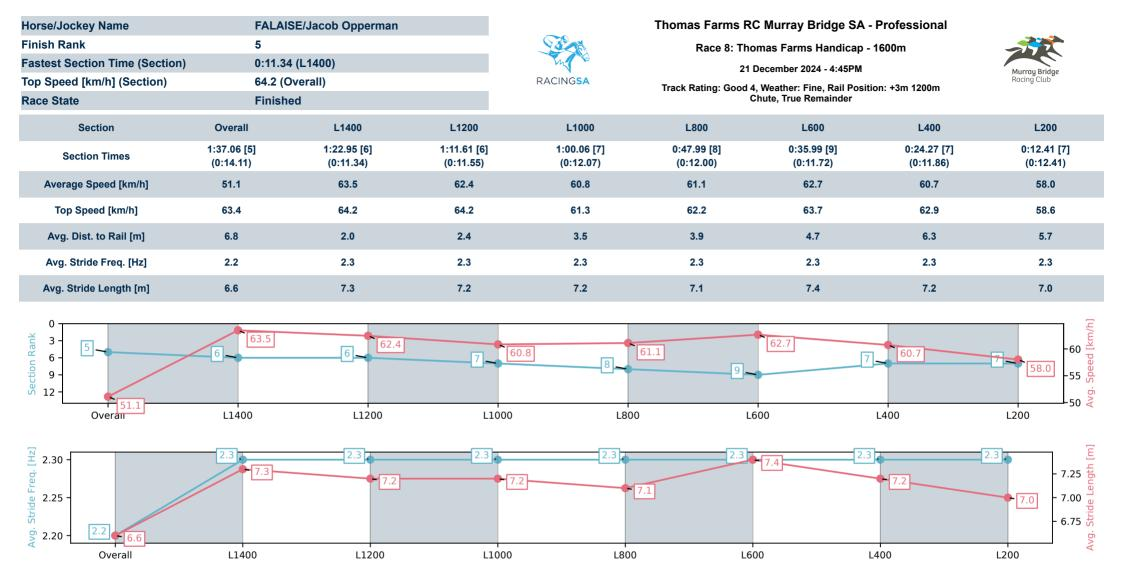


Report Created: Sat 21 December 2024 17:43:51 GMT+11 (Note: Timing is based on positional data)

[] Ranking at each section and finish

-:--- No data available at this section



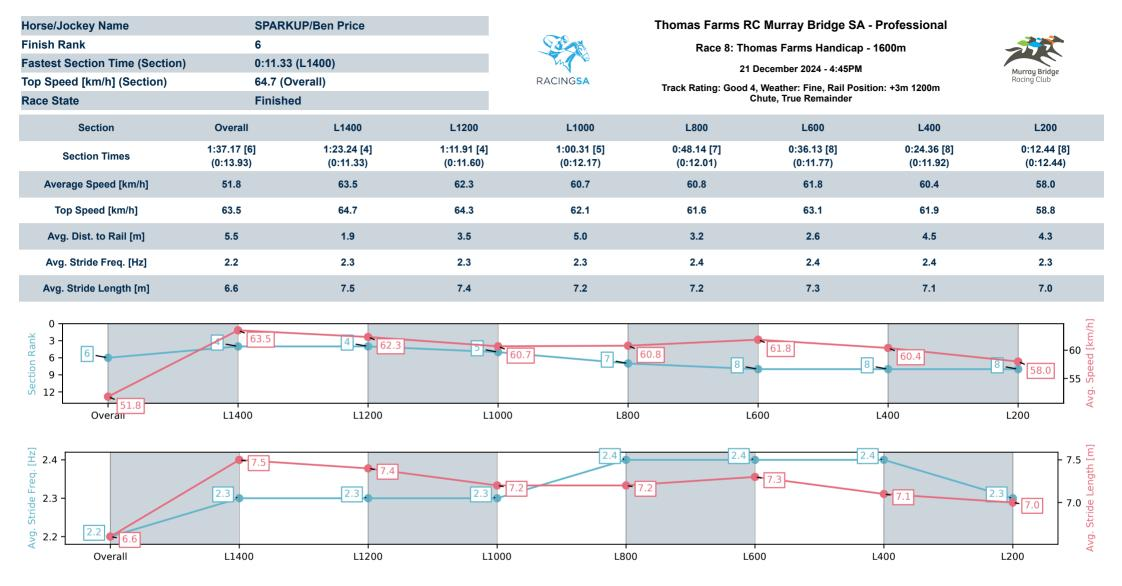


Report Created: Sat 21 December 2024 17:43:52 GMT+11 (Note: Timing is based on positional data)

[] Ranking at each section and finish

-:---- No data available at this section





Report Created: Sat 21 December 2024 17:43:53 GMT+11 (Note: Timing is based on positional data)

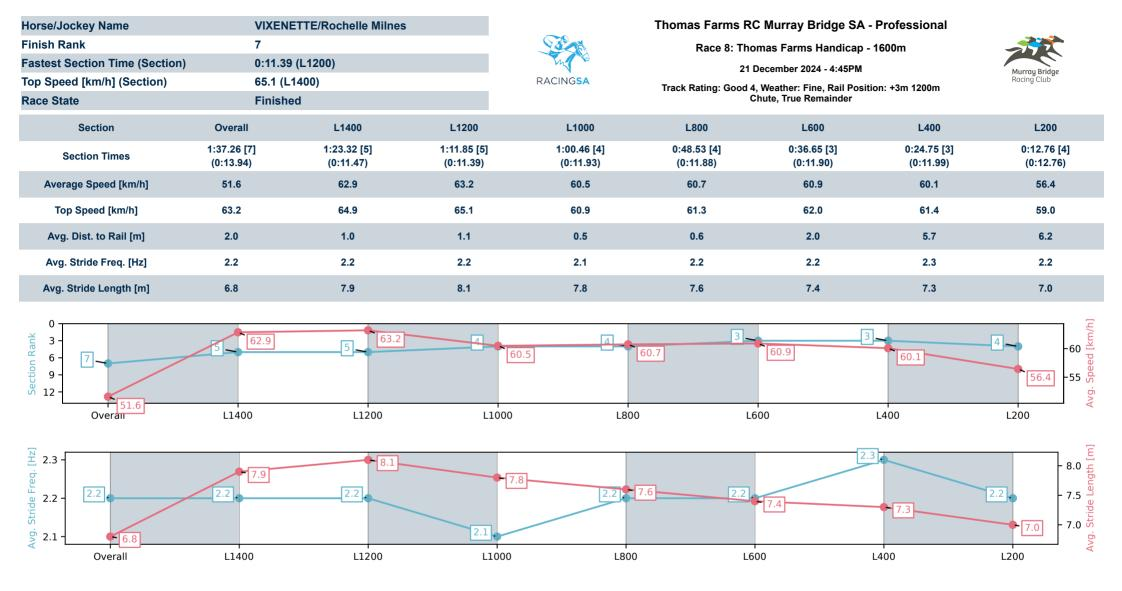
[] Ranking at each section and finish

-:---- No data available at this section

NA No data available



Page 10/15

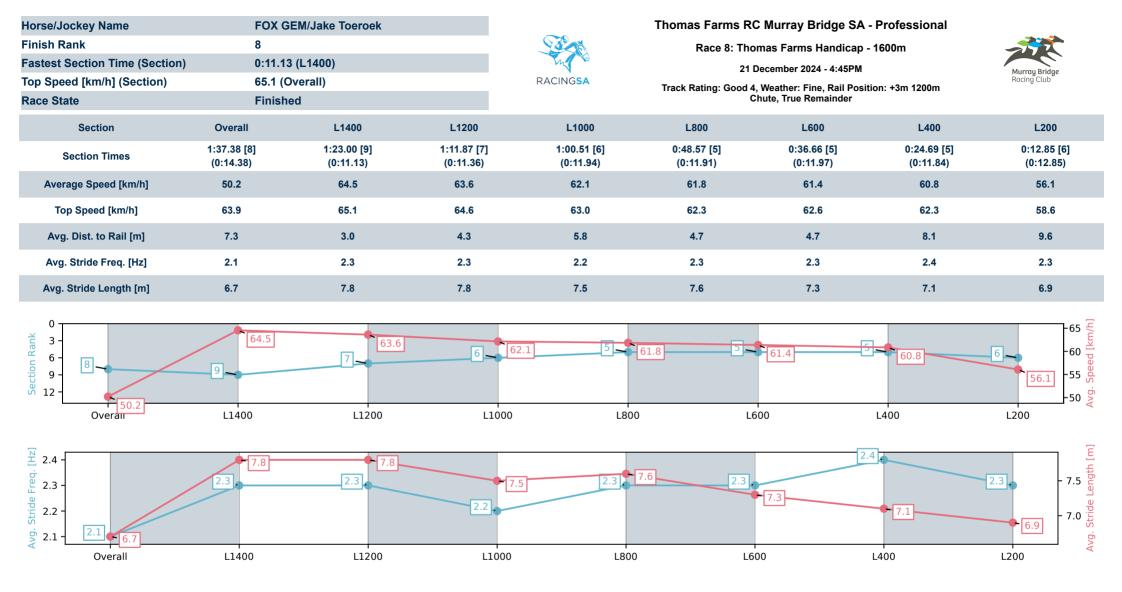


Report Created: Sat 21 December 2024 17:43:54 GMT+11 (Note: Timing is based on positional data)

[] Ranking at each section and finish

-:--- No data available at this section





Report Created: Sat 21 December 2024 17:43:55 GMT+11 (Note: Timing is based on positional data)

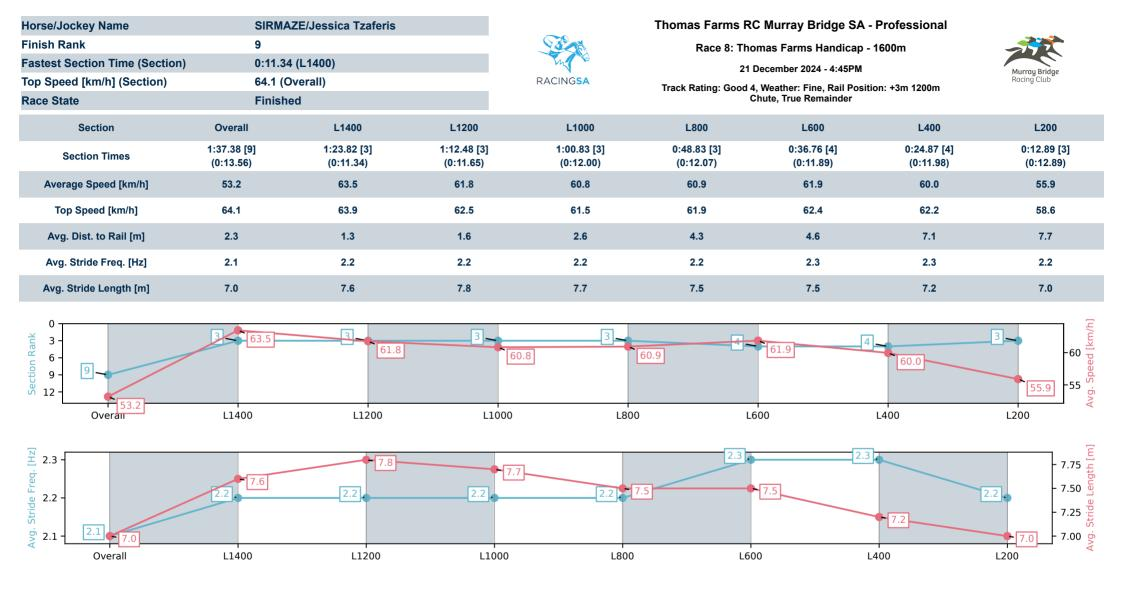
[] Ranking at each section and finish

-:---- No data available at this section

NA No data available



Page 12/15

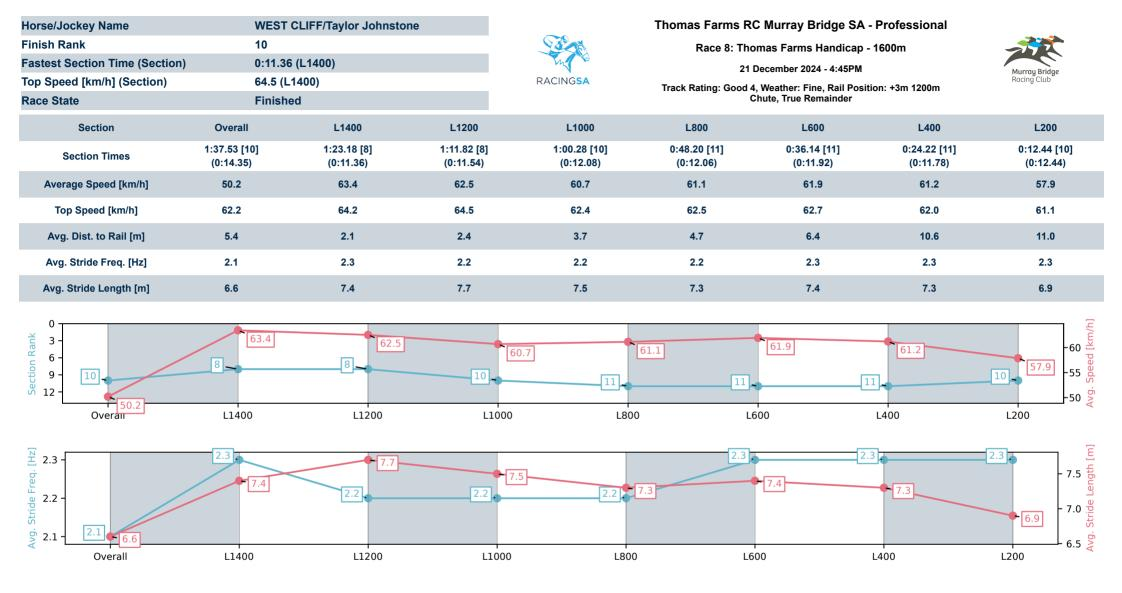


Report Created: Sat 21 December 2024 17:43:56 GMT+11 (Note: Timing is based on positional data)

[] Ranking at each section and finish

-:---- No data available at this section



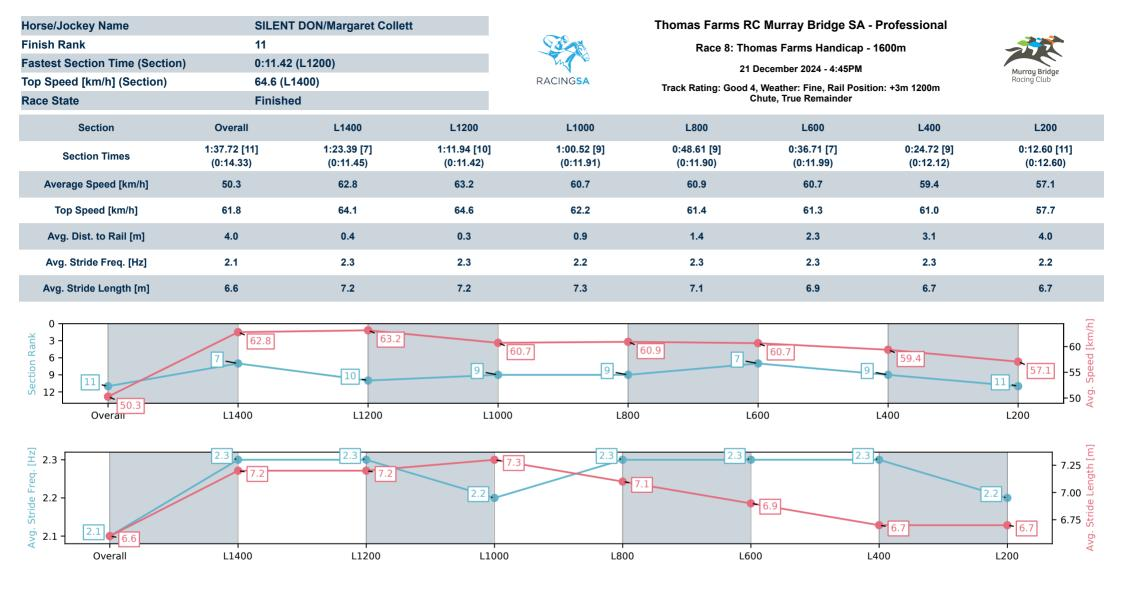


Report Created: Sat 21 December 2024 17:43:57 GMT+11 (Note: Timing is based on positional data)

[] Ranking at each section and finish

-:---- No data available at this section





Report Created: Sat 21 December 2024 17:43:58 GMT+11 (Note: Timing is based on positional data)

[] Ranking at each section and finish

-:---- No data available at this section

