

Race 10: Beyond Ink Handicap (Heat of Sportsbet Skybeau Series) - 2000m 12 October 2024 - 5:30PM

Track Rating: Good 3, Weather: Fine, Rail Position: True



Section Field Time	s						Overall 2:03.77 (0:14.35)	L1800 1:49.42 (0:12.61)	L1600 1:36.81 (0:13.03)	L1400 1:23.78 (0:12.62)	L1200 1:11.16 (0:12.62)	L1000 0:58.54 (0:12.33)	
Position	#	Horse/Jockey	Barrier	Top Speed [km/h]	Fastest Section	First 400m							Distance Travelled From Winner [m]
1	6	MOTORACE	10	65.3	0:11.32	0:26.95	2:03.77	1:49.43 [1]	1:36.82 [1]	1:23.79 [1]	1:11.16 [1]	0:58.55 [1]	
		Todd Pannell		800-600	600-400		(0:14.34)	(0:12.61)	(0:13.03)	(0:12.63)	(0:12.61)	(0:12.34)	
2	15	GHETTO SUPASTAR	11	66.2	0:11.03	0:27.59	2:03.77	1:48.96 [5]	1:36.18 [5]	1:23.03 [7]	1:09.96 [7]	0:57.53 [8]	-1
		Caitlin Jones		800-600	400-200		(0:14.81)	(0:12.78)	(0:13.15)	(0:13.07)	(0:12.43)	(0:12.43)	
3	4	YURI ROYALE	5	66.4	0:11.39	0:27.43	2:04.32	1:49.57 [3]	1:36.89 [3]	1:23.91 [4]	1:11.08 [4]	0:58.64 [4]	+2
		Jake Toeroek		800-600	400-200		(0:14.75)	(0:12.68)	(0:12.98)	(0:12.83)	(0:12.44)	(0:12.22)	
4	1	ARUGAMAMA	8	66.0	0:11.33	0:27.65	2:04.46	1:49.48 [7]	1:36.81 [6]	1:23.80 [5]	1:10.92 [6]	0:58.57 [5]	-1
		Jason Holder		800-600	600-400		(0:14.98)	(0:12.67)	(0:13.01)	(0:12.88)	(0:12.35)	(0:12.35)	
5	9	EUREKA'S VICTORY	3	64.4	0:11.47	0:27.21	2:04.66	1:50.16 [2]	1:37.45 [2]	1:24.47 [2]	1:11.68 [2]	0:59.26 [2]	+0
		Stacey Metcalfe		800-600	600-400		(0:14.50)	(0:12.71)	(0:12.98)	(0:12.79)	(0:12.42)	(0:12.28)	
6	8	DUNALLEY	2	65.8	0:11.45	0:27.66	2:04.70	1:49.61 [8]	1:37.04 [7]	1:24.34 [3]	1:11.55 [3]	0:59.12 [3]	-9
		Lachlan Neindorf		800-600	600-400		(0:15.09)	(0:12.56)	(0:12.70)	(0:12.79)	(0:12.43)	(0:12.22)	
7	16	DISAGREEABLE MISS	13	65.0	0:11.35	0:27.91	2:04.75	1:49.60 [9]	1:36.84 [9]	1:23.79 [8]	1:10.93 [8]	0:58.61 [7]	-2
		Alana Livesey		600-400	600-400		(0:15.15)	(0:12.76)	(0:13.05)	(0:12.86)	(0:12.32)	(0:12.43)	
8	11	MAGNETIC EDGE	14	68.0	0:10.97	0:28.52	2:04.77	1:49.25 [13]	1:36.25 [12]	1:22.94 [13]	1:10.11 [12]	0:57.91 [12]	+1
		Samuel Payne		800-600	600-400		(0:15.52)	(0:13.00)	(0:13.31)	(0:12.83)	(0:12.20)	(0:12.49)	
9	17	SILENT DON	6	64.4	0:11.45	0:27.56	2:04.96	1:50.18 [4]	1:37.39 [4]	1:24.28 [6]	1:11.43 [5]	0:59.02 [6]	+1
		Rochelle Milnes		800-600	400-200		(0:14.78)	(0:12.79)	(0:13.11)	(0:12.85)	(0:12.41)	(0:12.27)	
10	18	SACRED KENSHI	7	67.6	0:11.19	0:28.24	2:05.02	1:49.71 [10]	1:36.78 [10]	1:23.57 [10]	1:10.77 [10]	0:58.52 [9]	+5
		Sairyn Fawke		1000-800	600-400		(0:15.31)	(0:12.93)	(0:13.21)	(0:12.80)	(0:12.25)	(0:12.43)	

Scratched: Goliotus (#2), Tippa (#3), Crimson Vine (#7), Nishino Crescent (#12), Big Story (#14), Eaglelou (#19)

Report Created: Sat 12 October 2024 18:18:09 GMT+11 (Note: Timing is based on positional data)

[] Position in running at each section and finish #

-:--.- No data available at this section NA No data available

Background shading for fastest section

Saddle cloth number

DNF Did not finish

DNT Did not finish





Race 10: Beyond Ink Handicap (Heat of Sportsbet Skybeau Series) - 2000m

12 October 2024 - 5:30PM

Track Rating: Good 3, Weather: Fine, Rail Position: True



Section Field Time	s						Overall 2:03.77 (0:14.35)	L1800 1:49.42 (0:12.61)	L1600 1:36.81 (0:13.03)	L1400 1:23.78 (0:12.62)	L1200 1:11.16 (0:12.62)	L1000 0:58.54 (0:12.33)	
Position	#	Horse/Jockey	Barrier	Top Speed [km/h]	Fastest Section	First 400m							Distance Travelled From Winner [m]
11	5	SMILING ASSASSIN	4	66.5	0:11.20	0:28.28	2:05.23	1:49.88 [11]	1:36.94 [11]	1:23.70 [11]	1:10.74 [11]	0:58.42 [11]	+1
		Kayla Crowther		800-600	400-200		(0:15.35)	(0:12.94)	(0:13.24)	(0:12.96)	(0:12.32)	(0:12.61)	
12	13	SANDASTAN	1	66.0	0:11.28	0:27.81	2:05.32	1:50.36 [6]	1:37.51 [8]	1:24.24 [9]	1:11.22 [9]	0:58.76 [10]	-9
		Tatum Bull		1000-800	600-400		(0:14.96)	(0:12.85)	(0:13.27)	(0:13.02)	(0:12.46)	(0:12.50)	
13	10	MONTEPULCIANO	12	66.0	0:11.21	0:28.55	2:05.39	1:49.88 [12]	1:36.84 [13]	1:23.60 [12]	1:10.62 [13]	0:58.39 [13]	-2
		Joe Bowditch		1000-800	800-600		(0:15.51)	(0:13.04)	(0:13.24)	(0:12.98)	(0:12.23)	(0:12.64)	

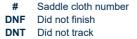
Scratched: Goliotus (#2), Tippa (#3), Crimson Vine (#7), Nishino Crescent (#12), Big Story (#14), Eaglelou (#19)

Report Created: Sat 12 October 2024 18:18:09 GMT+11 (Note: Timing is based on positional data)

Position in running at each section and finish -:--- No data available at this section

No data available

Background shading for fastest section







Race 10: Beyond Ink Handicap (Heat of Sportsbet Skybeau Series) - 2000m

12 October 2024 - 5:30PM

Track Rating: Good 3, Weather: Fine, Rail Position: True



Section Field Time	es						L800 0:46.21 (0:11.68)	L600 0:34.53 (0:11.32)	L400 0:23.20 (0:11.31)	L200 0:11.89 (0:11.89)		
Position	#	Horse/Jockey	Barrier	Top Speed [km/h]	Fastest Section	First 400m					Margin	Distance Travelled From Winner [m]
1	6	MOTORACE	10	65.3	0:11.32	0:26.95	0:46.21 [1]	0:34.53 [1]	0:23.21 [1]	0:11.89 [1]	2:03.77	
		Todd Pannell		800-600	600-400		(0:11.68)	(0:11.32)	(0:11.32)	(0:11.89)		
2	15	GHETTO SUPASTAR	11	66.2	0:11.03	0:27.59	0:45.10 [8]	0:33.66 [8]	0:22.50 [6]	0:11.47 [2]	0.0L	-1
		Caitlin Jones		800-600	400-200		(0:11.44)	(0:11.16)	(0:11.03)	(0:11.47)		
3	4	YURI ROYALE	5	66.4	0:11.39	0:27.43	0:46.42 [4]	0:34.76 [3]	0:23.35 [3]	0:11.96 [3]	3.6L	+2
		Jake Toeroek		800-600	400-200		(0:11.66)	(0:11.41)	(0:11.39)	(0:11.96)		
4	1	ARUGAMAMA	8	66.0	0:11.33	0:27.65	0:46.22 [6]	0:34.65 [5]	0:23.32 [5]	0:11.87 [5]	4.5L	-1
		Jason Holder		800-600	600-400		(0:11.56)	(0:11.33)	(0:11.45)	(0:11.87)		
5	9	EUREKA'S VICTORY	3	64.4	0:11.47	0:27.21	0:46.97 [2]	0:35.07 [4]	0:23.60 [4]	0:12.06 [6]	5.8L	+0
		Stacey Metcalfe		800-600	600-400		(0:11.90)	(0:11.47)	(0:11.54)	(0:12.06)		
6	8	DUNALLEY	2	65.8	0:11.45	0:27.66	0:46.90 [3]	0:35.23 [2]	0:23.78 [2]	0:12.28 [4]	6.0L	-9
		Lachlan Neindorf		800-600	600-400		(0:11.67)	(0:11.45)	(0:11.50)	(0:12.28)		
7	16	DISAGREEABLE MISS	13	65.0	0:11.35	0:27.91	0:46.18 [7]	0:34.72 [7]	0:23.37 [7]	0:12.01 [7]	6.4L	-2
		Alana Livesey		600-400	600-400		(0:11.46)	(0:11.35)	(0:11.36)	(0:12.01)		
8	11	MAGNETIC EDGE	14	68.0	0:10.97	0:28.52	0:45.42 [11]	0:34.10 [11]	0:23.13 [10]	0:11.86 [10]	6.5L	+1
		Samuel Payne		800-600	600-400		(0:11.32)	(0:10.97)	(0:11.27)	(0:11.86)		
9	17	SILENT DON	6	64.4	0:11.45	0:27.56	0:46.75 [5]	0:35.07 [6]	0:23.58 [8]	0:12.13 [9]	7.7L	+1
		Rochelle Milnes		800-600	400-200		(0:11.68)	(0:11.49)	(0:11.45)	(0:12.13)		
10	18	SACRED KENSHI	7	67.6	0:11.19	0:28.24	0:46.09 [9]	0:34.78 [9]	0:23.59 [9]	0:12.20 [8]	8.1L	+5

(0:11.31)

(0:11.19)

(0:11.39)

(0:12.20)

Scratched: Goliotus (#2), Tippa (#3), Crimson Vine (#7), Nishino Crescent (#12), Big Story (#14), Eaglelou (#19)

Report Created: Sat 12 October 2024 18:18:09 GMT+11 (Note: Timing is based on positional data)

[] Position in running at each section and finish

Sairyn Fawke

-:--.- No data available at this section NA No data available

Background shading for fastest section

Saddle cloth number

DNF Did not finish

1000-800

600-400

DNT Did not track





Race 10: Beyond Ink Handicap (Heat of Sportsbet Skybeau Series) - 2000m

12 October 2024 - 5:30PM

Track Rating: Good 3, Weather: Fine, Rail Position: True



Section Field								L800 0:46.21 (0:11.68)	L600 0:34.53 (0:11.32)	L400 0:23.20 (0:11.31)	L200 0:11.89 (0:11.89)		
Positi	ion #	Horse	e/Jockey	Barrier	Top Speed [km/h]	Fastest Section	First 400m					Margin	Distance Travelled From Winner [m]
11	5	SMIL	ING ASSASSIN	4	66.5	0:11.20	0:28.28	0:45.81 [12]	0:34.39 [12]	0:23.05 [13]	0:11.85 [12]	9.5L	+1
		Kayla	Crowther		800-600	400-200		(0:11.42)	(0:11.34)	(0:11.20)	(0:11.85)		
12	13	3 SANE	DASTAN	1	66.0	0:11.28	0:27.81	0:46.26 [10]	0:34.91 [10]	0:23.62 [11]	0:12.14 [11]	10.1L	-9
		Tatum	n Bull		1000-800	600-400		(0:11.35)	(0:11.28)	(0:11.48)	(0:12.14)		
13	10	MON.	TEPULCIANO	12	66.0	0:11.21	0:28.55	0:45.75 [13]	0:34.54 [13]	0:23.27 [12]	0:11.87 [13]	10.5L	-2
		Joe B	Bowditch		1000-800	800-600		(0:11.21)	(0:11.27)	(0:11.40)	(0:11.87)		

Scratched: Goliotus (#2), Tippa (#3), Crimson Vine (#7), Nishino Crescent (#12), Big Story (#14), Eaglelou (#19)

Report Created: Sat 12 October 2024 18:18:09 GMT+11 (Note: Timing is based on positional data)

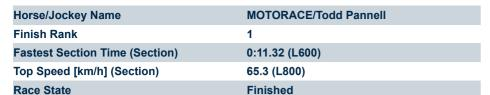
Position in running at each section and finish -:--- No data available at this section

No data available

Background shading for fastest section

Saddle cloth number **DNF** Did not finish **DNT** Did not track







Race 10: Beyond Ink Handicap (Heat of Sportsbet Skybeau Series) - 2000m

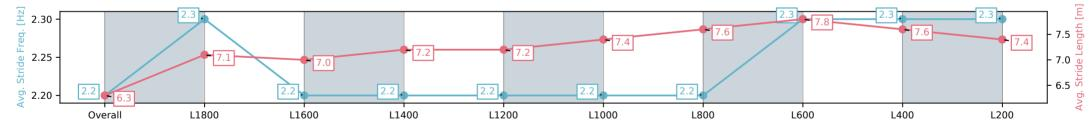


12 October 2024 - 5:30PM

Track Rating: Good 3, Weather: Fine, Rail Position: True

Section	Overall	L1800	L1600	L1400	L1200	L1000	L800	L600	L400	L200
Section Times	2:03.77 [1] (0:14.34)	1:49.43 [1] (0:12.61)	1:36.82 [1] (0:13.03)	1:23.79 [1] (0:12.63)	1:11.16 [1] (0:12.61)	0:58.55 [1] (0:12.34)	0:46.21 [1] (0:11.68)	0:34.53 [1] (0:11.32)	0:23.21 [1] (0:11.32)	0:11.89 [1] (0:11.89)
Average Speed [km/h]	50.3	57.6	55.3	57.0	57.1	59.0	62.3	64.7	63.6	60.5
Top Speed [km/h]	59.9	59.8	55.8	58.3	58.1	60.9	64.7	65.3	65.0	62.2
Avg. Dist. to Rail [m]	7.6	2.0	0.7	0.7	0.8	1.9	2.6	3.8	6.2	6.5
Avg. Stride Freq. [Hz]	2.2	2.3	2.2	2.2	2.2	2.2	2.2	2.3	2.3	2.3
Avg. Stride Length [m]	6.3	7.1	7.0	7.2	7.2	7.4	7.6	7.8	7.6	7.4



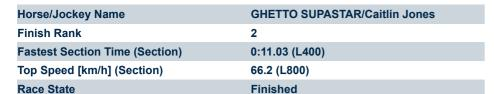




[] Ranking at each section and finish

:--.- No data available at this section







Race 10: Beyond Ink Handicap (Heat of Sportsbet Skybeau Series) - 2000m



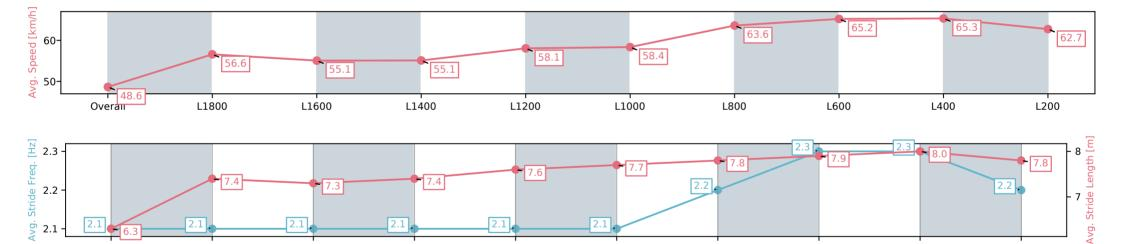
12 October 2024 - 5:30PM

Track Rating: Good 3, Weather: Fine, Rail Position: True

L600

L800

Section	Overall	L1800	L1600	L1400	L1200	L1000	L800	L600	L400	L200
Section Times	2:03.77 [2] (0:14.81)	1:48.96 [5] (0:12.78)	1:36.18 [5] (0:13.15)	1:23.03 [7] (0:13.07)	1:09.96 [7] (0:12.43)	0:57.53 [8] (0:12.43)	0:45.10 [8] (0:11.44)	0:33.66 [8] (0:11.16)	0:22.50 [6] (0:11.03)	0:11.47 [2] (0:11.47)
Average Speed [km/h]	48.6	56.6	55.1	55.1	58.1	58.4	63.6	65.2	65.3	62.7
Top Speed [km/h]	57.6	57.6	55.8	57.2	58.5	60.7	65.6	66.2	65.6	65.1
Avg. Dist. to Rail [m]	7.2	1.4	2.0	1.5	1.0	1.8	2.2	2.6	6.5	6.8
Avg. Stride Freq. [Hz]	2.1	2.1	2.1	2.1	2.1	2.1	2.2	2.3	2.3	2.2
Ava. Stride Lenath [m]	6.3	7.4	7.3	7.4	7.6	7.7	7.8	7.9	8.0	7.8



L1000

L1200



L1600

L1400

L1800

[] Ranking at each section and finish

:--.- No data available at this section

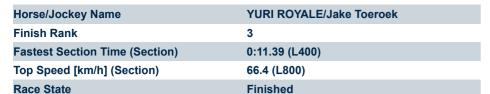
Overall

NA No data available



L400

L200





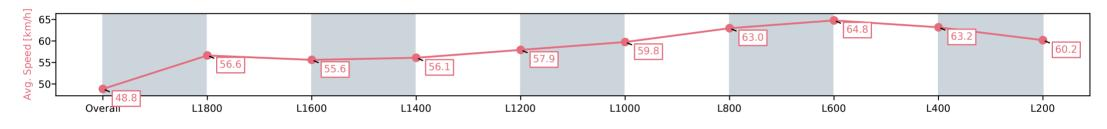
Race 10: Beyond Ink Handicap (Heat of Sportsbet Skybeau Series) - 2000m

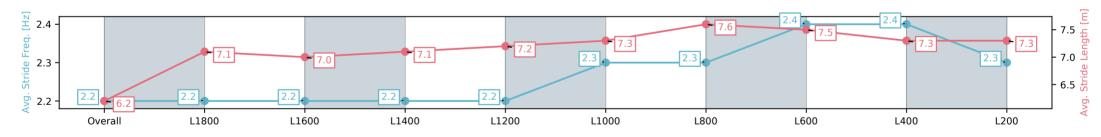


12 October 2024 - 5:30PM

Track Rating: Good 3, Weather: Fine, Rail Position: True

Section	Overall	L1800	L1600	L1400	L1200	L1000	L800	L600	L400	L200
Section Times	2:04.32 [3] (0:14.75)	1:49.57 [3] (0:12.68)	1:36.89 [3] (0:12.98)	1:23.91 [4] (0:12.83)	1:11.08 [4] (0:12.44)	0:58.64 [4] (0:12.22)	0:46.42 [4] (0:11.66)	0:34.76 [3] (0:11.41)	0:23.35 [3] (0:11.39)	0:11.96 [3] (0:11.96)
Average Speed [km/h]	48.8	56.6	55.6	56.1	57.9	59.8	63.0	64.8	63.2	60.2
Top Speed [km/h]	58.7	58.4	56.7	57.5	58.7	62.0	65.4	66.4	65.1	61.8
Avg. Dist. to Rail [m]	2.8	0.5	0.6	0.7	1.1	2.5	4.2	5.7	7.0	6.6
Avg. Stride Freq. [Hz]	2.2	2.2	2.2	2.2	2.2	2.3	2.3	2.4	2.4	2.3
Avg. Stride Length [m]	6.2	7.1	7.0	7.1	7.2	7.3	7.6	7.5	7.3	7.3



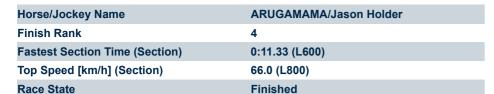




[] Ranking at each section and finish

:--.- No data available at this section







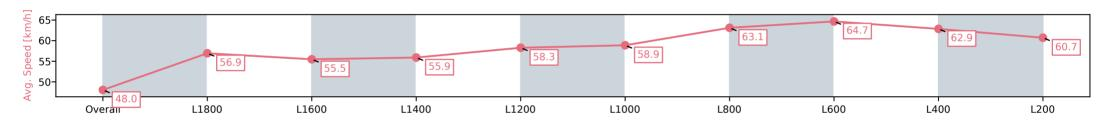
Race 10: Beyond Ink Handicap (Heat of Sportsbet Skybeau Series) - 2000m

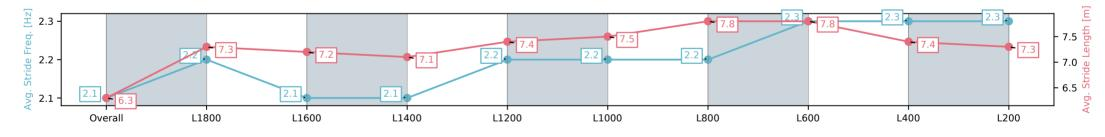


12 October 2024 - 5:30PM

Track Rating: Good 3, Weather: Fine, Rail Position: True

Section	Overall	L1800	L1600	L1400	L1200	L1000	L800	L600	L400	L200
Section Times	2:04.46 [4] (0:14.98)	1:49.48 [7] (0:12.67)	1:36.81 [6] (0:13.01)	1:23.80 [5] (0:12.88)	1:10.92 [6] (0:12.35)	0:58.57 [5] (0:12.35)	0:46.22 [6] (0:11.56)	0:34.65 [5] (0:11.33)	0:23.32 [5] (0:11.45)	0:11.87 [5] (0:11.87)
Average Speed [km/h]	48.0	56.9	55.5	55.9	58.3	58.9	63.1	64.7	62.9	60.7
Top Speed [km/h]	57.0	58.1	56.8	58.3	58.7	61.8	64.1	66.0	65.2	61.8
Avg. Dist. to Rail [m]	5.6	0.7	0.6	0.1	0.4	1.6	3.1	3.9	5.1	5.9
Avg. Stride Freq. [Hz]	2.1	2.2	2.1	2.1	2.2	2.2	2.2	2.3	2.3	2.3
Avg. Stride Length [m]	6.3	7.3	7.2	7.1	7.4	7.5	7.8	7.8	7.4	7.3



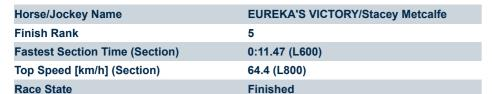




[] Ranking at each section and finish

:--.- No data available at this section







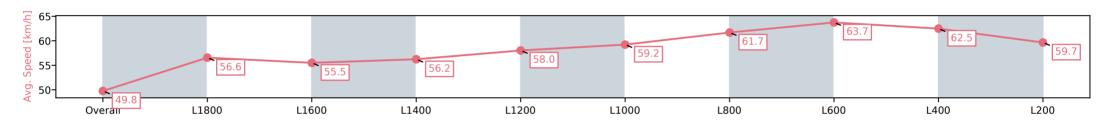
Race 10: Beyond Ink Handicap (Heat of Sportsbet Skybeau Series) - 2000m

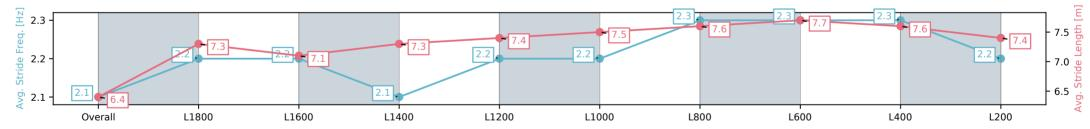


12 October 2024 - 5:30PM

Track Rating: Good 3, Weather: Fine, Rail Position: True

Section	Overall	L1800	L1600	L1400	L1200	L1000	L800	L600	L400	L200
Section Times	2:04.66 [5] (0:14.50)	1:50.16 [2] (0:12.71)	1:37.45 [2] (0:12.98)	1:24.47 [2] (0:12.79)	1:11.68 [2] (0:12.42)	0:59.26 [2] (0:12.28)	0:46.97 [2] (0:11.90)	0:35.07 [4] (0:11.47)	0:23.60 [4] (0:11.54)	0:12.06 [6] (0:12.06)
Average Speed [km/h]	49.8	56.6	55.5	56.2	58.0	59.2	61.7	63.7	62.5	59.7
Top Speed [km/h]	59.2	59.1	56.6	57.5	58.7	60.8	63.0	64.4	63.8	61.1
Avg. Dist. to Rail [m]	2.9	1.0	0.4	0.6	1.0	2.2	3.8	3.9	6.0	6.6
Avg. Stride Freq. [Hz]	2.1	2.2	2.2	2.1	2.2	2.2	2.3	2.3	2.3	2.2
Avg. Stride Length [m]	6.4	7.3	7.1	7.3	7.4	7.5	7.6	7.7	7.6	7.4



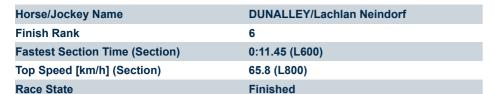




Ranking at each section and finish

:--.- No data available at this section







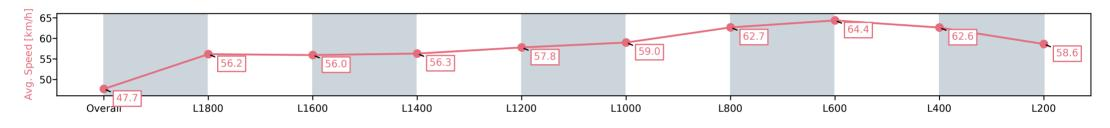
Race 10: Beyond Ink Handicap (Heat of Sportsbet Skybeau Series) - 2000m

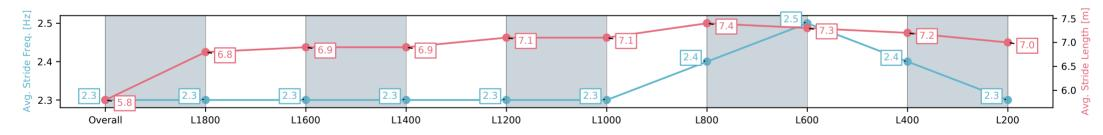


12 October 2024 - 5:30PM

Track Rating: Good 3, Weather: Fine, Rail Position: True

Section	Overall	L1800	L1600	L1400	L1200	L1000	L800	L600	L400	L200
Section Times	2:04.70 [6] (0:15.09)	1:49.61 [8] (0:12.56)	1:37.04 [7] (0:12.70)	1:24.34 [3] (0:12.79)	1:11.55 [3] (0:12.43)	0:59.12 [3] (0:12.22)	0:46.90 [3] (0:11.67)	0:35.23 [2] (0:11.45)	0:23.78 [2] (0:11.50)	0:12.28 [4] (0:12.28)
Average Speed [km/h]	47.7	56.2	56.0	56.3	57.8	59.0	62.7	64.4	62.6	58.6
Top Speed [km/h]	58.1	58.3	56.8	57.7	58.8	61.9	65.2	65.8	64.6	61.1
Avg. Dist. to Rail [m]	0.9	4.0	4.7	3.9	2.6	0.9	3.5	5.3	5.9	6.0
Avg. Stride Freq. [Hz]	2.3	2.3	2.3	2.3	2.3	2.3	2.4	2.5	2.4	2.3
Avg. Stride Length [m]	5.8	6.8	6.9	6.9	7.1	7.1	7.4	7.3	7.2	7.0



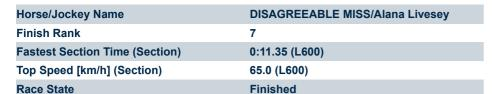




Ranking at each section and finish

:--.- No data available at this section







Race 10: Beyond Ink Handicap (Heat of Sportsbet Skybeau Series) - 2000m

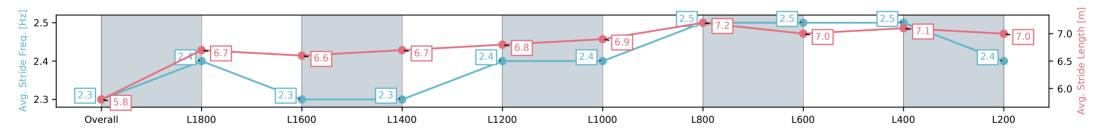


12 October 2024 - 5:30PM

Track Rating: Good 3, Weather: Fine, Rail Position: True

Section	Overall	L1800	L1600	L1400	L1200	L1000	L800	L600	L400	L200
Section Times	2:04.75 [7] (0:15.15)	1:49.60 [9] (0:12.76)	1:36.84 [9] (0:13.05)	1:23.79 [8] (0:12.86)	1:10.93 [8] (0:12.32)	0:58.61 [7] (0:12.43)	0:46.18 [7] (0:11.46)	0:34.72 [7] (0:11.35)	0:23.37 [7] (0:11.36)	0:12.01 [7] (0:12.01)
Average Speed [km/h]	47.6	56.6	55.3	56.0	58.5	58.4	63.7	64.1	63.4	60.0
Top Speed [km/h]	57.9	58.6	56.8	59.2	59.1	61.9	64.9	64.9	65.0	62.3
Avg. Dist. to Rail [m]	7.9	1.2	0.7	0.5	0.2	1.4	2.8	2.9	5.0	8.6
Avg. Stride Freq. [Hz]	2.3	2.4	2.3	2.3	2.4	2.4	2.5	2.5	2.5	2.4
Avg. Stride Length [m]	5.8	6.7	6.6	6.7	6.8	6.9	7.2	7.0	7.1	7.0



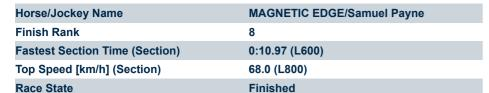




Ranking at each section and finish

:--.- No data available at this section







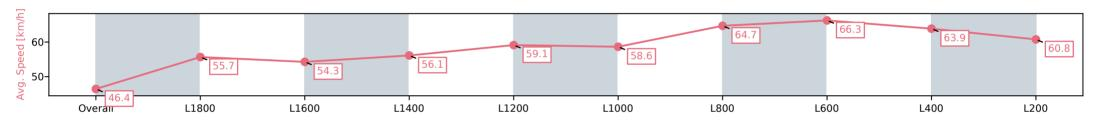
Race 10: Beyond Ink Handicap (Heat of Sportsbet Skybeau Series) - 2000m

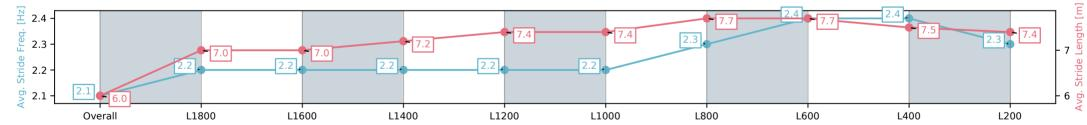


12 October 2024 - 5:30PM

Track Rating: Good 3, Weather: Fine, Rail Position: True

Section	Overall	L1800	L1600	L1400	L1200	L1000	L800	L600	L400	L200
Section Times	2:04.77 [8] (0:15.52)	1:49.25 [13] (0:13.00)	1:36.25 [12] (0:13.31)	1:22.94 [13] (0:12.83)	1:10.11 [12] (0:12.20)	0:57.91 [12] (0:12.49)	0:45.42 [11] (0:11.32)	0:34.10 [11] (0:10.97)	0:23.13 [10] (0:11.27)	0:11.86 [10] (0:11.86)
Average Speed [km/h]	46.4	55.7	54.3	56.1	59.1	58.6	64.7	66.3	63.9	60.8
Top Speed [km/h]	56.1	56.9	55.7	58.5	60.1	61.8	68.0	68.0	65.2	63.1
Avg. Dist. to Rail [m]	7.2	1.3	1.3	1.5	1.7	3.2	3.5	2.4	7.4	10.0
Avg. Stride Freq. [Hz]	2.1	2.2	2.2	2.2	2.2	2.2	2.3	2.4	2.4	2.3
Avg. Stride Length [m]	6.0	7.0	7.0	7.2	7.4	7.4	7.7	7.7	7.5	7.4



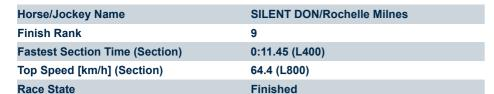




Ranking at each section and finish

:--.- No data available at this section







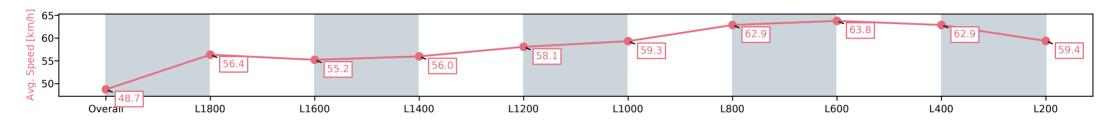
Race 10: Beyond Ink Handicap (Heat of Sportsbet Skybeau Series) - 2000m

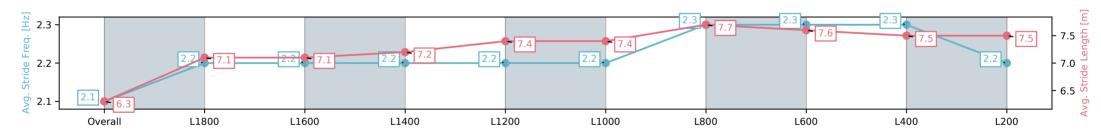


12 October 2024 - 5:30PM

Track Rating: Good 3, Weather: Fine, Rail Position: True

Section	Overall	L1800	L1600	L1400	L1200	L1000	L800	L600	L400	L200
Section Times	2:04.96 [9] (0:14.78)	1:50.18 [4] (0:12.79)	1:37.39 [4] (0:13.11)	1:24.28 [6] (0:12.85)	1:11.43 [5] (0:12.41)	0:59.02 [6] (0:12.27)	0:46.75 [5] (0:11.68)	0:35.07 [6] (0:11.49)	0:23.58 [8] (0:11.45)	0:12.13 [9] (0:12.13)
Average Speed [km/h]	48.7	56.4	55.2	56.0	58.1	59.3	62.9	63.8	62.9	59.4
Top Speed [km/h]	58.2	57.6	56.3	57.8	58.8	62.1	63.9	64.4	64.1	61.8
Avg. Dist. to Rail [m]	3.1	0.5	1.6	1.3	1.5	2.3	3.9	4.1	7.3	9.0
Avg. Stride Freq. [Hz]	2.1	2.2	2.2	2.2	2.2	2.2	2.3	2.3	2.3	2.2
Avg. Stride Length [m]	6.3	7.1	7.1	7.2	7.4	7.4	7.7	7.6	7.5	7.5



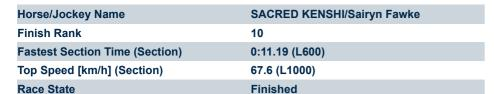




[] Ranking at each section and finish

:--.- No data available at this section







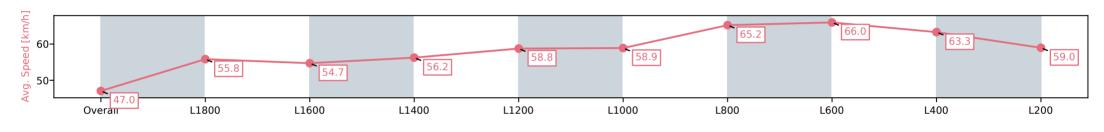
Race 10: Beyond Ink Handicap (Heat of Sportsbet Skybeau Series) - 2000m

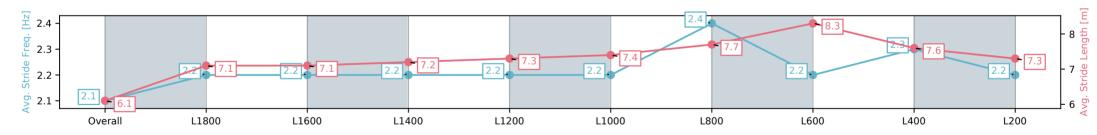


12 October 2024 - 5:30PM

Track Rating: Good 3, Weather: Fine, Rail Position: True

Section	Overall	L1800	L1600	L1400	L1200	L1000	L800	L600	L400	L200
Section Times	2:05.02 [10] (0:15.31)	1:49.71 [10] (0:12.93)	1:36.78 [10] (0:13.21)	1:23.57 [10] (0:12.80)	1:10.77 [10] (0:12.25)	0:58.52 [9] (0:12.43)	0:46.09 [9] (0:11.31)	0:34.78 [9] (0:11.19)	0:23.59 [9] (0:11.39)	0:12.20 [8] (0:12.20)
Average Speed [km/h]	47.0	55.8	54.7	56.2	58.8	58.9	65.2	66.0	63.3	59.0
Top Speed [km/h]	55.9	57.0	56.9	59.2	59.3	61.8	67.6	67.4	65.4	61.3
Avg. Dist. to Rail [m]	4.9	0.8	1.1	1.3	1.3	3.1	4.8	5.9	9.7	11.0
Avg. Stride Freq. [Hz]	2.1	2.2	2.2	2.2	2.2	2.2	2.4	2.2	2.3	2.2
Avg. Stride Length [m]	6.1	7.1	7.1	7.2	7.3	7.4	7.7	8.3	7.6	7.3



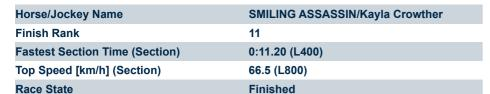




[] Ranking at each section and finish

:--.- No data available at this section







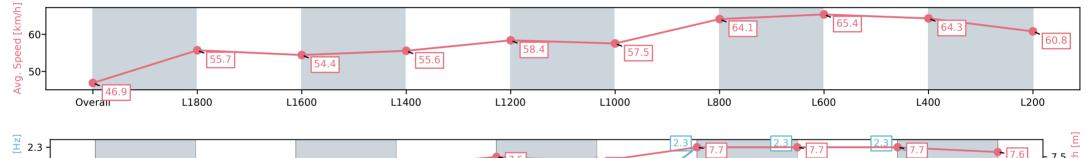
Race 10: Beyond Ink Handicap (Heat of Sportsbet Skybeau Series) - 2000m

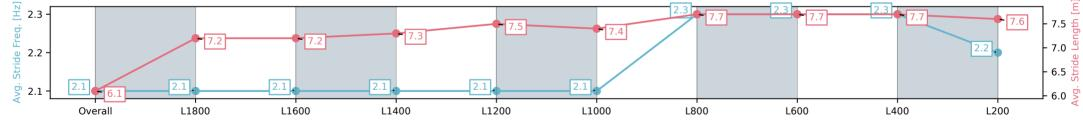


12 October 2024 - 5:30PM

Track Rating: Good 3, Weather: Fine, Rail Position: True

Section	Overall	L1800	L1600	L1400	L1200	L1000	L800	L600	L400	L200
Section Times	2:05.23 [11] (0:15.35)	1:49.88 [11] (0:12.94)	1:36.94 [11] (0:13.24)	1:23.70 [11] (0:12.96)	1:10.74 [11] (0:12.32)	0:58.42 [11] (0:12.61)	0:45.81 [12] (0:11.42)	0:34.39 [12] (0:11.34)	0:23.05 [13] (0:11.20)	0:11.85 [12] (0:11.85)
Average Speed [km/h]	46.9	55.7	54.4	55.6	58.4	57.5	64.1	65.4	64.3	60.8
Top Speed [km/h]	56.6	56.6	55.8	57.9	59.6	60.5	66.2	66.5	65.9	62.8
Avg. Dist. to Rail [m]	2.9	0.5	0.4	0.1	0.3	1.4	3.9	6.1	9.1	11.2
Avg. Stride Freq. [Hz]	2.1	2.1	2.1	2.1	2.1	2.1	2.3	2.3	2.3	2.2
Avg. Stride Length [m]	6.1	7.2	7.2	7.3	7.5	7.4	7.7	7.7	7.7	7.6



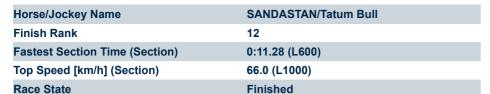




Ranking at each section and finish

:--.- No data available at this section







Race 10: Beyond Ink Handicap (Heat of Sportsbet Skybeau Series) - 2000m

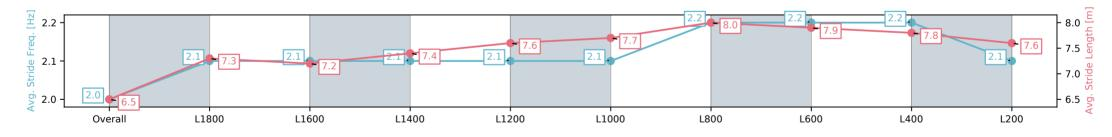


12 October 2024 - 5:30PM

Track Rating: Good 3, Weather: Fine, Rail Position: True

Section	Overall	L1800	L1600	L1400	L1200	L1000	L800	L600	L400	L200
Section Times	2:05.32 [12] (0:14.96)	1:50.36 [6] (0:12.85)	1:37.51 [8] (0:13.27)	1:24.24 [9] (0:13.02)	1:11.22 [9] (0:12.46)	0:58.76 [10] (0:12.50)	0:46.26 [10] (0:11.35)	0:34.91 [10] (0:11.28)	0:23.62 [11] (0:11.48)	0:12.14 [11] (0:12.14)
Average Speed [km/h]	48.1	55.7	54.2	55.3	57.8	57.9	63.8	64.0	62.7	59.3
Top Speed [km/h]	56.8	56.7	55.8	58.0	58.3	61.6	66.0	65.2	63.5	61.4
Avg. Dist. to Rail [m]	0.8	1.3	0.3	0.1	0.2	0.9	1.3	1.2	4.6	6.4
Avg. Stride Freq. [Hz]	2.0	2.1	2.1	2.1	2.1	2.1	2.2	2.2	2.2	2.1
Avg. Stride Length [m]	6.5	7.3	7.2	7.4	7.6	7.7	8.0	7.9	7.8	7.6



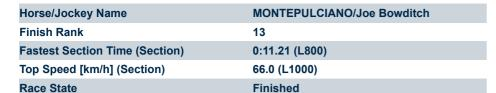




[] Ranking at each section and finish

:--.- No data available at this section







Race 10: Beyond Ink Handicap (Heat of Sportsbet Skybeau Series) - 2000m



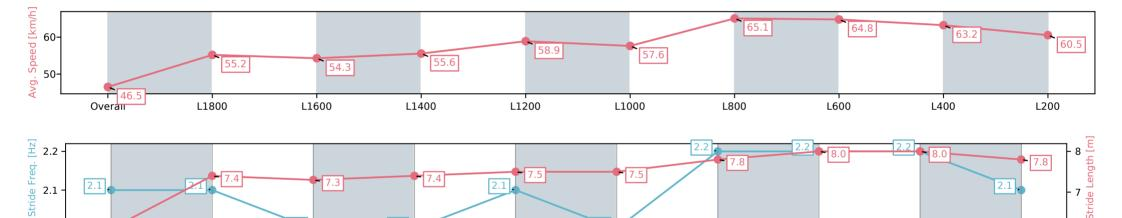
12 October 2024 - 5:30PM

Track Rating: Good 3, Weather: Fine, Rail Position: True

L600

L800

Section	Overall	L1800	L1600	L1400	L1200	L1000	L800	L600	L400	L200
Section Times	2:05.39 [13] (0:15.51)	1:49.88 [12] (0:13.04)	1:36.84 [13] (0:13.24)	1:23.60 [12] (0:12.98)	1:10.62 [13] (0:12.23)	0:58.39 [13] (0:12.64)	0:45.75 [13] (0:11.21)	0:34.54 [13] (0:11.27)	0:23.27 [12] (0:11.40)	0:11.87 [13] (0:11.87)
Average Speed [km/h]	46.5	55.2	54.3	55.6	58.9	57.6	65.1	64.8	63.2	60.5
Top Speed [km/h]	55.4	55.5	55.6	57.6	60.3	62.1	66.0	65.7	64.4	62.8
Avg. Dist. to Rail [m]	6.1	0.7	0.3	0.4	1.2	2.2	2.8	3.2	7.0	9.1
Avg. Stride Freq. [Hz]	2.1	2.1	2.0	2.0	2.1	2.0	2.2	2.2	2.2	2.1
Avg. Stride Length [m]	6.1	7.4	7.3	7.4	7.5	7.5	7.8	8.0	8.0	7.8



L1000

L1200



L1600

L1800

2.0

L1400

[] Ranking at each section and finish

:--.- No data available at this section

Overall

NA No data available

Avg.

2.0



L400

L200