

Thomas Farms RC Murray Bridge SA

Race 6: Terminix Murray Bridge Handicap - 1600m

13 July 2024 - 2:02PM

Track Rating: Soft 5, Weather: Fine, Rail Position: +2m 1200m Chute, +5m Remainder



| 1 4 FAV Roci 2 11 BON Just 3 6 OUT Ada | rse/Jockey | Barrier | Top Speed | E | | | | | | | | |
|--|---------------------------------|---------|-----------|--------------------|---------------|-----------|--------------|--------------|--------------|--------------|--------------|--|
| Pool 2 11 BON Just 3 6 OUT Adam | | | [km/h] | Fastest Section | First 400m | | | | | | | Distance Travelled From Winner [m] |
| 2 11 BON Just 3 6 OUT Ada | VOURITE CHILD | 3 | 66.8 | 0:11.06 | 0:25.63 | 1:37.91 | 1:23.34 [4] | 1:12.28 [5] | 1:00.85 [5] | 0:48.42 [6] | 0:35.60 [6] | |
| Just 3 6 OUT Ada | chelle Milnes | | 1600-1400 | 1400-1200 | | (0:14.56) | (0:11.06) | (0:11.43) | (0:12.43) | (0:12.82) | (0:12.02) | |
| 3 6 OUT | NNIE GANGSTER | 4 | 65.9 | 0:11.06 | 0:25.79 | 1:38.17 | 1:23.44 [6] | 1:12.38 [6] | 1:00.94 [7] | 0:48.57 [7] | 0:35.77 [8] | -3 |
| Ada | stin Potter | | 1600-1400 | 1400-1200 | | (0:14.73) | (0:11.06) | (0:11.44) | (0:12.37) | (0:12.80) | (0:12.10) | |
| | JTTA COMPTON | 6 | 68.2 | 0:10.89 | 0:25.54 | 1:38.26 | 1:23.61 [5] | 1:12.72 [3] | 1:01.28 [3] | 0:48.92 [3] | 0:36.12 [4] | -1 |
| 4 7 AITC | am McCabe | | 1600-1400 | 1400-1200 | | (0:14.65) | (0:10.89) | (0:11.44) | (0:12.36) | (0:12.80) | (0:12.06) | |
| | TCH D'AMICO | 10 | 64.8 | 0:11.27 | 0:26.12 | 1:38.58 | 1:23.73 [8] | 1:12.46 [8] | 1:01.02 [9] | 0:48.97 [8] | 0:36.23 [7] | -1 |
| Alan | na Livesey | | 1600-1400 | 1400-1200 | | (0:14.85) | (0:11.27) | (0:11.44) | (0:12.05) | (0:12.74) | (0:12.16) | |
| 5 10 CAL | ALL ME VEXATIOUS | 5 | 64.6 | 0:11.28 | 0:26.28 | 1:38.68 | 1:23.68 [9] | 1:12.40 [10] | 1:00.96 [10] | 0:48.86 [10] | 0:36.23 [9] | +4 |
| Dom | m Tourneur | | 1600-1400 | 1400-1200 | | (0:15.00) | (0:11.28) | (0:11.44) | (0:12.10) | (0:12.63) | (0:12.44) | |
| 6 2 SOA | ARING EAGLE | 1 | 65.8 | 0:11.09 | 0:25.83 | 1:38.94 | 1:24.20 [7] | 1:13.11 [7] | 1:01.76 [6] | 0:49.49 [5] | 0:36.94 [3] | -8 |
| Jaco | cob Opperman | | 1400-1200 | 1400-1200 | | (0:14.74) | (0:11.09) | (0:11.35) | (0:12.27) | (0:12.55) | (0:12.19) | |
| 7 8 FRA | ANCE'S BOY | 2 | 66.8 | 0:10.99 | 0:25.38 | 1:39.42 | 1:25.03 [1] | 1:14.04 [2] | 1:02.83 [2] | 0:50.33 [2] | 0:37.74 [1] | -5 |
| Jade | de Doyle | | 1600-1400 | 1400-1200 | | (0:14.39) | (0:10.99) | (0:11.21) | (0:12.50) | (0:12.59) | (0:12.28) | |
| 8 5 GRI | RINZINGER STAR | 7 | 64.9 | 0:11.15 | 0:26.20 | 1:39.94 | 1:24.89 [10] | 1:13.74 [9] | 1:02.40 [8] | 0:50.14 [9] | 0:37.29 [10] | -1 |
| Ben | n Price | | 1600-1400 | 1400-1200 | | (0:15.05) | (0:11.15) | (0:11.34) | (0:12.26) | (0:12.85) | (0:12.14) | |
| 9 3 WOI | DRSFOLD | 9 | 66.8 | 0:10.90 | 0:25.32 | 1:41.71 | 1:27.29 [2] | 1:16.39 [1] | 1:05.12 [1] | 0:52.77 [1] | 0:39.96 [2] | +0 |
| Kayl | | | 1600-1400 | 1400-1200 | | (0:14.42) | (0:10.90) | (0:11.27) | (0:12.35) | (0:12.81) | (0:12.54) | |
| 10 9 UNF | yla Crowther | | | | | | | | | | | |
| Jess | yla Crowther IFAIR DISMISSAL | 8 | 65.9 | 0:11.13 | 0:25.62 | 1:42.00 | 1:27.51 [3] | 1:16.38 [4] | 1:04.98 [4] | 0:52.58 [4] | 0:39.78 [5] | +4 |

Scratched: Riverplate (#1)

Report Created: Sat 13 July 2024 14:51:54 GMT+10 (Note: Timing is based on positional data)

Position in running at each section and finish

No data available at this section

No data available

Background shading for fastest section

DNF Did not finish **DNT** Did not track

Saddle cloth number



The state of the s

RACINGSA

Thomas Farms RC Murray Bridge SA

Race 6: Terminix Murray Bridge Handicap - 1600m

13 July 2024 - 2:02PM

Track Rating: Soft 5, Weather: Fine, Rail Position: +2m 1200m Chute, +5m Remainder



 Section
 L400
 L200

 Field Times
 0:23.94
 0:12.05

 (0:11.88)
 (0:12.05)

| Position | # | Horse/Jockey | Barrier | Top Speed [km/h] | Fastest Section | First 400m | . , | , , | Margin | | | Distance Travelled From Winner [m] |
|----------|----|-------------------|---------|---------------------|--------------------|---------------|--------------|--------------|---------|--|---|--|
| 1 | 4 | FAVOURITE CHILD | 3 | 66.8 | 0:11.06 | 0:25.63 | 0:23.58 [5] | 0:12.06 [1] | 1:37.91 | | | |
| | | Rochelle Milnes | | 1600-1400 | 1400-1200 | | (0:11.52) | (0:12.06) | | | | |
| 2 | 11 | BONNIE GANGSTER | 4 | 65.9 | 0:11.06 | 0:25.79 | 0:23.67 [6] | 0:11.92 [3] | 1.7L | | ' | -3 |
| | | Justin Potter | | 1600-1400 | 1400-1200 | | (0:11.75) | (0:11.92) | | | | |
| 3 | 6 | OUTTA COMPTON | 6 | 68.2 | 0:10.89 | 0:25.54 | 0:24.06 [3] | 0:12.20 [2] | 2.3L | | | -1 |
| | | Adam McCabe | | 1600-1400 | 1400-1200 | | (0:11.86) | (0:12.20) | | | | |
| 4 | 7 | AITCH D'AMICO | 10 | 64.8 | 0:11.27 | 0:26.12 | 0:24.07 [7] | 0:12.28 [6] | 4.3L | | | -1 |
| | | Alana Livesey | | 1600-1400 | 1400-1200 | | (0:11.79) | (0:12.28) | | | | |
| 5 | 10 | CALL ME VEXATIOUS | 5 | 64.6 | 0:11.28 | 0:26.28 | 0:23.79 [10] | 0:12.14 [7] | 4.9L | | | +4 |
| | | Dom Tourneur | | 1600-1400 | 1400-1200 | | (0:11.65) | (0:12.14) | | | | |
| 6 | 2 | SOARING EAGLE | 1 | 65.8 | 0:11.09 | 0:25.83 | 0:24.75 [2] | 0:12.67 [5] | 6.7L | | | -8 |
| | | Jacob Opperman | | 1400-1200 | 1400-1200 | | (0:12.08) | (0:12.67) | | | | |
| 7 | 8 | FRANCE'S BOY | 2 | 66.8 | 0:10.99 | 0:25.38 | 0:25.45 [1] | 0:13.16 [4] | 9.8L | | | -5 |
| | | Jade Doyle | | 1600-1400 | 1400-1200 | | (0:12.28) | (0:13.16) | | | | |
| 8 | 5 | GRINZINGER STAR | 7 | 64.9 | 0:11.15 | 0:26.20 | 0:25.15 [8] | 0:13.09 [8] | 13.1L | | | -1 |
| | | Ben Price | | 1600-1400 | 1400-1200 | | (0:12.06) | (0:13.09) | | | | |
| 9 | 3 | WORSFOLD | 9 | 66.8 | 0:10.90 | 0:25.32 | 0:27.42 [4] | 0:14.49 [9] | 24.7L | | | +0 |
| | | Kayla Crowther | | 1600-1400 | 1400-1200 | | (0:12.93) | (0:14.49) | | | | |
| 10 | 9 | UNFAIR DISMISSAL | 8 | 65.9 | 0:11.13 | 0:25.62 | 0:27.17 [9] | 0:14.34 [10] | 26.5L | | | +4 |
| | | Jessica Eaton | | 1600-1400 | 1400-1200 | | (0:12.83) | (0:14.34) | | | | |

Scratched: Riverplate (#1)

Report Created: Sat 13 July 2024 14:51:54 GMT+10 (Note: Timing is based on positional data)

[] Position in running at each section and finish

No data available at this section

No data available

DNF Did not finishDNT Did not track

Saddle cloth number





Page 2/12

Horse/Jockey Name FAVOURITE CHILD/Rochelle Milnes Finish Rank 1 Fastest Section Time (Section) 0:11.06 (L1400) Top Speed [km/h] (Section) 66.8 (Overall)

Finished



Thomas Farms RC Murray Bridge SA - Professional

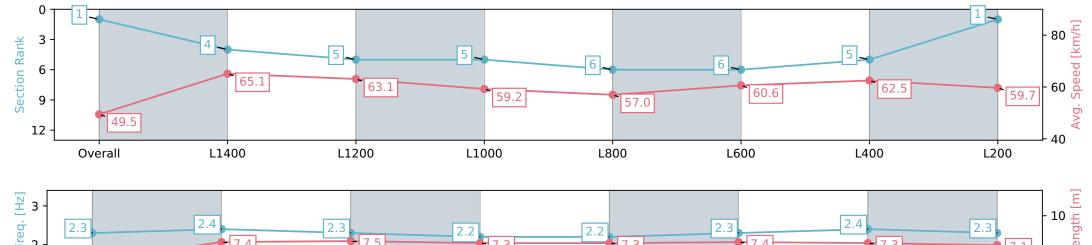
Race 6: Terminix Murray Bridge Handicap - 1600m

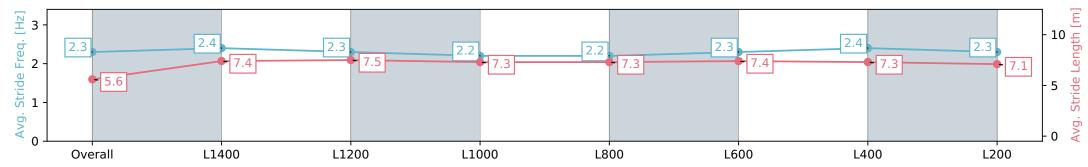
13 July 2024 - 2:02PM





| Section | Overall | L1400 | L1200 | L1000 | L800 | L600 | L400 | L200 |
|------------------------|--------------------------|--------------------------|--------------------------|--------------------------|--------------------------|--------------------------|--------------------------|--------------------------|
| Section Times | 1:37.91 [1] (0:14.56) | 1:23.34 [4] (0:11.06) | 1:12.28 [5] (0:11.43) | 1:00.85 [5] (0:12.43) | 0:48.42 [6] (0:12.82) | 0:35.60 [6] (0:12.02) | 0:23.58 [5] (0:11.52) | 0:12.06 [1] (0:12.06) |
| Average Speed [km/h] | 49.5 | 65.1 | 63.1 | 59.2 | 57.0 | 60.6 | 62.5 | 59.7 |
| Top Speed [km/h] | 65.7 | 66.8 | 64.6 | 61.6 | 59.7 | 61.8 | 63.5 | 61.8 |
| Avg. Dist. to Rail [m] | 2.2 | 1.0 | 2.1 | 4.2 | 2.9 | 3.3 | 7.1 | 5.5 |
| Avg. Stride Freq. [Hz] | 2.3 | 2.4 | 2.3 | 2.2 | 2.2 | 2.3 | 2.4 | 2.3 |
| Avg. Stride Length [m] | 5.6 | 7.4 | 7.5 | 7.3 | 7.3 | 7.4 | 7.3 | 7.1 |





Report Created: Sat 13 July 2024 14:51:58 GMT+10 (Note: Timing is based on positional data)

[] Ranking at each section and finish

-:--.- No data available at this section

NA No data available



Horse/Jockey Name BONNIE GANGSTER/Justin Potter Finish Rank 2 Fastest Section Time (Section) 0:11.06 (L1400) Top Speed [km/h] (Section) 65.9 (Overall)

Finished



Thomas Farms RC Murray Bridge SA - Professional

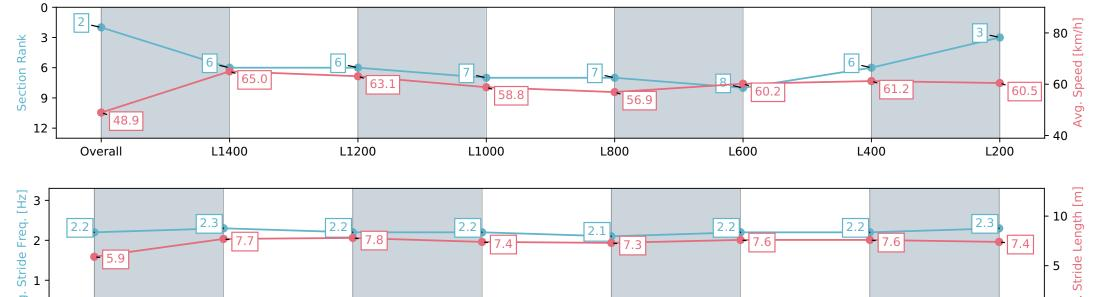
Race 6: Terminix Murray Bridge Handicap - 1600m


13 July 2024 - 2:02PM





| Section | Overall | L1400 | L1200 | L1000 | L800 | L600 | L400 | L200 |
|------------------------|--------------------------|--------------------------|--------------------------|--------------------------|--------------------------|--------------------------|--------------------------|--------------------------|
| Section Times | 1:38.17 [2] (0:14.73) | 1:23.44 [6] (0:11.06) | 1:12.38 [6] (0:11.44) | 1:00.94 [7] (0:12.37) | 0:48.57 [7] (0:12.80) | 0:35.77 [8] (0:12.10) | 0:23.67 [6] (0:11.75) | 0:11.92 [3] (0:11.92) |
| Average Speed [km/h] | 48.9 | 65.0 | 63.1 | 58.8 | 56.9 | 60.2 | 61.2 | 60.5 |
| Top Speed [km/h] | 64.3 | 65.9 | 65.8 | 61.1 | 59.0 | 60.9 | 61.9 | 61.4 |
| Avg. Dist. to Rail [m] | 3.1 | 1.6 | 1.2 | 2.1 | 2.4 | 3.1 | 6.2 | 6.6 |
| Avg. Stride Freq. [Hz] | 2.2 | 2.3 | 2.2 | 2.2 | 2.1 | 2.2 | 2.2 | 2.3 |
| Avg. Stride Length [m] | 5.9 | 7.7 | 7.8 | 7.4 | 7.3 | 7.6 | 7.6 | 7.4 |





Report Created: Sat 13 July 2024 14:52:01 GMT+10 (Note: Timing is based on positional data)

[] Ranking at each section and finish

-:--- No data available at this section

NA No data available



Horse/Jockey Name OUTTA COMPTON/Adam McCabe Finish Rank 3 Fastest Section Time (Section) Top Speed [km/h] (Section) 68.2 (Overall)

Finished



Thomas Farms RC Murray Bridge SA - Professional

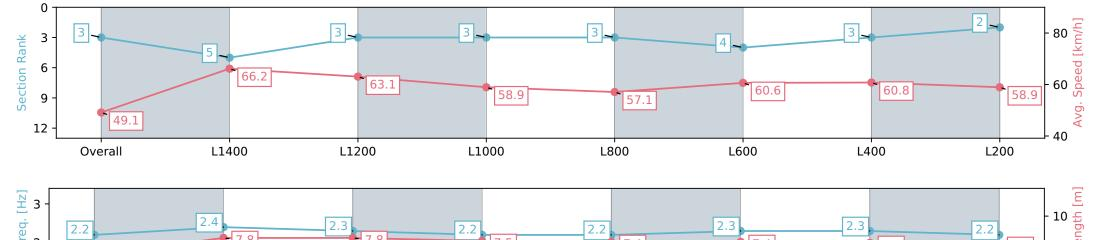
Race 6: Terminix Murray Bridge Handicap - 1600m

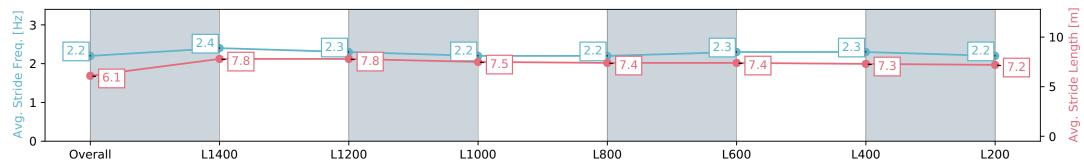
13 July 2024 - 2:02PM





| Section | Overall | L1400 | L1200 | L1000 | L800 | L600 | L400 | L200 |
|------------------------|--------------------------|--------------------------|--------------------------|--------------------------|--------------------------|--------------------------|--------------------------|--------------------------|
| Section Times | 1:38.26 [3] (0:14.65) | 1:23.61 [5] (0:10.89) | 1:12.72 [3] (0:11.44) | 1:01.28 [3] (0:12.36) | 0:48.92 [3] (0:12.80) | 0:36.12 [4] (0:12.06) | 0:24.06 [3] (0:11.86) | 0:12.20 [2] (0:12.20) |
| Average Speed [km/h] | 49.1 | 66.2 | 63.1 | 58.9 | 57.1 | 60.6 | 60.8 | 58.9 |
| Top Speed [km/h] | 64.5 | 68.2 | 65.3 | 61.6 | 59.1 | 62.0 | 62.5 | 60.2 |
| Avg. Dist. to Rail [m] | 4.4 | 1.7 | 1.4 | 2.3 | 2.8 | 4.3 | 5.7 | 5.0 |
| Avg. Stride Freq. [Hz] | 2.2 | 2.4 | 2.3 | 2.2 | 2.2 | 2.3 | 2.3 | 2.2 |
| Avg. Stride Length [m] | 6.1 | 7.8 | 7.8 | 7.5 | 7.4 | 7.4 | 7.3 | 7.2 |





Report Created: Sat 13 July 2024 14:52:05 GMT+10 (Note: Timing is based on positional data)

[] Ranking at each section and finish

-:--- No data available at this section

NA No data available



Horse/Jockey Name AITCH D'AMICO/Alana Livesey Finish Rank 4 Fastest Section Time (Section) 0:11.27 (L1400) Top Speed [km/h] (Section) 64.8 (Overall)

Finished



Thomas Farms RC Murray Bridge SA - Professional

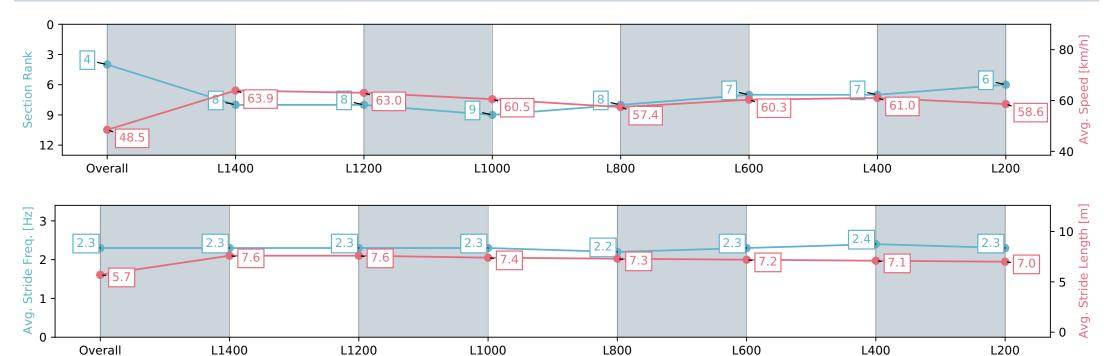
Race 6: Terminix Murray Bridge Handicap - 1600m

13 July 2024 - 2:02PM





| Section | Overall | L1400 | L1200 | L1000 | L800 | L600 | L400 | L200 |
|------------------------|--------------------------|--------------------------|--------------------------|--------------------------|--------------------------|--------------------------|--------------------------|--------------------------|
| Section Times | 1:38.58 [4] (0:14.85) | 1:23.73 [8] (0:11.27) | 1:12.46 [8] (0:11.44) | 1:01.02 [9] (0:12.05) | 0:48.97 [8] (0:12.74) | 0:36.23 [7] (0:12.16) | 0:24.07 [7] (0:11.79) | 0:12.28 [6] (0:12.28) |
| Average Speed [km/h] | 48.5 | 63.9 | 63.0 | 60.5 | 57.4 | 60.3 | 61.0 | 58.6 |
| Top Speed [km/h] | 63.4 | 64.8 | 64.6 | 62.2 | 58.3 | 62.4 | 62.2 | 61.1 |
| Avg. Dist. to Rail [m] | 7.2 | 2.2 | 1.7 | 2.4 | 3.1 | 4.5 | 7.3 | 7.3 |
| Avg. Stride Freq. [Hz] | 2.3 | 2.3 | 2.3 | 2.3 | 2.2 | 2.3 | 2.4 | 2.3 |
| Avg. Stride Length [m] | 5.7 | 7.6 | 7.6 | 7.4 | 7.3 | 7.2 | 7.1 | 7.0 |



Report Created: Sat 13 July 2024 14:52:08 GMT+10 (Note: Timing is based on positional data)

[] Ranking at each section and finish

-:--.- No data available at this section

NA No data available



Horse/Jockey Name CALL ME VEXATIOUS/Dom Tourneur
Finish Rank 5
Fastest Section Time (Section) 0:11.28 (L1400)
Top Speed [km/h] (Section) 64.6 (Overall)

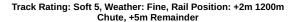
Finished



Thomas Farms RC Murray Bridge SA - Professional

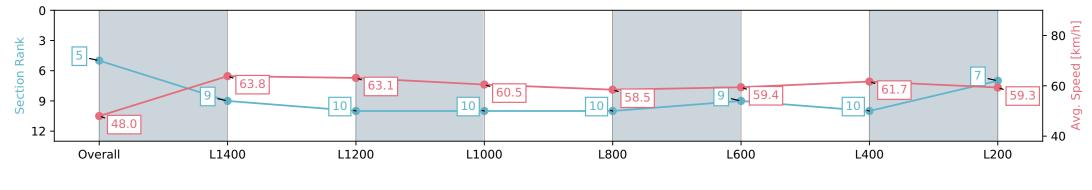
Race 6: Terminix Murray Bridge Handicap - 1600m

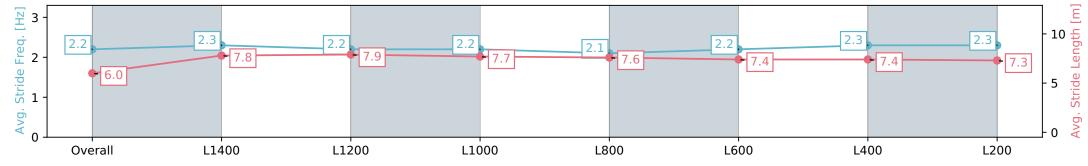
13 July 2024 - 2:02PM





| Section | Overall | L1400 | L1200 | L1000 | L800 | L600 | L400 | L200 |
|------------------------|--------------------------|--------------------------|---------------------------|---------------------------|---------------------------|--------------------------|---------------------------|--------------------------|
| Section Times | 1:38.68 [5] (0:15.00) | 1:23.68 [9] (0:11.28) | 1:12.40 [10] (0:11.44) | 1:00.96 [10] (0:12.10) | 0:48.86 [10] (0:12.63) | 0:36.23 [9] (0:12.44) | 0:23.79 [10] (0:11.65) | 0:12.14 [7] (0:12.14) |
| Average Speed [km/h] | 48.0 | 63.8 | 63.1 | 60.5 | 58.5 | 59.4 | 61.7 | 59.3 |
| Top Speed [km/h] | 62.9 | 64.6 | 64.6 | 61.6 | 59.7 | 61.5 | 62.4 | 61.3 |
| Avg. Dist. to Rail [m] | 3.7 | 1.8 | 1.7 | 3.5 | 4.9 | 6.3 | 9.3 | 8.6 |
| Avg. Stride Freq. [Hz] | 2.2 | 2.3 | 2.2 | 2.2 | 2.1 | 2.2 | 2.3 | 2.3 |
| Avg. Stride Length [m] | 6.0 | 7.8 | 7.9 | 7.7 | 7.6 | 7.4 | 7.4 | 7.3 |





Report Created: Sat 13 July 2024 14:52:11 GMT+10 (Note: Timing is based on positional data)

[] Ranking at each section and finish

-:--- No data available at this section

NA No data available



Horse/Jockey Name SOARING EAGLE/Jacob Opperman Finish Rank Fastest Section Time (Section) Top Speed [km/h] (Section) Race State SOARING EAGLE/Jacob Opperman 6 6: 1:1.09 (L1400) Finished



Thomas Farms RC Murray Bridge SA - Professional

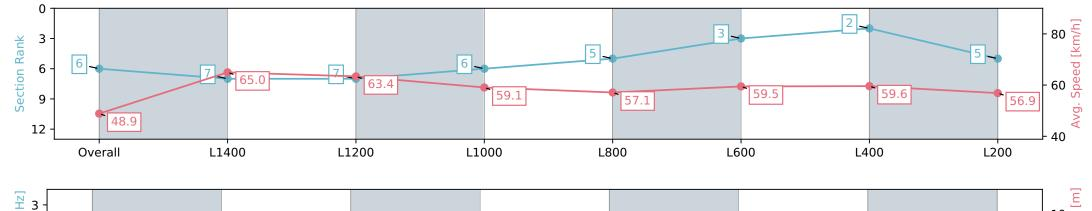
Race 6: Terminix Murray Bridge Handicap - 1600m

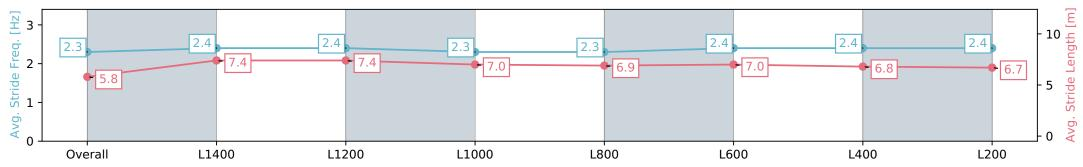
13 July 2024 - 2:02PM



Track Rating: Soft 5, Weather: Fine, Rail Position: +2m 1200m Chute, +5m Remainder

| Section | Overall | L1400 | L1200 | L1000 | L800 | L600 | L400 | L200 |
|------------------------|--------------------------|--------------------------|--------------------------|--------------------------|--------------------------|--------------------------|--------------------------|--------------------------|
| Section Times | 1:38.94 [6] (0:14.74) | 1:24.20 [7] (0:11.09) | 1:13.11 [7] (0:11.35) | 1:01.76 [6] (0:12.27) | 0:49.49 [5] (0:12.55) | 0:36.94 [3] (0:12.19) | 0:24.75 [2] (0:12.08) | 0:12.67 [5] (0:12.67) |
| Average Speed [km/h] | 48.9 | 65.0 | 63.4 | 59.1 | 57.1 | 59.5 | 59.6 | 56.9 |
| Top Speed [km/h] | 64.9 | 65.5 | 65.8 | 61.1 | 58.6 | 60.4 | 60.6 | 58.9 |
| Avg. Dist. to Rail [m] | 0.9 | 0.2 | 0.8 | 1.2 | 0.8 | 1.7 | 3.3 | 3.9 |
| Avg. Stride Freq. [Hz] | 2.3 | 2.4 | 2.4 | 2.3 | 2.3 | 2.4 | 2.4 | 2.4 |
| Avg. Stride Length [m] | 5.8 | 7.4 | 7.4 | 7.0 | 6.9 | 7.0 | 6.8 | 6.7 |





Report Created: Sat 13 July 2024 14:52:14 GMT+10 (Note: Timing is based on positional data)

[] Ranking at each section and finish

-:--- No data available at this section

NA No data available



Horse/Jockey Name FRANCE'S BOY/Jade Doyle Finish Rank 7 Fastest Section Time (Section) 0:10.99 (L1400) Top Speed [km/h] (Section) 66.8 (Overall) Race State Finished



Thomas Farms RC Murray Bridge SA - Professional

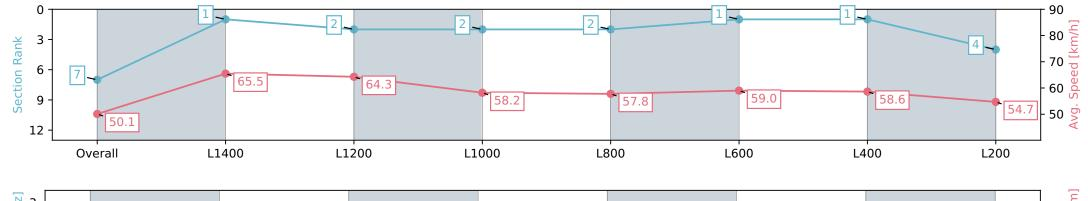
Race 6: Terminix Murray Bridge Handicap - 1600m

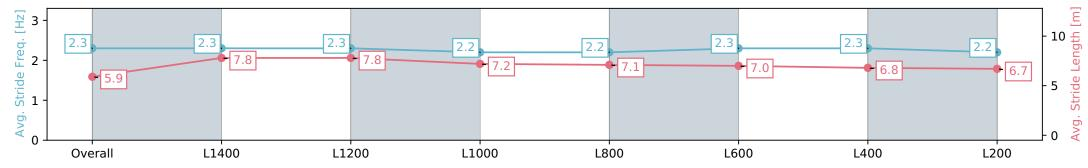
13 July 2024 - 2:02PM





| Section | Overall | L1400 | L1200 | L1000 | L800 | L600 | L400 | L200 |
|------------------------|--------------------------|--------------------------|--------------------------|--------------------------|--------------------------|--------------------------|--------------------------|--------------------------|
| Section Times | 1:39.42 [7] (0:14.39) | 1:25.03 [1] (0:10.99) | 1:14.04 [2] (0:11.21) | 1:02.83 [2] (0:12.50) | 0:50.33 [2] (0:12.59) | 0:37.74 [1] (0:12.28) | 0:25.45 [1] (0:12.28) | 0:13.16 [4] (0:13.16) |
| Average Speed [km/h] | 50.1 | 65.5 | 64.3 | 58.2 | 57.8 | 59.0 | 58.6 | 54.7 |
| Top Speed [km/h] | 64.3 | 66.8 | 66.5 | 61.7 | 59.6 | 60.2 | 60.0 | 57.1 |
| Avg. Dist. to Rail [m] | 2.3 | 0.3 | 0.6 | 1.8 | 2.0 | 2.2 | 3.1 | 2.7 |
| Avg. Stride Freq. [Hz] | 2.3 | 2.3 | 2.3 | 2.2 | 2.2 | 2.3 | 2.3 | 2.2 |
| Avg. Stride Length [m] | 5.9 | 7.8 | 7.8 | 7.2 | 7.1 | 7.0 | 6.8 | 6.7 |





Report Created: Sat 13 July 2024 14:52:17 GMT+10 (Note: Timing is based on positional data)

[] Ranking at each section and finish

-:--.- No data available at this section

NA No data available



Horse/Jockey Name GRINZINGER STAR/Ben Price Finish Rank 8 Fastest Section Time (Section) 0:11.15 (L1400) Top Speed [km/h] (Section) 64.9 (Overall)

Finished



Thomas Farms RC Murray Bridge SA - Professional

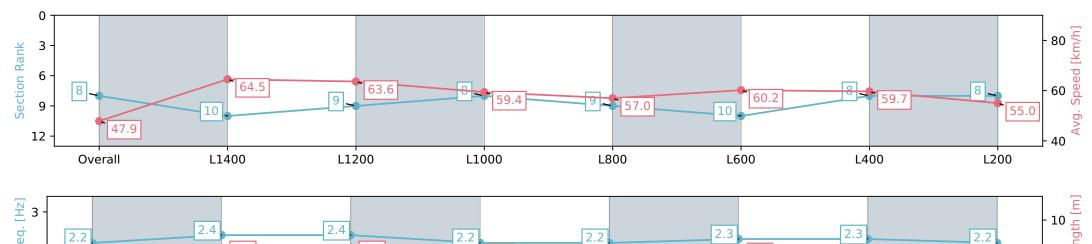
Race 6: Terminix Murray Bridge Handicap - 1600m

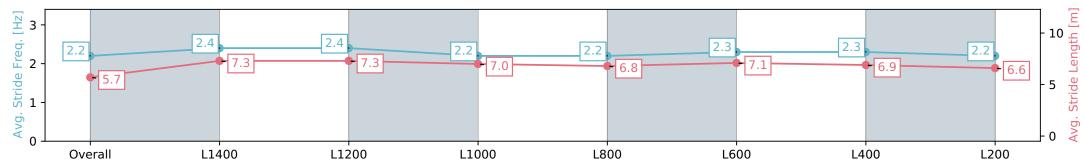
13 July 2024 - 2:02PM





| Section | Overall | L1400 | L1200 | L1000 | L800 | L600 | L400 | L200 |
|------------------------|--------------------------|---------------------------|--------------------------|--------------------------|--------------------------|---------------------------|--------------------------|--------------------------|
| Section Times | 1:39.94 [8] (0:15.05) | 1:24.89 [10] (0:11.15) | 1:13.74 [9] (0:11.34) | 1:02.40 [8] (0:12.26) | 0:50.14 [9] (0:12.85) | 0:37.29 [10] (0:12.14) | 0:25.15 [8] (0:12.06) | 0:13.09 [8] (0:13.09) |
| Average Speed [km/h] | 47.9 | 64.5 | 63.6 | 59.4 | 57.0 | 60.2 | 59.7 | 55.0 |
| Top Speed [km/h] | 64.1 | 64.9 | 64.9 | 61.7 | 59.0 | 61.1 | 61.4 | 57.7 |
| Avg. Dist. to Rail [m] | 4.4 | 1.0 | 1.1 | 2.5 | 3.5 | 3.3 | 3.8 | 3.8 |
| Avg. Stride Freq. [Hz] | 2.2 | 2.4 | 2.4 | 2.2 | 2.2 | 2.3 | 2.3 | 2.2 |
| Avg. Stride Length [m] | 5.7 | 7.3 | 7.3 | 7.0 | 6.8 | 7.1 | 6.9 | 6.6 |





Report Created: Sat 13 July 2024 14:52:21 GMT+10 (Note: Timing is based on positional data)

[] Ranking at each section and finish

-:--- No data available at this section

NA No data available



Horse/Jockey Name WORSFOLD/Kayla Crowther **Finish Rank** 9 0:10.90 (L1400) **Fastest Section Time (Section)** Top Speed [km/h] (Section) 66.8 (Overall)

Finished



Thomas Farms RC Murray Bridge SA - Professional

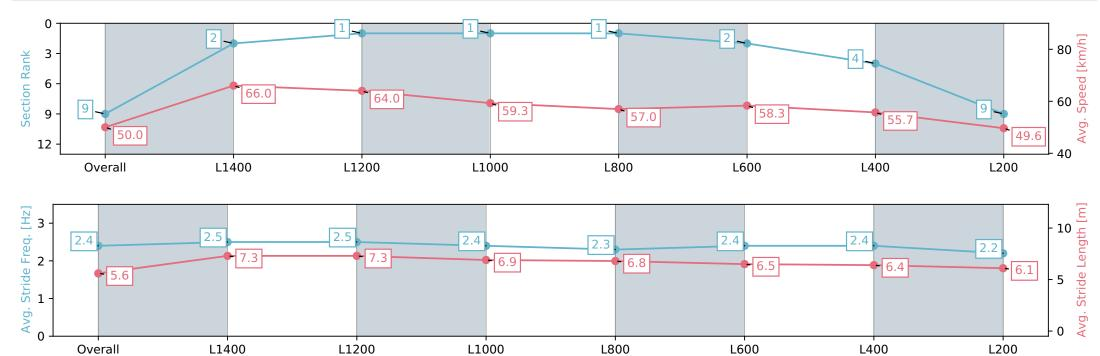
Race 6: Terminix Murray Bridge Handicap - 1600m

13 July 2024 - 2:02PM





| Section | Overall | L1400 | L1200 | L1000 | L800 | L600 | L400 | L200 |
|------------------------|--------------------------|--------------------------|--------------------------|--------------------------|--------------------------|--------------------------|--------------------------|--------------------------|
| Section Times | 1:41.71 [9] (0:14.42) | 1:27.29 [2] (0:10.90) | 1:16.39 [1] (0:11.27) | 1:05.12 [1] (0:12.35) | 0:52.77 [1] (0:12.81) | 0:39.96 [2] (0:12.54) | 0:27.42 [4] (0:12.93) | 0:14.49 [9] (0:14.49) |
| Average Speed [km/h] | 50.0 | 66.0 | 64.0 | 59.3 | 57.0 | 58.3 | 55.7 | 49.6 |
| Top Speed [km/h] | 66.1 | 66.8 | 66.2 | 61.8 | 58.4 | 59.3 | 57.9 | 53.2 |
| Avg. Dist. to Rail [m] | 7.1 | 3.5 | 2.8 | 3.2 | 3.1 | 3.7 | 5.3 | 5.8 |
| Avg. Stride Freq. [Hz] | 2.4 | 2.5 | 2.5 | 2.4 | 2.3 | 2.4 | 2.4 | 2.2 |
| Avg. Stride Length [m] | 5.6 | 7.3 | 7.3 | 6.9 | 6.8 | 6.5 | 6.4 | 6.1 |



L800

L600

Report Created: Sat 13 July 2024 14:52:24 GMT+10 (Note: Timing is based on positional data)

L1400

L1200

Ranking at each section and finish

No data available at this section

Overall

No data available NA

Race State



L200

L400

Horse/Jockey Name UNFAIR DISMISSAL/Jessica Eaton Finish Rank 10 Fastest Section Time (Section) 0:11.13 (L1400) Top Speed [km/h] (Section) 65.9 (Overall)

Finished



Thomas Farms RC Murray Bridge SA - Professional

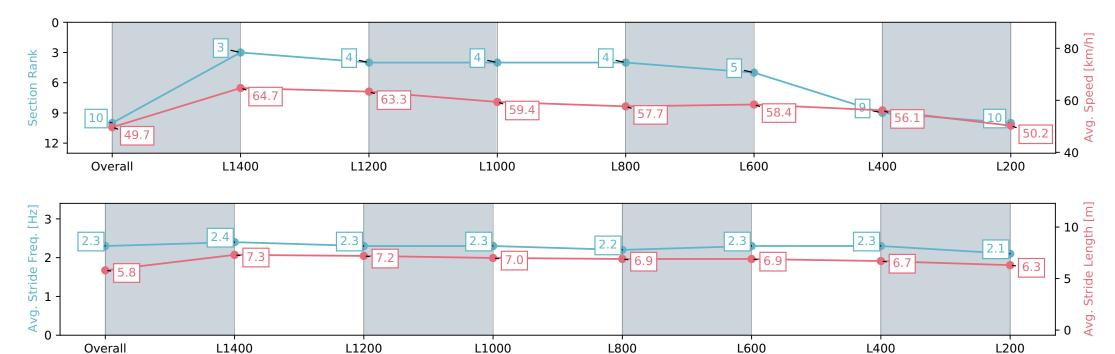
Race 6: Terminix Murray Bridge Handicap - 1600m

13 July 2024 - 2:02PM





| Section | Overall | L1400 | L1200 | L1000 | L800 | L600 | L400 | L200 |
|------------------------|---------------------------|--------------------------|--------------------------|--------------------------|--------------------------|--------------------------|--------------------------|---------------------------|
| Section Times | 1:42.00 [10] (0:14.49) | 1:27.51 [3] (0:11.13) | 1:16.38 [4] (0:11.40) | 1:04.98 [4] (0:12.40) | 0:52.58 [4] (0:12.80) | 0:39.78 [5] (0:12.61) | 0:27.17 [9] (0:12.83) | 0:14.34 [10] (0:14.34) |
| Average Speed [km/h] | 49.7 | 64.7 | 63.3 | 59.4 | 57.7 | 58.4 | 56.1 | 50.2 |
| Top Speed [km/h] | 64.5 | 65.9 | 65.5 | 61.2 | 58.2 | 59.0 | 58.0 | 53.0 |
| Avg. Dist. to Rail [m] | 6.6 | 3.6 | 3.1 | 4.4 | 4.9 | 5.8 | 8.2 | 7.6 |
| Avg. Stride Freq. [Hz] | 2.3 | 2.4 | 2.3 | 2.3 | 2.2 | 2.3 | 2.3 | 2.1 |
| Avg. Stride Length [m] | 5.8 | 7.3 | 7.2 | 7.0 | 6.9 | 6.9 | 6.7 | 6.3 |



Report Created: Sat 13 July 2024 14:52:27 GMT+10 (Note: Timing is based on positional data)

[] Ranking at each section and finish

-:--.- No data available at this section

NA No data available

