

Thomas Farms RC Murray Bridge SA

Race 3: Congrats Hazel Fertier Australian Horsemanship Award Racing Rewards SA Two-Year-Old

Plate - 1200m

15 June 2024 - 12:08PM



Track Rating: Soft 6, Weather: Overcast, Rail Position: True

Section Field Tim	es						Overall 1:12.60 (0:13.52)	L1000 0:59.08 (0:10.64)	L800 0:48.43 (0:11.19)	L600 0:37.24 (0:11.66)	L400 0:25.59 (0:12.22)	L200 0:13.37 (0:13.37)		
Position	#	Horse/Jockey	Barrier	Top Speed [km/h]	Fastest Section	First 400m							Margin	Distance Travelled From Winner [m]
1	2	COLMAR	6	68.8	0:10.64	0:24.16	1:12.60	0:59.08 [1]	0:48.44 [1]	0:37.25 [1]	0:25.59 [1]	0:13.38 [1]	1:12.60	
		Samuel Payne		1200-1000	1000-800		(0:13.52)	(0:10.64)	(0:11.19)	(0:11.66)	(0:12.21)	(0:13.38)		
2	1	DANCING STORM	11	68.4	0:10.75	0:24.63	1:12.85	0:58.97 [8]	0:48.22 [6]	0:37.21 [3]	0:25.41 [2]	0:13.30 [2]	1.5L	+9
		Todd Pannell	1	1000-800	1000-800	-	(0:13.88)	(0:10.75)	(0:11.01)	(0:11.80)	(0:12.11)	(0:13.30)		
3	7	ROYAL MAJESTY	8	68.3	0:10.90	0:24.77	1:13.51	0:59.64 [7]	0:48.74 [7]	0:37.66 [6]	0:25.89 [6]	0:13.69 [3]	5.3L	+7
		Jason Holder		1000-800	1000-800		(0:13.87)	(0:10.90)	(0:11.08)	(0:11.77)	(0:12.20)	(0:13.69)		
4	6	HARD LEAF	10	66.7	0:10.97	0:24.95	1:13.77	0:59.79 [9]	0:48.82 [9]	0:37.27 [10]	0:25.58 [7]	0:13.33 [7]	6.9L	+2
		Rochelle Milnes		1200-1000	1000-800		(0:13.98)	(0:10.97)	(0:11.55)	(0:11.69)	(0:12.25)	(0:13.33)		
5	3	DYER	9	68.0	0:10.75	0:24.42	1:13.82	1:00.15 [4]	0:49.40 [3]	0:38.14 [4]	0:26.31 [4]	0:13.75 [4]	7.2L	+3
		Jessica Eaton		1200-1000	1000-800		(0:13.67)	(0:10.75)	(0:11.26)	(0:11.83)	(0:12.56)	(0:13.75)		
6	8	TRIPOD TERROR	4	66.9	0:10.88	0:24.48	1:13.87	1:00.27 [3]	0:49.39 [4]	0:38.16 [5]	0:26.40 [3]	0:13.55 [5]	7.4L	+2
		Dylan Caboche		1200-1000	1000-800		(0:13.60)	(0:10.88)	(0:11.23)	(0:11.76)	(0:12.85)	(0:13.55)	1	
7	4	FUTURE COMMAND	3	68.3	0:10.69	0:24.36	1:14.35	1:00.68 [4]	0:49.99 [2]	0:38.79 [2]	0:26.82 [5]	0:13.95 [6]	10.3L	-1
		Teagan Voorham		1200-1000	1000-800		(0:13.67)	(0:10.69)	(0:11.20)	(0:11.97)	(0:12.87)	(0:13.95)		
8	5	GREENIDGE HALL	7	66.5	0:10.95	0:24.99	1:14.70	1:00.66 [10]	0:49.71 [10]	0:38.50 [8]	0:26.38 [8]	0:13.85 [9]	12.3L	+0
		Dom Tourneur		1200-1000	1000-800		(0:14.04)	(0:10.95)	(0:11.21)	(0:12.12)	(0:12.53)	(0:13.85)		
9	11	SECOND TRY	1	66.9	0:11.04	0:24.89	1:14.99	1:01.14 [6]	0:50.10 [8]	0:38.67 [9]	0:26.61 [9]	0:14.22 [8]	14.0L	+5
		Alana Livesey		1000-800	1000-800		(0:13.85)	(0:11.04)	(0:11.43)	(0:12.06)	(0:12.39)	(0:14.22)		
10	10	BEL HOTESSE	5	67.0	0:10.93	0:24.51	1:16.54	1:02.96 [2]	0:52.03 [5]	0:40.40 [7]	0:28.05 [10]	0:14.92 [10]	23.2L	+4
		Sophie Logan		1200-1000	1000-800		(0:13.57)	(0:10.93)	(0:11.63)	(0:12.35)	(0:13.13)	(0:14.92)		

Report Created: Sat 15 June 2024 13:09:41 GMT+10 (Note: Timing is based on positional data)

[] Position in running at each section and finish

-:--- No data available at this section

NA No data available

Background shading for fastest section

Saddle cloth number

DNF Did not finish

DNT Did not track



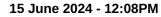
Page 1/13

Thomas Farms RC Murray Bridge SA

Race 3: Congrats Hazel Fertier Australian Horsemanship Award Racing Rewards SA Two-Year-Old

Plate - 1200m







Track Rating: Soft 6, Weather: Overcast, Rail Position: True

Section Field Ti							Overall 1:12.60 (0:13.52)	L1000 0:59.08 (0:10.64)	L800 0:48.43 (0:11.19)	L600 0:37.24 (0:11.66)	L400 0:25.59 (0:12.22)	L200 0:13.37 (0:13.37)		
Positio	n #	Horse/Jockey	Barrier	Top Speed [km/h]	Fastest Section	First 400m							Margin	Distance Travelled From Winner [m]
11	9	VILLA MARIA	2	65.4	0:11.31	0:25.99	1:16.99	1:02.31 [11]	0:51.00 [11]	0:39.33 [11]	0:26.95 [11]	0:14.09 [11]	25.8L	+2
		Caitlin Jones		1000-800	1000-800		(0:14.68)	(0:11.31)	(0:11.67)	(0:12.38)	(0:12.86)	(0:14.09)		

Report Created: Sat 15 June 2024 13:09:41 GMT+10 (Note: Timing is based on positional data)

[] Position in running at each section and finish

No data available at this section -0----

No data available NA

Background shading for fastest section

DNF Did not finish

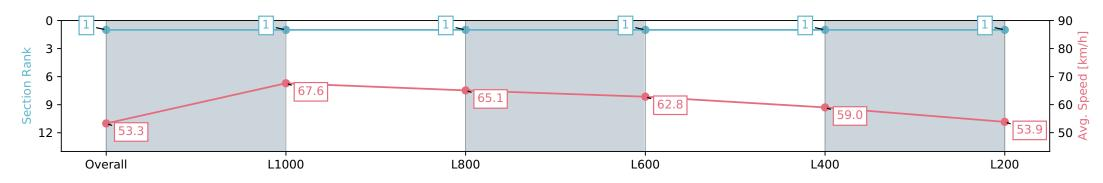
Saddle cloth number

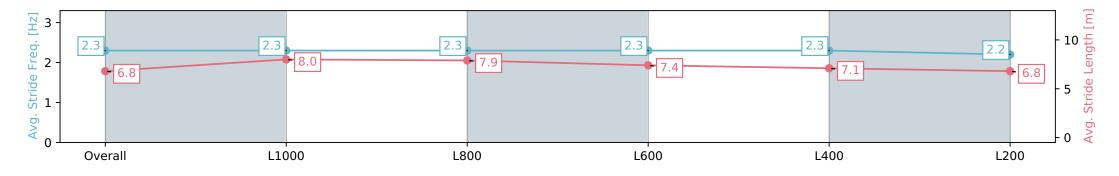
#

DNT Did not track



Horse/Jockey Name	COLMAR/Samuel	Payne		Thomas Farms RC Murra	ay Bridge SA - Professional	
Finish Rank	1		Sec.		rtier Australian Horsemanship	-
Fastest Section Time (Section)	0:10.64 (L1000)		The State	Award Racing Rewards S	A Two-Year-Old Plate - 1200m	Murrau Bridae
Top Speed [km/h] (Section)	68.8 (Overall)		RACINGSA	15 June 2	024 - 12:08PM	Murray Bridge Racing Club
Race State	Finished			Track Rating: Soft 6, Weath	er: Overcast, Rail Position: True	
Section	Overall	L1000	L800	L600	L400	L200
Section Times	1:12.60 [1] (0:13.52)	0:59.08 [1] (0:10.64)	0:48.44 [1] (0:11.19)	0:37.25 [1] (0:11.66)	0:25.59 [1] (0:12.21)	0:13.38 [1] (0:13.38)
Average Speed [km/h]	53.3	67.6	65.1	62.8	59.0	53.9
Top Speed [km/h]	68.2	68.8	66.5	64.8	61.2	56.4
Avg. Dist. to Rail [m]	5.7	3.4	4.3	3.9	8.7	11.1
Avg. Stride Freq. [Hz]	2.3	2.3	2.3	2.3	2.3	2.2
Avg. Stride Length [m]	6.8	8.0	7.9	7.4	7.1	6.8





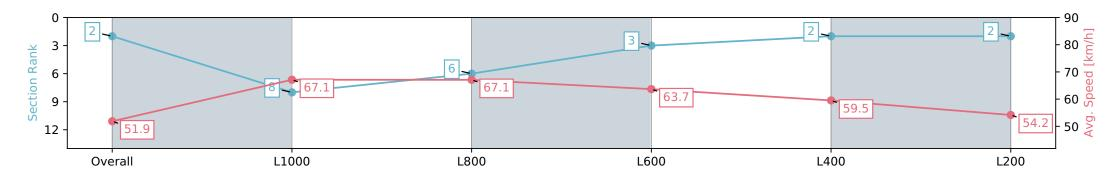
Report Created: Sat 15 June 2024 13:09:44 GMT+10 (Note: Timing is based on positional data)

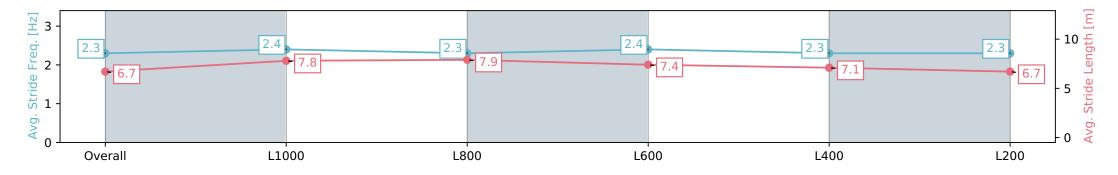
- [] Ranking at each section and finish
- -:--- No data available at this section
- NA No data available



Page 3/13

Horse/Jockey Name	DANCING ST	ORM/Todd Pannell		Thomas Farms RC Murra	ay Bridge SA - Professional	
Finish Rank	2				rtier Australian Horsemanship A Two-Year-Old Plate - 1200m	- AR
Fastest Section Time (Section)	0:10.75 (L100	00)	m s	C C		Murray Bridge Racing Club
Top Speed [km/h] (Section)	68.4 (L1000)		RACINGSA	15 June 2	024 - 12:08PM	Racing Club
Race State	Finished			Track Rating: Soft 6, Weath	er: Overcast, Rail Position: True	
Section	Overall	L1000	L800	L600	L400	L200
Section Times	1:12.85 [2] (0:13.88)	0:58.97 [8] (0:10.75)	0:48.22 [6] (0:11.01)	0:37.21 [3] (0:11.80)	0:25.41 [2] (0:12.11)	0:13.30 [2] (0:13.30)
Average Speed [km/h]	51.9	67.1	67.1	63.7	59.5	54.2
Top Speed [km/h]	66.7	68.3	68.4	65.3	63.0	56.4
Avg. Dist. to Rail [m]	10.7	7.2	9.2	9.9	12.4	14.1
Avg. Stride Freq. [Hz]	2.3	2.4	2.3	2.4	2.3	2.3
Avg. Stride Length [m]	6.7	7.8	7.9	7.4	7.1	6.7





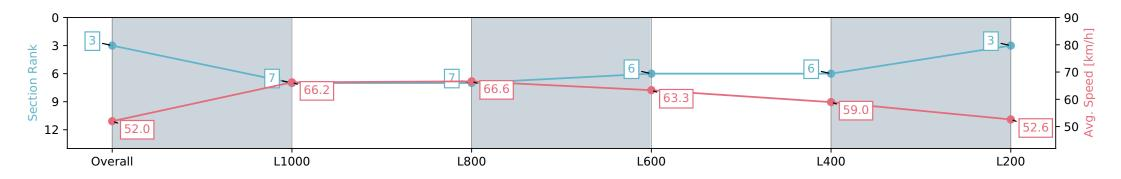
Report Created: Sat 15 June 2024 13:09:46 GMT+10 (Note: Timing is based on positional data)

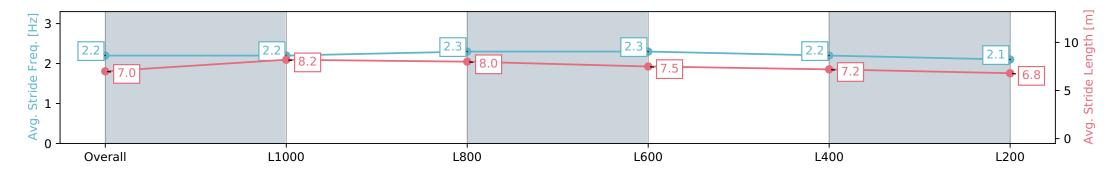
- [] Ranking at each section and finish
- -:--- No data available at this section
- NA No data available



Page 4/13

Horse/Jockey Name	ROYAL MAJE	STY/Jason Holder		Thomas Farms RC Murra	ay Bridge SA - Professional	
Finish Rank	3	0)			rtier Australian Horsemanship A Two-Year-Old Plate - 1200m	A Contraction
Fastest Section Time (Section) Top Speed [km/h] (Section)	0:10.90 (L100 68.3 (L1000)	0)		-	024 - 12:08PM	Murray Bridge Racing Club
Race State	Finished		RACINGSA	Track Rating: Soft 6, Weath		
Section	Overall	L1000	L800	L600	L400	L200
Section Times	1:13.51 [3] (0:13.87)	0:59.64 [7] (0:10.90)	0:48.74 [7] (0:11.08)	0:37.66 [6] (0:11.77)	0:25.89 [6] (0:12.20)	0:13.69 [3] (0:13.69)
Average Speed [km/h]	52.0	66.2	66.6	63.3	59.0	52.6
Top Speed [km/h]	65.2	67.9	68.3	66.3	60.9	56.9
Avg. Dist. to Rail [m]	7.0	5.7	8.6	8.3	11.1	12.2
Avg. Stride Freq. [Hz]	2.2	2.2	2.3	2.3	2.2	2.1
Avg. Stride Length [m]	7.0	8.2	8.0	7.5	7.2	6.8





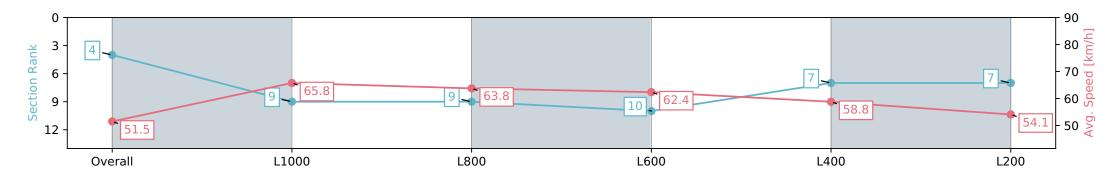
Report Created: Sat 15 June 2024 13:09:49 GMT+10 (Note: Timing is based on positional data)

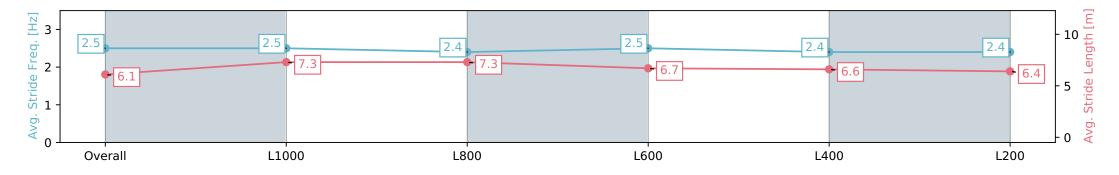
- [] Ranking at each section and finish
- -:--- No data available at this section
- NA No data available



Page 5/13

Horse/Jockey Name	HARD LEAF/	Rochelle Milnes		Thomas Farms RC Murra	ay Bridge SA - Professional	
Finish Rank	4		See and		rtier Australian Horsemanship A Two-Year-Old Plate - 1200m	
Fastest Section Time (Section)	0:10.97 (L100)0)	my w	Awaru Racing Rewarus Sh	A Two-real-Old Plate - 120011	Murray Bridge
Top Speed [km/h] (Section)	66.7 (Overall))	RACINGSA	15 June 20	024 - 12:08PM	Murray Bridge Racing Club
Race State	Finished			Track Rating: Soft 6, Weathe		
Section	Overall	L1000	L800	L600	L400	L200
Section Times	1:13.77 [4] (0:13.98)	0:59.79 [9] (0:10.97)	0:48.82 [9] (0:11.55)	0:37.27 [10] (0:11.69)	0:25.58 [7] (0:12.25)	0:13.33 [7] (0:13.33)
Average Speed [km/h]	51.5	65.8	63.8	62.4	58.8	54.1
Top Speed [km/h]	66.7	66.1	65.7	63.2	60.9	56.2
Avg. Dist. to Rail [m]	8.0	6.1	7.6	3.3	3.9	4.2
Avg. Stride Freq. [Hz]	2.5	2.5	2.4	2.5	2.4	2.4
Avg. Stride Length [m]	6.1	7.3	7.3	6.7	6.6	6.4





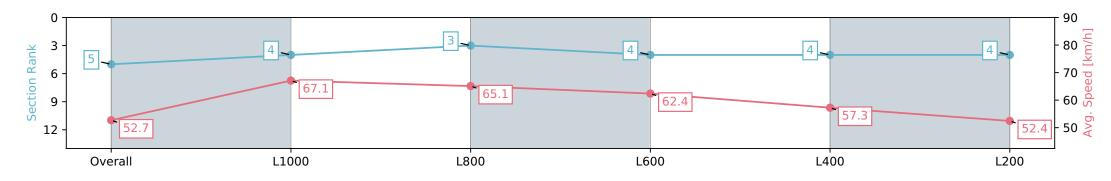
Report Created: Sat 15 June 2024 13:09:52 GMT+10 (Note: Timing is based on positional data)

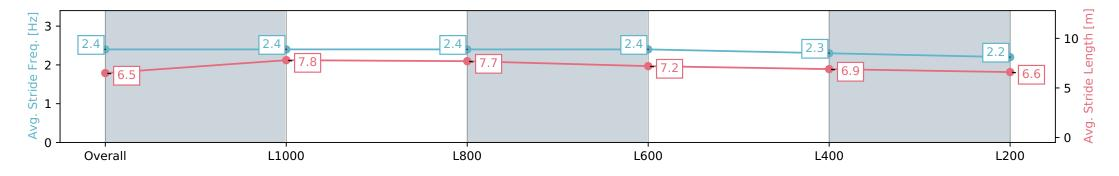
- [] Ranking at each section and finish
- -:--- No data available at this section
- NA No data available



Page 6/13

Horse/Jockey Name	DYER/Jessica Eat	on		Thomas Farms RC Murra	ay Bridge SA - Professional	
Finish Rank	5		Sec.		rtier Australian Horsemanship	
Fastest Section Time (Section)	0:10.75 (L1000)		- m	Award Racing Rewards S	A Two-Year-Old Plate - 1200m	Murrau Bridae
Top Speed [km/h] (Section)	68.0 (Overall)		RACINGSA	15 June 20	024 - 12:08PM	Murray Bridge Racing Club
Race State	Finished			Track Rating: Soft 6, Weathe	er: Overcast, Rail Position: True	
Section	Overall	L1000	L800	L600	L400	L200
Section Times	1:13.82 [5] (0:13.67)	1:00.15 [4] (0:10.75)	0:49.40 [3] (0:11.26)	0:38.14 [4] (0:11.83)	0:26.31 [4] (0:12.56)	0:13.75 [4] (0:13.75)
Average Speed [km/h]	52.7	67.1	65.1	62.4	57.3	52.4
Top Speed [km/h]	66.9	68.0	66.5	64.6	60.0	54.3
Avg. Dist. to Rail [m]	6.7	4.9	6.4	5.7	6.2	8.8
Avg. Stride Freq. [Hz]	2.4	2.4	2.4	2.4	2.3	2.2
Avg. Stride Length [m]	6.5	7.8	7.7	7.2	6.9	6.6



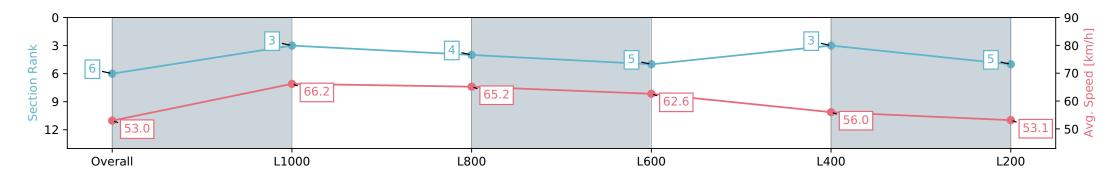


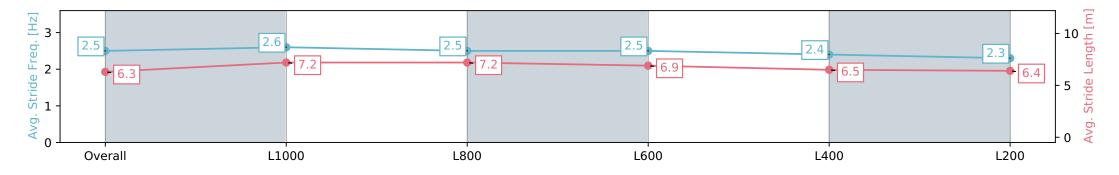
Report Created: Sat 15 June 2024 13:09:55 GMT+10 (Note: Timing is based on positional data)

- [] Ranking at each section and finish
- -:--- No data available at this section
- NA No data available



Horse/Jockey Name	TRIPOD TER	ROR/Dylan Caboche		Thomas Farms RC Murr	ay Bridge SA - Professional	
Finish Rank	6	0	Sec.		rtier Australian Horsemanship A Two-Year-Old Plate - 1200m	-
Fastest Section Time (Section) Top Speed [km/h] (Section)	0:10.88 (L100 66.9 (Overall)	•	RACINGSA	C C	024 - 12:08PM	Murray Bridge Racing Club
Race State	Finished		RACINGSA	Track Rating: Soft 6, Weath	, , , , , , , , , , , , , , , , , , ,	
Section	Overall	L1000	L800	L600	L400	L200
Section Times	1:13.87 [6] (0:13.60)	1:00.27 [3] (0:10.88)	0:49.39 [4] (0:11.23)	0:38.16 [5] (0:11.76)	0:26.40 [3] (0:12.85)	0:13.55 [5] (0:13.55)
Average Speed [km/h]	53.0	66.2	65.2	62.6	56.0	53.1
Top Speed [km/h]	66.7	66.9	66.2	63.9	59.8	54.4
Avg. Dist. to Rail [m]	4.3	3.8	5.5	5.0	5.7	7.2
Avg. Stride Freq. [Hz]	2.5	2.6	2.5	2.5	2.4	2.3
Avg. Stride Length [m]	6.3	7.2	7.2	6.9	6.5	6.4





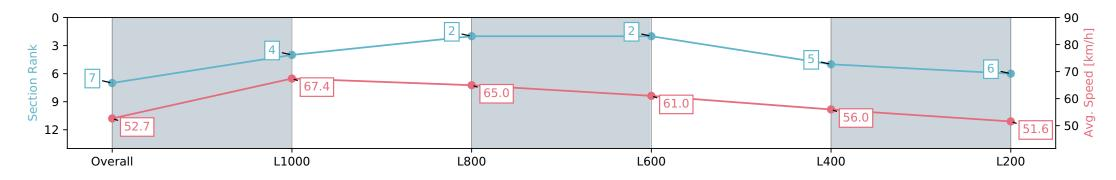
Report Created: Sat 15 June 2024 13:09:58 GMT+10 (Note: Timing is based on positional data)

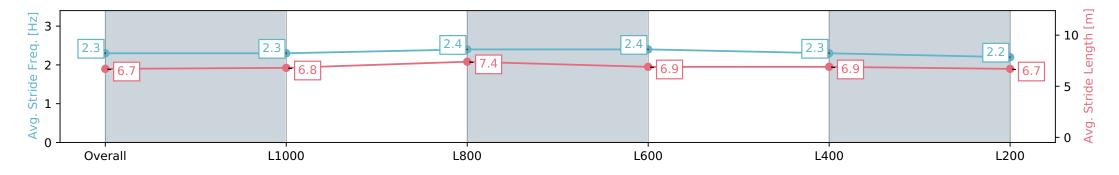
- [] Ranking at each section and finish
- -:--- No data available at this section
- NA No data available



Page 8/13

Horse/Jockey Name	FUTURE CO	MMAND/Teagan Voorham		Thomas Farms RC Murra	ay Bridge SA - Professional	
Finish Rank	7				rtier Australian Horsemanship	
Fastest Section Time (Section)	0:10.69 (L100)0)	The second	Award Racing Rewards S	A Two-Year-Old Plate - 1200m	Murrau Bridge
Top Speed [km/h] (Section)	68.3 (Overall))	RACINGSA	15 June 2	024 - 12:08PM	Murray Bridge Racing Club
Race State	Finished			Track Rating: Soft 6, Weath	er: Overcast, Rail Position: True	
Section	Overall	L1000	L800	L600	L400	L200
Section Times	1:14.35 [7] (0:13.67)	1:00.68 [4] (0:10.69)	0:49.99 [2] (0:11.20)	0:38.79 [2] (0:11.97)	0:26.82 [5] (0:12.87)	0:13.95 [6] (0:13.95)
Average Speed [km/h]	52.7	67.4	65.0	61.0	56.0	51.6
Top Speed [km/h]	68.3	68.2	67.0	63.6	58.0	54.0
Avg. Dist. to Rail [m]	1.3	2.0	3.8	3.3	6.5	8.6
Avg. Stride Freq. [Hz]	2.3	2.3	2.4	2.4	2.3	2.2
Avg. Stride Length [m]	6.7	6.8	7.4	6.9	6.9	6.7





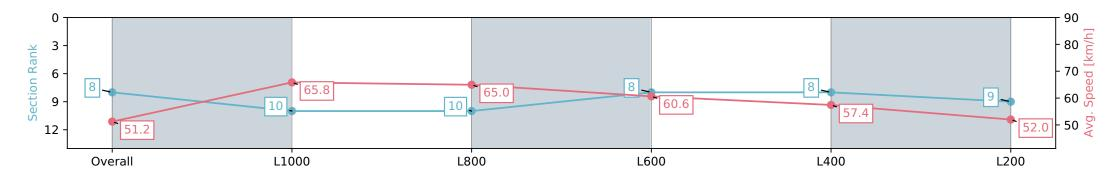
Report Created: Sat 15 June 2024 13:10:01 GMT+10 (Note: Timing is based on positional data)

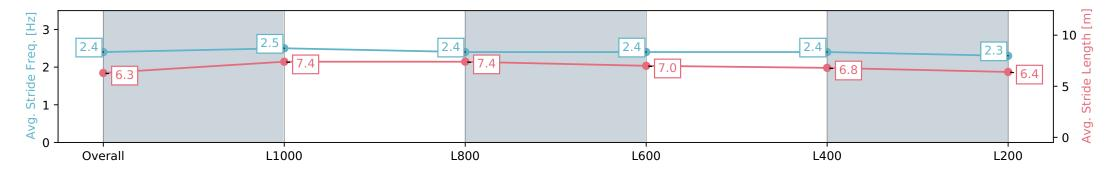
- [] Ranking at each section and finish
- -:--- No data available at this section
- NA No data available



Page 9/13

Horse/Jockey Name	GREENIDGE H	ALL/Dom Tourneur		Thomas Farms RC Murra	ay Bridge SA - Professional	
Finish Rank	8		Jacob Contraction		rtier Australian Horsemanship A Two-Year-Old Plate - 1200m	
Fastest Section Time (Section)	0:10.95 (L1000)		The	Awaru Racing Rewarus S	A IWO- real-Old Plate - 120011	Murray Bridge
Top Speed [km/h] (Section)	66.5 (Overall)		RACINGSA	15 June 2	024 - 12:08PM	Murray Bridge Racing Club
Race State	Finished			Track Rating: Soft 6, Weath		
Section	Overall	L1000	L800	L600	L400	L200
Section Times	1:14.70 [8] (0:14.04)	1:00.66 [10] (0:10.95)	0:49.71 [10] (0:11.21)	0:38.50 [8] (0:12.12)	0:26.38 [8] (0:12.53)	0:13.85 [9] (0:13.85)
Average Speed [km/h]	51.2	65.8	65.0	60.6	57.4	52.0
Top Speed [km/h]	66.5	66.5	66.1	63.4	60.0	55.4
Avg. Dist. to Rail [m]	5.3	3.9	4.9	4.7	8.3	13.3
Avg. Stride Freq. [Hz]	2.4	2.5	2.4	2.4	2.4	2.3
Avg. Stride Length [m]	6.3	7.4	7.4	7.0	6.8	6.4





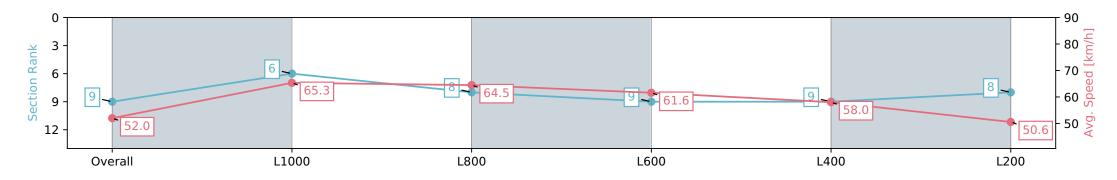
Report Created: Sat 15 June 2024 13:10:04 GMT+10 (Note: Timing is based on positional data)

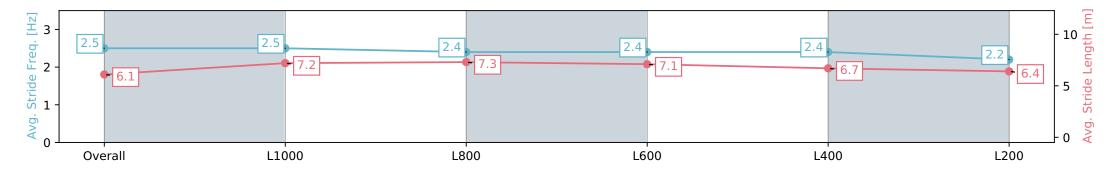
- [] Ranking at each section and finish
- -:--- No data available at this section
- NA No data available



Page 10/13

Horse/Jockey Name	SECOND TRY	Y/Alana Livesey		Thomas Farms RC Murra	ay Bridge SA - Professional	
Finish Rank	9				rtier Australian Horsemanship	
Fastest Section Time (Section)	0:11.04 (L100	00)	my to	Award Racing Rewards S	A Two-Year-Old Plate - 1200m	Murray Bridge
Top Speed [km/h] (Section)	66.9 (L1000)		RACINGSA	15 June 2	024 - 12:08PM	Murray Bridge Racing Club
Race State	Finished			Track Rating: Soft 6, Weath	er: Overcast, Rail Position: True	
Section	Overall	L1000	L800	L600	L400	L200
Section Times	1:14.99 [9] (0:13.85)	1:01.14 [6] (0:11.04)	0:50.10 [8] (0:11.43)	0:38.67 [9] (0:12.06)	0:26.61 [9] (0:12.39)	0:14.22 [8] (0:14.22)
Average Speed [km/h]	52.0	65.3	64.5	61.6	58.0	50.6
Top Speed [km/h]	65.6	66.1	66.9	62.4	61.6	55.0
Avg. Dist. to Rail [m]	1.1	3.1	8.0	6.5	13.0	16.5
Avg. Stride Freq. [Hz]	2.5	2.5	2.4	2.4	2.4	2.2
Avg. Stride Length [m]	6.1	7.2	7.3	7.1	6.7	6.4





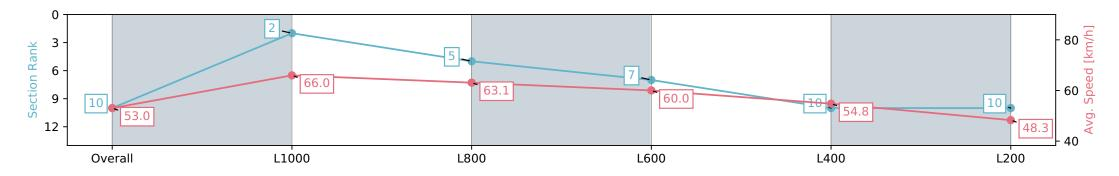
Report Created: Sat 15 June 2024 13:10:06 GMT+10 (Note: Timing is based on positional data)

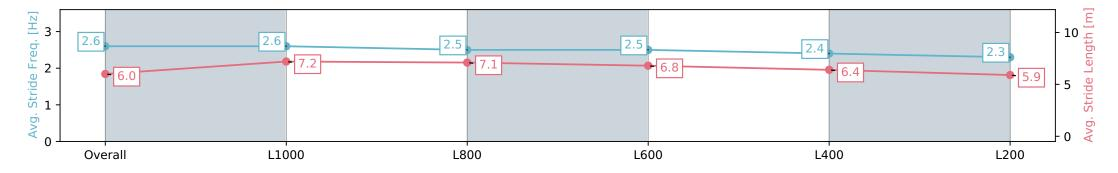
- [] Ranking at each section and finish
- -:--- No data available at this section
- NA No data available



Page 11/13

Horse/Jockey Name	BEL HOTESS	E/Sophie Logan		Thomas Farms RC Murr	ay Bridge SA - Professional	
Finish Rank Fastest Section Time (Section)	10 0:10.93 (L1000))			rtier Australian Horsemanship A Two-Year-Old Plate - 1200m	×
Top Speed [km/h] (Section)	67.0 (Overall)	')	RACINGSA	15 June 2	024 - 12:08PM	Murray Bridge Racing Club
Race State	Finished			Track Rating: Soft 6, Weath		
Section	Overall	L1000	L800	L600	L400	L200
Section Times	1:16.54 [10] (0:13.57)	1:02.96 [2] (0:10.93)	0:52.03 [5] (0:11.63)	0:40.40 [7] (0:12.35)	0:28.05 [10] (0:13.13)	0:14.92 [10] (0:14.92)
Average Speed [km/h]	53.0	66.0	63.1	60.0	54.8	48.3
Top Speed [km/h]	67.0	67.0	65.4	61.4	57.8	51.8
Avg. Dist. to Rail [m]	4.7	4.0	6.7	6.5	9.4	11.9
Avg. Stride Freq. [Hz]	2.6	2.6	2.5	2.5	2.4	2.3
Avg. Stride Length [m]	6.0	7.2	7.1	6.8	6.4	5.9





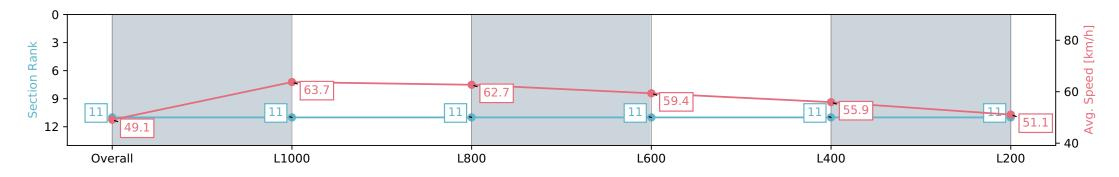
Report Created: Sat 15 June 2024 13:10:09 GMT+10 (Note: Timing is based on positional data)

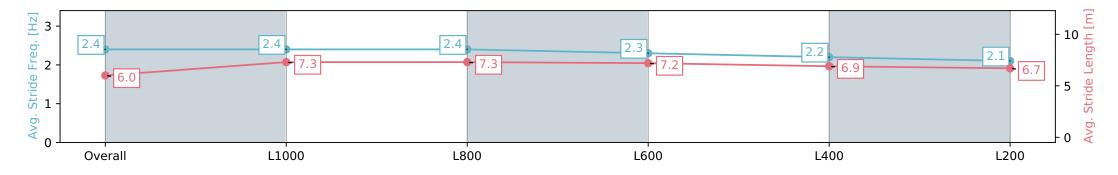
- Ranking at each section and finish []
- No data available at this section -:--.--
- No data available NA



Page 12/13

Horse/Jockey Name	VILLA MARIA/Caitlin Jones 11 0:11.31 (L1000)		Thomas Farms RC Murray Bridge SA - Professional			
Finish Rank Fastest Section Time (Section)				Race 3: Congrats Hazel Fertier Australian Horsemanship Award Racing Rewards SA Two-Year-Old Plate - 1200m		X
Top Speed [km/h] (Section) 65.4 (L1000)		RACINGSA	15 June 2024 - 12:08PM		Murray Bridge Racing Club	
Race State	Finished			Track Rating: Soft 6, Weather: Overcast, Rail Position: True		
Section	Overall	L1000	L800	L600	L400	L200
Section Times	1:16.99 [11] (0:14.68)	1:02.31 [11] (0:11.31)	0:51.00 [11] (0:11.67)	0:39.33 [11] (0:12.38)	0:26.95 [11] (0:12.86)	0:14.09 [11] (0:14.09)
Average Speed [km/h]	49.1	63.7	62.7	59.4	55.9	51.1
Top Speed [km/h]	64.0	64.3	65.4	61.1	57.1	53.6
Avg. Dist. to Rail [m]	2.0	2.7	5.8	4.9	5.5	6.4
Avg. Stride Freq. [Hz]	2.4	2.4	2.4	2.3	2.2	2.1
Avg. Stride Length [m]	6.0	7.3	7.3	7.2	6.9	6.7





Report Created: Sat 15 June 2024 13:10:12 GMT+10 (Note: Timing is based on positional data)

- [] Ranking at each section and finish
- -:--- No data available at this section
- NA No data available



Page 13/13