

Thomas Farms RC Murray Bridge SA

Race 2: Carlton Draught Fillies & Mares Maiden Plate - 1200m

15 May 2024 - 1:20PM

Track Rating: Soft 5, Weather: Overcast, Rail Position: +7m Entire



Section Field Time	es						Overall 1:11.50 (0:14.06)	L1000 0:57.44 (0:10.62)	L800 0:46.83 (0:11.09)	L600 0:35.74 (0:11.61)	L400 0:24.14 (0:11.74)	L200 0:12.40 (0:12.40)		
Position	#	Horse/Jockey	Barrier	Top Speed [km/h]	Fastest Section	First 400m							Margin	Distance Travelled From Winner [m]
1	2	ENDLESS FAITH	2	68.0	0:10.73	0:24.79	1:11.50	0:57.44 [2]	0:46.71 [2]	0:35.70 [2]	0:24.14 [1]	0:12.40 [1]	1:11.50	
		Samuel Payne		1200-1000	1000-800		(0:14.06)	(0:10.73)	(0:11.01)	(0:11.56)	(0:11.74)	(0:12.40)		
2	4	OUR GLAMOUR GIRL	14	66.7	0:10.92	0:25.56	1:11.56	0:56.91 [13]	0:45.99 [13]	0:34.90 [13]	0:23.47 [12]	0:11.99 [7]	0.06L	-1
		Caitlyn Munro		1200-1000	1000-800		(0:14.65)	(0:10.92)	(0:11.09)	(0:11.43)	(0:11.48)	(0:11.99)		
3	13	THE LAST FLASH	7	69.3	0:10.59	0:25.22	1:11.68	0:57.05 [12]	0:46.46 [9]	0:35.43 [9]	0:23.86 [9]	0:12.24 [4]	0.12L	-3
		Tala Hutchinson		1200-1000	1000-800		(0:14.63)	(0:10.59)	(0:11.03)	(0:11.56)	(0:11.62)	(0:12.24)		
4	15	GOLDE 'N' FIRE	4	68.8	0:10.65	0:25.08	1:11.77	0:57.34 [10]	0:46.69 [7]	0:35.72 [4]	0:24.18 [4]	0:12.49 [2]	0.09L	-1
		Jacob Opperman	1	1200-1000	1000-800		(0:14.43)	(0:10.65)	(0:10.97)	(0:11.54)	(0:11.69)	(0:12.49)	1	
5	9	DARK HELMET	15	67.2	0:10.94	0:25.41	1:11.85	0:57.38 [11]	0:46.44 [12]	0:35.27 [12]	0:23.74 [13]	0:12.21 [10]	0.08L	+3
		Jason Holder		1200-1000	1000-800		(0:14.47)	(0:10.94)	(0:11.17)	(0:11.53)	(0:11.53)	(0:12.21)		
6	1	CHUCKAMICKY	11	67.8	0:10.91	0:25.30	1:12.08	0:57.69 [9]	0:46.78 [11]	0:35.73 [10]	0:24.12 [11]	0:12.34 [12]	0.23L	+0
		Dom Tourneur		1000-800	1000-800		(0:14.39)	(0:10.91)	(0:11.05)	(0:11.61)	(0:11.78)	(0:12.34)		
7	12	SUPER INTELLIGENT	16	66.8	0:11.00	0:25.68	1:12.08	0:57.40 [14]	0:46.40 [14]	0:35.24 [14]	0:23.92 [14]	0:12.41 [11]	0.0L	+2
		Ben Price		1000-800	1000-800		(0:14.68)	(0:11.00)	(0:11.16)	(0:11.32)	(0:11.51)	(0:12.41)		
8	5	PONTY WELL	6	67.6	0:10.85	0:25.13	1:12.35	0:58.07 [7]	0:47.22 [8]	0:36.15 [8]	0:24.57 [8]	0:12.76 [9]	0.27L	+0
		Anna Jordsjo		1000-800	1000-800		(0:14.28)	(0:10.85)	(0:11.07)	(0:11.57)	(0:11.81)	(0:12.76)		
9	14	PRANCE 'N' BOW	10	66.8	0:11.03	0:25.24	1:12.51	0:58.30 [5]	0:47.27 [10]	0:36.10 [11]	0:24.64 [10]	0:12.97 [6]	0.16L	+1
		Sophie Logan		1200-1000	1000-800		(0:14.21)	(0:11.03)	(0:11.17)	(0:11.46)	(0:11.67)	(0:12.97)		
10	16	ALEXEIN	8	69.3	0:10.55	0:24.89	1:12.61	0:58.27 [8]	0:47.72 [3]	0:36.61 [3]	0:25.04 [3]	0:13.18 [3]	0.1L	+3
		Ivy Lam		1200-1000	1000-800		(0:14.34)	(0:10.55)	(0:11.11)	(0:11.56)	(0:11.86)	(0:13.18)		

Scratched: Fair Legacy (#3), Fancy Shoulder (#10), Snow Angels (#17), Iva Dream (#18)

Report Created: Wed 15 May 2024 14:34:11 GMT+10 (Note: Timing is based on positional data)

#

- Position in running at each section and finish []
- No data available at this section -0----
- NA No data available
- Background shading for fastest section

Saddle cloth number DNF Did not finish

DNT Did not track

IPLESDATA data processed by





Thomas Farms RC Murray Bridge SA

Race 2: Carlton Draught Fillies & Mares Maiden Plate - 1200m

15 May 2024 - 1:20PM

Track Rating: Soft 5, Weather: Overcast, Rail Position: +7m Entire



Section Field Time	es						Overall 1:11.50 (0:14.06)	L1000 0:57.44 (0:10.62)	L800 0:46.83 (0:11.09)	L600 0:35.74 (0:11.61)	L400 0:24.14 (0:11.74)	L200 0:12.40 (0:12.40)		
Position	#	Horse/Jockey	Barrier	Top Speed [km/h]	Fastest Section	First 400m							Margin	Distance Travelled From Winner [m]
11	7	WAVE FUNCTION	5	67.8	0:10.84	0:24.93	1:12.86	0:58.77 [3]	0:47.93 [4]	0:36.78 [6]	0:25.13 [7]	0:13.11 [13]	0.25L	+1
		Stacey Metcalfe		1000-800	1000-800		(0:14.09)	(0:10.84)	(0:11.15)	(0:11.65)	(0:12.02)	(0:13.11)		
12	6	RELLEUM	13	68.0	0:10.85	0:25.03	1:13.01	0:58.83 [4]	0:47.98 [6]	0:36.86 [7]	0:25.30 [6]	0:13.42 [8]	0.15L	+3
		Justin Potter		1000-800	1000-800		(0:14.18)	(0:10.85)	(0:11.12)	(0:11.56)	(0:11.88)	(0:13.42)		
13	8	AM I THE DRAMA	3	68.3	0:10.75	0:25.02	1:13.01	0:58.74 [6]	0:47.99 [5]	0:36.95 [5]	0:25.40 [5]	0:13.26 [14]	0.0L	-2
		Margaret Collett		1000-800	1000-800		(0:14.27)	(0:10.75)	(0:11.04)	(0:11.55)	(0:12.14)	(0:13.26)		
14	11	FOXY FROST	1	68.3	0:10.62	0:24.67	1:13.37	0:59.32 [1]	0:48.70 [1]	0:37.62 [1]	0:26.01 [2]	0:13.83 [5]	0.36L	-3
		Teagan Voorham		1200-1000	1000-800		(0:14.05)	(0:10.62)	(0:11.08)	(0:11.61)	(0:12.18)	(0:13.83)		

Scratched: Fair Legacy (#3), Fancy Shoulder (#10), Snow Angels (#17), Iva Dream (#18)

Report Created: Wed 15 May 2024 14:34:11 GMT+10 (Note: Timing is based on positional data)

#

[] Position in running at each section and finish

-:--- No data available at this section

NA No data available

Background shading for fastest section

DNF Did not finish

Saddle cloth number

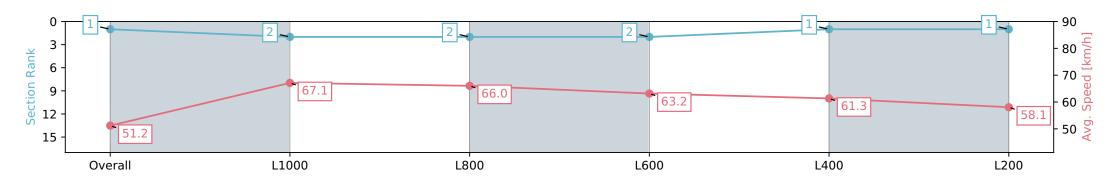
DNT Did not track

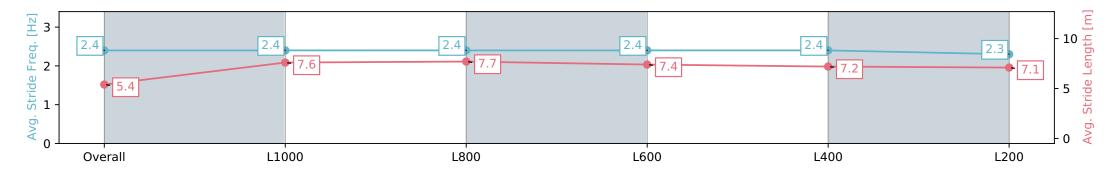




Page 2/16

Horse/Jockey Name	ENDLESS FA	ITH/Samuel Payne		Thomas Farms RC Murra	ay Bridge SA - Professional	
Finish Rank	1				- - Fillies & Mares Maiden Plate -	
Fastest Section Time (Section)	0:10.73 (L100	0)	m	12	200m	Murrau Bridge
Top Speed [km/h] (Section)	68.0 (Overall)		RACINGSA	15 May 2	024 - 1:20PM	Murray Bridge Racing Club
Race State	Finished			Track Rating: Soft 5, Weather:	Overcast, Rail Position: +7m Entire	
Section	Overall	L1000	L800	L600	L400	L200
Section Times	1:11.50 [1] (0:14.06)	0:57.44 [2] (0:10.73)	0:46.71 [2] (0:11.01)	0:35.70 [2] (0:11.56)	0:24.14 [1] (0:11.74)	0:12.40 [1] (0:12.40)
Average Speed [km/h]	51.2	67.1	66.0	63.2	61.3	58.1
Top Speed [km/h]	67.0	68.0	67.8	64.6	63.6	60.8
Avg. Dist. to Rail [m]	2.0	1.0	2.8	3.5	5.0	5.3
Avg. Stride Freq. [Hz]	2.4	2.4	2.4	2.4	2.4	2.3
Avg. Stride Length [m]	5.4	7.6	7.7	7.4	7.2	7.1



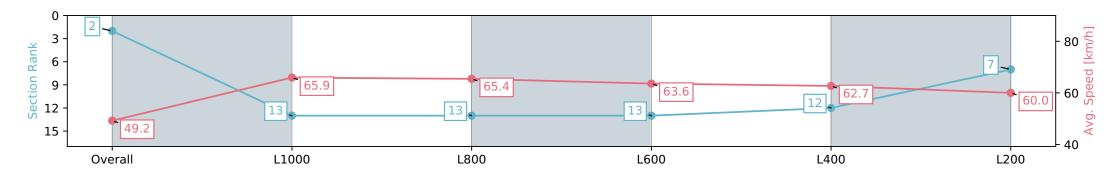


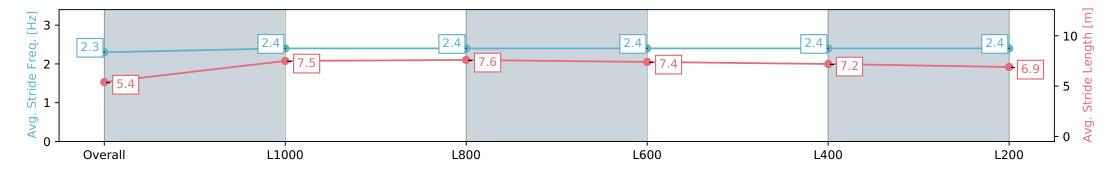
Report Created: Wed 15 May 2024 14:34:13 GMT+10 (Note: Timing is based on positional data)

- [] Ranking at each section and finish
- -:--- No data available at this section
- NA No data available



Horse/Jockey Name	OUR GLAMOU	IR GIRL/Caitlyn Munro		Thomas Farms RC Murra	ay Bridge SA - Professional	
Finish Rank	2				Fillies & Mares Maiden Plate -	
Fastest Section Time (Section)	0:10.92 (L1000)	m	1	200m	Murrau Bridge
Top Speed [km/h] (Section)	66.7 (Overall)		RACINGSA	15 May 2	2024 - 1:20PM	Murray Bridge Racing Club
Race State	Finished			Track Rating: Soft 5, Weather:		
Section	Overall	L1000	L800	L600	L400	L200
Section Times	1:11.56 [2] (0:14.65)	0:56.91 [13] (0:10.92)	0:45.99 [13] (0:11.09)	0:34.90 [13] (0:11.43)	0:23.47 [12] (0:11.48)	0:11.99 [7] (0:11.99)
Average Speed [km/h]	49.2	65.9	65.4	63.6	62.7	60.0
Top Speed [km/h]	65.1	66.7	66.5	64.9	64.8	61.1
Avg. Dist. to Rail [m]	8.3	0.6	2.4	2.8	6.8	6.9
Avg. Stride Freq. [Hz]	2.3	2.4	2.4	2.4	2.4	2.4
Avg. Stride Length [m]	5.4	7.5	7.6	7.4	7.2	6.9





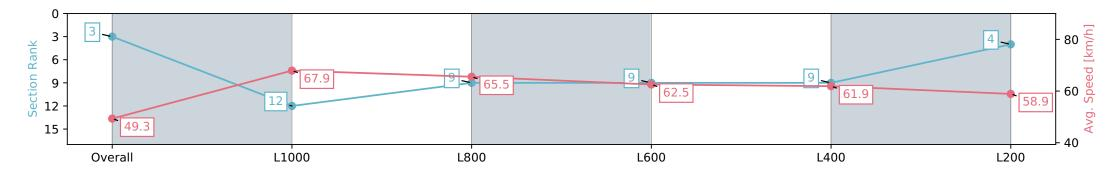
Report Created: Wed 15 May 2024 14:34:16 GMT+10 (Note: Timing is based on positional data)

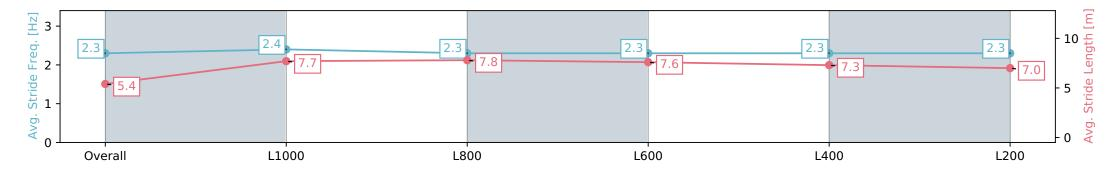
- [] Ranking at each section and finish
- -:--- No data available at this section
- NA No data available



Page 4/16

Horse/Jockey Name	THE LAST FL	ASH/Tala Hutchinson		Thomas Farms RC Murr	ay Bridge SA - Professional	
Finish Rank	3		A SECTION		Fillies & Mares Maiden Plate -	
Fastest Section Time (Section)	0:10.59 (L100	0)	m. S	1:	200m	Murrau Bridge
Top Speed [km/h] (Section)	69.3 (Overall)		RACINGSA	15 May 2	024 - 1:20PM	Murray Bridge Racing Club
Race State	Finished			Track Rating: Soft 5, Weather:	Overcast, Rail Position: +7m Entire	
Section	Overall	L1000	L800	L600	L400	L200
Section Times	1:11.68 [3] (0:14.63)	0:57.05 [12] (0:10.59)	0:46.46 [9] (0:11.03)	0:35.43 [9] (0:11.56)	0:23.86 [9] (0:11.62)	0:12.24 [4] (0:12.24)
Average Speed [km/h]	49.3	67.9	65.5	62.5	61.9	58.9
Top Speed [km/h]	66.5	69.3	68.5	63.5	63.3	60.3
Avg. Dist. to Rail [m]	4.5	3.1	1.1	1.5	3.8	5.3
Avg. Stride Freq. [Hz]	2.3	2.4	2.3	2.3	2.3	2.3
Avg. Stride Length [m]	5.4	7.7	7.8	7.6	7.3	7.0





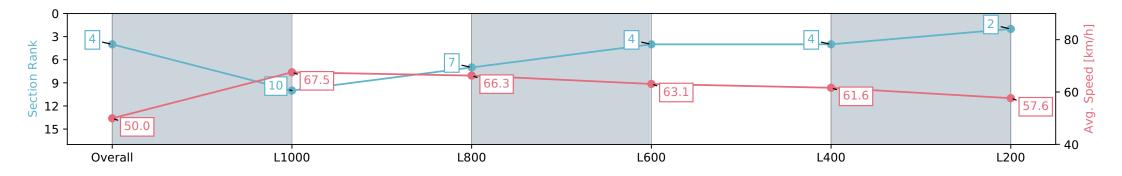
Report Created: Wed 15 May 2024 14:34:18 GMT+10 (Note: Timing is based on positional data)

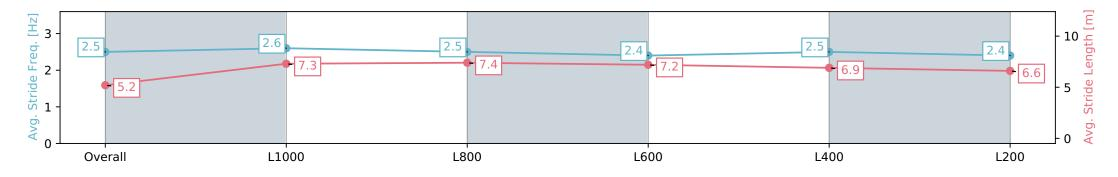
- [] Ranking at each section and finish
- -:--- No data available at this section
- NA No data available



Page 5/16

Horse/Jockey Name	GOLDE 'N' F	IRE/Jacob Opperman		Thomas Farms RC Murra	ay Bridge SA - Professional	
Finish Rank	4				- Fillies & Mares Maiden Plate - 200m	
Fastest Section Time (Section)	0:10.65 (L1000)		m. No	12	Murrau Bridge	
Top Speed [km/h] (Section)	68.8 (Overall)		RACINGSA	15 May 2	Murray Bridge Racing Club	
Race State	Finished			Track Rating: Soft 5, Weather:	Overcast, Rail Position: +7m Entire	
Section	Overall	L1000	L800	L600	L400	L200
Section Times	1:11.77 [4] (0:14.43)	0:57.34 [10] (0:10.65)	0:46.69 [7] (0:10.97)	0:35.72 [4] (0:11.54)	0:24.18 [4] (0:11.69)	0:12.49 [2] (0:12.49)
Average Speed [km/h]	50.0	67.5	66.3	63.1	61.6	57.6
Top Speed [km/h]	66.5	68.8	68.4	64.6	63.6	59.4
Avg. Dist. to Rail [m]	2.5	0.7	2.8	2.8	4.0	3.5
Avg. Stride Freq. [Hz]	2.5	2.6	2.5	2.4	2.5	2.4
Avg. Stride Length [m]	5.2	7.3	7.4	7.2	6.9	6.6



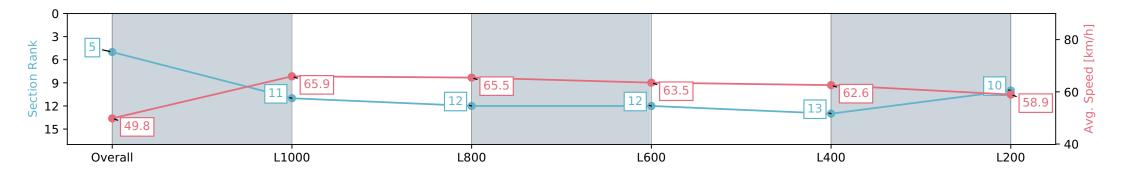


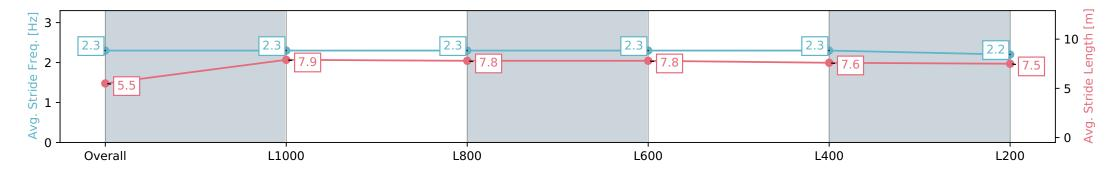
Report Created: Wed 15 May 2024 14:34:21 GMT+10 (Note: Timing is based on positional data)

- [] Ranking at each section and finish
- -:--- No data available at this section
- NA No data available



Horse/Jockey Name	DARK HELME	T/Jason Holder		Thomas Farms RC Murra	ay Bridge SA - Professional	
Finish Rank	5				-illies & Mares Maiden Plate -	
Fastest Section Time (Section)	0:10.94 (L1000))	The So	12	200m	Murrau Bridge
Top Speed [km/h] (Section)	67.2 (Overall)		RACINGSA	15 May 2	Murray Bridge Racing Club	
Race State	Finished			Track Rating: Soft 5, Weather:		
Section	Overall	L1000	L800	L600	L400	L200
Section Times	1:11.85 [5] (0:14.47)	0:57.38 [11] (0:10.94)	0:46.44 [12] (0:11.17)	0:35.27 [12] (0:11.53)	0:23.74 [13] (0:11.53)	0:12.21 [10] (0:12.21)
Average Speed [km/h]	49.8	65.9	65.5	63.5	62.6	58.9
Top Speed [km/h]	64.9	67.2	66.2	64.6	64.3	60.7
Avg. Dist. to Rail [m]	8.3	2.4	5.0	5.0	11.1	10.0
Avg. Stride Freq. [Hz]	2.3	2.3	2.3	2.3	2.3	2.2
Avg. Stride Length [m]	5.5	7.9	7.8	7.8	7.6	7.5





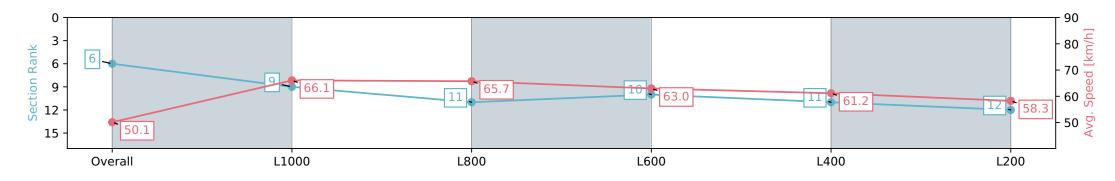
Report Created: Wed 15 May 2024 14:34:24 GMT+10 (Note: Timing is based on positional data)

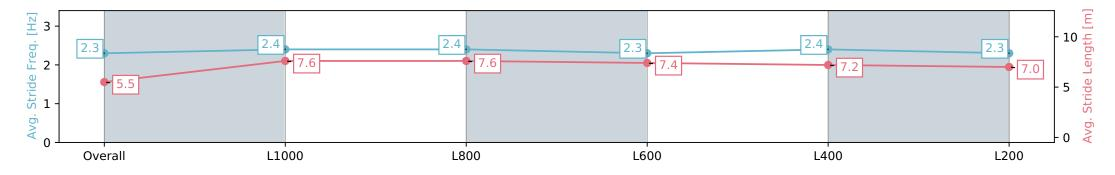
- [] Ranking at each section and finish
- -:--- No data available at this section
- NA No data available



Page 7/16

Horse/Jockey Name	CHUCKAMIC	<y dom="" th="" tourneur<=""><th></th><th>Thomas Farms RC Murra</th><th>ay Bridge SA - Professional</th><th></th></y>		Thomas Farms RC Murra	ay Bridge SA - Professional	
Finish Rank	6		Ser.			
Fastest Section Time (Section)	0:10.91 (L100	0)	The second se	12	200m	Murrau Bridge
Top Speed [km/h] (Section)	67.8 (L1000)		RACINGSA	15 May 2	024 - 1:20PM	Murray Bridge Racing Club
Race State	Finished			Track Rating: Soft 5, Weather: (
Section	Overall	L1000	L800	L600	L400	L200
Section Times	1:12.08 [6] (0:14.39)	0:57.69 [9] (0:10.91)	0:46.78 [11] (0:11.05)	0:35.73 [10] (0:11.61)	0:24.12 [11] (0:11.78)	0:12.34 [12] (0:12.34)
Average Speed [km/h]	50.1	66.1	65.7	63.0	61.2	58.3
Top Speed [km/h]	65.7	66.8	67.8	64.3	63.5	60.6
Avg. Dist. to Rail [m]	7.0	1.0	3.1	4.0	8.7	9.8
Avg. Stride Freq. [Hz]	2.3	2.4	2.4	2.3	2.4	2.3
Avg. Stride Length [m]	5.5	7.6	7.6	7.4	7.2	7.0





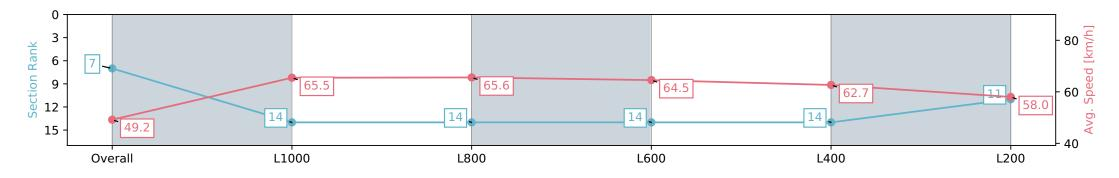
Report Created: Wed 15 May 2024 14:34:26 GMT+10 (Note: Timing is based on positional data)

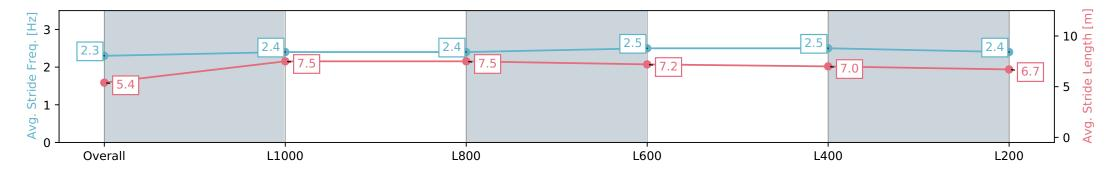
- [] Ranking at each section and finish
- -:--- No data available at this section
- NA No data available



Page 8/16

Horse/Jockey Name	SUPER INTELLIO	GENT/Ben Price		Thomas Farms RC Murr	ay Bridge SA - Professional	
Finish Rank	7		Sec.		Fillies & Mares Maiden Plate -	
Fastest Section Time (Section)	0:11.00 (L1000)		The second se	1:	200m	Murrau Bridae
Top Speed [km/h] (Section)	66.8 (L1000)		RACINGSA	15 May 2	024 - 1:20PM	Murray Bridge Racing Club
Race State	Finished			Track Rating: Soft 5, Weather:	Overcast, Rail Position: +7m Entire	
Section	Overall	L1000	L800	L600	L400	L200
Section Times	1:12.08 [7] (0:14.68)	0:57.40 [14] (0:11.00)	0:46.40 [14] (0:11.16)	0:35.24 [14] (0:11.32)	0:23.92 [14] (0:11.51)	0:12.41 [11] (0:12.41)
Average Speed [km/h]	49.2	65.5	65.6	64.5	62.7	58.0
Top Speed [km/h]	63.8	66.5	66.8	66.1	64.3	60.0
Avg. Dist. to Rail [m]	10.2	2.8	5.0	4.3	9.1	10.5
Avg. Stride Freq. [Hz]	2.3	2.4	2.4	2.5	2.5	2.4
Avg. Stride Length [m]	5.4	7.5	7.5	7.2	7.0	6.7





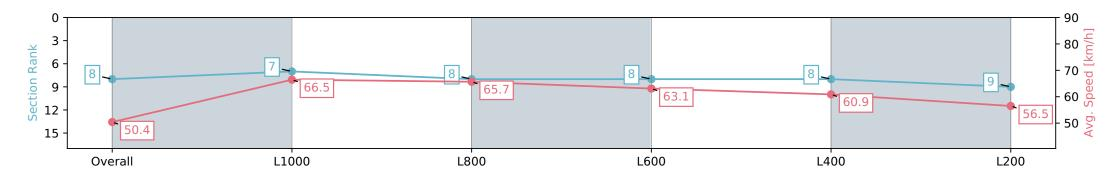
Report Created: Wed 15 May 2024 14:34:29 GMT+10 (Note: Timing is based on positional data)

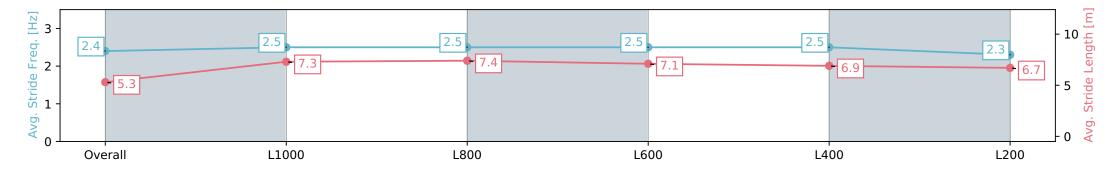
- [] Ranking at each section and finish
- -:--- No data available at this section
- NA No data available



Page 9/16

Horse/Jockey Name	PONTY WELL/	Anna Jordsjo		Thomas Farms RC Murr	ay Bridge SA - Professional	
Finish Rank	8		Sec.		Fillies & Mares Maiden Plate -	
Fastest Section Time (Section)	0:10.85 (L1000)		The second second	1200m		Murrau Bridge
Top Speed [km/h] (Section)	67.6 (L1000)		RACINGSA	15 May 2	Murray Bridge Racing Club	
Race State	Finished			Track Rating: Soft 5, Weather:	Overcast, Rail Position: +7m Entire	
Section	Overall	L1000	L800	L600	L400	L200
Section Times	1:12.35 [8] (0:14.28)	0:58.07 [7] (0:10.85)	0:47.22 [8] (0:11.07)	0:36.15 [8] (0:11.57)	0:24.57 [8] (0:11.81)	0:12.76 [9] (0:12.76)
Average Speed [km/h]	50.4	66.5	65.7	63.1	60.9	56.5
Top Speed [km/h]	67.3	67.3	67.6	64.0	63.4	58.8
Avg. Dist. to Rail [m]	3.7	0.6	3.1	3.6	6.3	6.9
Avg. Stride Freq. [Hz]	2.4	2.5	2.5	2.5	2.5	2.3
Avg. Stride Length [m]	5.3	7.3	7.4	7.1	6.9	6.7





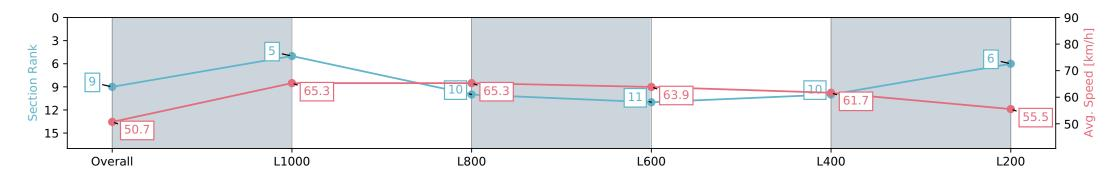
Report Created: Wed 15 May 2024 14:34:31 GMT+10 (Note: Timing is based on positional data)

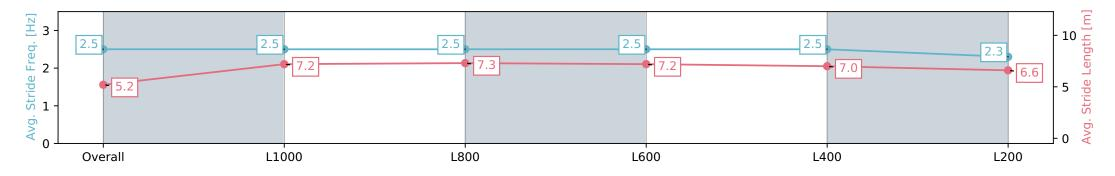
- [] Ranking at each section and finish
- -:--- No data available at this section
- NA No data available





Horse/Jockey Name	PRANCE 'N' E	3OW/Sophie Logan		Thomas Farms RC Murra	ay Bridge SA - Professional	
Finish Rank	9				-illies & Mares Maiden Plate -	
Fastest Section Time (Section)	0:11.03 (L100	0)	M. S	12	200m	Murrau Bridge
Top Speed [km/h] (Section)	66.8 (Overall)		RACINGSA	15 May 2	Murray Bridge Racing Club	
Race State	Finished			Track Rating: Soft 5, Weather:		
Section	Overall	L1000	L800	L600	L400	L200
Section Times	1:12.51 [9] (0:14.21)	0:58.30 [5] (0:11.03)	0:47.27 [10] (0:11.17)	0:36.10 [11] (0:11.46)	0:24.64 [10] (0:11.67)	0:12.97 [6] (0:12.97)
Average Speed [km/h]	50.7	65.3	65.3	63.9	61.7	55.5
Top Speed [km/h]	65.3	66.8	66.4	64.5	64.3	59.4
Avg. Dist. to Rail [m]	5.7	1.4	4.0	4.2	8.2	8.6
Avg. Stride Freq. [Hz]	2.5	2.5	2.5	2.5	2.5	2.3
Avg. Stride Length [m]	5.2	7.2	7.3	7.2	7.0	6.6





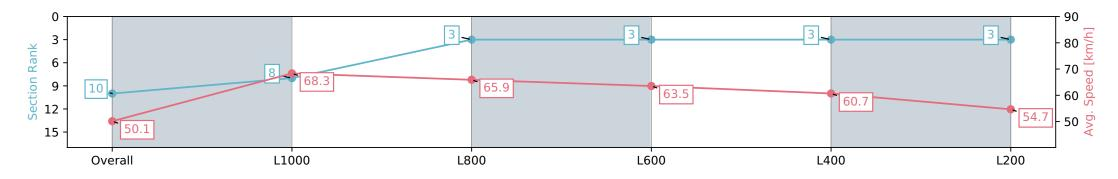
Report Created: Wed 15 May 2024 14:34:34 GMT+10 (Note: Timing is based on positional data)

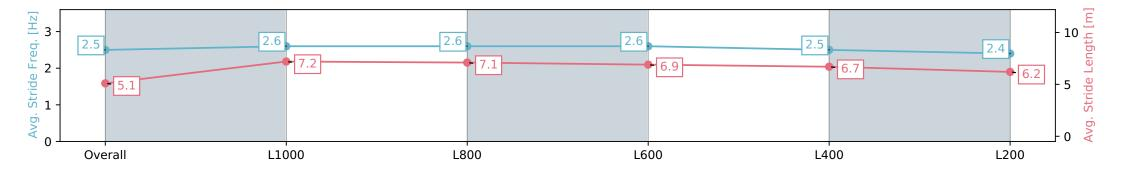
- [] Ranking at each section and finish
- -:--- No data available at this section
- NA No data available



Page 11/16

Horse/Jockey Name	ALEXEIN/Ivy L	am		Thomas Farms RC Murra	ay Bridge SA - Professional	
Finish Rank	10	10		Race 2: Carlton Draught Fillies & Mares Maiden Plate -		
Fastest Section Time (Section)	0:10.55 (L1000)		The Solution	12	Murrau Bridge	
Top Speed [km/h] (Section)	69.3 (Overall)		RACINGSA	15 May 2	Murray Bridge Racing Club	
Race State	Finished			Track Rating: Soft 5, Weather: (Overcast, Rail Position: +7m Entire	
Section	Overall	L1000	L800	L600	L400	L200
Section Times	1:12.61 [10] (0:14.34)	0:58.27 [8] (0:10.55)	0:47.72 [3] (0:11.11)	0:36.61 [3] (0:11.56)	0:25.04 [3] (0:11.86)	0:13.18 [3] (0:13.18)
Average Speed [km/h]	50.1	68.3	65.9	63.5	60.7	54.7
Top Speed [km/h]	67.4	69.3	68.6	64.6	62.4	57.7
Avg. Dist. to Rail [m]	4.6	0.6	4.4	5.4	8.4	8.7
Avg. Stride Freq. [Hz]	2.5	2.6	2.6	2.6	2.5	2.4
Avg. Stride Length [m]	5.1	7.2	7.1	6.9	6.7	6.2





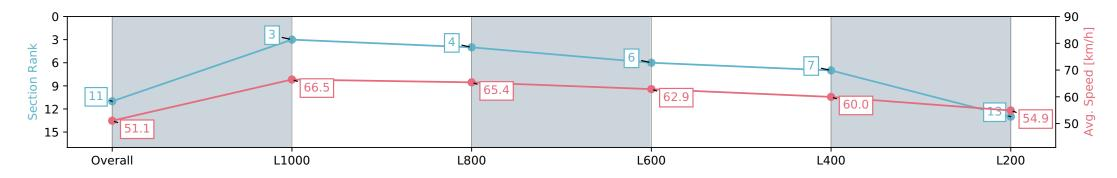
Report Created: Wed 15 May 2024 14:34:36 GMT+10 (Note: Timing is based on positional data)

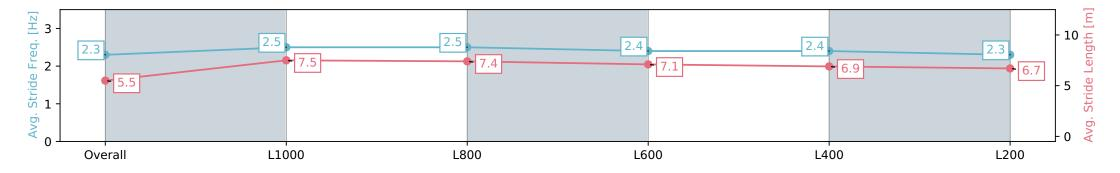
- [] Ranking at each section and finish
- -:--- No data available at this section
- NA No data available



Page 12/16

Horse/Jockey Name	WAVE FUNCT	ION/Stacey Metcalfe				
Finish Rank	11			Race 2: Carlton Draught Fillies & Mares Maiden Plate - 1200m 15 May 2024 - 1:20PM		Murray Bridge Racing Club
Fastest Section Time (Section)	0:10.84 (L100	0)				
Top Speed [km/h] (Section)	67.8 (L1000)		RACINGSA			
Race State	Finished	Finished Track Rating: Soft 5, Weather: C		Overcast, Rail Position: +7m Entire		
Section	Overall	L1000	L800	L600	L400	L200
Section Times	1:12.86 [11] (0:14.09)	0:58.77 [3] (0:10.84)	0:47.93 [4] (0:11.15)	0:36.78 [6] (0:11.65)	0:25.13 [7] (0:12.02)	0:13.11 [13] (0:13.11)
Average Speed [km/h]	51.1	66.5	65.4	62.9	60.0	54.9
Top Speed [km/h]	66.2	67.7	67.8	64.2	62.6	57.9
Avg. Dist. to Rail [m]	3.0	0.4	3.7	4.1	5.8	5.7
Avg. Stride Freq. [Hz]	2.3	2.5	2.5	2.4	2.4	2.3
Avg. Stride Length [m]	5.5	7.5	7.4	7.1	6.9	6.7





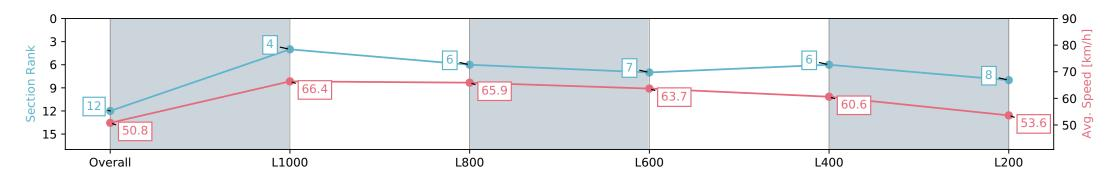
Report Created: Wed 15 May 2024 14:34:39 GMT+10 (Note: Timing is based on positional data)

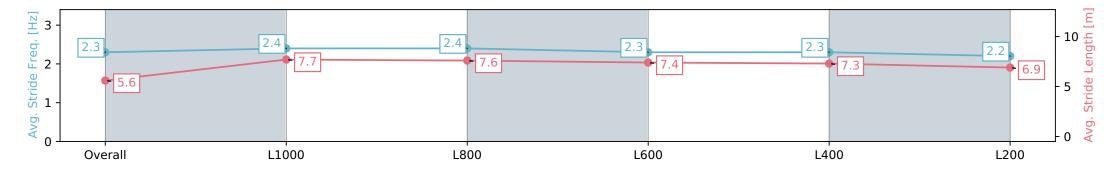
- [] Ranking at each section and finish
- -:--- No data available at this section
- NA No data available



Page 13/16

Horse/Jockey Name	RELLEUM/Justin	n Potter	Thomas Farms RC Murray Bridge SA - Professional				
Finish Rank	12			Race 2: Carlton Draught Fillies & Mares Maiden Plate - 1200m		Murrou Bridge	
Fastest Section Time (Section)	0:10.85 (L1000)):10.85 (L1000)					
Top Speed [km/h] (Section)	68.0 (L1000)		RACINGSA	15 May 2024 - 1:20PM Track Rating: Soft 5, Weather: Overcast, Rail Position: +7m Entire		Murray Bridge Racing Club	
Race State	Finished						
Section	Overall	L1000	L800	L600	L400	L200	
Section Times	1:13.01 [12] (0:14.18)	0:58.83 [4] (0:10.85)	0:47.98 [6] (0:11.12)	0:36.86 [7] (0:11.56)	0:25.30 [6] (0:11.88)	0:13.42 [8] (0:13.42)	
Average Speed [km/h]	50.8	66.4	65.9	63.7	60.6	53.6	
Top Speed [km/h]	66.4	67.7	68.0	64.7	63.4	58.1	
Avg. Dist. to Rail [m]	8.0	3.1	5.2	5.5	7.7	7.9	
Avg. Stride Freq. [Hz]	2.3	2.4	2.4	2.3	2.3	2.2	
Avg. Stride Length [m]	5.6	7.7	7.6	7.4	7.3	6.9	





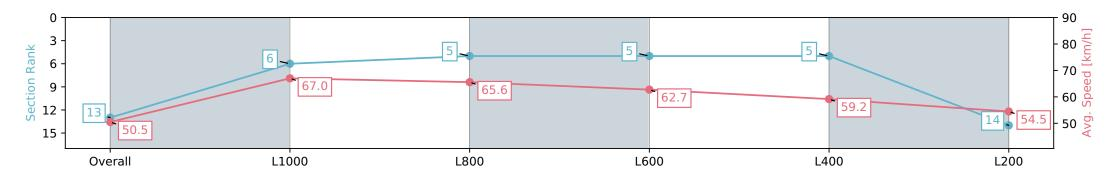
Report Created: Wed 15 May 2024 14:34:42 GMT+10 (Note: Timing is based on positional data)

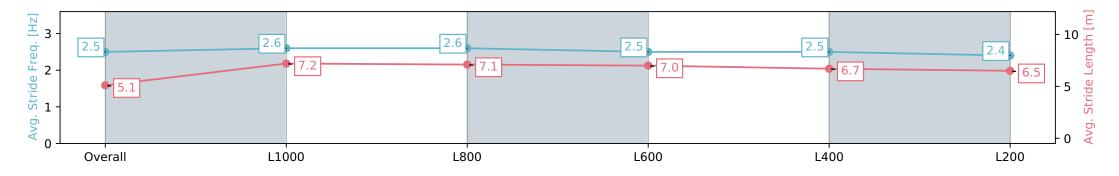
- [] Ranking at each section and finish
- -:--- No data available at this section
- NA No data available



Page 14/16

Horse/Jockey Name	AM I THE DRAMA/Margaret Collett		Thomas Farms RC Murray Bridge SA - Professional			
Finish Rank	13			Race 2: Carlton Draught Fillies & Mares Maiden Plate -		
Fastest Section Time (Section)	0:10.75 (L100))	m S	1200m		Murrau Bridae
Top Speed [km/h] (Section)	68.3 (L1000)		RACINGSA	15 May 2024 - 1:20PM		Murray Bridge Racing Club
Race State	Finished			Track Rating: Soft 5, Weather: 0		
Section	Overall	L1000	L800	L600	L400	L200
Section Times	1:13.01 [13] (0:14.27)	0:58.74 [6] (0:10.75)	0:47.99 [5] (0:11.04)	0:36.95 [5] (0:11.55)	0:25.40 [5] (0:12.14)	0:13.26 [14] (0:13.26)
Average Speed [km/h]	50.5	67.0	65.6	62.7	59.2	54.5
Top Speed [km/h]	65.8	68.3	68.3	64.0	61.6	55.3
Avg. Dist. to Rail [m]	2.3	1.7	1.6	1.6	1.0	2.8
Avg. Stride Freq. [Hz]	2.5	2.6	2.6	2.5	2.5	2.4
Avg. Stride Length [m]	5.1	7.2	7.1	7.0	6.7	6.5





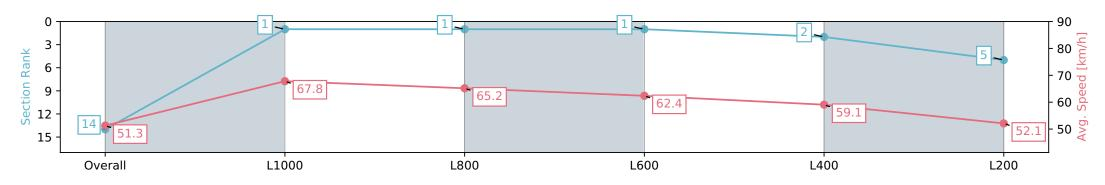
Report Created: Wed 15 May 2024 14:34:45 GMT+10 (Note: Timing is based on positional data)

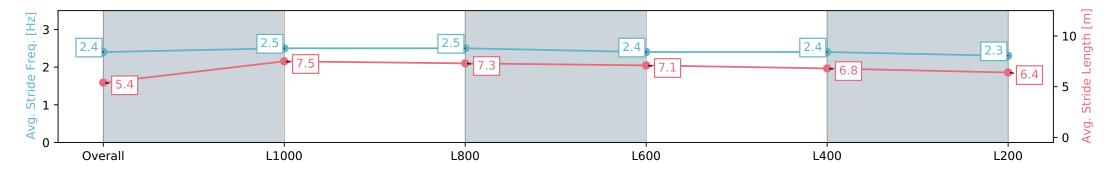
- [] Ranking at each section and finish
- -:--- No data available at this section
- NA No data available



Page 15/16

Horse/Jockey Name	FOXY FROST/Teagan Voorham		Thomas Farms RC Murray Bridge SA - Professional			
Finish Rank	14			Race 2: Carlton Draught Fillies & Mares Maiden Plate - 1200m		Murrau Bridge
Fastest Section Time (Section)	0:10.62 (L1000)		m			
Top Speed [km/h] (Section)	68.3 (Overall)		RACINGSA	15 May 2024 - 1:20PM		Murray Bridge Racing Club
Race State	Finished			Track Rating: Soft 5, Weather: (
Section	Overall	L1000	L800	L600	L400	L200
Section Times	1:13.37 [14] (0:14.05)	0:59.32 [1] (0:10.62)	0:48.70 [1] (0:11.08)	0:37.62 [1] (0:11.61)	0:26.01 [2] (0:12.18)	0:13.83 [5] (0:13.83)
Average Speed [km/h]	51.3	67.8	65.2	62.4	59.1	52.1
Top Speed [km/h]	68.1	68.3	67.5	64.4	61.9	56.1
Avg. Dist. to Rail [m]	2.2	3.4	1.1	1.4	2.1	2.3
Avg. Stride Freq. [Hz]	2.4	2.5	2.5	2.4	2.4	2.3
Avg. Stride Length [m]	5.4	7.5	7.3	7.1	6.8	6.4





Report Created: Wed 15 May 2024 14:34:47 GMT+10 (Note: Timing is based on positional data)

- [] Ranking at each section and finish
- -:--- No data available at this section
- NA No data available



Page 16/16