

Thomas Farms RC Murray Bridge SA

Race 7: Sportsbet Fast Form Fillies & Mares Benchmark 58 Handicap - 1200m

01 May 2024 - 3:46PM



Track Rating: Good 4, Weather: Fine, Rail Position: +7m Entire, +4m 1200m Chute

Section Field Time	es						Overall 1:11.95 (0:13.51)	L1000 0:58.44 (0:10.81)	L800 0:47.63 (0:11.28)	L600 0:36.34 (0:11.87)	L400 0:24.47 (0:11.83)	L200 0:12.64 (0:12.64)		
Position	#	Horse/Jockey	Barrier	Top Speed [km/h]	Fastest Section	First 400m							Margin	Distance Travelled From Winner [m]
1	2	EL PASO CITIE	4	67.3	0:10.83	0:24.50	1:11.95	0:58.28 [3]	0:47.45 [3]	0:36.10 [3]	0:23.93 [5]	0:12.41 [3]	1:11.95	
		Jake Toeroek		1200-1000	1000-800		(0:13.67)	(0:10.83)	(0:11.35)	(0:12.17)	(0:11.52)	(0:12.41)		
2	11	AMELIA VALENTINA	1	69.1	0:10.77	0:24.53	1:11.96	0:58.20 [4]	0:47.43 [4]	0:36.05 [4]	0:24.30 [2]	0:12.66 [1]	0.01L	-3
		Nichola Yuen		1200-1000	1000-800		(0:13.76)	(0:10.77)	(0:11.38)	(0:11.75)	(0:11.64)	(0:12.66)		
3	8	DARE TO BE FREE	7	68.6	0:10.95	0:24.73	1:12.30	0:58.52 [5]	0:47.57 [6]	0:36.14 [7]	0:24.11 [7]	0:12.44 [5]	0.34L	+3
		Dom Tourneur		1000-800	1000-800		(0:13.78)	(0:10.95)	(0:11.43)	(0:12.03)	(0:11.67)	(0:12.44)		
4	15	HATEECH	12	68.0	0:10.86	0:24.85	1:12.31	0:58.32 [10]	0:47.46 [10]	0:36.10 [10]	0:23.77 [10]	0:12.34 [7]	0.01L	+5
		Jason Holder		1000-800	1000-800		(0:13.99)	(0:10.86)	(0:11.36)	(0:12.33)	(0:11.43)	(0:12.34)		
5	4	DISCO TILMORN	2	67.8	0:10.93	0:24.83	1:12.43	0:58.53 [6]	0:47.60 [9]	0:36.20 [11]	0:24.31 [6]	0:12.52 [6]	0.12L	-2
		Kayla Crowther		1000-800	1000-800		(0:13.90)	(0:10.93)	(0:11.40)	(0:11.89)	(0:11.79)	(0:12.52)		
6	9	INTACTO	3	67.6	0:10.75	0:24.32	1:12.48	0:58.91 [2]	0:48.16 [2]	0:36.88 [1]	0:25.01 [1]	0:13.03 [2]	0.05L	-5
		Jade Doyle		1200-1000	1000-800		(0:13.56)	(0:10.75)	(0:11.28)	(0:11.87)	(0:11.98)	(0:13.03)		
7	14	SHEZ BETTY	10	65.9	0:11.05	0:25.28	1:12.59	0:58.35 [14]	0:47.30 [14]	0:35.79 [14]	0:23.96 [12]	0:12.31 [10]	0.11L	-5
		Ivy Lam		1200-1000	1000-800		(0:14.24)	(0:11.05)	(0:11.51)	(0:11.83)	(0:11.65)	(0:12.31)		
8	5	SHE SPARKLES	11	67.2	0:10.82	0:24.75	1:12.70	0:58.77 [7]	0:47.95 [7]	0:36.50 [9]	0:24.15 [11]	0:12.34 [11]	0.11L	+2
		Tala Hutchinson		1200-1000	1000-800		(0:13.93)	(0:10.82)	(0:11.45)	(0:12.35)	(0:11.81)	(0:12.34)		
9	7	CRY CRY BABY	6	68.8	0:11.03	0:24.97	1:12.96	0:59.02 [8]	0:47.99 [12]	0:36.77 [8]	0:24.58 [8]	0:12.76 [8]	0.26L	+0
		Jessica Eaton		1000-800	1000-800		(0:13.94)	(0:11.03)	(0:11.22)	(0:12.19)	(0:11.82)	(0:12.76)		
10	10	TRUE GEM	9	68.7	0:10.59	0:24.70	1:12.99	0:58.88 [13]	0:48.29 [5]	0:37.03 [5]	0:25.16 [3]	0:13.26 [4]	0.03L	-2
		Jacob Opperman		1200-1000	1000-800		(0:14.11)	(0:10.59)	(0:11.26)	(0:11.87)	(0:11.90)	(0:13.26)		

Scratched: Tipsy Vixen (#3)

Report Created: Wed 01 May 2024 16:40:09 GMT+10 (Note: Timing is based on positional data)

#

[] Position in running at each section and finish

No data available at this section -0----

NA No data available

Background shading for fastest section

DNF Did not finish

DNT Did not track

Saddle cloth number



Page 1/16



Thomas Farms RC Murray Bridge SA

Race 7: Sportsbet Fast Form Fillies & Mares Benchmark 58 Handicap - 1200m

01 May 2024 - 3:46PM



Track Rating: Good 4, Weather: Fine, Rail Position: +7m Entire, +4m 1200m Chute

	ction eld Time	s						Overall 1:11.95 (0:13.51)	L1000 0:58.44 (0:10.81)	L800 0:47.63 (0:11.28)	L600 0:36.34 (0:11.87)	L400 0:24.47 (0:11.83)	L200 0:12.64 (0:12.64)		
Po	osition	#	Horse/Jockey	Barrier	Top Speed [km/h]	Fastest Section	First 400m							Margin	Distance Travelled From Winner [m]
	11	6	TOI ET MOI	13	67.0	0:10.98	0:25.03	1:13.26	0:59.21 [12]	0:48.23 [13]	0:36.71 [13]	0:24.52 [13]	0:12.77 [12]	0.27L	+2
			Caitlyn Munro		1000-800	1000-800		(0:14.05)	(0:10.98)	(0:11.52)	(0:12.19)	(0:11.75)	(0:12.77)		
	12	13	SELLIX	5	67.3	0:10.81	0:24.32	1:13.54	1:00.03 [1]	0:49.22 [1]	0:37.74 [2]	0:25.61 [4]	0:13.32 [9]	0.28L	-1
			Alana Livesey		1200-1000	1000-800		(0:13.51)	(0:10.81)	(0:11.48)	(0:12.13)	(0:12.28)	(0:13.32)		
	13	1	LUNASHA	14	66.5	0:10.98	0:24.96	1:13.96	0:59.98 [9]	0:49.00 [11]	0:37.41 [12]	0:25.12 [14]	0:13.14 [13]	0.42L	+2
			Rochelle Milnes		1200-1000	1000-800		(0:13.98)	(0:10.98)	(0:11.59)	(0:12.28)	(0:11.98)	(0:13.14)		
	14	12	BRAZEN EAGLE	8	68.4	0:10.75	0:24.77	1:14.57	1:00.55 [11]	0:49.80 [8]	0:38.47 [6]	0:26.09 [9]	0:13.61 [14]	0.61L	+0
			Jeffrey Maund		1000-800	1000-800		(0:14.02)	(0:10.75)	(0:11.33)	(0:12.38)	(0:12.48)	(0:13.61)		

Scratched: Tipsy Vixen (#3)

Report Created: Wed 01 May 2024 16:40:09 GMT+10 (Note: Timing is based on positional data)

[] Position in running at each section and finish

-:--- No data available at this section

NA No data available

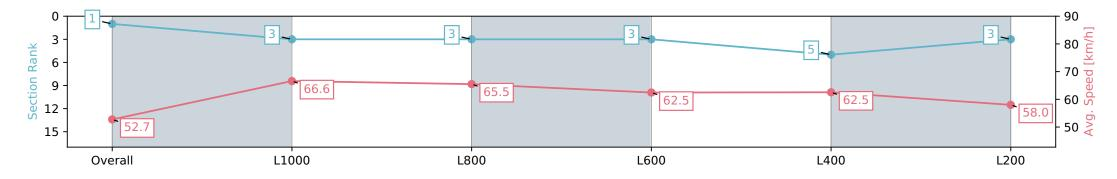
DNT Did not track

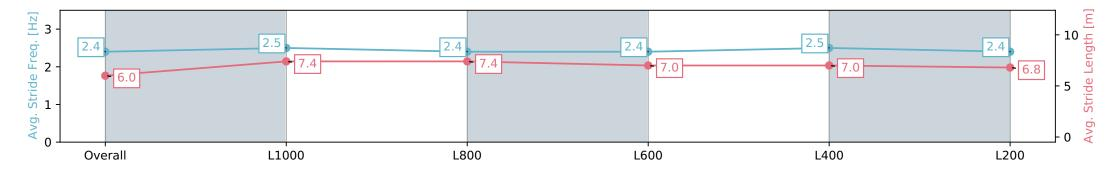
Background shading for fastest section

Saddle cloth number DNF Did not finish



Horse/Jockey Name	EL PAS	SO CITIE/Jake Toeroek		Thomas Farms RC	Murray Bridge SA - Professional		
Finish Rank	1				st Form Fillies & Mares Benchmark 58 Jandicap - 1200m		
Fastest Section Time (Section)	0:10.83	0:10.83 (L1000)			•		
Top Speed [km/h] (Section)	67.3 (C	Overall)	RACINGSA		1 May 2024 - 3:46PM	Murray Bridge Racing Club	
Race State	Finish	Finished		Track Rating: Good 4, Weather: Fine, Rail Position: +7m Entire, +4m 1200m Chute		-	
Section	Overall	L1000	L800	L600	L400	L200	
Section Times	1:11.95 [1] (0:13.67)	0:58.28 [3] (0:10.83)	0:47.45 [3] (0:11.35)	0:36.10 [3] (0:12.17)	0:23.93 [5] (0:11.52)	0:12.41 [3] (0:12.41)	
Average Speed [km/h]	52.7	66.6	65.5	62.5	62.5	58.0	
Top Speed [km/h]	66.3	67.3	66.9	64.0	64.0	60.4	
Avg. Dist. to Rail [m]	6.6	5.7	10.6	12.2	15.2	14.3	
Avg. Stride Freq. [Hz]	2.4	2.5	2.4	2.4	2.5	2.4	
Avg. Stride Length [m]	6.0	7.4	7.4	7.0	7.0	6.8	





Report Created: Wed 01 May 2024 16:40:11 GMT+10 (Note: Timing is based on positional data)

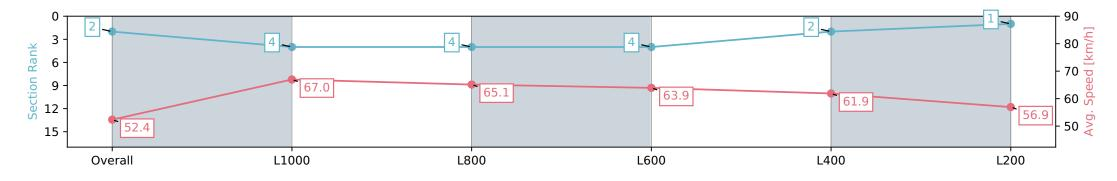
- Ranking at each section and finish []
- No data available at this section -:--.--
- No data available NA

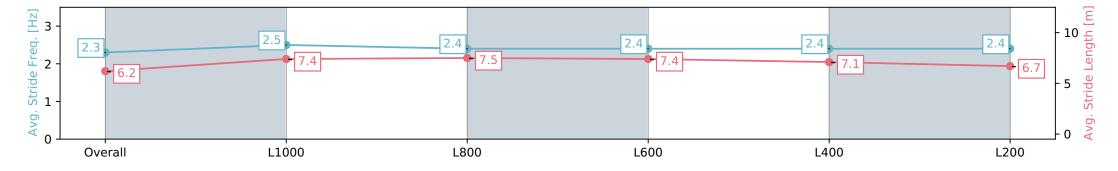


Page 3/16

Thomas Farms RC Murray Bridge SA - Professional

Finish Rank	2				st Form Fillies & Mares Benchmark 58 Handicap - 1200m	
Fastest Section Time (Section)	0:10.77	7 (L1000)	the second se			
Top Speed [km/h] (Section)	69.1 (O	verall)	RACINGSA		1 May 2024 - 3:46PM	Murray Bridge Racing Club
Race State	Finishe	∋d		Track Rating: Good 4, Weather: Fine, Rail Position: +7m Entire, +4n 1200m Chute		
Section	Overall	L1000	L800	L600	L400	L200
Section Times	1:11.96 [2] (0:13.76)	0:58.20 [4] (0:10.77)	0:47.43 [4] (0:11.38)	0:36.05 [4] (0:11.75)	0:24.30 [2] (0:11.64)	0:12.66 [1] (0:12.66)
Average Speed [km/h]	52.4	67.0	65.1	63.9	61.9	56.9
Top Speed [km/h]	66.0	69.1	68.1	65.8	63.8	59.2
Avg. Dist. to Rail [m]	4.7	5.9	9.9	9.3	14.3	13.5
Avg. Stride Freq. [Hz]	2.3	2.5	2.4	2.4	2.4	2.4
Avg. Stride Length [m]	6.2	7.4	7.5	7.4	7.1	6.7





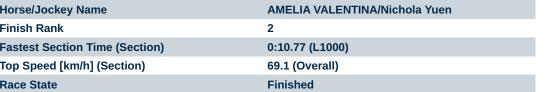
Report Created: Wed 01 May 2024 16:40:14 GMT+10 (Note: Timing is based on positional data)

- Ranking at each section and finish []
- No data available at this section -:--.--
- No data available NA

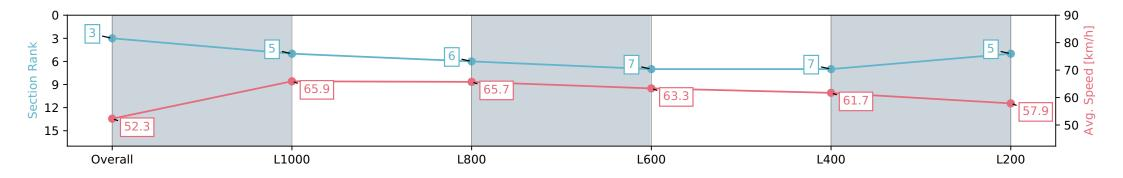


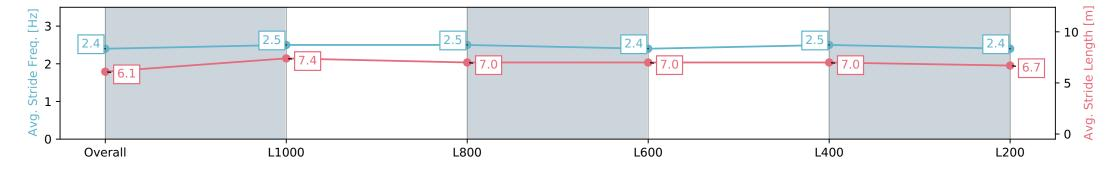
Page 4/16

Thomas Farms RC Murray Bridge SA - Professional



Horse/Jockey Name	DARE	TO BE FREE/Dom Tourneur		Thomas Farms RC	C Murray Bridge SA - Professional	
Finish Rank	3				st Form Fillies & Mares Benchmark 58	
Fastest Section Time (Section)	0:10.9	95 (L1000)			Handicap - 1200m	
Top Speed [km/h] (Section)	68.6 (L1000)	RACINGSA		01 May 2024 - 3:46PM	Murray Bridge Racing Club
Race State	Finish	ned		Track Rating: Good 4, W	/eather: Fine, Rail Position: +7m Entire, +4m 1200m Chute	U U
Section	Overall	L1000	L800	L600	L400	L200
Section Times	1:12.30 [3] (0:13.78)	0:58.52 [5] (0:10.95)	0:47.57 [6] (0:11.43)	0:36.14 [7] (0:12.03)	0:24.11 [7] (0:11.67)	0:12.44 [5] (0:12.44)
Average Speed [km/h]	52.3	65.9	65.7	63.3	61.7	57.9
Top Speed [km/h]	64.9	66.6	68.6	64.7	63.4	60.0
Avg. Dist. to Rail [m]	9.9	7.7	14.0	12.8	16.4	15.9
Avg. Stride Freq. [Hz]	2.4	2.5	2.5	2.4	2.5	2.4
Avg. Stride Length [m]	6.1	7.4	7.0	7.0	7.0	6.7





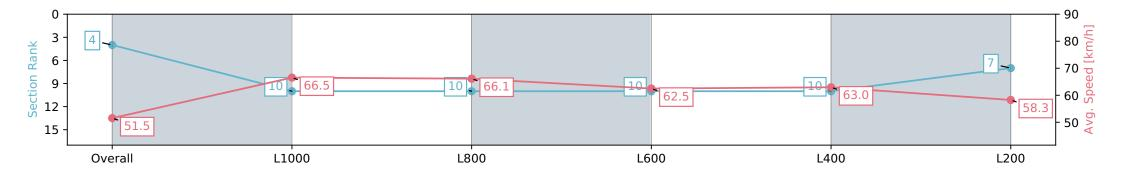
Report Created: Wed 01 May 2024 16:40:16 GMT+10 (Note: Timing is based on positional data)

- [] Ranking at each section and finish
- -:--- No data available at this section
- NA No data available



Page 5/16

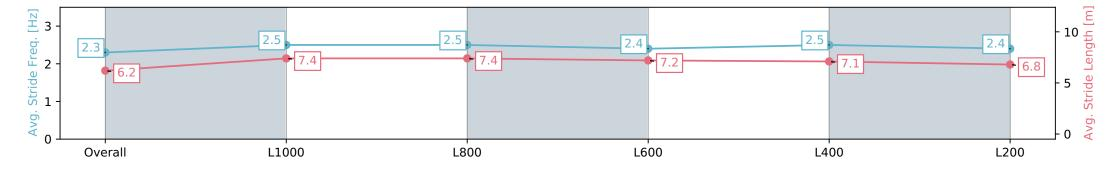
				Themes Ferms D	C Muumau Duidea CA Duafaasian
Horse/Jockey Name	HATE	ECH/Jason Holder		Thomas Farms R	C Murray Bridge SA - Profession
Finish Rank	4		Sent 1	•	ast Form Fillies & Mares Benchmark Handicap - 1200m
Fastest Section Time (Section)	0:10.8	6 (L1000)	The second s	2	•
Top Speed [km/h] (Section)	68.0 (L	_1000)	RACINGSA	N	01 May 2024 - 3:46PM
Race State	Finish	ed		Track Rating: Good 4, \	Neather: Fine, Rail Position: +7m Entire, + 1200m Chute
Section	Overall	L1000	L800	L600	L400
Section Times	1:12.31 [4] (0:13.99)	0:58.32 [10] (0:10.86)	0:47.46 [10] (0:11.36)	0:36.10 [10] (0:12.33)	0:23.77 [10] (0:11.43)
Average Speed [km/h]	51.5	66.5	66.1	62.5	63.0
Top Speed [km/h]	65.5	67.7	68.0	64.3	64.9



13.9

2.5

7.4



Report Created: Wed 01 May 2024 16:40:19 GMT+10 (Note: Timing is based on positional data)

12.2

2.3

6.2

- Ranking at each section and finish []
- No data available at this section -0----
- NA No data available

Avg. Dist. to Rail [m]

Avg. Stride Freq. [Hz]

Avg. Stride Length [m]





rk 58

17.7

2.5

7.1

15.1

2.4

7.2

Racing Club

L200 0:12.34 [7] (0:12.34) 58.3 61.6

17.7

2.4

6.8

Page 6/16

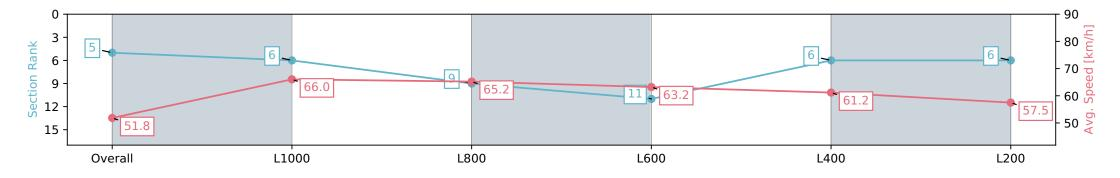
Horse/Jockey Name	HATEECH/Jason Holder		
Finish Rank	4	CIER AND	Race
Fastest Section Time (Section)	0:10.86 (L1000)	The second se	
Top Speed [km/h] (Section)	68.0 (L1000)	RACINGSA	
Data Otata	The factor of		Track

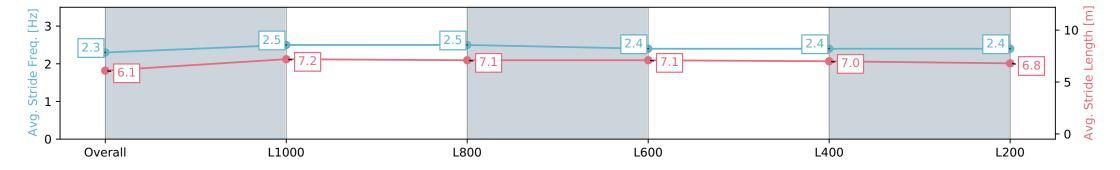
8.2

2.5

7.4

Horse/Jockey Name	DISCC	O TILMORN/Kayla Crowther		Thomas Farms RC	C Murray Bridge SA - Professional		
Finish Rank	5			•	ast Form Fillies & Mares Benchmark 58		
Fastest Section Time (Section)	0:10.97)3 (L1000)			Handicap - 1200m		
Top Speed [km/h] (Section)	67.8 (L1	_1000)	RACINGSA		01 May 2024 - 3:46PM	Murray Bridge Racing Club	
Race State	Finishe	ed		Track Rating: Good 4, We	Veather: Fine, Rail Position: +7m Entire, +4m 1200m Chute		
Section	Overall	L1000	L800	L600	L400	L200	
Section Times	1:12.43 [5] (0:13.90)	0:58.53 [6] (0:10.93)	0:47.60 [9] (0:11.40)	0:36.20 [11] (0:11.89)	0:24.31 [6] (0:11.79)	0:12.52 [6] (0:12.52)	
Average Speed [km/h]	51.8	66.0	65.2	63.2	61.2	57.5	
Top Speed [km/h]	65.2	67.3	67.8	65.6	63.0	60.1	
Avg. Dist. to Rail [m]	5.6	6.6	11.1	9.6	12.0	13.4	
Avg. Stride Freq. [Hz]	2.3	2.5	2.5	2.4	2.4	2.4	
Avg. Stride Length [m]	6.1	7.2	7.1	7.1	7.0	6.8	





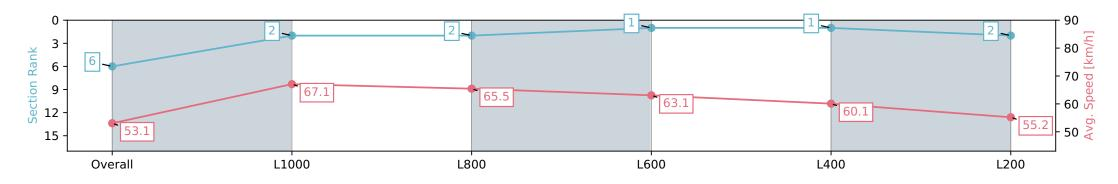
Report Created: Wed 01 May 2024 16:40:21 GMT+10 (Note: Timing is based on positional data)

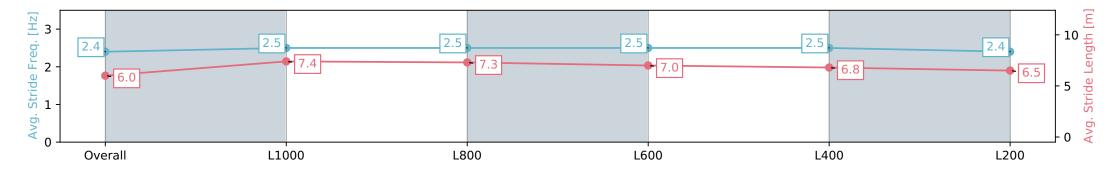
- [] Ranking at each section and finish
- -:--- No data available at this section
- NA No data available



Page 7/16

Horse/Jockey Name INTACTO/Jade Doyle			Thomas Farms RC	Murray Bridge SA - Professional			
Finish Rank	6		A CONTRACTOR OF THE OWNER OWNER OF THE OWNER OWNE OWNER OWNE OWNER OWNE	Race 7: Sportsbet Fast Form Fillies & Mares Benchmark 5 Handicap - 1200m		×	
Fastest Section Time (Section)	0:10.75	(L1000)	The second se				
Top Speed [km/h] (Section)	67.6 (O	verall)	RACINGSA		1 May 2024 - 3:46PM	Murray Bridge Racing Club	
Race State	Finishe	ed		Track Rating: Good 4, W			
Section	Overall	L1000	L800	L600	L400	L200	
Section Times	1:12.48 [6] (0:13.56)	0:58.91 [2] (0:10.75)	0:48.16 [2] (0:11.28)	0:36.88 [1] (0:11.87)	0:25.01 [1] (0:11.98)	0:13.03 [2] (0:13.03)	
Average Speed [km/h]	53.1	67.1	65.5	63.1	60.1	55.2	
Top Speed [km/h]	66.6	67.6	67.4	64.9	62.7	57.6	
Avg. Dist. to Rail [m]	6.9	5.0	8.5	9.0	12.7	13.6	
Avg. Stride Freq. [Hz]	2.4	2.5	2.5	2.5	2.5	2.4	
Avg. Stride Length [m]	6.0	7.4	7.3	7.0	6.8	6.5	





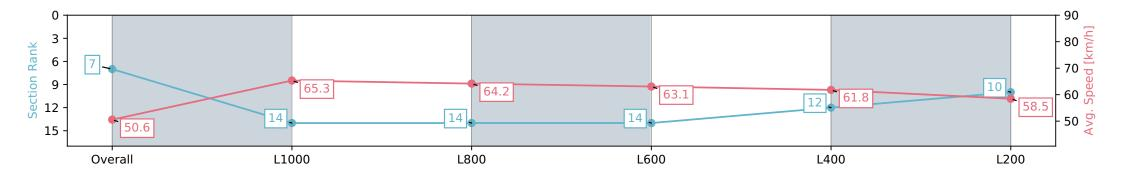
Report Created: Wed 01 May 2024 16:40:24 GMT+10 (Note: Timing is based on positional data)

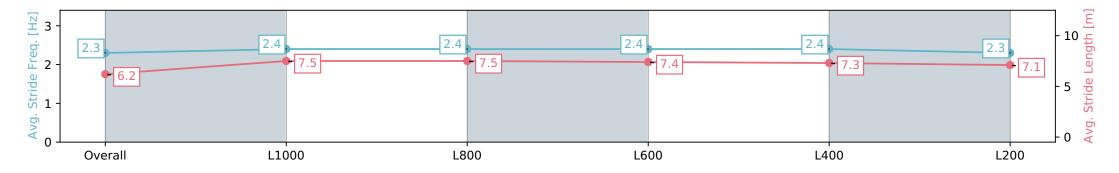
- [] Ranking at each section and finish
- -:--- No data available at this section
- NA No data available



Page 8/16

Horse/Jockey Name	SHEZ	BETTY/Ivy Lam		Thomas Farms RC	Murray Bridge SA - Professional	
Finish Rank	7				st Form Fillies & Mares Benchmark 58	
Fastest Section Time (Section)	0:11.0	5 (L1000)	The second se		Handicap - 1200m	
Top Speed [km/h] (Section)	65.9 (C	Overall)	RACINGSA		01 May 2024 - 3:46PM	
Race State	Finish	Finished		Track Rating: Good 4, W	eather: Fine, Rail Position: +7m Entire, +4m 1200m Chute	Murray Bridge Racing Club
Section	Overall	L1000	L800	L600	L400	L200
Section Times	1:12.59 [7] (0:14.24)	0:58.35 [14] (0:11.05)	0:47.30 [14] (0:11.51)	0:35.79 [14] (0:11.83)	0:23.96 [12] (0:11.65)	0:12.31 [10] (0:12.31)
Average Speed [km/h]	50.6	65.3	64.2	63.1	61.8	58.5
Top Speed [km/h]	65.4	65.9	65.5	63.9	64.0	59.2
Avg. Dist. to Rail [m]	11.5	7.2	8.4	8.2	10.5	10.2
Avg. Stride Freq. [Hz]	2.3	2.4	2.4	2.4	2.4	2.3
Avg. Stride Length [m]	6.2	7.5	7.5	7.4	7.3	7.1





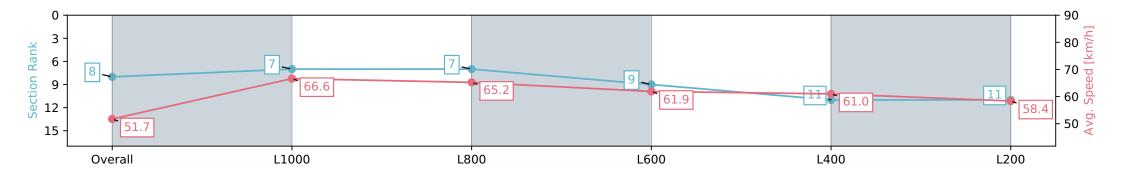
Report Created: Wed 01 May 2024 16:40:26 GMT+10 (Note: Timing is based on positional data)

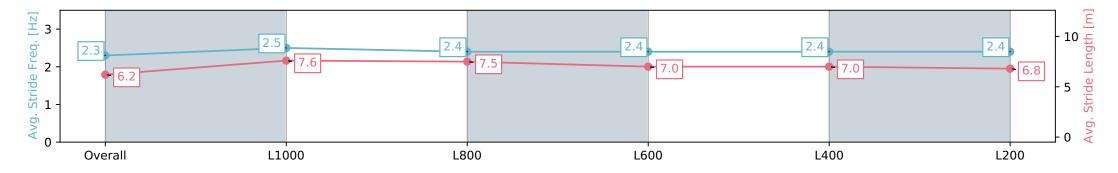
- [] Ranking at each section and finish
- -:--- No data available at this section
- NA No data available



Page 9/16

Horse/Jockey Name	S	HE SPARKLES/Tala Hutchinson			Thomas Farms R	C Murray Bridge SA - Professional		
Finish Rank	8			A A A A A A A A A A A A A A A A A A A	Race 7: Sportsbet F	ast Form Fillies & Mares Benchmark 58	<u> </u>	
Fastest Section Time (Section)	0	:10.82 (L1000)		The		Handicap - 1200m		
Top Speed [km/h] (Section)		7.2 (Overall)		RACINGSA		01 May 2024 - 3:46PM	Murray Bridge Racing Club	
Race State		Finished			Track Rating: Good 4,	Weather: Fine, Rail Position: +7m Entire, +4m 1200m Chute		
Section	Overall	L1000	L800		L600	L400	L200	
Section Times	1:12.70 [8] (0:13.93)	0:58.77 [7] (0:10.82)	0:47.95 (0:11.45		0:36.50 [9] (0:12.35)	0:24.15 [11] (0:11.81)	0:12.34 [11] (0:12.34)	
Average Speed [km/h]	51.7	66.6	65.2		61.9	61.0	58.4	
Top Speed [km/h]	66.4	67.2	66.8		63.3	62.3	60.1	
Avg. Dist. to Rail [m]	12.2	8.0	12.0		13.6	19.8	19.4	
Avg. Stride Freq. [Hz]	2.3	2.5	2.4		2.4	2.4	2.4	
Avg. Stride Length [m]	6.2	7.6	7.5		7.0	7.0	6.8	





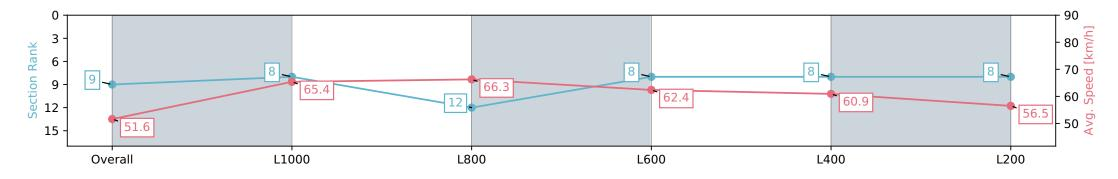
Report Created: Wed 01 May 2024 16:40:29 GMT+10 (Note: Timing is based on positional data)

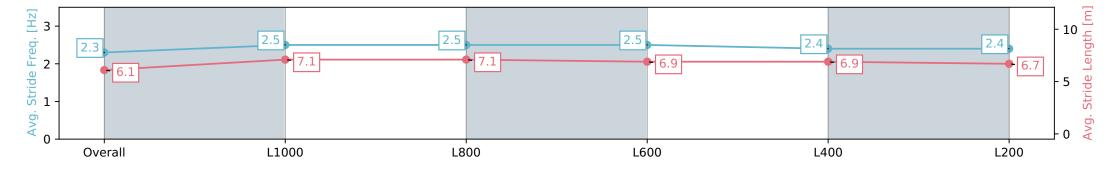
- [] Ranking at each section and finish
- -:--- No data available at this section
- NA No data available



Page 10/16

Horse/Jockey Name	CRY C	RY BABY/Jessica Eaton		Thomas Farms RC	Murray Bridge SA - Professional		
Finish Rank	9				st Form Fillies & Mares Benchmark 58		
Fastest Section Time (Section)	0:11.03	3 (L1000)	The second se		Handicap - 1200m 1 May 2024 - 3:46PM		
Top Speed [km/h] (Section) 68.8 (L1000)		1000)	RACINGSA		Murray Bridge Racing Club		
Race State	Finishe	ed		Track Rating: Good 4, Weather: Fine, Rail Position: +7m Enti 1200m Chute			
Section	Overall	L1000	L800	L600	L400	L200	
Section Times	1:12.96 [9] (0:13.94)	0:59.02 [8] (0:11.03)	0:47.99 [12] (0:11.22)	0:36.77 [8] (0:12.19)	0:24.58 [8] (0:11.82)	0:12.76 [8] (0:12.76)	
Average Speed [km/h]	51.6	65.4	66.3	62.4	60.9	56.5	
Top Speed [km/h]	65.7	66.4	68.8	62.9	63.4	59.4	
Avg. Dist. to Rail [m]	9.0	6.1	10.3	12.6	19.5	18.2	
Avg. Stride Freq. [Hz]	2.3	2.5	2.5	2.5	2.4	2.4	
Avg. Stride Length [m]	6.1	7.1	7.1	6.9	6.9	6.7	





Report Created: Wed 01 May 2024 16:40:31 GMT+10 (Note: Timing is based on positional data)

- [] Ranking at each section and finish
- -:--- No data available at this section
- NA No data available



Page 11/16

Horse/Jockey Name	TRUE GEM/Jacob Opperman	
Finish Rank	10	
Fastest Section Time (Section)	0:10.59 (L1000)	The second
Top Speed [km/h] (Section)	68.7 (Overall)	RACINGSA
Race State	Finished	

Thomas Farms RC Murray Bridge SA - Professional

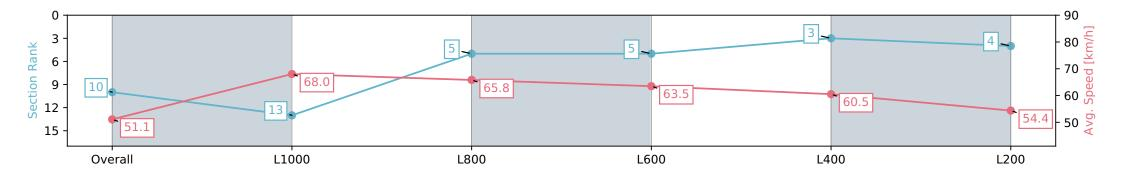
Race 7: Sportsbet Fast Form Fillies & Mares Benchmark 58 Handicap - 1200m

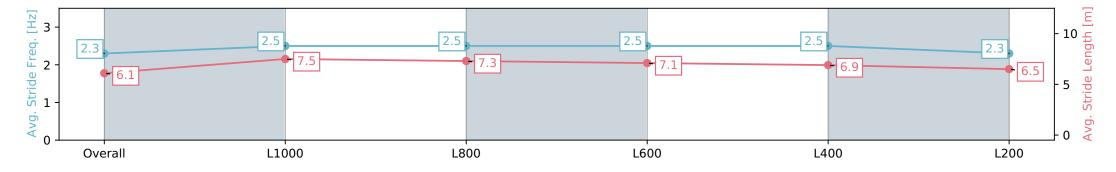
01 May 2024 - 3:46PM

Track Rating: Good 4, Weather: Fine, Rail Position: +7m Entire, +4m 1200m Chute



Section	Overall	L1000	L800	L600	L400	L200
Section Times	1:12.99 [10] (0:14.11)	0:58.88 [13] (0:10.59)	0:48.29 [5] (0:11.26)	0:37.03 [5] (0:11.87)	0:25.16 [3] (0:11.90)	0:13.26 [4] (0:13.26)
Average Speed [km/h]	51.1	68.0	65.8	63.5	60.5	54.4
Top Speed [km/h]	67.8	68.7	68.2	65.0	62.6	57.0
Avg. Dist. to Rail [m]	9.9	4.6	8.8	10.6	12.2	12.3
Avg. Stride Freq. [Hz]	2.3	2.5	2.5	2.5	2.5	2.3
Avg. Stride Length [m]	6.1	7.5	7.3	7.1	6.9	6.5





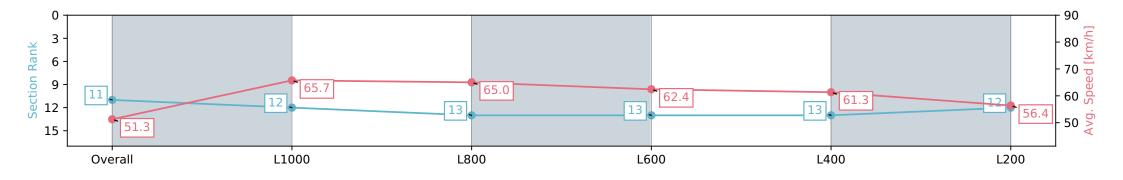
Report Created: Wed 01 May 2024 16:40:35 GMT+10 (Note: Timing is based on positional data)

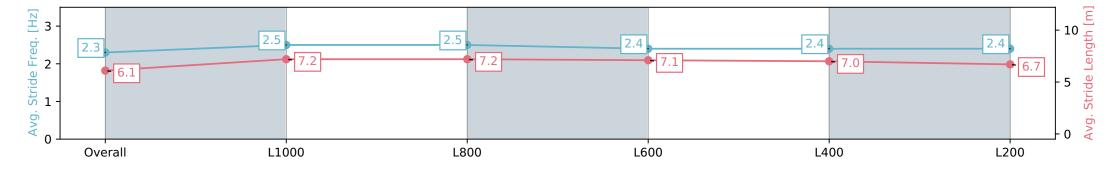
- [] Ranking at each section and finish
- -:--- No data available at this section
- NA No data available



Page 12/16

Horse/Jockey Name	TOI ET	MOI/Caitlyn Munro		Thomas Farms RC	C Murray Bridge SA - Professional	
Finish Rank	11				st Form Fillies & Mares Benchmark 58	
Fastest Section Time (Section)	0:10.98	3 (L1000)			Handicap - 1200m	
Top Speed [km/h] (Section)	67.0 (L	1000)	RACINGSA		01 May 2024 - 3:46PM	Murray Bridge Racing Club
Race State	Finish	ed		Track Rating: Good 4, W	/eather: Fine, Rail Position: +7m Entire, +4m 1200m Chute	
Section	Overall	L1000	L800	L600	L400	L200
Section Times	1:13.26 [11] (0:14.05)	0:59.21 [12] (0:10.98)	0:48.23 [13] (0:11.52)	0:36.71 [13] (0:12.19)	0:24.52 [13] (0:11.75)	0:12.77 [12] (0:12.77)
Average Speed [km/h]	51.3	65.7	65.0	62.4	61.3	56.4
Top Speed [km/h]	64.6	66.9	67.0	64.1	62.5	59.0
Avg. Dist. to Rail [m]	13.9	9.3	12.9	12.8	19.8	20.1
Avg. Stride Freq. [Hz]	2.3	2.5	2.5	2.4	2.4	2.4
Avg. Stride Length [m]	6.1	7.2	7.2	7.1	7.0	6.7





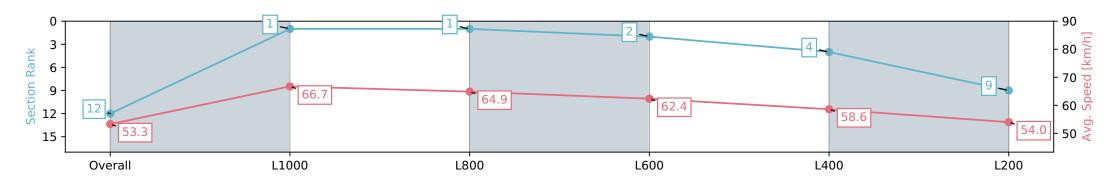
Report Created: Wed 01 May 2024 16:40:38 GMT+10 (Note: Timing is based on positional data)

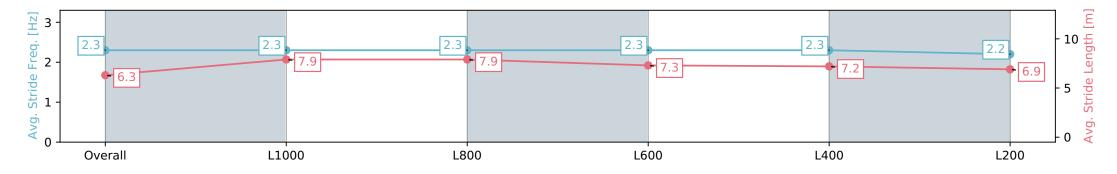
- [] Ranking at each section and finish
- -:--- No data available at this section
- NA No data available



Page 13/16

Horse/Jockey Name	ey Name SELLIX/Alana Livesey			Thomas Farms R	C Murray Bridge SA - Professional	
Finish Rank	12			Race 7: Sportsbet Fast Form Fillies & Mares Benchmark		
Fastest Section Time (Section)	0:10.81	(L1000)		Handicap - 1200m		
Top Speed [km/h] (Section)	67.3 (Ov	verall)	RACINGSA		01 May 2024 - 3:46PM	Murray Bridge Racing Club
Race State	Finishe	d		Track Rating: Good 4, Weather: Fine, Rail Position: +7m Entire, +4m 1200m Chute		
Section	Overall	L1000	L800	L600	L400	L200
Section Times	1:13.54 [12] (0:13.51)	1:00.03 [1] (0:10.81)	0:49.22 [1] (0:11.48)	0:37.74 [2] (0:12.13)	0:25.61 [4] (0:12.28)	0:13.32 [9] (0:13.32)
Average Speed [km/h]	53.3	66.7	64.9	62.4	58.6	54.0
Top Speed [km/h]	67.3	67.3	66.8	63.8	61.7	55.7
Avg. Dist. to Rail [m]	8.5	7.3	10.9	11.2	13.8	13.0
Avg. Stride Freq. [Hz]	2.3	2.3	2.3	2.3	2.3	2.2
Avg. Stride Length [m]	6.3	7.9	7.9	7.3	7.2	6.9





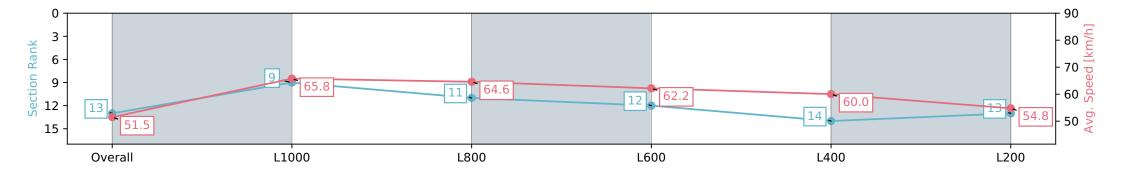
Report Created: Wed 01 May 2024 16:40:41 GMT+10 (Note: Timing is based on positional data)

- [] Ranking at each section and finish
- -:--- No data available at this section
- NA No data available



Page 14/16

Horse/Jockey Name	LUNAS	SHA/Rochelle Milnes		Thomas Farms R	C Murray Bridge SA - Professional	
Finish Rank	13			•	ast Form Fillies & Mares Benchmark 58	<u>~</u>
Fastest Section Time (Section)	0:10.98	3 (L1000)	The second se		Handicap - 1200m	
Top Speed [km/h] (Section)	66.5 (C)verall)	RACINGSA		01 May 2024 - 3:46PM	Murray E Racing C
Race State	Finish	ed		Track Rating: Good 4, V	<i>N</i> eather: Fine, Rail Position: +7m Entire, +4m 1200m Chute	0
Section	Overall	L1000	L800	L600	L400	L200
Section Times	1:13.96 [13] (0:13.98)	0:59.98 [9] (0:10.98)	0:49.00 [11] (0:11.59)	0:37.41 [12] (0:12.28)	0:25.12 [14] (0:11.98)	0:13.14 [13] (0:13.14)
Average Speed [km/h]	51.5	65.8	64.6	62.2	60.0	54.8
Top Speed [km/h]	66.5	66.5	66.0	62.6	63.0	58.1
Avg. Dist. to Rail [m]	16.3	10.6	13.3	13.5	20.3	19.9

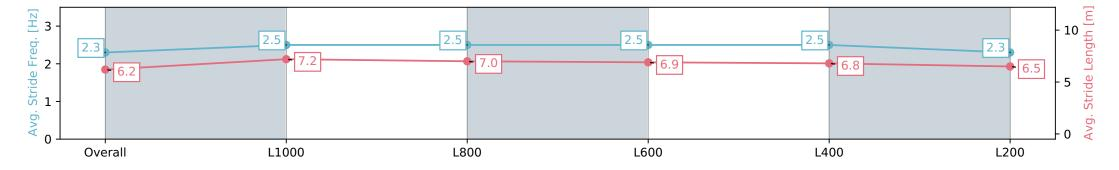


2.5

7.0

2.5

6.9



Report Created: Wed 01 May 2024 16:40:43 GMT+10 (Note: Timing is based on positional data)

2.3

6.2

- Ranking at each section and finish []
- No data available at this section -0----

Avg. Stride Freq. [Hz]

Avg. Stride Length [m]

No data available NA





2.5

6.8

Aurray Bi Racing Club

2.3

6.5

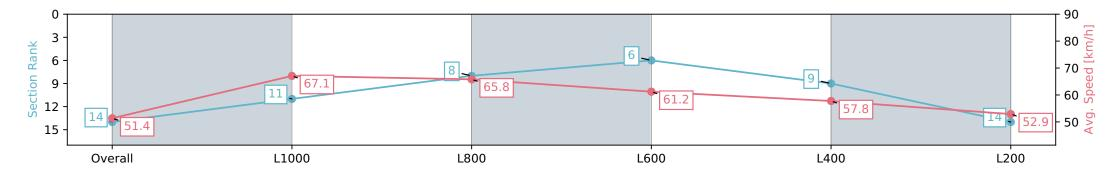
Page 15/16

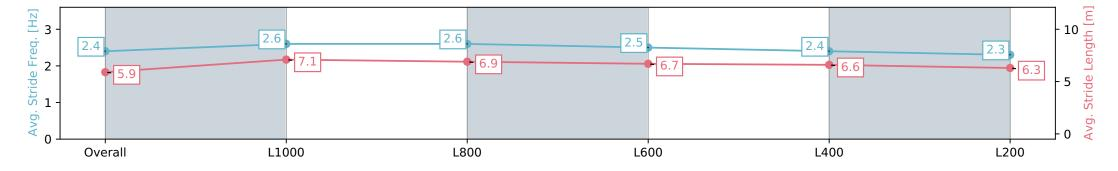
Horse/Jockey Name	LUNASHA/Rochelle Millnes		
Finish Rank	13	CIER AND	Race 7
Fastest Section Time (Section)	0:10.98 (L1000)	The second se	
Top Speed [km/h] (Section)	66.5 (Overall)	RACINGSA	
Pace State	Finished		Track R

2.5

7.2

Horse/Jockey Name	BRAZE	BRAZEN EAGLE/Jeffrey Maund		Thomas Farms RC	C Murray Bridge SA - Professional		
Finish Rank	14	-		Race 7: Sportsbet Fast Form Fillies & Mares Benchmark 58			
Fastest Section Time (Section)	0:10.75	6 (L1000)	The second se		Handicap - 1200m		
Top Speed [km/h] (Section)	68.4 (L1	1000)	RACINGSA		01 May 2024 - 3:46PM	Murray Bridge Racing Club	
Race State	Finishe	d		Track Rating: Good 4, Weather: Fine, Rail Position: +7m Entire, +4m 1200m Chute		U U	
Section	Overall	L1000	L800	L600	L400	L200	
Section Times	1:14.57 [14] (0:14.02)	1:00.55 [11] (0:10.75)	0:49.80 [8] (0:11.33)	0:38.47 [6] (0:12.38)	0:26.09 [9] (0:12.48)	0:13.61 [14] (0:13.61)	
Average Speed [km/h]	51.4	67.1	65.8	61.2	57.8	52.9	
Top Speed [km/h]	66.7	68.0	68.4	62.9	60.3	55.4	
Avg. Dist. to Rail [m]	10.3	7.2	11.2	12.0	17.6	16.6	
Avg. Stride Freq. [Hz]	2.4	2.6	2.6	2.5	2.4	2.3	
Avg. Stride Length [m]	5.9	7.1	6.9	6.7	6.6	6.3	





Report Created: Wed 01 May 2024 16:40:46 GMT+10 (Note: Timing is based on positional data)

- Ranking at each section and finish []
- No data available at this section -:--.--
- No data available NA



Page 16/16

Horse/Jockey Name	BRAZEN EAGLE/Jeffrey Maund	
Finish Rank	14	
Fastest Section Time (Section)	0:10.75 (L1000)	
Top Speed [km/h] (Section)	68.4 (L1000)	R