

## Thomas Farms RC Murray Bridge SA Race 3: Carlton Draught Maiden Plate - 900m

03 April 2024 - 2:52PM

## Track Rating: Good 4, Weather: Fine, Rail Position: +3m



Section Field Tim	es						Overall 0:53.28 (0:08.25)	L800 0:45.04 (0:11.04)	L600 0:33.99 (0:11.19)	L400 0:22.81 (0:11.19)	L200 0:11.61 (0:11.61)		
Position	#	Horse/Jockey	Barrier	Top Speed [km/h]	Fastest Section	First 400m						Margin	Distance Travelled From Winner [m]
1	3	VOLCANIC EXPRESS	3	67.2	0:08.56	0:25.27	0:53.29	0:44.73 [10]	0:33.62 [6]	0:22.53 [5]	0:11.39 [6]	0:53.29	
		Kayla Crowther		400-200	800-600		(0:08.56)	(0:11.11)	(0:11.09)	(0:11.14)	(0:11.39)		
2	4	LORD VALEN	4	68.1	0:08.64	0:25.37	0:53.43	0:44.79 [12]	0:33.50 [11]	0:22.39 [10]	0:11.56 [5]	0.14L	+0
		Jacob Opperman		200-0	800-600		(0:08.64)	(0:11.28)	(0:11.11)	(0:10.83)	(0:11.56)		
3	6	SIOUX WARRIOR	6	67.2	0:08.36	0:25.13	0:53.45	0:45.09 [5]	0:33.93 [5]	0:22.76 [4]	0:11.78 [1]	0.02L	+5
		Alice Lindsay		400-200	800-600		(0:08.36)	(0:11.16)	(0:11.17)	(0:10.98)	(0:11.78)		
4	7	TRELAZE	7	66.8	0:08.25	0:25.03	0:53.59	0:45.34 [2]	0:34.19 [3]	0:22.90 [3]	0:11.87 [2]	0.14L	-2
		Samuel Payne		200-0	800-600		(0:08.25)	(0:11.15)	(0:11.28)	(0:11.03)	(0:11.87)		
5	10	INTACTO	10	68.6	0:08.30	0:24.88	0:53.66	0:45.36 [3]	0:34.37 [1]	0:23.18 [1]	0:11.93 [3]	0.07L	-2
		Jade Doyle		600-400	800-600		(0:08.30)	(0:10.99)	(0:11.19)	(0:11.25)	(0:11.93)		
6	8	COVERT WITNESS	8	67.4	0:08.88	0:25.67	0:53.70	0:44.82 [13]	0:33.50 [13]	0:22.42 [12]	0:11.51 [10]	0.04L	+2
		Dom Tourneur		200-0	800-600		(0:08.88)	(0:11.32)	(0:11.08)	(0:10.91)	(0:11.51)		
7	11	RIKKI RIKKARDO	11	68.4	0:08.48	0:25.28	0:53.72	0:45.24 [8]	0:33.98 [9]	0:22.82 [8]	0:11.77 [7]	0.02L	+8
		Zoe Lloyd		400-200	800-600		(0:08.48)	(0:11.26)	(0:11.16)	(0:11.05)	(0:11.77)		
8	2	HISWAY	2	67.0	0:08.42	0:25.31	0:53.82	0:45.40 [6]	0:34.14 [7]	0:22.97 [6]	0:11.84 [8]	0.1L	+3
		Todd Pannell		400-200	800-600		(0:08.42)	(0:11.26)	(0:11.17)	(0:11.13)	(0:11.84)		
9	14	PRANCE 'N' BOW	14	65.9	0:08.25	0:25.18	0:53.92	0:45.67 [1]	0:34.43 [4]	0:23.04 [7]	0:11.82 [9]	0.1L	-1
		Caitlin Tootell		600-400	800-600		(0:08.25)	(0:11.24)	(0:11.39)	(0:11.22)	(0:11.82)		
10	9	OUR GLAMOUR GIRL	9	66.3	0:08.55	0:25.28	0:54.10	0:45.55 [9]	0:34.38 [8]	0:23.09 [9]	0:11.77 [11]	0.18L	-4
		Caitlyn Munro		600-400	800-600		(0:08.55)	(0:11.17)	(0:11.28)	(0:11.32)	(0:11.77)		

Scratched: Big Ol' Rig (#1), Bulleyes (#16), Dark'n'stormy (#17) Did Not Finish: Strasbeau (#13)

Report Created: Wed 03 April 2024 15:41:38 GMT+11 (Note: Timing is based on positional data)

Position in running at each section and finish #

-:--- No data available at this section

NA No data available

[]

Background shading for fastest section

Saddle cloth number

data processed by

Page 1/15



## Thomas Farms RC Murray Bridge SA

Race 3: Carlton Draught Maiden Plate - 900m

03 April 2024 - 2:52PM

## Track Rating: Good 4, Weather: Fine, Rail Position: +3m



Section Field Tim	es						Overall 0:53.28 (0:08.25)	L800 0:45.04 (0:11.04)	L600 0:33.99 (0:11.19)	L400 0:22.81 (0:11.19)	L200 0:11.61 (0:11.61)		
Position	#	Horse/Jockey	Barrier	Top Speed [km/h]	Fastest Section	First 400m						Margi	Distance Travelled From Winner [m]
11	12	SNOW ANGELS	12	67.8	0:08.32	0:24.97	0:54.41	0:46.09 [4]	0:35.10 [2]	0:23.90 [2]	0:12.60 [4]	0.31L	+3
		Tala Hutchinson		600-400	800-600		(0:08.32)	(0:10.99)	(0:11.20)	(0:11.30)	(0:12.60)		
12	15	CHERRY STEM	15	66.8	0:08.59	0:25.66	0:54.75	0:46.16 [11]	0:34.68 [12]	0:23.52 [11]	0:12.09 [12]	0.34L	+1
		Sophie Logan		400-200	800-600		(0:08.59)	(0:11.48)	(0:11.16)	(0:11.43)	(0:12.09)		
13	5	MONTCELOT	5	66.2	0:08.44	0:25.65	0:55.03	0:46.59 [7]	0:35.12 [10]	0:23.65 [13]	0:12.28 [13]	0.28L	+3
		Teagan Voorham		600-400	800-600		(0:08.44)	(0:11.47)	(0:11.47)	(0:11.37)	(0:12.28)		

Scratched: Big Ol' Rig (#1), Bulleyes (#16), Dark'n'stormy (#17) Did Not Finish: Strasbeau (#13)

Report Created: Wed 03 April 2024 15:41:38 GMT+11 (Note: Timing is based on positional data)

#

[] Position in running at each section and finish

-:--- No data available at this section

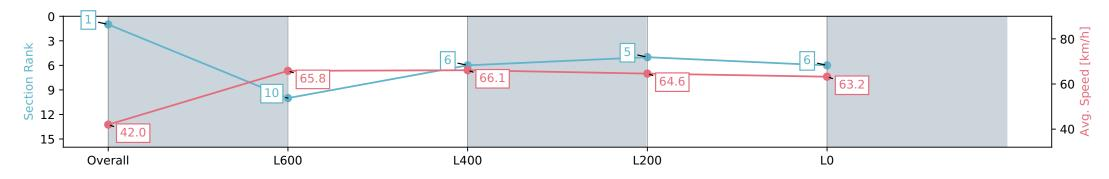


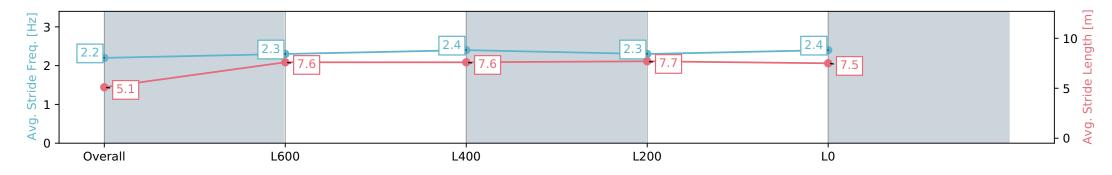
Background shading for fastest section

Saddle cloth number



Horse/Jockey Name	lorse/Jockey Name VOLCANIC EXPRESS			Thomas Farms RC Murray Bridge SA - Professional				
Finish Rank Fastest Section Time (Section)	1 0:08.56 (Ov	erall)		Race 3: Carlton Draught Maiden Plate - 900m	×			
Top Speed [km/h] (Section) Race State	67.2 (L600) Finished		CACINGSA 03 April 2024 - 2:52PM RACINGSA Track Rating: Good 4, Weather: Fine, Rail Position		Murray Bridge Racing Club : <b>+3m</b>			
Section	Overall	L800	L600	L400	L200			
Section Times	0:53.29 [1] (0:08.56)	0:44.73 [10] (0:11.11)	0:33.62 [6] (0:11.09)	0:22.53 [5] (0:11.14)	0:11.39 [6] (0:11.39)			
Average Speed [km/h]	42.0	65.8	66.1	64.6	63.2			
Top Speed [km/h]	64.6	67.0	67.2	66.4	64.5			
Avg. Dist. to Rail [m]	0.9	4.3	4.2	5.9	6.1			
Avg. Stride Freq. [Hz]	2.2	2.3	2.4	2.3	2.4			
Avg. Stride Length [m]	5.1	7.6	7.6	7.7	7.5			





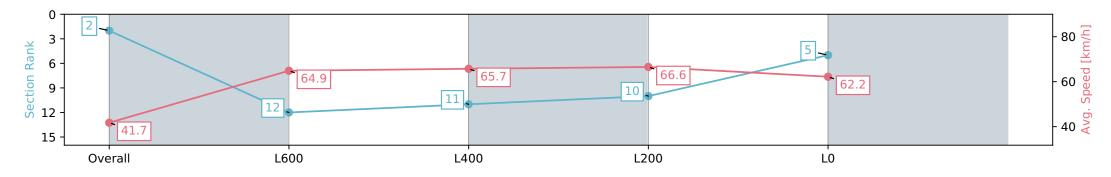
Report Created: Wed 03 April 2024 15:41:41 GMT+11 (Note: Timing is based on positional data)

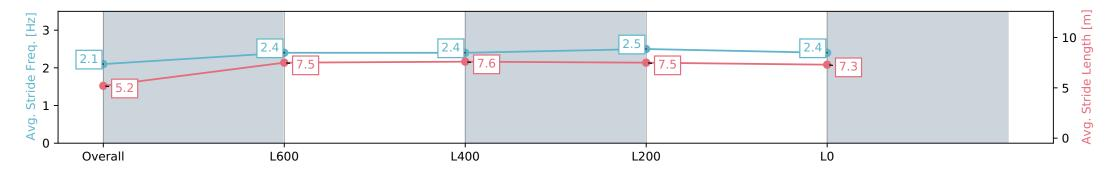
[] Ranking at each section and finish

-:--- No data available at this section



Horse/Jockey Name	orse/Jockey Name LORD VALEN			Thomas Farms RC Murray Bridge SA - Professional				
Finish Rank Fastest Section Time (Section)	2 0:08.64 (Ove	erall)		Race 3: Carlton Draught Maiden Plate - 900m	Murray Bridge Racing Club			
Top Speed [km/h] (Section) Race State	68.1 (L400) Finished	, ,	RACINGSA	03 April 2024 - 2:52PM Track Rating: Good 4, Weather: Fine, Rail Position: +3m				
Section	Overall	L800	L600	L400	L200			
Section Times	0:53.43 [2] (0:08.64)	0:44.79 [12] (0:11.28)	0:33.50 [11] (0:11.11)	0:22.39 [10] (0:10.83)	0:11.56 [5] (0:11.56)			
Average Speed [km/h]	41.7	64.9	65.7	66.6	62.2			
Top Speed [km/h]	60.8	66.2	67.9	68.1	64.1			
Avg. Dist. to Rail [m]	2.0	4.8	4.0	6.0	4.5			
Avg. Stride Freq. [Hz]	2.1	2.4	2.4	2.5	2.4			
Avg. Stride Length [m]	5.2	7.5	7.6	7.5	7.3			





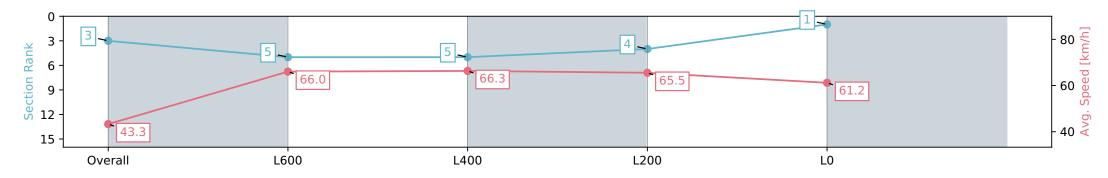
Report Created: Wed 03 April 2024 15:41:44 GMT+11 (Note: Timing is based on positional data)

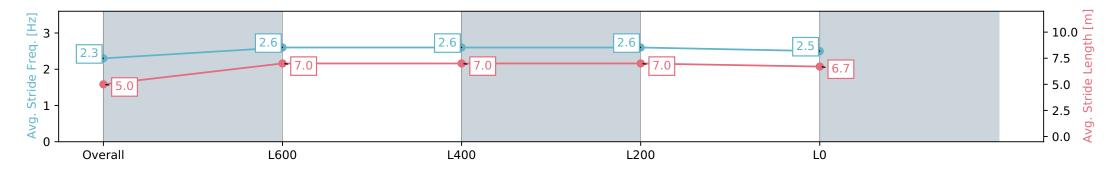
[] Ranking at each section and finish

-:--- No data available at this section



lorse/Jockey Name SIOUX WARRIOR			Thomas Farms RC Murray Bridge SA - Professional				
Finish Rank	Finish Rank3Fastest Section Time (Section)0:08.36 (Overall)			Race 3: Carlton Draught Maiden Plate - 900m			
Top Speed [km/h] (Section) Race State	67.2 (L600) Finished	eralı)	RACINGSA	03 April 2024 - 2:52PM Track Rating: Good 4, Weather: Fine, Rail Position: +3m	Murray Bridge Racing Club		
Section	Overall	L800	L600	L400	L200		
Section Times	0:53.45 [3] (0:08.36)	0:45.09 [5] (0:11.16)	0:33.93 [5] (0:11.17)	0:22.76 [4] (0:10.98)	0:11.78 [1] (0:11.78)		
Average Speed [km/h]	43.3	66.0	66.3	65.5	61.2		
Top Speed [km/h]	61.9	67.2	67.2	67.1	62.8		
Avg. Dist. to Rail [m]	9.3	8.5	6.9	7.4	4.8		
Avg. Stride Freq. [Hz]	2.3	2.6	2.6	2.6	2.5		
Avg. Stride Length [m]	5.0	7.0	7.0	7.0	6.7		





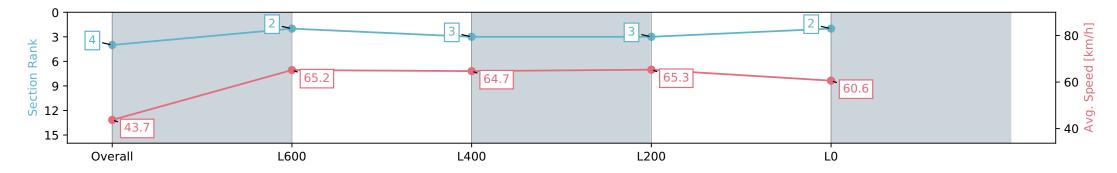
Report Created: Wed 03 April 2024 15:41:46 GMT+11 (Note: Timing is based on positional data)

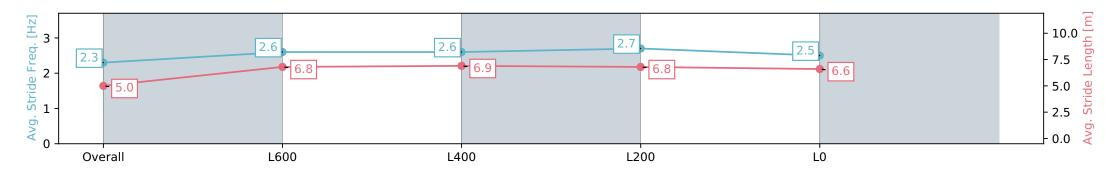
[] Ranking at each section and finish

-:--- No data available at this section



orse/Jockey Name TRELAZE				Thomas Farms RC Murray Bridge SA - Professional				
Finish Rank	4			Race 3: Carlton Draught Maiden Plate - 900m				
Fastest Section Time (Section)	Fastest Section Time (Section)0:08.25 (Overall)		m	03 April 2024 - 2:52PM				
Top Speed [km/h] (Section)	66.8 (L400)		RACINGSA	·	Murray Bridge Racing Club			
Race State	Finished			Track Rating: Good 4, Weather: Fine, Rail Position: +3m				
Section	Overall	L800	L600	L400	L200			
Section Times	0:53.59 [4] (0:08.25)	0:45.34 [2] (0:11.15)	0:34.19 [3] (0:11.28)	0:22.90 [3] (0:11.03)	0:11.87 [2] (0:11.87)			
Average Speed [km/h]	43.7	65.2	64.7	65.3	60.6			
Top Speed [km/h]	63.7	66.0	66.3	66.8	62.8			
Avg. Dist. to Rail [m]	1.1	2.7	3.6	4.1	3.2			
Avg. Stride Freq. [Hz]	2.3	2.6	2.6	2.7	2.5			
Avg. Stride Length [m]	5.0	6.8	6.9	6.8	6.6			





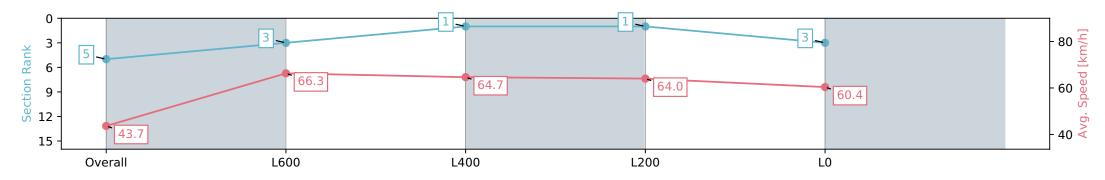
Report Created: Wed 03 April 2024 15:41:48 GMT+11 (Note: Timing is based on positional data)

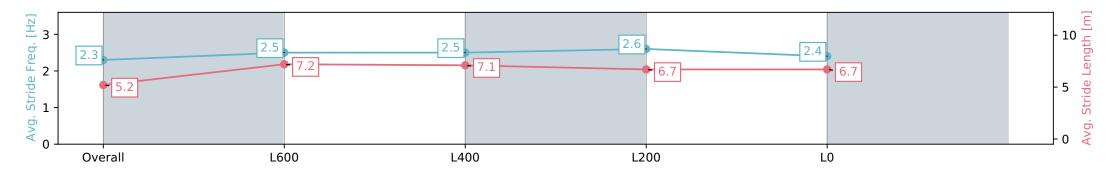
[] Ranking at each section and finish

-:--- No data available at this section



Horse/Jockey Name	orse/Jockey Name INTACTO			Thomas Farms RC Murray Bridge SA - Professional				
Finish Rank	Finish Rank 5   Fastest Section Time (Section) 0:08.30 (Overall)			Race 3: Carlton Draught Maiden Plate - 900m	-			
Top Speed [km/h] (Section) Race State	68.6 (L800) Finished	eran)	RACINGSA	03 April 2024 - 2:52PM Track Rating: Good 4, Weather: Fine, Rail Position: +3m	Murray Bridge Racing Club			
Section	Overall	L800	L600	L400	L200			
Section Times	0:53.66 [5] (0:08.30)	0:45.36 [3] (0:10.99)	0:34.37 [1] (0:11.19)	0:23.18 [1] (0:11.25)	0:11.93 [3] (0:11.93)			
Average Speed [km/h]	43.7	66.3	64.7	64.0	60.4			
Top Speed [km/h]	63.4	68.6	65.6	65.9	63.6			
Avg. Dist. to Rail [m]	5.4	5.1	1.3	4.2	5.6			
Avg. Stride Freq. [Hz]	2.3	2.5	2.5	2.6	2.4			
Avg. Stride Length [m]	5.2	7.2	7.1	6.7	6.7			





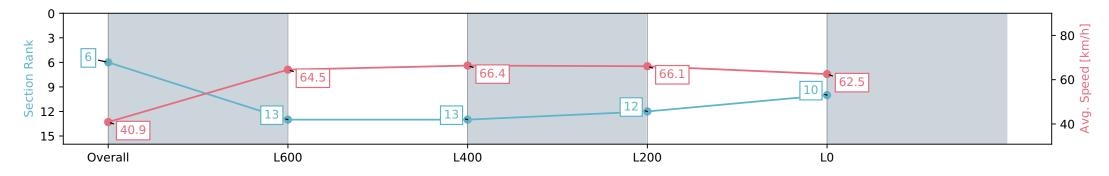
Report Created: Wed 03 April 2024 15:41:50 GMT+11 (Note: Timing is based on positional data)

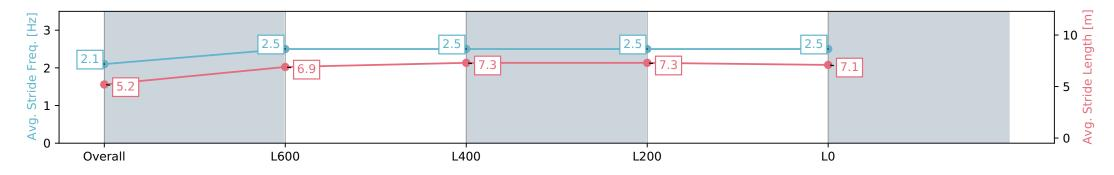
[] Ranking at each section and finish

-:--- No data available at this section



orse/Jockey Name COVERT WITNESS			Thomas Farms RC Murray Bridge SA - Professional				
Finish Rank				Race 3: Carlton Draught Maiden Plate - 900m	-		
Fastest Section Time (Section)	0:08.88 (Ov	•	RACINGSA	03 April 2024 - 2:52PM	Murrau Bridge		
Top Speed [km/h] (Section)	67.4 (L400)			Track Rating: Good 4, Weather: Fine, Rail Position: +3m	<b>Murray Bridge</b> Racing Club		
Race State	Finished			-			
Section	Overall	L800	L600	L400	L200		
Section Times	0:53.70 [6] (0:08.88)	0:44.82 [13] (0:11.32)	0:33.50 [13] (0:11.08)	0:22.42 [12] (0:10.91)	0:11.51 [10] (0:11.51)		
Average Speed [km/h]	40.9	64.5	66.4	66.1	62.5		
Top Speed [km/h]	58.7	66.7	67.4	67.4	64.2		
Avg. Dist. to Rail [m]	6.9	5.2	5.6	11.9	13.0		
Avg. Stride Freq. [Hz]	2.1	2.5	2.5	2.5	2.5		
Avg. Stride Length [m]	5.2	6.9	7.3	7.3	7.1		





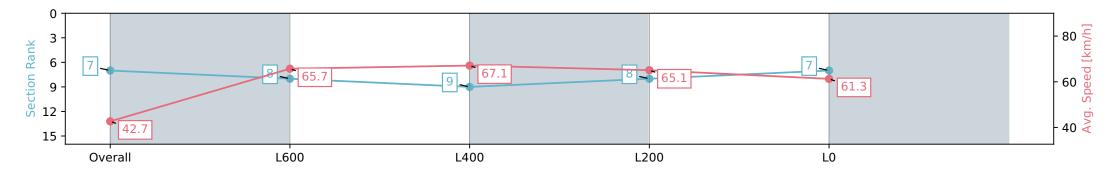
Report Created: Wed 03 April 2024 15:41:53 GMT+11 (Note: Timing is based on positional data)

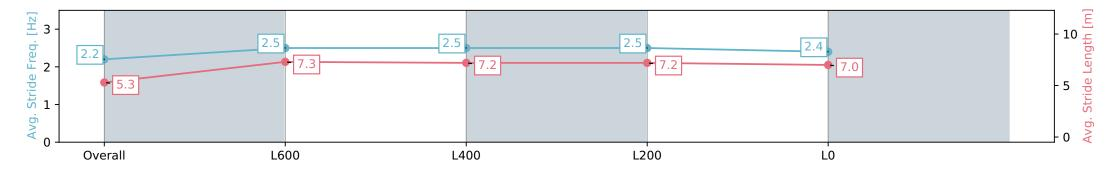
[] Ranking at each section and finish

-:--- No data available at this section



lorse/Jockey Name RIKKI RIKKARDO				Thomas Farms RC Murray Bridge SA - Professional				
Finish Rank			Section 1	Race 3: Carlton Draught Maiden Plate - 900m				
Fastest Section Time (Section)	0:08.48 (Ov	erall)	RACINGSA	03 April 2024 - 2:52PM	Murrau Bridge			
Top Speed [km/h] (Section)	68.4 (L600)			Track Rating: Good 4, Weather: Fine, Rail Position: +3m	Murray Bridge Racing Club			
Race State	Finished							
Section	Overall	L800	L600	L400	L200			
Section Times	0:53.72 [7] (0:08.48)	0:45.24 [8] (0:11.26)	0:33.98 [9] (0:11.16)	0:22.82 [8] (0:11.05)	0:11.77 [7] (0:11.77)			
Average Speed [km/h]	42.7	65.7	67.1	65.1	61.3			
Top Speed [km/h]	61.1	68.1	68.4	66.8	62.6			
Avg. Dist. to Rail [m]	11.0	10.0	9.4	12.2	11.2			
Avg. Stride Freq. [Hz]	2.2	2.5	2.5	2.5	2.4			
Avg. Stride Length [m]	5.3	7.3	7.2	7.2	7.0			





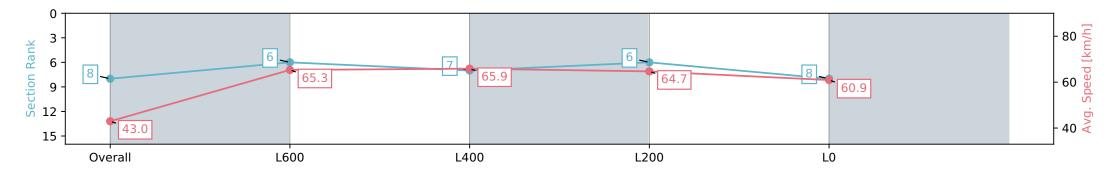
Report Created: Wed 03 April 2024 15:41:55 GMT+11 (Note: Timing is based on positional data)

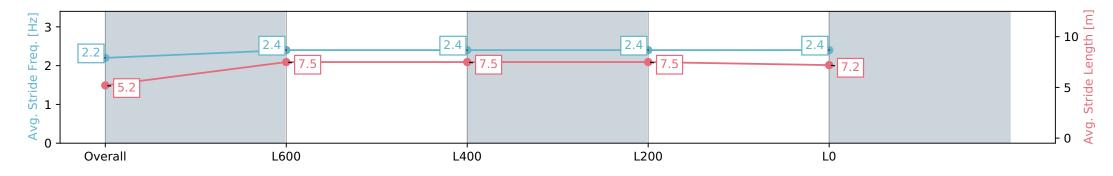
[] Ranking at each section and finish

-:--- No data available at this section



orse/Jockey Name HISWAY			Thomas Farms RC Murray Bridge SA - Professional				
Finish Rank	8			Race 3: Carlton Draught Maiden Plate - 900m			
Fastest Section Time (Section)   0:08.42 (Overall)		erall)	my to	03 April 2024 - 2:52PM			
Top Speed [km/h] (Section)	67.0 (L600)		RACINGSA	·	Murray Bridge Racing Club		
Race State	Finished			Track Rating: Good 4, Weather: Fine, Rail Position: +3m			
Section	Overall	L800	L600	L400	L200		
Section Times	0:53.82 [8] (0:08.42)	0:45.40 [6] (0:11.26)	0:34.14 [7] (0:11.17)	0:22.97 [6] (0:11.13)	0:11.84 [8] (0:11.84)		
Average Speed [km/h]	43.0	65.3	65.9	64.7	60.9		
Top Speed [km/h]	62.5	66.3	67.0	66.7	62.9		
Avg. Dist. to Rail [m]	8.6	7.5	5.5	8.4	8.6		
Avg. Stride Freq. [Hz]	2.2	2.4	2.4	2.4	2.4		
Avg. Stride Length [m]	5.2	7.5	7.5	7.5	7.2		





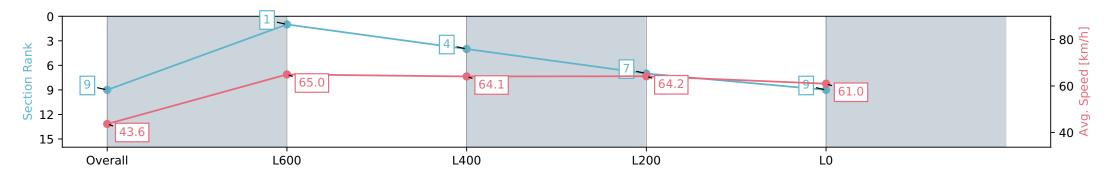
Report Created: Wed 03 April 2024 15:41:57 GMT+11 (Note: Timing is based on positional data)

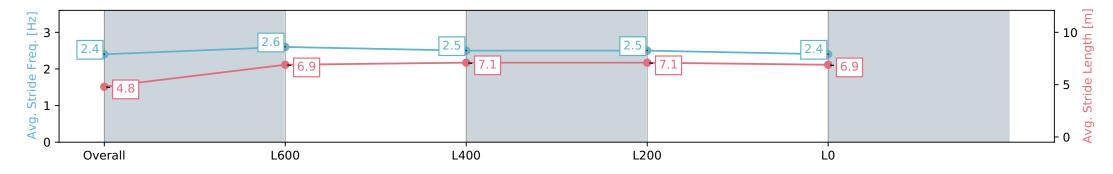
[] Ranking at each section and finish

-:--- No data available at this section



lorse/Jockey Name PRANCE 'N' BOW				Thomas Farms RC Murray Bridge SA - Professional				
Finish Rank	9		A Second	Race 3: Carlton Draught Maiden Plate - 900m				
Fastest Section Time (Section)	0:08.25 (Ove	erall)	RACINGSA	03 April 2024 - 2:52PM				
Top Speed [km/h] (Section)	65.9 (L800)			Track Rating: Good 4, Weather: Fine, Rail Position: +3m	Murray Bridge Racing Club			
Race State	Finished		· ·					
Section	Overall	L800	L600	L400	L200			
Section Times	0:53.92 [9] (0:08.25)	0:45.67 [1] (0:11.24)	0:34.43 [4] (0:11.39)	0:23.04 [7] (0:11.22)	0:11.82 [9] (0:11.82)			
Average Speed [km/h]	43.6	65.0	64.1	64.2	61.0			
Top Speed [km/h]	61.6	65.9	64.9	64.9	62.2			
Avg. Dist. to Rail [m]	0.6	3.7	3.9	4.1	2.7			
Avg. Stride Freq. [Hz]	2.4	2.6	2.5	2.5	2.4			
Avg. Stride Length [m]	4.8	6.9	7.1	7.1	6.9			





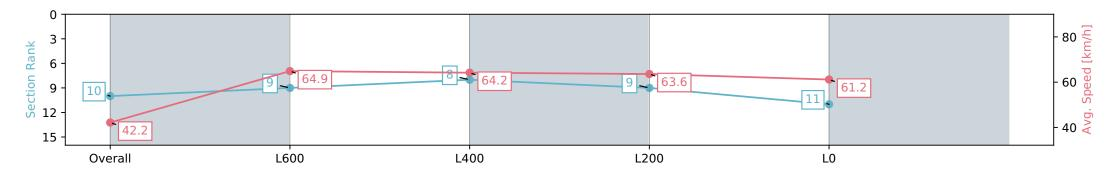
Report Created: Wed 03 April 2024 15:41:59 GMT+11 (Note: Timing is based on positional data)

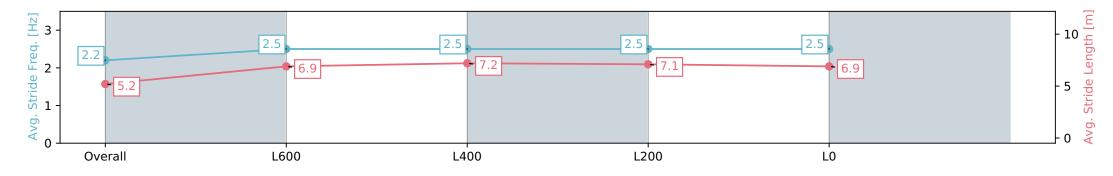
[] Ranking at each section and finish

-:--- No data available at this section



Horse/Jockey Name Finish Rank Fastest Section Time (Section) Top Speed [km/h] (Section) Race State	OUR GLAM0 10 0:08.55 (Ove 66.3 (L800) Finished		T RACING <b>SA</b>	homas Farms RC Murray Bridge SA - Profession Race 3: Carlton Draught Maiden Plate - 900m 03 April 2024 - 2:52PM Track Rating: Good 4, Weather: Fine, Rail Position: +3m	Murray Bridge Racing Club
Section	Overall	L800	L600	L400	L200
Section Times	0:54.10 [10] (0:08.55)	0:45.55 [9] (0:11.17)	0:34.38 [8] (0:11.28)	0:23.09 [9] (0:11.32)	0:11.77 [11] (0:11.77)
Average Speed [km/h]	42.2	64.9	64.2	63.6	61.2
Top Speed [km/h]	61.7	66.3	65.4	65.9	62.2
Avg. Dist. to Rail [m]	1.8	2.1	1.7	2.3	4.4
Avg. Stride Freq. [Hz]	2.2	2.5	2.5	2.5	2.5
Avg. Stride Length [m]	5.2	6.9	7.2	7.1	6.9





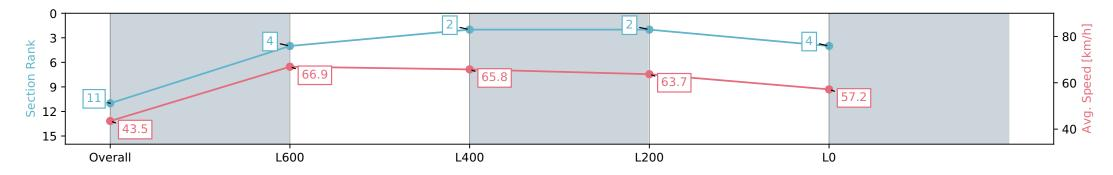
Report Created: Wed 03 April 2024 15:42:02 GMT+11 (Note: Timing is based on positional data)

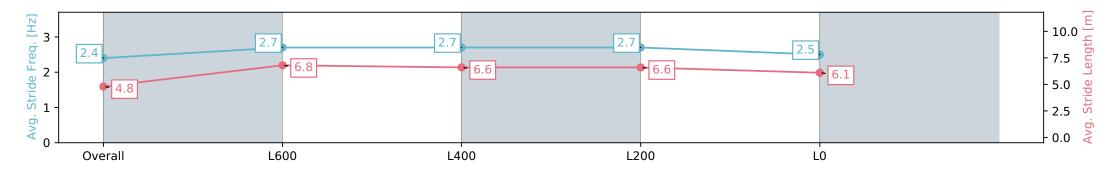
[] Ranking at each section and finish

-:--- No data available at this section



Horse/Jockey Name	SNOW ANG	SNOW ANGELS		Thomas Farms RC Murray Bridge SA - Professional		
Finish Rank Fastest Section Time (Section) Top Speed [km/h] (Section) Race State	11 0:08.32 (Overall) 67.8 (L800) Finished		RACINGSA	Race 3: Carlton Draught Maiden Plate - 900m 03 April 2024 - 2:52PM Track Rating: Good 4, Weather: Fine, Rail Position: +3m	Murray Bridge Racing Club	
Section	Overall	L800	L600	L400	L200	
Section Times	0:54.41 [11] (0:08.32)	0:46.09 [4] (0:10.99)	0:35.10 [2] (0:11.20)	0:23.90 [2] (0:11.30)	0:12.60 [4] (0:12.60)	
Average Speed [km/h]	43.5	66.9	65.8	63.7	57.2	
Top Speed [km/h]	62.2	67.8	66.9	65.3	59.7	
Avg. Dist. to Rail [m]	7.2	7.5	5.6	6.6	7.0	
Avg. Stride Freq. [Hz]	2.4	2.7	2.7	2.7	2.5	
Avg. Stride Length [m]	4.8	6.8	6.6	6.6	6.1	





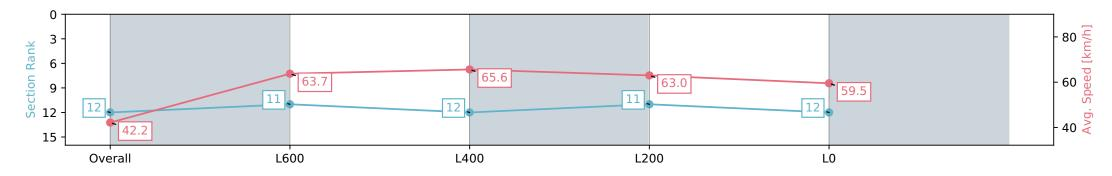
Report Created: Wed 03 April 2024 15:42:04 GMT+11 (Note: Timing is based on positional data)

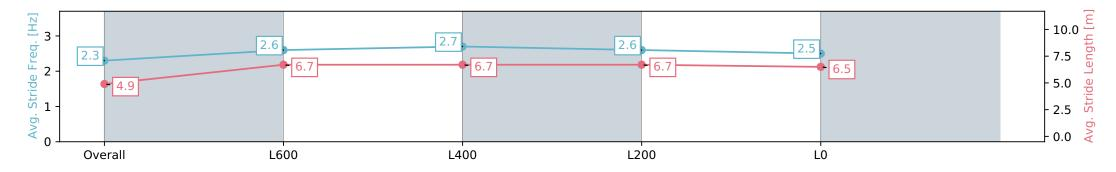
[] Ranking at each section and finish

-:--- No data available at this section



Horse/Jockey Name	CHERRY ST	CHERRY STEM		Thomas Farms RC Murray Bridge SA - Profession	lurray Bridge SA - Professional	
Finish Rank	12			Race 3: Carlton Draught Maiden Plate - 900m	-	
Fastest Section Time (Section)	0:08.59 (Overall)		RACINGSA	03 April 2024 - 2:52PM Track Rating: Good 4, Weather: Fine, Rail Position: +3m	Murray Bridge Racing Club	
Top Speed [km/h] (Section)		66.8 (L600)				
Race State	Finished					
Section	Overall	L800	L600	L400	L200	
Section Times	0:54.75 [12] (0:08.59)	0:46.16 [11] (0:11.48)	0:34.68 [12] (0:11.16)	0:23.52 [11] (0:11.43)	0:12.09 [12] (0:12.09)	
Average Speed [km/h]	42.2	63.7	65.6	63.0	59.5	
Top Speed [km/h]	60.7	64.6	66.8	65.6	61.9	
Avg. Dist. to Rail [m]	7.4	5.8	4.7	10.7	10.6	
Avg. Stride Freq. [Hz]	2.3	2.6	2.7	2.6	2.5	
Avg. Stride Length [m]	4.9	6.7	6.7	6.7	6.5	





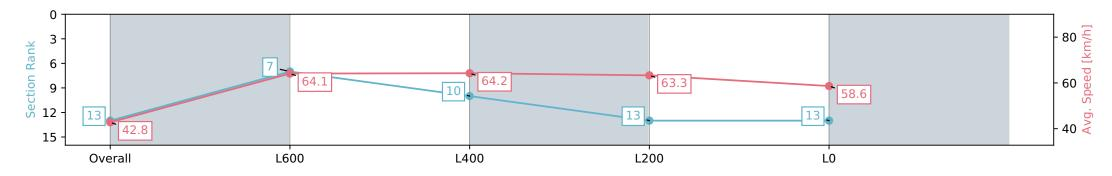
Report Created: Wed 03 April 2024 15:42:06 GMT+11 (Note: Timing is based on positional data)

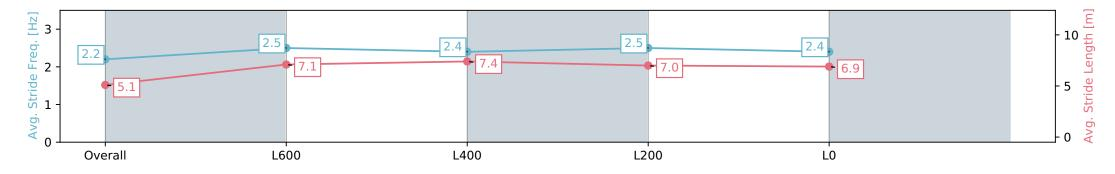
[] Ranking at each section and finish

-:--- No data available at this section



Horse/Jockey Name	MONTCELO	MONTCELOT		nas Farms RC Murray Bridge SA - Professional	
Finish Rank	13			Race 3: Carlton Draught Maiden Plate - 900m	
Fastest Section Time (Section)	0:08.44 (Overall)		m the	03 April 2024 - 2:52PM	Murray Bridge Racing Club
Top Speed [km/h] (Section)	66.2 (L800)	66.2 (L800)		·	
Race State	Finished			Track Rating: Good 4, Weather: Fine, Rail Position: +3m	
Section	Overall	L800	L600	L400	L200
Section Times	0:55.03 [13] (0:08.44)	0:46.59 [7] (0:11.47)	0:35.12 [10] (0:11.47)	0:23.65 [13] (0:11.37)	0:12.28 [13] (0:12.28)
Average Speed [km/h]	42.8	64.1	64.2	63.3	58.6
Top Speed [km/h]	60.4	66.2	65.9	65.1	62.4
Avg. Dist. to Rail [m]	4.1	6.2	6.0	11.1	11.8
Avg. Stride Freq. [Hz]	2.2	2.5	2.4	2.5	2.4
Avg. Stride Length [m]	5.1	7.1	7.4	7.0	6.9





Report Created: Wed 03 April 2024 15:42:09 GMT+11 (Note: Timing is based on positional data)

[] Ranking at each section and finish

-:--- No data available at this section

