

Thomas Farms RC Murray Bridge SA Race 6: SA Heat – National Apprentice Race Series - Leg 2 (Apprentice Riders Only) - 1200m



20 March 2024 - 4:44PM

Track Rating: Soft 5, Weather: Fine, Rail Position: +3m

Section Field Tim	es						Overall 1:11.83 (0:13.79)	L1000 0:58.04 (0:10.64)	L800 0:47.41 (0:11.02)	L600 0:36.39 (0:11.59)	L400 0:24.80 (0:11.98)	L200 0:12.82 (0:12.82)		
Position	#	Horse/Jockey	Barrier	Top Speed [km/h]	Fastest Section	First 400m							Margin	Distance Travelled From Winner [m]
1	5	ZERO INN	5	68.7	0:10.64	0:24.53	1:11.83	0:57.94 [3]	0:47.30 [3]	0:36.33 [2]	0:24.73 [2]	0:12.82 [1]	1:11.83	
		Caitlyn Munro		1000-800	1000-800		(0:13.89)	(0:10.64)	(0:10.97)	(0:11.60)	(0:11.91)	(0:12.82)		
2	13	BASE OF FIRE	13	67.3	0:10.84	0:24.89	1:12.27	0:58.22 [4]	0:47.38 [4]	0:36.24 [4]	0:24.72 [4]	0:12.79 [3]	2.5L	-4
		Rochelle Milnes		1000-800	1000-800		(0:14.05)	(0:10.84)	(0:11.14)	(0:11.52)	(0:11.93)	(0:12.79)		
3	8	CANIDAE	8	67.5	0:11.03	0:25.98	1:12.57	0:57.67 [13]	0:46.59 [13]	0:35.56 [11]	0:24.23 [9]	0:12.63 [5]	4.4L	+1
		Alana Livesey		600-400	800-600		(0:14.90)	(0:11.08)	(0:11.03)	(0:11.33)	(0:11.60)	(0:12.63)		
4	9	ALL CLUBS	9	68.5	0:10.62	0:24.42	1:12.71	0:58.91 [2]	0:48.29 [1]	0:37.27 [1]	0:25.68 [1]	0:13.46 [2]	5.2L	-1
		Taylor Johnstone		1000-800	1000-800		(0:13.80)	(0:10.62)	(0:11.02)	(0:11.59)	(0:12.22)	(0:13.46)	1	
5	7	RODNEY	7	67.2	0:11.06	0:25.61	1:12.71	0:58.16 [10]	0:47.10 [11]	0:35.68 [12]	0:24.15 [12]	0:12.57 [7]	5.2L	-3
		Zoe Lloyd		1000-800	1000-800		(0:14.55)	(0:11.06)	(0:11.42)	(0:11.53)	(0:11.57)	(0:12.56)		
6	6	CLUB PUNTER	6	67.2	0:10.92	0:25.50	1:12.77	0:58.19 [11]	0:47.27 [9]	0:36.00 [8]	0:24.58 [6]	0:12.72 [6]	5.6L	+2
		Margaret Collett		1000-800	1000-800		(0:14.57)	(0:10.92)	(0:11.27)	(0:11.42)	(0:11.86)	(0:12.72)	1	
7	15	OFF THE CUFF	15	66.8	0:11.01	0:25.87	1:12.90	0:58.04 [12]	0:47.03 [12]	0:35.76 [13]	0:24.30 [13]	0:12.40 [13]	6.3L	-1
		Caitlin Tootell		800-600	1000-800		(0:14.86)	(0:11.01)	(0:11.27)	(0:11.46)	(0:11.90)	(0:12.40)		
8	16	WARMINSTER	16	66.6	0:11.04	0:25.56	1:12.99	0:58.47 [9]	0:47.43 [10]	0:36.07 [10]	0:24.55 [10]	0:12.60 [12]	6.8L	+1
		Alan Lai		1000-800	1000-800		(0:14.52)	(0:11.04)	(0:11.36)	(0:11.52)	(0:11.95)	(0:12.60)		
9	11	AIKHAL	11	66.6	0:11.08	0:25.35	1:13.01	0:58.74 [6]	0:47.66 [6]	0:36.30 [7]	0:24.80 [8]	0:12.73 [9]	6.9L	+0
		Nichola Yuen		1000-800	1000-800		(0:14.27)	(0:11.08)	(0:11.36)	(0:11.50)	(0:12.07)	(0:12.73)		
10	1	SEVEN SECRETS	1	66.8	0:10.92	0:25.15	1:13.06	0:58.83 [5]	0:47.91 [5]	0:36.65 [5]	0:24.95 [5]	0:12.86 [8]	7.3L	-2
		Dakota Gillett		1000-800	1000-800		(0:14.23)	(0:10.92)	(0:11.26)	(0:11.70)	(0:12.09)	(0:12.86)		

Scratched: Yeelanna (#4)

Report Created: Wed 20 March 2024 17:54:09 GMT+11 (Note: Timing is based on positional data)

Position in running at each section and finish #

-:--.- No data available at this section

NA No data available

[]

Background shading for fastest section

Saddle cloth number





Thomas Farms RC Murray Bridge SA Race 6: SA Heat – National Apprentice Race Series - Leg 2 (Apprentice Riders Only) - 1200m



20 March 2024 - 4:44PM

Track Rating: Soft 5, Weather: Fine, Rail Position: +3m

Section Field Tim	es						Overall 1:11.83 (0:13.79)	L1000 0:58.04 (0:10.64)	L800 0:47.41 (0:11.02)	L600 0:36.39 (0:11.59)	L400 0:24.80 (0:11.98)	L200 0:12.82 (0:12.82)		
Position	#	Horse/Jockey	Barrier	Top Speed [km/h]	Fastest Section	First 400m							Margin	Distance Travelled From Winner [m]
11	14	LAST WAR	14	67.1	0:10.97	0:25.42	1:13.18	0:58.73 [8]	0:47.76 [8]	0:36.49 [6]	0:24.98 [7]	0:12.87 [10]	7.9L	+0
		Jade Doyle		1000-800	1000-800		(0:14.45)	(0:10.97)	(0:11.27)	(0:11.51)	(0:12.11)	(0:12.87)		
12	12	NOVUS ACTUS	12	66.7	0:11.00	0:25.37	1:13.18	0:58.81 [7]	0:47.81 [7]	0:36.39 [9]	0:24.69 [11]	0:12.83 [11]	8.0L	+1
		Polly Brewster		1000-800	1000-800		(0:14.37)	(0:11.00)	(0:11.42)	(0:11.70)	(0:11.86)	(0:12.83)		
13	10	SANDHILL KNIGHT	10	66.1	0:11.32	0:26.61	1:13.42	0:58.17 [15]	0:46.81 [15]	0:35.49 [15]	0:23.72 [15]	0:12.24 [14]	9.4L	-3
		Britney Wong		800-600	800-600		(0:15.25)	(0:11.36)	(0:11.32)	(0:11.77)	(0:11.48)	(0:12.24)		
14	3	FAMOUS PRINCE	3	68.7	0:10.68	0:24.46	1:13.89	1:00.11 [1]	0:49.43 [2]	0:38.36 [3]	0:26.46 [3]	0:13.98 [4]	12.2L	+0
		Tahlia Fenlon		800-600	1000-800		(0:13.78)	(0:10.68)	(0:11.07)	(0:11.90)	(0:12.48)	(0:13.98)		
15	2	MIDNIGHT RUSH	2	67.0	0:11.36	0:26.44	1:14.71	0:59.64 [14]	0:48.27 [14]	0:36.91 [14]	0:25.18 [14]	0:13.30 [15]	17.0L	-4
		Cassey Martinan		800-600	800-600		(0:15.07)	(0:11.37)	(0:11.36)	(0:11.73)	(0:11.88)	(0:13.30)		

Scratched: Yeelanna (#4)

Report Created: Wed 20 March 2024 17:54:09 GMT+11 (Note: Timing is based on positional data)

#

[] Position in running at each section and finish

-:--- No data available at this section

NA No data available

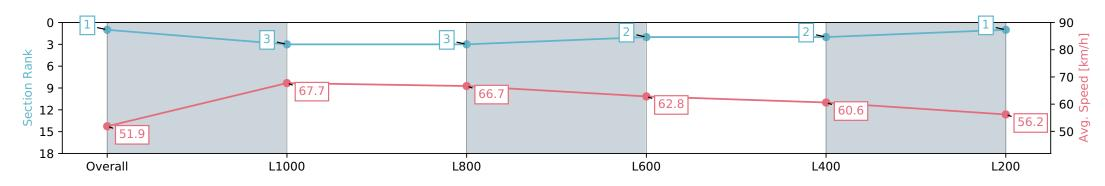
Background shading for fastest section

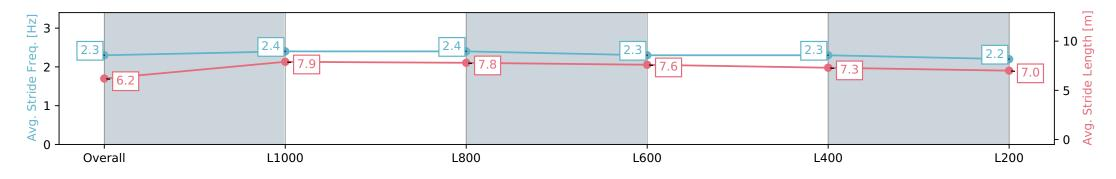
Saddle cloth number



Page 2/17

Horse/Jockey Name ZERO INN			Thomas Farms R	C Murray Bridge SA - Professional		
Finish Rank	1				Race 6: SA Heat – National Apprentice Race Series - Leg 2	
Fastest Section Time (Section)	0:10.6	4 (L1000)	The second s	(Apprer	Murray Bridge Racing Club	
Top Speed [km/h] (Section)	68.7 (L	.1000)	RACINGSA	RACINGSA 20 March 2024 - 4:44PM		
Race State	Finish	ed		Track Rating: So		
Section	Overall	L1000	L800	L600	L400	L200
Section Times	1:11.83 [1] (0:13.89)	0:57.94 [3] (0:10.64)	0:47.30 [3] (0:10.97)	0:36.33 [2] (0:11.60)	0:24.73 [2] (0:11.91)	0:12.82 [1] (0:12.82)
Average Speed [km/h]	51.9	67.7	66.7	62.8	60.6	56.2
Top Speed [km/h]	67.3	68.7	68.0	64.5	62.4	58.1
Avg. Dist. to Rail [m]	4.7	1.6	4.8	3.8	8.0	12.0
Avg. Stride Freq. [Hz]	2.3	2.4	2.4	2.3	2.3	2.2
Avg. Stride Length [m]	6.2	7.9	7.8	7.6	7.3	7.0





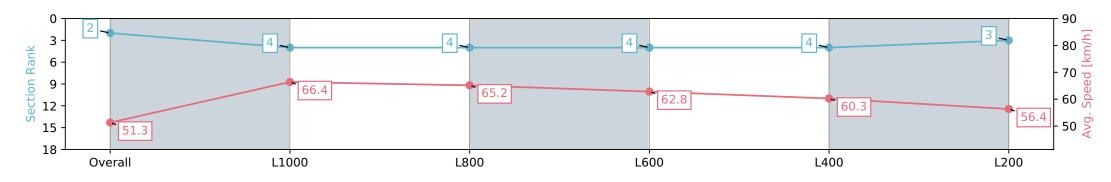
Report Created: Wed 20 March 2024 17:54:12 GMT+11 (Note: Timing is based on positional data)

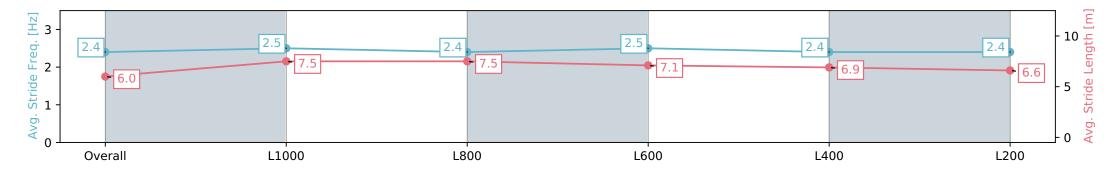
[] Ranking at each section and finish

-:--- No data available at this section



Horse/Jockey Name BASE OF FIRE			Thomas Farms RC	C Murray Bridge SA - Professional			
Finish Rank	2				Race 6: SA Heat – National Apprentice Race Series - Leg 2		
Fastest Section Time (Section)	0:10.84	4 (L1000)	The second se	(Appren	(Apprentice Riders Only) - 1200m		
Top Speed [km/h] (Section)	67.3 (L	.1000)	RACINGSA	20) March 2024 - 4:44PM	Murray Bridge Racing Club	
Race State	Finish	ed		Track Rating: Sof	Track Rating: Soft 5, Weather: Fine, Rail Position: +3m		
Section	Overall	L1000	L800	L600	L400	L200	
Section Times	1:12.27 [2] (0:14.05)	0:58.22 [4] (0:10.84)	0:47.38 [4] (0:11.14)	0:36.24 [4] (0:11.52)	0:24.72 [4] (0:11.93)	0:12.79 [3] (0:12.79)	
Average Speed [km/h]	51.3	66.4	65.2	62.8	60.3	56.4	
Top Speed [km/h]	65.6	67.3	67.3	64.0	61.2	58.5	
Avg. Dist. to Rail [m]	0.4	0.6	2.7	1.1	1.8	2.7	
Avg. Stride Freq. [Hz]	2.4	2.5	2.4	2.5	2.4	2.4	
Avg. Stride Length [m]	6.0	7.5	7.5	7.1	6.9	6.6	





Report Created: Wed 20 March 2024 17:54:14 GMT+11 (Note: Timing is based on positional data)

Ranking at each section and finish []

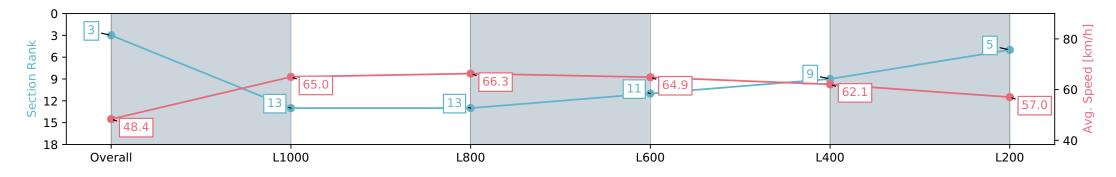
No data available at this section -----

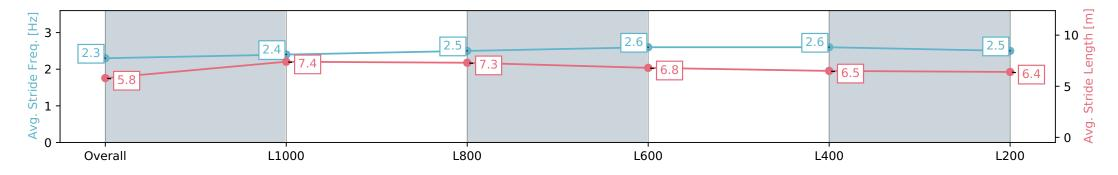
No data available NA





Horse/Jockey Name C		DAE		Thomas Farms RC	C Murray Bridge SA - Professional		
Finish Rank	3			Race 6: SA Heat – National Apprentice Race Series - Leg 2			
Fastest Section Time (Section)	0:11.0	3 (L800)	The second s	(Appren			
Top Speed [km/h] (Section)	67.5 (I	L600)	RACINGSA	20	Murray Bridge Racing Club		
Race State	Finish	ied		Track Rating: Sof			
Section	Overall	L1000	L800	L600	L400	L200	
Section Times	1:12.57 [3] (0:14.90)	0:57.67 [13] (0:11.08)	0:46.59 [13] (0:11.03)	0:35.56 [11] (0:11.33)	0:24.23 [9] (0:11.60)	0:12.63 [5] (0:12.63)	
Average Speed [km/h]	48.4	65.0	66.3	64.9	62.1	57.0	
Top Speed [km/h]	61.5	67.1	67.5	67.5	64.5	59.9	
Avg. Dist. to Rail [m]	5.9	1.1	4.7	5.8	10.5	10.7	
Avg. Stride Freq. [Hz]	2.3	2.4	2.5	2.6	2.6	2.5	
Avg. Stride Length [m]	5.8	7.4	7.3	6.8	6.5	6.4	





Report Created: Wed 20 March 2024 17:54:17 GMT+11 (Note: Timing is based on positional data)

Ranking at each section and finish []

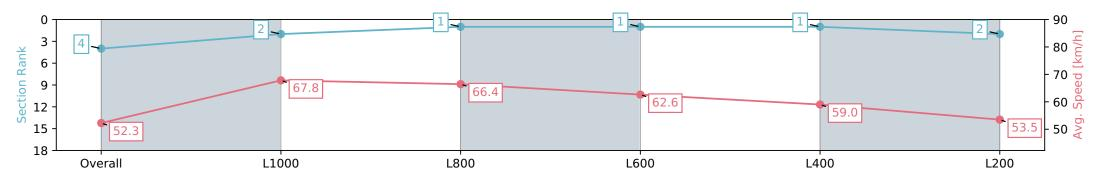
No data available at this section -----

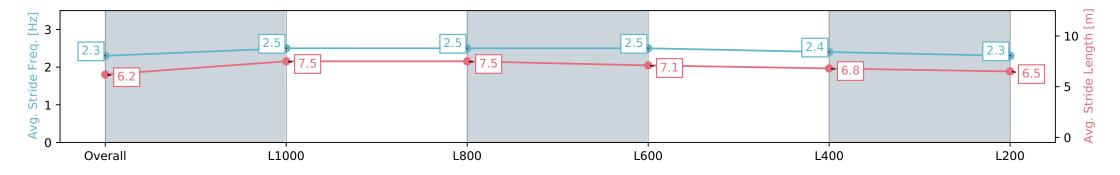
No data available NA





Horse/Jockey Name	-			Thomas Farms RC	C Murray Bridge SA - Professional	
Finish Rank	4				ational Apprentice Race Series - Leg 2	
Fastest Section Time (Section)	0:10.67	2 (L1000)	The second	(Appren		
Top Speed [km/h] (Section)	68.5 (L	.1000)	RACINGSA	20	Murray Bridge Racing Club	
Race State	Finishe	ed		Track Rating: Sof		
Section	Overall	L1000	L800	L600	L400	L200
Section Times	1:12.71 [4] (0:13.80)	0:58.91 [2] (0:10.62)	0:48.29 [1] (0:11.02)	0:37.27 [1] (0:11.59)	0:25.68 [1] (0:12.22)	0:13.46 [2] (0:13.46)
Average Speed [km/h]	52.3	67.8	66.4	62.6	59.0	53.5
Top Speed [km/h]	66.7	68.5	68.1	64.9	60.9	57.3
Avg. Dist. to Rail [m]	3.3	1.7	5.6	1.8	2.3	9.2
Avg. Stride Freq. [Hz]	2.3	2.5	2.5	2.5	2.4	2.3
Avg. Stride Length [m]	6.2	7.5	7.5	7.1	6.8	6.5





Report Created: Wed 20 March 2024 17:54:20 GMT+11 (Note: Timing is based on positional data)

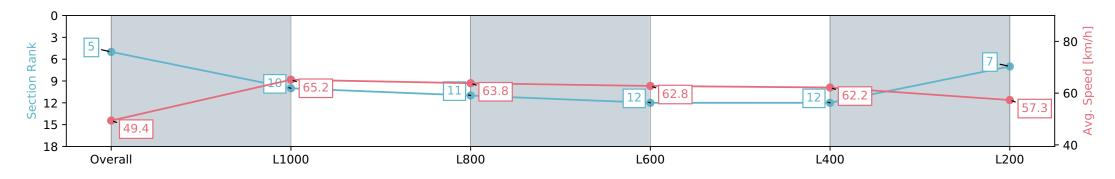
Ranking at each section and finish []

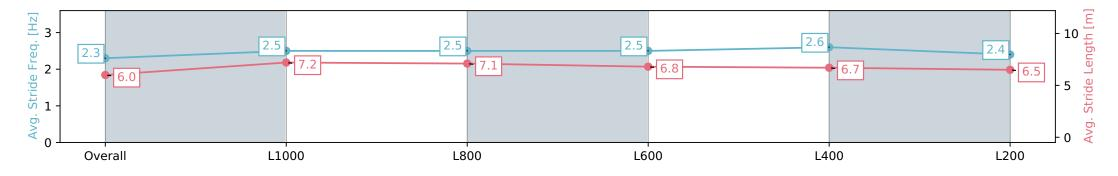
No data available at this section -----

No data available NA



Horse/Jockey Name	Horse/Jockey Name RODNEY			Thomas Farms RC	Murray Bridge SA - Professional		
Finish Rank	5				Race 6: SA Heat - National Apprentice Race Series - Leg 2		
Fastest Section Time (Section)		6 (L1000)	The second	(Appren	(Apprentice Riders Only) - 1200m		
Top Speed [km/h] (Section)	67.2 (L	_1000)	RACINGSA	20	20 March 2024 - 4:44PM		
Race State		Finished		Track Rating: Sof			
Section	Overall	L1000	L800	L600	L400	L200	
Section Times	1:12.71 [5] (0:14.55)	0:58.16 [10] (0:11.06)	0:47.10 [11] (0:11.42)	0:35.68 [12] (0:11.53)	0:24.15 [12] (0:11.57)	0:12.57 [7] (0:12.56)	
Average Speed [km/h]	49.4	65.2	63.8	62.8	62.2	57.3	
Top Speed [km/h]	62.8	67.2	65.5	64.4	64.5	60.0	
Avg. Dist. to Rail [m]	1.4	1.3	3.3	1.4	1.9	3.9	
Avg. Stride Freq. [Hz]	2.3	2.5	2.5	2.5	2.6	2.4	
Avg. Stride Length [m]	6.0	7.2	7.1	6.8	6.7	6.5	





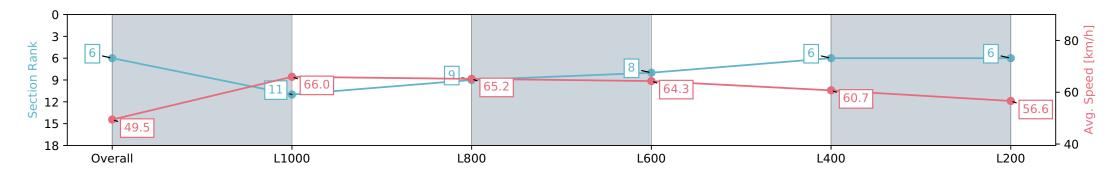
Report Created: Wed 20 March 2024 17:54:23 GMT+11 (Note: Timing is based on positional data)

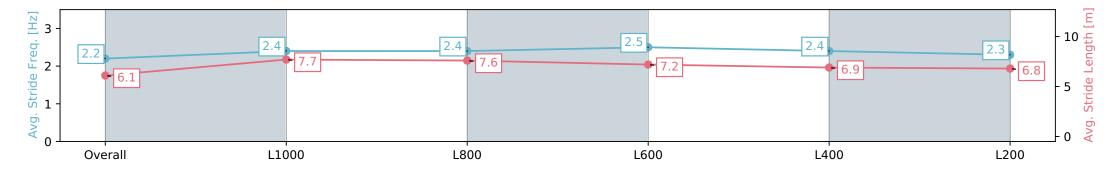
[] Ranking at each section and finish

-:--- No data available at this section



Horse/Jockey Name CLUB PUNTER			Thomas Farms RC	Murray Bridge SA - Professional			
Finish Rank	6				Race 6: SA Heat – National Apprentice Race Series - Leg 2		
Fastest Section Time (Section)	0:10.92	2 (L1000)	The second se	(Apprent	(Apprentice Riders Only) - 1200m		
Top Speed [km/h] (Section)	67.2 (L	.1000)	RACINGSA	20	March 2024 - 4:44PM	Murray Bridge Racing Club	
Race State	Finish	Finished		Track Rating: Soft	Track Rating: Soft 5, Weather: Fine, Rail Position: +3m		
Section	Overall	L1000	L800	L600	L400	L200	
Section Times	1:12.77 [6] (0:14.57)	0:58.19 [11] (0:10.92)	0:47.27 [9] (0:11.27)	0:36.00 [8] (0:11.42)	0:24.58 [6] (0:11.86)	0:12.72 [6] (0:12.72)	
Average Speed [km/h]	49.5	66.0	65.2	64.3	60.7	56.6	
Top Speed [km/h]	64.3	67.2	66.2	66.1	62.9	58.7	
Avg. Dist. to Rail [m]	7.9	2.4	5.9	5.2	8.2	7.8	
Avg. Stride Freq. [Hz]	2.2	2.4	2.4	2.5	2.4	2.3	
Avg. Stride Length [m]	6.1	7.7	7.6	7.2	6.9	6.8	





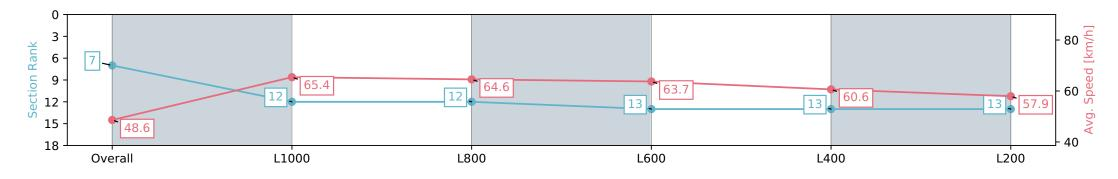
Report Created: Wed 20 March 2024 17:54:26 GMT+11 (Note: Timing is based on positional data)

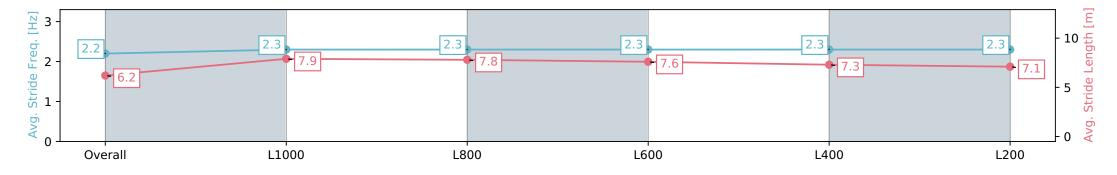
[] Ranking at each section and finish

-:--- No data available at this section



Horse/Jockey Name	Horse/Jockey Name OFF THE CUFF			Thomas Farms RC	Murray Bridge SA - Professional		
Finish Rank	7				tional Apprentice Race Series - Leg 2		
Fastest Section Time (Section)	0:11.0	1 (L1000)	The second se	(Apprent	(Apprentice Riders Only) - 1200m		
Top Speed [km/h] (Section)	66.8 (L	.800)	RACINGSA	20	March 2024 - 4:44PM	Murray Bridge Racing Club	
Race State	Finish	ed		Track Rating: Soft	Track Rating: Soft 5, Weather: Fine, Rail Position: +3m		
Section	Overall	L1000	L800	L600	L400	L200	
Section Times	1:12.90 [7] (0:14.86)	0:58.04 [12] (0:11.01)	0:47.03 [12] (0:11.27)	0:35.76 [13] (0:11.46)	0:24.30 [13] (0:11.90)	0:12.40 [13] (0:12.40)	
Average Speed [km/h]	48.6	65.4	64.6	63.7	60.6	57.9	
Top Speed [km/h]	62.6	66.7	66.8	65.7	64.6	58.6	
Avg. Dist. to Rail [m]	4.3	0.9	3.5	3.8	4.6	2.4	
Avg. Stride Freq. [Hz]	2.2	2.3	2.3	2.3	2.3	2.3	
Avg. Stride Length [m]	6.2	7.9	7.8	7.6	7.3	7.1	





Report Created: Wed 20 March 2024 17:54:28 GMT+11 (Note: Timing is based on positional data)

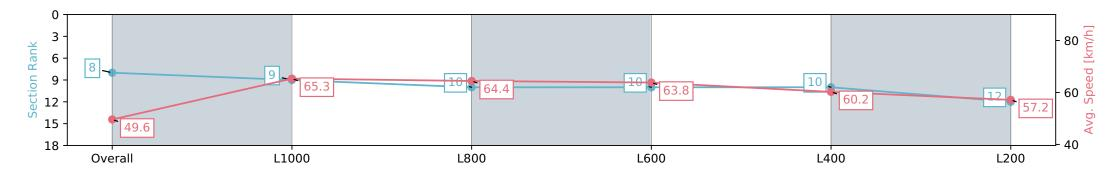
Ranking at each section and finish []

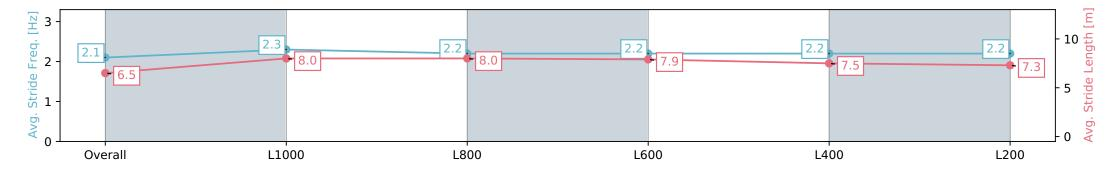
No data available at this section -----

No data available NA



Horse/Jockey Name	Horse/Jockey Name WARMINSTER			Thomas Farms RC	C Murray Bridge SA - Professional		
Finish Rank	8				ational Apprentice Race Series - Leg 2		
Fastest Section Time (Section)	0:11.04	4 (L1000)	The second s	(Appren			
Top Speed [km/h] (Section)	66.6 (L	.1000)	RACINGSA	RACINGSA 20 March 2024 - 4:44PM		Murray Bridge Racing Club	
Race State	Finish	Finished		Track Rating: Sof			
Section	Overall	L1000	L800	L600	L400	L200	
Section Times	1:12.99 [8] (0:14.52)	0:58.47 [9] (0:11.04)	0:47.43 [10] (0:11.36)	0:36.07 [10] (0:11.52)	0:24.55 [10] (0:11.95)	0:12.60 [12] (0:12.60)	
Average Speed [km/h]	49.6	65.3	64.4	63.8	60.2	57.2	
Top Speed [km/h]	64.0	66.6	66.0	64.8	62.7	59.0	
Avg. Dist. to Rail [m]	1.9	0.7	4.9	5.2	8.4	10.2	
Avg. Stride Freq. [Hz]	2.1	2.3	2.2	2.2	2.2	2.2	
Avg. Stride Length [m]	6.5	8.0	8.0	7.9	7.5	7.3	





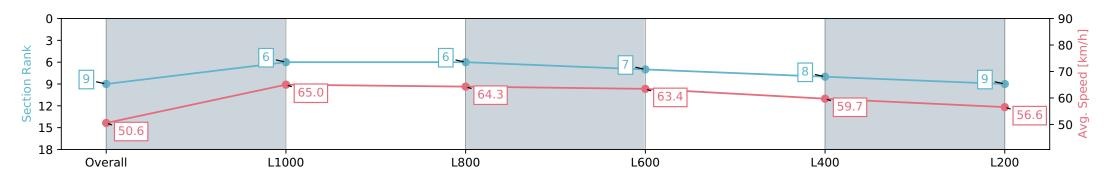
Report Created: Wed 20 March 2024 17:54:31 GMT+11 (Note: Timing is based on positional data)

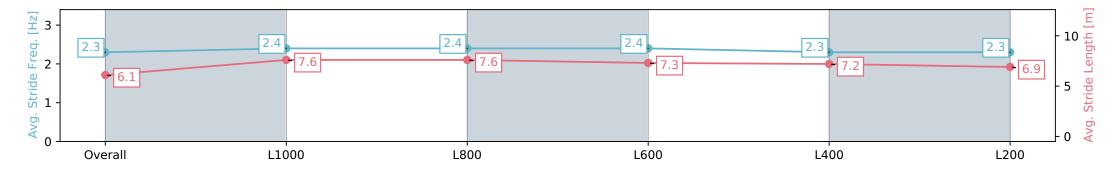
[] Ranking at each section and finish

-:--- No data available at this section



Horse/Jockey Name	AIK	HAL		Thomas Farms R	C Murray Bridge SA - Professional	
Finish Rank	9				ational Apprentice Race Series - Leg 2	
Fastest Section Time (Section)	0:11	L.08 (L1000)	The second	(Apprer	ntice Riders Only) - 1200m	
Top Speed [km/h] (Section)	66.6	6 (L1000)	RACINGSA	2	0 March 2024 - 4:44PM	Murray Bridge Racing Club
Race State	Fini	shed		Track Rating: So	ft 5, Weather: Fine, Rail Position: +3m	
Section	Overall	L1000	L800	L600	L400	L200
Section Times	1:13.01 [9] (0:14.27)	0:58.74 [6] (0:11.08)	0:47.66 [6] (0:11.36)	0:36.30 [7] (0:11.50)	0:24.80 [8] (0:12.07)	0:12.73 [9] (0:12.73)
Average Speed [km/h]	50.6	65.0	64.3	63.4	59.7	56.6
Top Speed [km/h]	63.8	66.6	66.2	65.3	62.4	57.5
Avg. Dist. to Rail [m]	5.2	1.2	4.7	3.8	6.1	7.3
Avg. Stride Freq. [Hz]	2.3	2.4	2.4	2.4	2.3	2.3
Avg. Stride Length [m]	6.1	7.6	7.6	7.3	7.2	6.9





Report Created: Wed 20 March 2024 17:54:33 GMT+11 (Note: Timing is based on positional data)

Ranking at each section and finish []

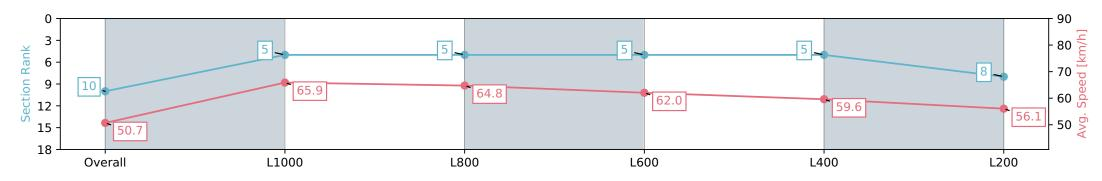
No data available at this section -----

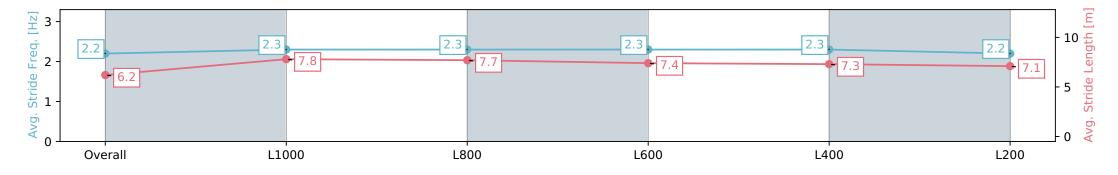
No data available NA



Page 11/17

Horse/Jockey Name SEVEN SECRETS		Thomas	s Farms RC Murray Bridge SA - P	rofessional	
10		Race 6:			
0:10.92 (L1000)		The second se	(Apprentice Riders Only) - 1200m		
66.8 (L1000)		RACINGSA	20 March 2024 - 4:44PM	Murray Bridge Racing Club	
Finished		Tra	Track Rating: Soft 5, Weather: Fine, Rail Position: +3m		
L1000	L800	L600	L400	L200	
	0:47.91 [5] (0:11.26)	-		0:12.86 [8] (0:12.86)	
65.9	64.8	62.0	59.6	56.1	
66.8	66.4	62.9	61.1	57.2	
0.7	4.1	2.2	5.3	6.7	
2.3	2.3	2.3	2.3	2.2	
7.8	7.7	7.4	7.3	7.1	
1	10 0:10.92 (L1000) 66.8 (L1000) Finished I L1000 10] 0:58.83 [5] 3) (0:10.92) 65.9 66.8 0.7 2.3	10 0:10.92 (L1000) 66.8 (L1000) Finished I L1000 10] 0:58.83 [5] 0:47.91 [5] 3) (0:10.92) (0:11.26) 65.9 64.8 66.8 66.4 0.7 4.1 2.3 2.3	10 Race 6: 3 0:10.92 (L1000) Race 6: 3 66.8 (L1000) Race 6: 3 Finished Trace 1 L1000 L800 L600 10] 0:58.83 [5] 0:47.91 [5] 0:36.65 [3) (0:10.92) (0:11.26) (0:11.70) 66.8 66.4 62.9 2.3 2.3 2.3 2.3	10 Race 6: SA Heat - National Apprentice Race 5 0:10.92 (L1000) Race 6: SA Heat - National Apprentice Race 5 66.8 (L1000) 20 March 2024 - 4:44PM Finished Track Rating: Soft 5, Weather: Fine, Rail Position 10 10 L1000 L800 L600 10 0:58.83 [5] 0:47.91 [5] 0:36.65 [5] 0:24.95 [5] 10 0:58.83 [5] 0:47.91 [5] 0:36.65 [5] 0:24.95 [5] 10 0:58.83 [5] 0:47.91 [5] 0:36.65 [5] 0:24.95 [5] 10 0:58.83 [5] 0:47.91 [5] 0:36.65 [5] 0:24.95 [5] 10 0:58.83 [5] 0:47.91 [5] 0:36.65 [5] 0:24.95 [5] 10 0:59.9 64.8 62.0 59.6 66.8 66.4 62.9 61.1 10 0.7 4.1 2.2 5.3 2.3 2.3 2.3 2.3 2.3	





Report Created: Wed 20 March 2024 17:54:36 GMT+11 (Note: Timing is based on positional data)

Ranking at each section and finish []

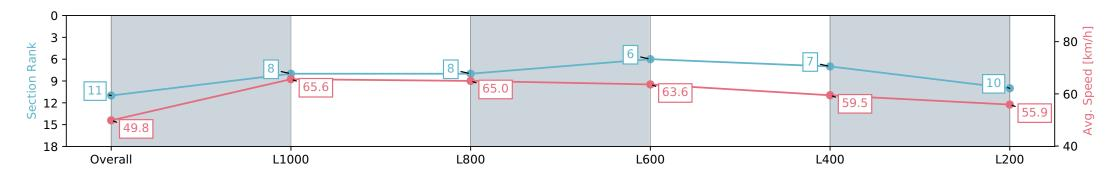
No data available at this section -----

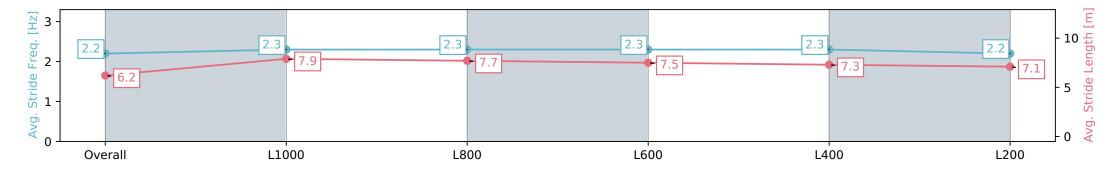
No data available NA



Page 12/17

Horse/Jockey Name	LAST	WAR		Thomas Farms RC Murray Bridge SA - Professional		
inish Rank 11				Race 6: SA Heat – National Apprentice Race Series		- Leg 2
Fastest Section Time (Section)	astest Section Time (Section) 0:10.97 (L1000)			(Appren	itice Riders Only) - 1200m	
Top Speed [km/h] (Section)	67.1 (L	1000)	RACINGSA	20	Murray Bridge Racing Club	
Race State	Finishe	ed		Track Rating: Sof		
Section	Overall	L1000	L800	L600	L400	L200
Section Times	1:13.18 [11] (0:14.45)	0:58.73 [8] (0:10.97)	0:47.76 [8] (0:11.27)	0:36.49 [6] (0:11.51)	0:24.98 [7] (0:12.11)	0:12.87 [10] (0:12.87)
Average Speed [km/h]	49.8	65.6	65.0	63.6	59.5	55.9
Top Speed [km/h]	64.3	67.1	66.9	64.4	61.7	58.7
Avg. Dist. to Rail [m]	1.9	0.6	4.7	4.2	6.6	4.4
Avg. Stride Freq. [Hz]	2.2	2.3	2.3	2.3	2.3	2.2
Avg. Stride Length [m]	6.2	7.9	7.7	7.5	7.3	7.1





Report Created: Wed 20 March 2024 17:54:39 GMT+11 (Note: Timing is based on positional data)

Ranking at each section and finish []

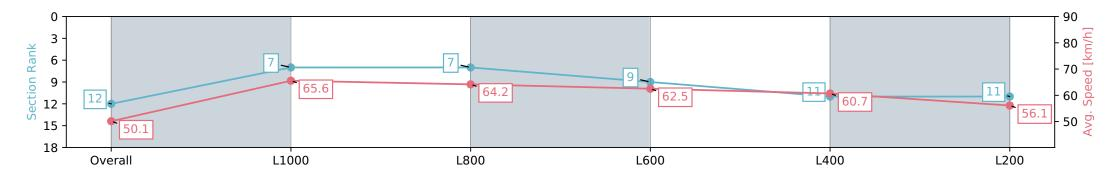
No data available at this section -----

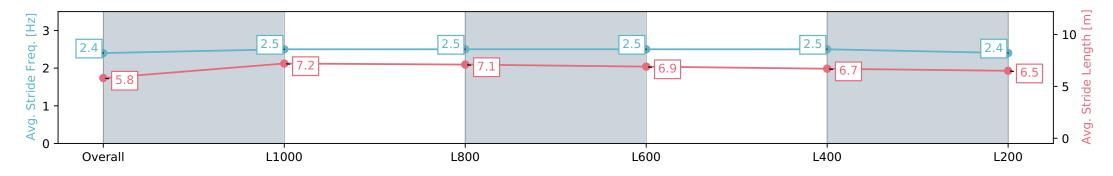
No data available NA



Page 13/17

Horse/Jockey Name	NOVUS ACTUS			Thomas Farms RC	Thomas Farms RC Murray Bridge SA - Professional		
Finish Rank 12				ace 6: SA Heat – National Apprentice Race Series - Leg 2			
Fastest Section Time (Section)0:11.00 (L1000)			The second se	(Apprentice Riders Only) - 1200m			
Top Speed [km/h] (Section)	66.7 (L1000)		RACINGSA	20	20 March 2024 - 4:44PM		
Race State	Finished			Track Rating: Sof	Track Rating: Soft 5, Weather: Fine, Rail Position: +3m		
Section	Overall	L1000	L800	L600	L400	L200	
Section Times	1:13.18 [12] (0:14.37)	0:58.81 [7] (0:11.00)	0:47.81 [7] (0:11.42)	0:36.39 [9] (0:11.70)	0:24.69 [11] (0:11.86)	0:12.83 [11] (0:12.83)	
Average Speed [km/h]	50.1	65.6	64.2	62.5	60.7	56.1	
Top Speed [km/h]	64.2	66.7	66.3	63.4	62.3	57.2	
Avg. Dist. to Rail [m]	0.7	0.6	5.3	4.1	5.0	4.4	
Avg. Stride Freq. [Hz]	2.4	2.5	2.5	2.5	2.5	2.4	
Avg. Stride Length [m]	5.8	7.2	7.1	6.9	6.7	6.5	





Report Created: Wed 20 March 2024 17:54:42 GMT+11 (Note: Timing is based on positional data)

[] Ranking at each section and finish

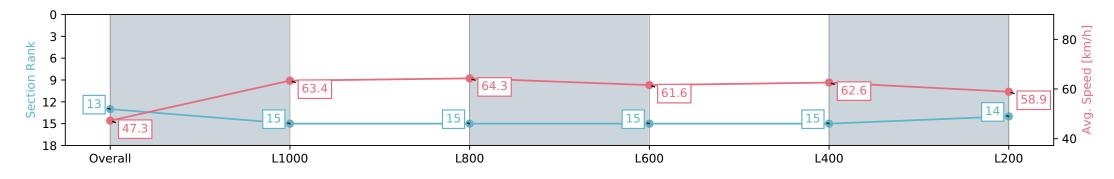
-:--- No data available at this section

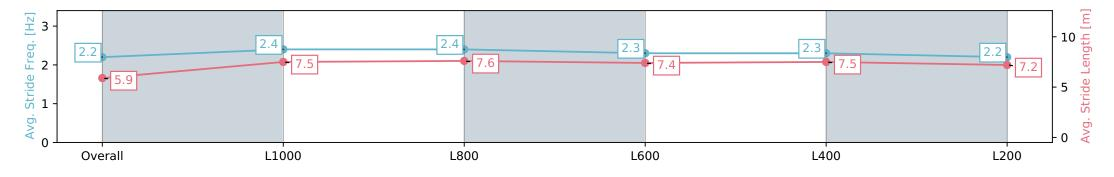
NA No data available



Page 14/17

Horse/Jockey Name	ockey Name SANDHILL KNIGHT			Thomas Farms RC Murray Bridge SA - Professional			
Finish Rank	13	13		Race 6: SA Heat – National Apprentice Race Series - Leg 2			
Fastest Section Time (Section)	0:11.32	2 (L800)		(Apprer	ntice Riders Only) - 1200m		
Top Speed [km/h] (Section)	66.1 (L	.800)	RACINGSA	2	Murray Bridge Racing Club		
Race State	Finish	ed		Track Rating: So			
Section	Overall	L1000	L800	L600	L400	L200	
Section Times	1:13.42 [13] (0:15.25)	0:58.17 [15] (0:11.36)	0:46.81 [15] (0:11.32)	0:35.49 [15] (0:11.77)	0:23.72 [15] (0:11.48)	0:12.24 [14] (0:12.24)	
Average Speed [km/h]	47.3	63.4	64.3	61.6	62.6	58.9	
Top Speed [km/h]	61.2	65.2	66.1	62.7	64.0	60.6	
Avg. Dist. to Rail [m]	3.3	0.6	3.6	1.3	2.4	6.3	
Avg. Stride Freq. [Hz]	2.2	2.4	2.4	2.3	2.3	2.2	
Avg. Stride Length [m]	5.9	7.5	7.6	7.4	7.5	7.2	





Report Created: Wed 20 March 2024 17:54:45 GMT+11 (Note: Timing is based on positional data)

[] Ranking at each section and finish

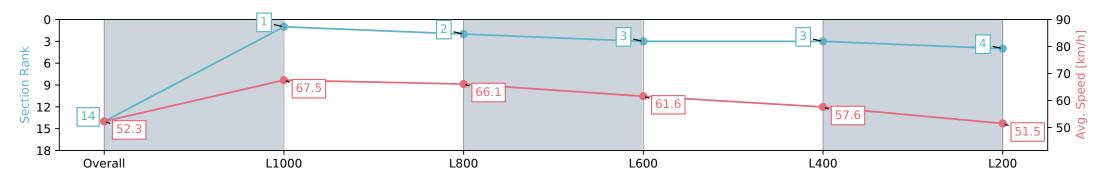
-:--- No data available at this section

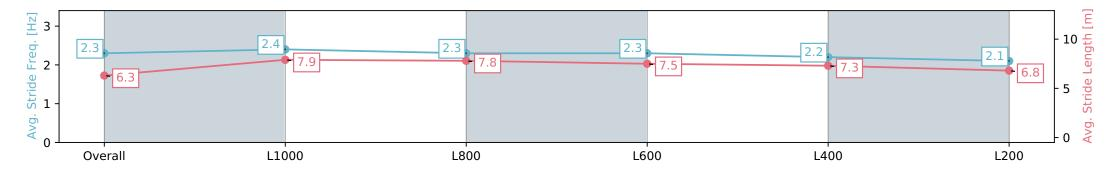
NA No data available



Page 15/17

Horse/Jockey Name	FAMOU	JS PRINCE		Thomas Farms RC Murray Bridge SA - Professional			
Finish Rank	Rank 14			Race 6: SA Heat – National Apprentice Race Series - Leg 2		×	
astest Section Time (Section) 0:10.68 (L1000)		The second s	(Appren				
Top Speed [km/h] (Section)	op Speed [km/h] (Section) 68.7 (L800)		RACINGSA	20	Murray Bridge Racing Club		
Race State	ce State Finished			Track Rating: Soft 5, Weather: Fine, Rail Position: +3m			
Section	Overall	L1000	L800	L600	L400	L200	
Section Times	1:13.89 [14] (0:13.78)	1:00.11 [1] (0:10.68)	0:49.43 [2] (0:11.07)	0:38.36 [3] (0:11.90)	0:26.46 [3] (0:12.48)	0:13.98 [4] (0:13.98)	
Average Speed [km/h]	52.3	67.5	66.1	61.6	57.6	51.5	
Top Speed [km/h]	67.5	68.1	68.7	63.8	59.2	55.2	
Avg. Dist. to Rail [m]	8.4	2.4	5.7	3.8	5.0	5.6	
Avg. Stride Freq. [Hz]	2.3	2.4	2.3	2.3	2.2	2.1	
Avg. Stride Length [m]	6.3	7.9	7.8	7.5	7.3	6.8	





Report Created: Wed 20 March 2024 17:54:48 GMT+11 (Note: Timing is based on positional data)

[] Ranking at each section and finish

-:--- No data available at this section

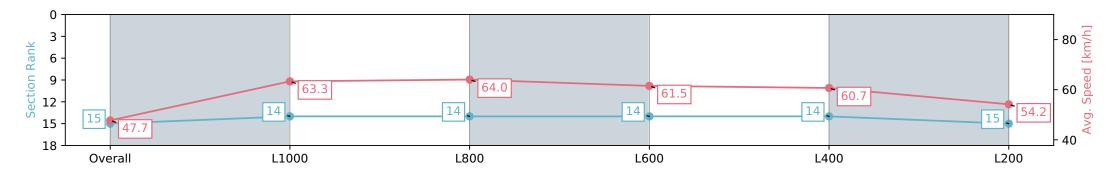
NA No data available

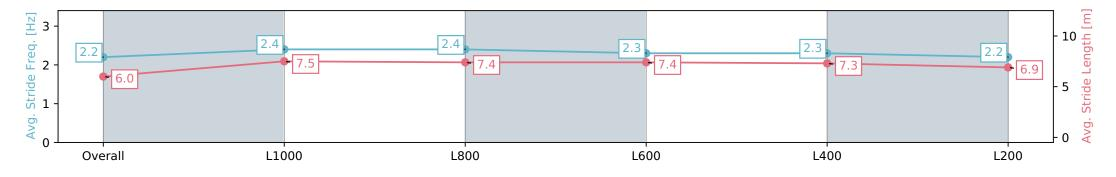


Page 16/17

Duefeesterel

Horse/Jockey Name MIDNIGHT RUSH				Thomas Farms RC	C Murray Bridge SA - Professional		
Finish Rank 15					Race 6: SA Heat – National Apprentice Race Series - Leg 2		
Fastest Section Time (Section)0:11.36 (L800)			The second se	(Appren	(Apprentice Riders Only) - 1200m		
Top Speed [km/h] (Section)	o Speed [km/h] (Section) 67.0 (L800)			20	20 March 2024 - 4:44PM		
Race State	Finish	ed		Track Rating: Sof	Track Rating: Soft 5, Weather: Fine, Rail Position: +3m		
Section	Overall	L1000	L800	L600	L400	L200	
Section Times	1:14.71 [15] (0:15.07)	0:59.64 [14] (0:11.37)	0:48.27 [14] (0:11.36)	0:36.91 [14] (0:11.73)	0:25.18 [14] (0:11.88)	0:13.30 [15] (0:13.30)	
Average Speed [km/h]	47.7	63.3	64.0	61.5	60.7	54.2	
Top Speed [km/h]	60.2	65.7	67.0	63.0	62.0	57.8	
Avg. Dist. to Rail [m]	3.0	2.7	2.6	1.1	1.0	0.7	
Avg. Stride Freq. [Hz]	2.2	2.4	2.4	2.3	2.3	2.2	
Avg. Stride Length [m]	6.0	7.5	7.4	7.4	7.3	6.9	





Report Created: Wed 20 March 2024 17:54:51 GMT+11 (Note: Timing is based on positional data)

Ranking at each section and finish []

No data available at this section -----

No data available NA

