

Thomas Farms RC Murray Bridge SA

Race 4: Kilkee Poly Products Colts, Geldings & Entires Maiden Plate -

1200m



26 January 2024 - 2:14PM

Track Rating: Soft 7, Weather: Overcast, Rail Position: +9m 1000m-W/Post, +6m 1200

Chute, True Remainder

Section Field Time	es						Overall 1:12.76 (0:14.11)	L1000 0:58.65 (0:10.88)	L800 0:47.78 (0:11.15)	L600 0:36.62 (0:11.63)	L400 0:24.99 (0:12.14)	L200 0:12.85 (0:12.85)		
Position	#	Horse/Jockey	Barrier	Top Speed [km/h]	Fastest Section	First 400m							Margin	From Winner [m]
1	8	APACHE DISCREET	17	67.7	0:10.84	0:25.43	1:12.76	0:58.17 [6]	0:47.33 [5]	0:36.14 [7]	0:24.44 [3]	0:12.74 [2]	1:12.76	
		Lachlan Neindorf		800-600	1000-800		(0:14.59)	(0:10.84)	(0:11.19)	(0:11.70)	(0:11.70)	(0:12.74)		
2	14	ZANTHRON	15	68.4	0:10.88	0:24.98	1:13.33	0:59.23 [1]	0:48.35 [1]	0:37.20 [1]	0:25.56 [1]	0:13.43 [1]	3.5L	-6
		Jason Holder		1200-1000	1000-800		(0:14.10)	(0:10.88)	(0:11.15)	(0:11.63)	(0:12.14)	(0:13.43)		
3	18	GILDED AGE	8	68.3	0:11.00	0:25.75	1:13.34	0:58.59 [9]	0:47.59 [9]	0:36.45 [9]	0:24.68 [9]	0:12.83 [5]	3.6L	-3
		Jeffrey Maund		1000-800	1000-800		(0:14.75)	(0:11.00)	(0:11.14)	(0:11.77)	(0:11.85)	(0:12.83)		
4	11	MOON TREATY	4	67.2	0:10.97	0:25.84	1:13.48	0:58.61 [10]	0:47.64 [10]	0:36.46 [10]	0:24.81 [10]	0:12.73 [7]	4.4L	-3
		Todd Pannell		800-600	1000-800		(0:14.87)	(0:10.97)	(0:11.18)	(0:11.65)	(0:12.08)	(0:12.73)		
5	9	ASTRODEAN	3	68.6	0:10.98	0:25.71	1:13.63	0:58.90 [8]	0:47.92 [8]	0:36.84 [8]	0:25.08 [7]	0:13.02 [6]	5.3L	-5
		Alana Livesey		800-600	1000-800		(0:14.73)	(0:10.98)	(0:11.08)	(0:11.76)	(0:12.06)	(0:13.02)		
6	13	THE JOURNO	5	67.1	0:11.13	0:26.10	1:13.66	0:58.73 [11]	0:47.56 [13]	0:36.43 [11]	0:24.89 [11]	0:13.24 [4]	5.5L	-5
		Jacob Opperman		800-600	800-600		(0:14.93)	(0:11.17)	(0:11.13)	(0:11.54)	(0:11.65)	(0:13.24)		
7	7	ZION'S GATE	13	68.4	0:10.79	0:25.16	1:13.86	0:59.49 [3]	0:48.70 [2]	0:37.57 [2]	0:25.82 [2]	0:13.45 [3]	6.8L	-3
		Justin Potter		800-600	1000-800		(0:14.37)	(0:10.79)	(0:11.12)	(0:11.76)	(0:12.37)	(0:13.45)		
8	10	KNIGHT DANCER	6	68.3	0:10.97	0:25.52	1:14.18	0:59.63 [5]	0:48.66 [6]	0:37.60 [5]	0:25.82 [4]	0:13.24 [8]	8.7L	-5
		Alice Lindsay		1000-800	1000-800		(0:14.55)	(0:10.97)	(0:11.06)	(0:11.78)	(0:12.57)	(0:13.24)		
9	4	MASTER OF CEREMONY	2	67.5	0:10.82	0:25.54	1:14.44	0:59.72 [7]	0:48.90 [7]	0:37.83 [6]	0:25.85 [8]	0:13.28 [10]	10.3L	-8
		Nigel Seymour		1000-800	1000-800		(0:14.72)	(0:10.82)	(0:11.07)	(0:11.98)	(0:12.56)	(0:13.28)		
10	17	COLUMBIAN SPICE	16	66.2	0:11.01	0:26.00	1:14.91	0:59.92 [13]	0:48.91 [12]	0:37.44 [12]	0:25.27 [12]	0:12.96 [12]	13.2L	-1
		Dylan Caboche		1000-800	1000-800		(0:14.99)	(0:11.01)	(0:11.47)	(0:12.17)	(0:12.31)	(0:12.96)		

Scratched: Crown And Anchor (#2), Iconic Missile (#3), The Big Chunk (#5), Overstated (#12), Grogu (#16)

Report Created: Fri 26 January 2024 14:57:32 GMT+11 (Note: Timing is based on positional data)

- [] Position in running at each section and finish #
- -:--.- No data available at this section
- # Saddle cloth numberBackground shading for fastest section

NA No data available

on

Page 1/15





Thomas Farms RC Murray Bridge SA

Race 4: Kilkee Poly Products Colts, Geldings & Entires Maiden Plate -

1200m



26 January 2024 - 2:14PM

Track Rating: Soft 7, Weather: Overcast, Rail Position: +9m 1000m-W/Post, +6m 1200

Chute, True Remainder

Section Field Time	es						Overall 1:12.76 (0:14.11)	L1000 0:58.65 (0:10.88)	L800 0:47.78 (0:11.15)	L600 0:36.62 (0:11.63)	L400 0:24.99 (0:12.14)	L200 0:12.85 (0:12.85)		
Position	#	Horse/Jockey	Barrier	Top Speed [km/h]	Fastest Section	First 400m							Margin	From Winner [m]
11	6	THE CREED	18	67.5	0:10.81	0:25.34	1:14.94	1:00.41 [4]	0:49.60 [4]	0:38.40 [4]	0:26.53 [6]	0:13.83 [9]	13.3L	-4
		Kayla Crowther		1000-800	1000-800		(0:14.53)	(0:10.81)	(0:11.20)	(0:11.87)	(0:12.70)	(0:13.83)		
12	15	RHINESTONE RORY	7	67.0	0:10.91	0:25.24	1:15.29	1:00.96 [2]	0:50.05 [3]	0:38.86 [3]	0:26.88 [5]	0:13.92 [11]	15.5L	-7
		Callan Murray		1000-800	1000-800		(0:14.33)	(0:10.91)	(0:11.19)	(0:11.98)	(0:12.96)	(0:13.92)		
13	1	BED ROCK CITY	14	67.1	0:11.02	0:25.99	1:15.84	1:00.87 [12]	0:49.85 [11]	0:38.15 [13]	0:26.01 [13]	0:13.59 [13]	18.9L	-2
		Kelsey Hannan		1000-800	1000-800		(0:14.97)	(0:11.02)	(0:11.70)	(0:12.14)	(0:12.42)	(0:13.59)		

Scratched: Crown And Anchor (#2), Iconic Missile (#3), The Big Chunk (#5), Overstated (#12), Grogu (#16)

Report Created: Fri 26 January 2024 14:57:32 GMT+11 (Note: Timing is based on positional data)

#

- [] Position in running at each section and finish
- -:--- No data available at this section

NA No data available

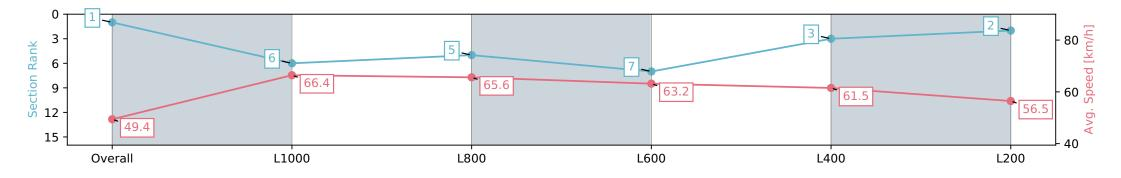
Background shading for fastest section

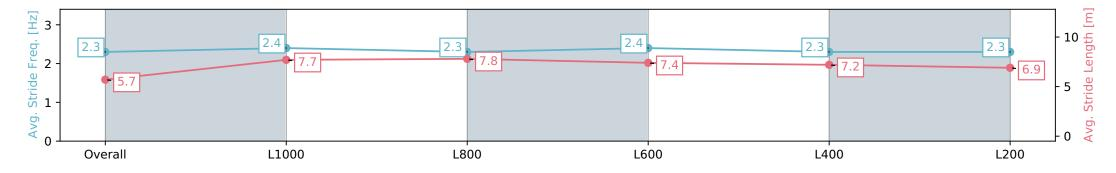
Saddle cloth number



Page 2/15

Horse/Jockey Name	APAC	HE DISCREET		Thomas Farms RC			
Finish Rank	1				y Products Colts, Geldings & Entires laiden Plate - 1200m		
Fastest Section Time (Section)	0:10.84	4 (L1000)	the second se		Murray Bridge Racing Club		
Top Speed [km/h] (Section)	67.7 (L	-800)	RACINGSA		26 January 2024 - 2:14PM		
Race State	Finish	ed		Track Rating: Soft 7, Weather: Overcast, Rail Position: +9m 1000m- W/Post, +6m 1200 Chute, True Remainder			
Section	Overall	L1000	L800	L600	L400	L200	
Section Times	1:12.76 [1] (0:14.59)	0:58.17 [6] (0:10.84)	0:47.33 [5] (0:11.19)	0:36.14 [7] (0:11.70)	0:24.44 [3] (0:11.70)	0:12.74 [2] (0:12.74)	
Average Speed [km/h]	49.4	66.4	65.6	63.2	61.5	56.5	
Top Speed [km/h]	66.7	67.1	67.7	63.9	63.8	59.8	
Avg. Dist. to Rail [m]	5.4	0.5	4.8	6.3	10.4	12.5	
Avg. Stride Freq. [Hz]	2.3	2.4	2.3	2.4	2.3	2.3	
Avg. Stride Length [m]	5.7	7.7	7.8	7.4	7.2	6.9	





Report Created: Fri 26 January 2024 14:57:35 GMT+11 (Note: Timing is based on positional data)

[] Ranking at each section and finish

-:--- No data available at this section

NA No data available



Page 3/15

Horse/Jockey Name	ZA	NTHRON			Thomas
Finish Rank	2				Race 4
Fastest Section Time (Section)	0:1	0.88 (L1000)		The second	
Top Speed [km/h] (Section)	68.	4 (Overall)		RACINGSA	
Race State	Fin	ished			Track Rati
Section	Overall	L1000	L800		L600

Thomas Farms RC Murray Bridge SA - Professional

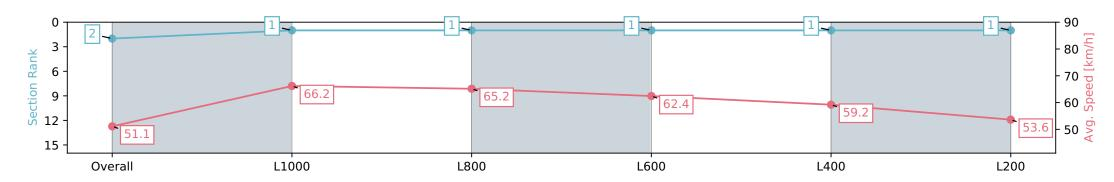
Race 4: Kilkee Poly Products Colts, Geldings & Entires Maiden Plate - 1200m

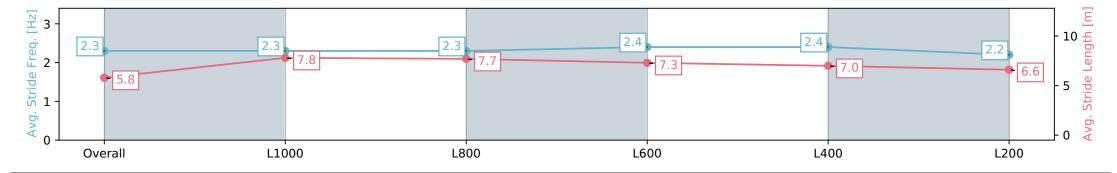
26 January 2024 - 2:14PM



Track Rating: Soft 7, Weather: Overcast, Rail Position: +9m 1000m-W/Post, +6m 1200 Chute, True Remainder

Section	Overall	L1000	L800	L600	L400	L200
Section Times	1:13.33 [2] (0:14.10)	0:59.23 [1] (0:10.88)	0:48.35 [1] (0:11.15)	0:37.20 [1] (0:11.63)	0:25.56 [1] (0:12.14)	0:13.43 [1] (0:13.43)
Average Speed [km/h]	51.1	66.2	65.2	62.4	59.2	53.6
Top Speed [km/h]	68.4	68.2	67.2	64.4	62.2	56.2
Avg. Dist. to Rail [m]	4.2	1.9	2.6	2.0	3.1	4.3
Avg. Stride Freq. [Hz]	2.3	2.3	2.3	2.4	2.4	2.2
Avg. Stride Length [m]	5.8	7.8	7.7	7.3	7.0	6.6





Report Created: Fri 26 January 2024 14:57:38 GMT+11 (Note: Timing is based on positional data)

[] Ranking at each section and finish

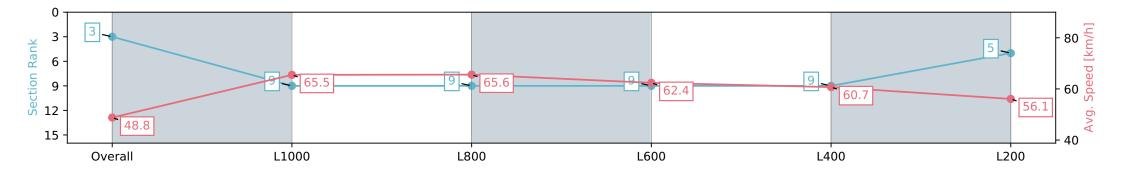
-:--- No data available at this section

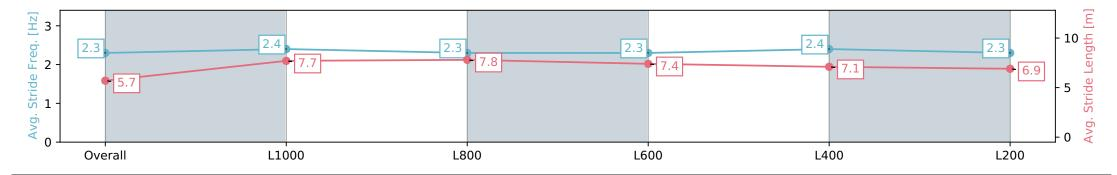
NA No data available



Page 4/15

Horse/Jockey Name	GILDED	AGE		Thomas Farms RC	Murray Bridge SA - Professional		
Finish Rank	3				Race 4: Kilkee Poly Products Colts, Geldings & Entires		
Fastest Section Time (Section)	0:11.00	(L1000)		Maiden Plate - 1200m			
Top Speed [km/h] (Section)	68.3 (L1	1000)	RACINGSA		26 January 2024 - 2:14PM		
Race State	Finishe	Finished			Track Rating: Soft 7, Weather: Overcast, Rail Position: +9m 1000m- W/Post, +6m 1200 Chute, True Remainder		
Section	Overall	L1000	L800	L600	L400	L200	
Section Times	1:13.34 [3] (0:14.75)	0:58.59 [9] (0:11.00)	0:47.59 [9] (0:11.14)	0:36.45 [9] (0:11.77)	0:24.68 [9] (0:11.85)	0:12.83 [5] (0:12.83)	
Average Speed [km/h]	48.8	65.5	65.6	62.4	60.7	56.1	
Top Speed [km/h]	65.6	68.3	68.3	64.3	62.5	59.2	
Avg. Dist. to Rail [m]	2.1	1.2	3.6	5.3	8.1	7.0	
Avg. Stride Freq. [Hz]	2.3	2.4	2.3	2.3	2.4	2.3	
Avg. Stride Length [m]	5.7	7.7	7.8	7.4	7.1	6.9	





Report Created: Fri 26 January 2024 14:57:41 GMT+11 (Note: Timing is based on positional data)

[] Ranking at each section and finish

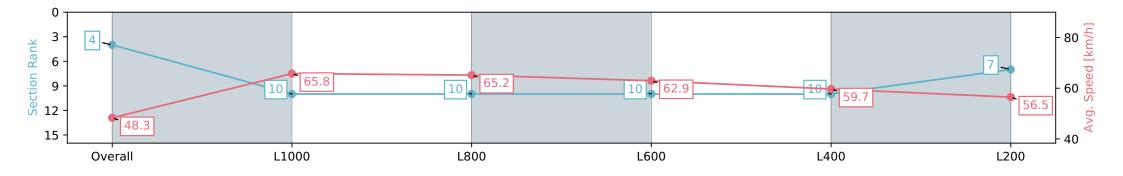
-:--- No data available at this section

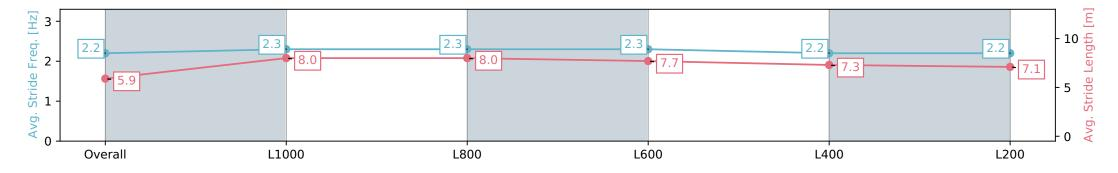
NA No data available



Page 5/15

Horse/Jockey Name	MOON	TREATY		Thomas Farms RC	Murray Bridge SA - Professional		
Finish Rank	4				Products Colts, Geldings & Entires		
Fastest Section Time (Section)	0:10.97	7 (L1000)			aiden Plate - 1200m		
Top Speed [km/h] (Section)	67.2 (L	67.2 (L800)			26 January 2024 - 2:14PM		
Race State	Finishe	Finished		Track Rating: Soft 7, Weather: Overcast, Rail Position: +9m 1000m- W/Post, +6m 1200 Chute, True Remainder		Murray Bridge Racing Club	
Section	Overall	L1000	L800	L600	L400	L200	
Section Times	1:13.48 [4] (0:14.87)	0:58.61 [10] (0:10.97)	0:47.64 [10] (0:11.18)	0:36.46 [10] (0:11.65)	0:24.81 [10] (0:12.08)	0:12.73 [7] (0:12.73)	
Average Speed [km/h]	48.3	65.8	65.2	62.9	59.7	56.5	
Top Speed [km/h]	65.1	66.7	67.2	64.4	62.8	58.7	
Avg. Dist. to Rail [m]	1.8	2.0	3.9	4.4	6.1	3.6	
Avg. Stride Freq. [Hz]	2.2	2.3	2.3	2.3	2.2	2.2	
Avg. Stride Length [m]	5.9	8.0	8.0	7.7	7.3	7.1	





Report Created: Fri 26 January 2024 14:57:44 GMT+11 (Note: Timing is based on positional data)

[] Ranking at each section and finish

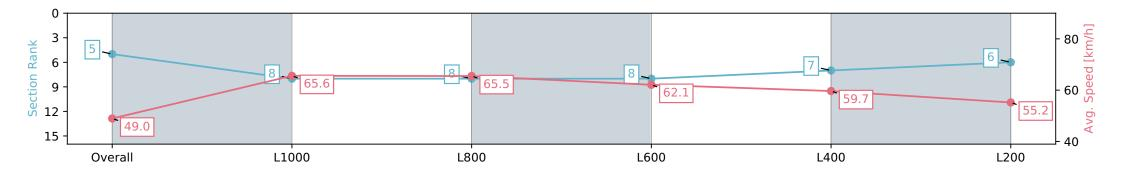
-:--- No data available at this section

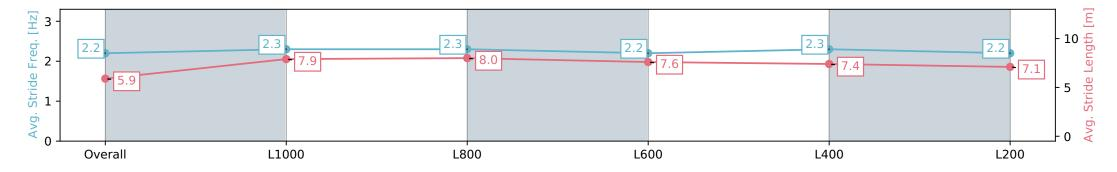
NA No data available



Page 6/15

Horse/Jockey Name	ASTRO	DEAN		Thomas Farms R	C Murray Bridge SA - Professional	
Finish Rank	5				y Products Colts, Geldings & Entires Iaiden Plate - 1200m	
Fastest Section Time (Section)	0:10.98	B (L1000)	The second se			
Top Speed [km/h] (Section)	68.6 (L	800)	RACINGSA	26	5 January 2024 - 2:14PM	Murray Bridge Racing Club
Race State	Finishe	ed			/eather: Overcast, Rail Position: +9m 1000m- 6m 1200 Chute, True Remainder	
Section	Overall	L1000	L800	L600	L400	L200
Section Times	1:13.63 [5] (0:14.73)	0:58.90 [8] (0:10.98)	0:47.92 [8] (0:11.08)	0:36.84 [8] (0:11.76)	0:25.08 [7] (0:12.06)	0:13.02 [6] (0:13.02)
Average Speed [km/h]	49.0	65.6	65.5	62.1	59.7	55.2
Top Speed [km/h]	66.2	67.7	68.6	64.7	61.6	57.3
Avg. Dist. to Rail [m]	2.8	2.1	2.5	3.3	6.1	5.9
Avg. Stride Freq. [Hz]	2.2	2.3	2.3	2.2	2.3	2.2
Avg. Stride Length [m]	5.9	7.9	8.0	7.6	7.4	7.1





Report Created: Fri 26 January 2024 14:57:47 GMT+11 (Note: Timing is based on positional data)

Ranking at each section and finish []

No data available at this section -----

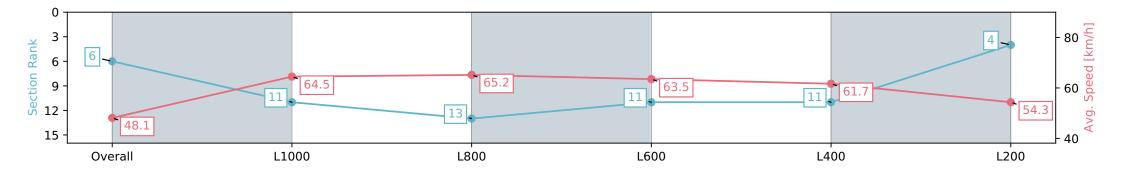
No data available NA

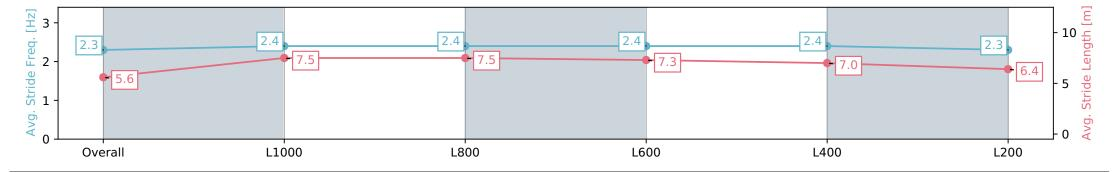


Page 7/15



Horse/Jockey Name Finish Rank Fastest Section Time (Section) Top Speed [km/h] (Section) Race State	6		RACINGSA	Race 4: Kilkee Poly Ma 26 . Track Rating: Soft 7, We	C Murray Bridge SA - Professional ly Products Colts, Geldings & Entires Maiden Plate - 1200m 5 January 2024 - 2:14PM Jeather: Overcast, Rail Position: +9m 1000m- 6m 1200 Chute, True Remainder	Murray Bridge Racing Club
Section	Overall	L1000	L800	L600	L400	L200
Section Times	1:13.66 [6] (0:14.93)	0:58.73 [11] (0:11.17)	0:47.56 [13] (0:11.13)	0:36.43 [11] (0:11.54)	0:24.89 [11] (0:11.65)	0:13.24 [4] (0:13.24)
Average Speed [km/h]	48.1	64.5	65.2	63.5	61.7	54.3
Top Speed [km/h]	66.0	66.5	67.1	64.6	63.7	59.2
Avg. Dist. to Rail [m]	1.2	0.6	2.2	4.1	9.9	8.1
Avg. Stride Freq. [Hz]	2.3	2.4	2.4	2.4	2.4	2.3
Avg. Stride Length [m]	5.6	7.5	7.5	7.3	7.0	6.4





Report Created: Fri 26 January 2024 14:57:50 GMT+11 (Note: Timing is based on positional data)

Ranking at each section and finish []

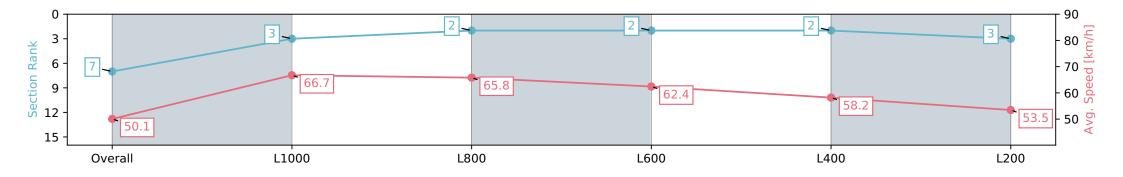
No data available at this section -0----

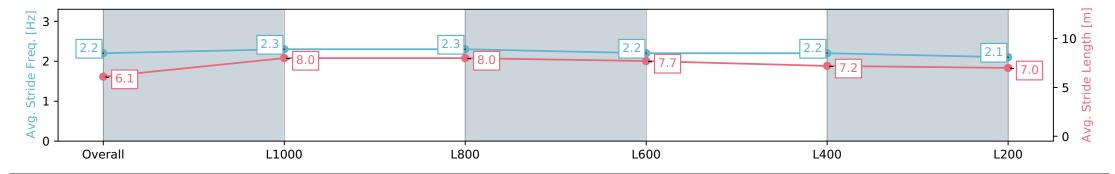
No data available NA



Page 8/15

Horse/Jockey Name	ZION'S	GATE		Thomas Farms RC	C Murray Bridge SA - Professional		
Finish Rank	7				y Products Colts, Geldings & Entires		
Fastest Section Time (Section)	0:10.79	9 (L1000)	Maiden Plate - 1200m				
Top Speed [km/h] (Section)	68.4 (L8	800)	RACINGSA		January 2024 - 2:14PM	Murray Bridge Racing Club	
Race State	Finishe	Finished		Track Rating: Soft 7, Weather: Overcast, Rail Position: +9m 1000m- W/Post, +6m 1200 Chute, True Remainder			
Section	Overall	L1000	L800	L600	L400	L200	
Section Times	1:13.86 [7] (0:14.37)	0:59.49 [3] (0:10.79)	0:48.70 [2] (0:11.12)	0:37.57 [2] (0:11.76)	0:25.82 [2] (0:12.37)	0:13.45 [3] (0:13.45)	
Average Speed [km/h]	50.1	66.7	65.8	62.4	58.2	53.5	
Top Speed [km/h]	65.5	68.3	68.4	64.3	60.6	55.6	
Avg. Dist. to Rail [m]	3.4	0.8	4.3	4.6	6.4	6.7	
Avg. Stride Freq. [Hz]	2.2	2.3	2.3	2.2	2.2	2.1	
Avg. Stride Length [m]	6.1	8.0	8.0	7.7	7.2	7.0	





Report Created: Fri 26 January 2024 14:57:52 GMT+11 (Note: Timing is based on positional data)

Ranking at each section and finish []

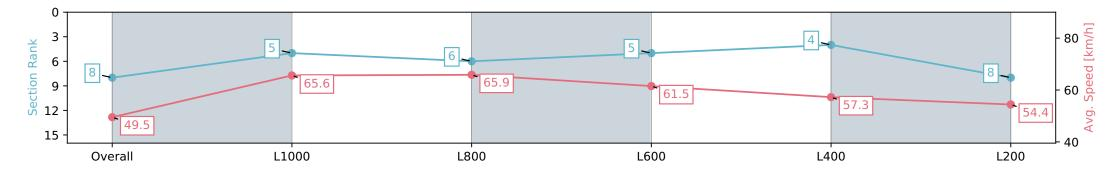
No data available at this section -0----

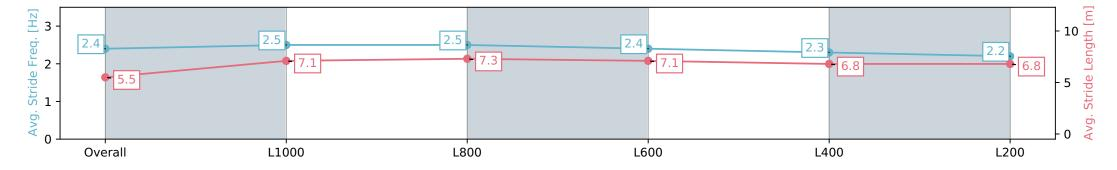
No data available NA



Page 9/15

Horse/Jockey Name	KNIGH	IT DANCER		Thomas Farms RC Murray Bridge SA - Professional			
Finish Rank	8			Race 4: Kilkee Poly Products Colts, Geldings & Entires Maiden Plate - 1200m		×	
Fastest Section Time (Section)	0:10.9	7 (L1000)	- The second				
Top Speed [km/h] (Section)	68.3 (L	.1000)	RACINGSA	26	Murray Bridge Racing Club		
Race State		ed		Track Rating: Soft 7, W W/Post, +6			
Section	Overall	L1000	L800	L600	L400	L200	
Section Times	1:14.18 [8] (0:14.55)	0:59.63 [5] (0:10.97)	0:48.66 [6] (0:11.06)	0:37.60 [5] (0:11.78)	0:25.82 [4] (0:12.57)	0:13.24 [8] (0:13.24)	
Average Speed [km/h]	49.5	65.6	65.9	61.5	57.3	54.4	
Top Speed [km/h]	65.9	68.3	67.8	63.6	59.9	55.6	
Avg. Dist. to Rail [m]	2.1	2.0	3.1	2.3	3.9	3.4	
Avg. Stride Freq. [Hz]	2.4	2.5	2.5	2.4	2.3	2.2	
Avg. Stride Length [m]	5.5	7.1	7.3	7.1	6.8	6.8	





Report Created: Fri 26 January 2024 14:57:56 GMT+11 (Note: Timing is based on positional data)

Ranking at each section and finish []

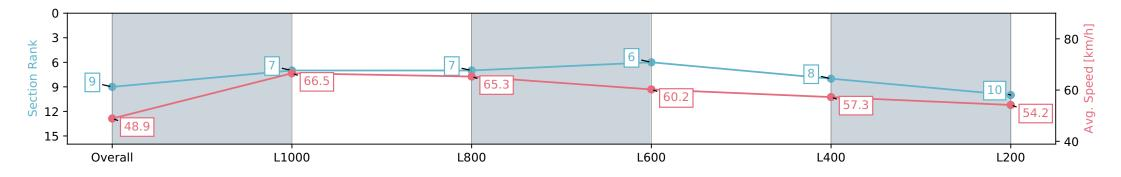
No data available at this section -----

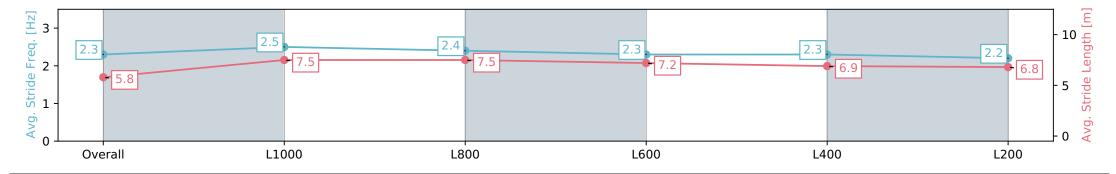
No data available NA



Page 10/15

Horse/Jockey Name	MASTE	ER OF CEREMONY		Thomas Farms RC			
Finish Rank	9				Race 4: Kilkee Poly Products Colts, Geldings & Entires Maiden Plate - 1200m		
Fastest Section Time (Section)	0:10.82	2 (L1000)	The second se		Murray Bridge Racing Club		
Top Speed [km/h] (Section)	67.5 (L:	.1000)	RACINGSA		26 January 2024 - 2:14PM		
Race State	Finishe	ed		Track Rating: Soft 7, We W/Post, +6			
Section	Overall	L1000	L800	L600	L400	L200	
Section Times	1:14.44 [9] (0:14.72)	0:59.72 [7] (0:10.82)	0:48.90 [7] (0:11.07)	0:37.83 [6] (0:11.98)	0:25.85 [8] (0:12.56)	0:13.28 [10] (0:13.28)	
Average Speed [km/h]	48.9	66.5	65.3	60.2	57.3	54.2	
Top Speed [km/h]	67.0	67.5	67.4	62.6	59.2	55.6	
Avg. Dist. to Rail [m]	4.1	3.3	1.2	0.9	2.6	2.4	
Avg. Stride Freq. [Hz]	2.3	2.5	2.4	2.3	2.3	2.2	
Avg. Stride Length [m]	5.8	7.5	7.5	7.2	6.9	6.8	





Report Created: Fri 26 January 2024 14:57:59 GMT+11 (Note: Timing is based on positional data)

Ranking at each section and finish []

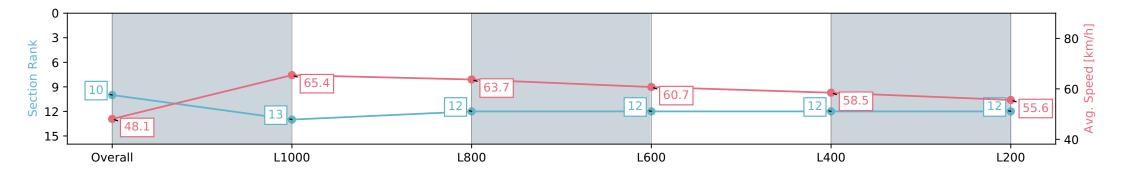
No data available at this section -----

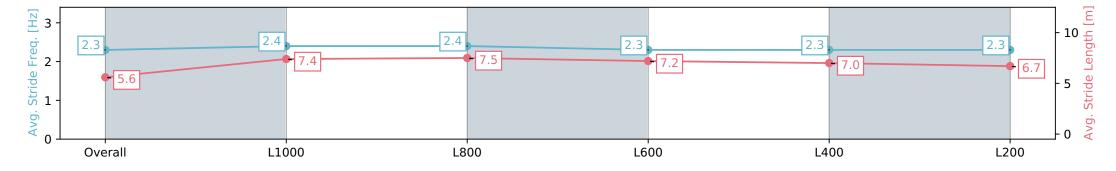
No data available NA



Page 11/15

Horse/Jockey Name	COLUN	MBIAN SPICE		Thomas Farms RC Murray Bridge SA - Professional		
Finish Rank	10			Race 4: Kilkee Poly Products Colts, Geldings & Entires Maiden Plate - 1200m		Murray Bridge Racing Club
Fastest Section Time (Section)	0:11.01	L (L1000)	The second se			
Top Speed [km/h] (Section)	66.2 (L1	1000)	RACINGSA		26 January 2024 - 2:14PM	
Race State	Finishe	ed		Track Rating: Soft 7, Weather: Overcast, Rail Position: +9m 1000m- W/Post, +6m 1200 Chute, True Remainder		
Section	Overall	L1000	L800	L600	L400	L200
Section Times	1:14.91 [10] (0:14.99)	0:59.92 [13] (0:11.01)	0:48.91 [12] (0:11.47)	0:37.44 [12] (0:12.17)	0:25.27 [12] (0:12.31)	0:12.96 [12] (0:12.96)
Average Speed [km/h]	48.1	65.4	63.7	60.7	58.5	55.6
Top Speed [km/h]	65.7	66.2	65.6	62.2	60.5	57.5
Avg. Dist. to Rail [m]	3.6	0.8	4.4	6.2	8.9	7.8
Avg. Stride Freq. [Hz]	2.3	2.4	2.4	2.3	2.3	2.3
Avg. Stride Length [m]	5.6	7.4	7.5	7.2	7.0	6.7





Report Created: Fri 26 January 2024 14:58:01 GMT+11 (Note: Timing is based on positional data)

[] Ranking at each section and finish

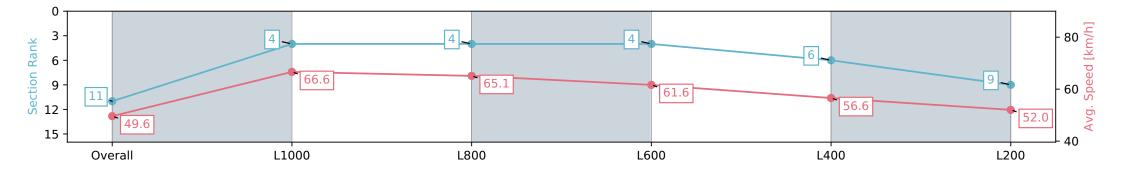
-:--- No data available at this section

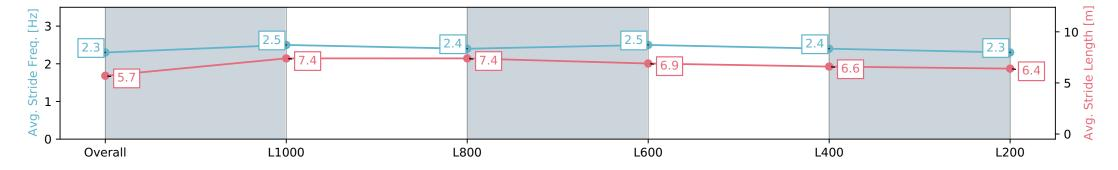
NA No data available



Page 12/15

Horse/Jockey Name	THE CR	REED		Thomas Farms RC Murray Bridge SA - Professional		
Finish Rank	11			Race 4: Kilkee Poly Products Colts, Geldings & Entires Maiden Plate - 1200m		A CONTRACTOR
Fastest Section Time (Section)0:10.81 (L1000)Top Speed [km/h] (Section)67.5 (L1000)Race StateFinished		. (L1000)	The second se			
		RACINGSA	26 January 2024 - 2:14PM CINGSA Track Rating: Soft 7, Weather: Overcast, Rail Position: +9m 1000m- W/Post, +6m 1200 Chute, True Remainder		Murray Bridge Racing Club n-	
		hed				
Section	Overall	L1000	L800	L600	L400	L200
Section Times	1:14.94 [11] (0:14.53)	1:00.41 [4] (0:10.81)	0:49.60 [4] (0:11.20)	0:38.40 [4] (0:11.87)	0:26.53 [6] (0:12.70)	0:13.83 [9] (0:13.83)
Average Speed [km/h]	49.6	66.6	65.1	61.6	56.6	52.0
Top Speed [km/h]	66.3	67.5	67.1	63.8	59.2	54.4
Avg. Dist. to Rail [m]	6.5	0.9	4.0	3.7	5.6	5.0
Avg. Stride Freq. [Hz]	2.3	2.5	2.4	2.5	2.4	2.3
Avg. Stride Length [m]	5.7	7.4	7.4	6.9	6.6	6.4





Report Created: Fri 26 January 2024 14:58:04 GMT+11 (Note: Timing is based on positional data)

[] Ranking at each section and finish

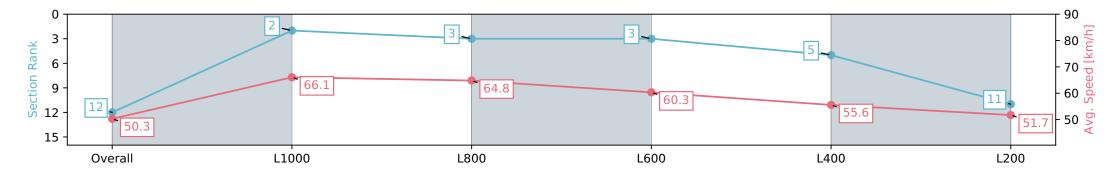
-:--- No data available at this section

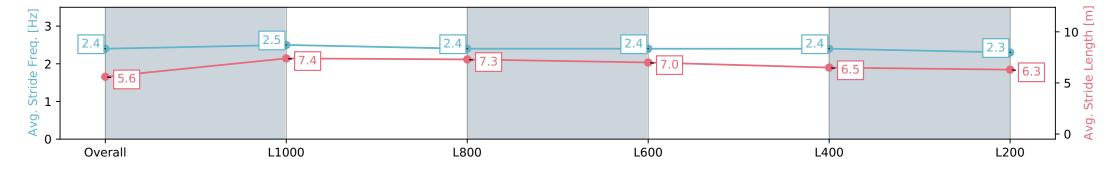
NA No data available



Page 13/15

Horse/Jockey Name RHINESTONE RORY				Thomas Farms RC Murray Bridge SA - Professional			
Finish Rank	Rank 12				Race 4: Kilkee Poly Products Colts, Geldings & Entires Maiden Plate - 1200m		
Fastest Section Time (Section)0:10.91 (L1000)		The second second					
Top Speed [km/h] (Section) 67.0 (L1000)		RACINGSA		6 January 2024 - 2:14PM	Murray Bridge Racing Club		
Race State	Finished			Track Rating: Soft 7, Weather: Overcast, Rail Position: +9m 1000m- W/Post, +6m 1200 Chute, True Remainder			
Section	Overall	L1000	L800	L600	L400	L200	
Section Times	1:15.28 [12] (0:14.33)	1:00.96 [2] (0:10.91)	0:50.05 [3] (0:11.19)	0:38.86 [3] (0:11.98)	0:26.88 [5] (0:12.96)	0:13.92 [11] (0:13.92)	
Average Speed [km/h]	50.3	66.1	64.8	60.3	55.6	51.7	
Top Speed [km/h]	66.9	67.0	66.8	62.7	58.5	53.4	
Avg. Dist. to Rail [m]	1.6	2.2	2.6	1.2	3.0	3.3	
Avg. Stride Freq. [Hz]	2.4	2.5	2.4	2.4	2.4	2.3	
Avg. Stride Length [m]	5.6	7.4	7.3	7.0	6.5	6.3	





Report Created: Fri 26 January 2024 14:58:07 GMT+11 (Note: Timing is based on positional data)

Ranking at each section and finish []

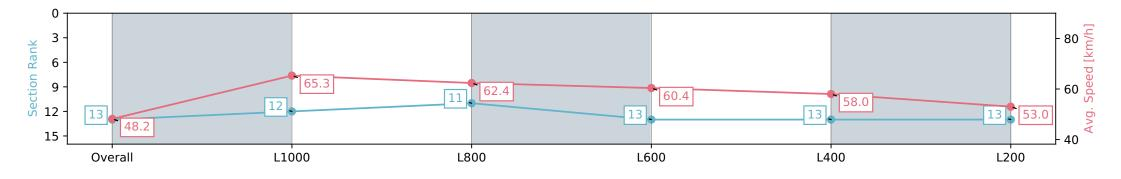
No data available at this section -0----

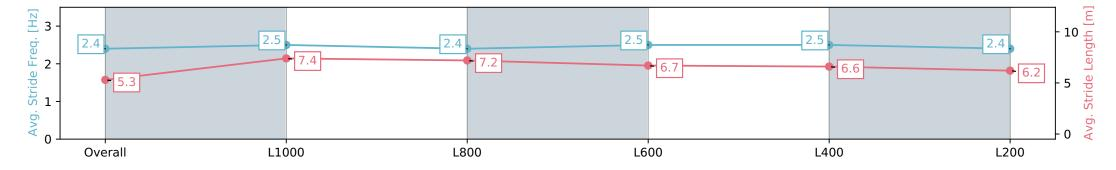
No data available NA



Page 14/15

Horse/Jockey Name	Name BED ROCK CITY			Thomas Farms RC Murray Bridge SA - Professional		
Finish Rank	13		The second se		Race 4: Kilkee Poly Products Colts, Geldings & Entires Maiden Plate - 1200m	
Fastest Section Time (Section)0:11.02 (L1000)			The second s		Murray Bridge Racing Club	
Top Speed [km/h] (Section) 67.1 (L1000)		RACINGSA	26			
Race State Finished			Track Rating: Soft 7, Weather: Overcast, Rail Position: +9m 1000m- W/Post, +6m 1200 Chute, True Remainder			
Section	Overall	L1000	L800	L600	L400	L200
Section Times	1:15.84 [13] (0:14.97)	1:00.87 [12] (0:11.02)	0:49.85 [11] (0:11.70)	0:38.15 [13] (0:12.14)	0:26.01 [13] (0:12.42)	0:13.59 [13] (0:13.59)
Average Speed [km/h]	48.2	65.3	62.4	60.4	58.0	53.0
Top Speed [km/h]	67.0	67.1	64.4	61.8	59.9	56.3
Avg. Dist. to Rail [m]	2.8	0.9	3.7	4.1	5.2	7.7
Avg. Stride Freq. [Hz]	2.4	2.5	2.4	2.5	2.5	2.4
Avg. Stride Length [m]	5.3	7.4	7.2	6.7	6.6	6.2





Report Created: Fri 26 January 2024 14:58:09 GMT+11 (Note: Timing is based on positional data)

Ranking at each section and finish []

No data available at this section -0----

No data available NA



Page 15/15