

Section

**Field Times** 

### **Thomas Farms RC Murray Bridge SA**

### Race 2: Thomas Farms Three-Year-Old Maiden Plate - 1000m

13 January 2024 - 1:09PM

Track Rating: Soft 5, Weather: Overcast, Rail Position: +5m 1000m-W/Post; +2m 1200m

**Chute, True Remainder** Overall L800 L600 L400 L200

0:58.40

0:44.71

0:34.04

0:22.99

0:11.88

							(0:13.69)	(0:10.67)	(0:11.05)	(0:11.11)	(0:11.88)		
Position	#	Horse/Jockey	Barrier	Top Speed [km/h]	Fastest Section	First 400m						Margin	From Winner [m]
1	1	IN MY ROOM	7	70.1	0:10.54	0:24.35	0:58.40	0:44.59 [2]	0:34.05 [1]	0:23.00 [1]	0:11.88 [1]	0:58.40	
		Jake Toeroek		800-600	800-600		(0:13.81)	(0:10.54)	(0:11.05)	(0:11.12)	(0:11.88)		
2	8	BLANC VISAGE	6	69.2	0:10.73	0:24.41	0:59.05	0:45.37 [1]	0:34.64 [2]	0:23.64 [2]	0:12.28 [2]	4.3L	-2
		Dom Tourneur		800-600	800-600		(0:13.68)	(0:10.73)	(0:11.00)	(0:11.35)	(0:12.28)		
3	2	KALBARRI	9	69.1	0:10.79	0:25.01	0:59.24	0:45.02 [11]	0:34.23 [11]	0:23.13 [9]	0:11.79 [6]	5.5L	+1
		Jacob Opperman		800-600	800-600		(0:14.22)	(0:10.79)	(0:11.10)	(0:11.34)	(0:11.79)		
4	10	MAHI MAHI	2	68.6	0:10.71	0:24.68	0:59.74	0:45.77 [3]	0:35.06 [5]	0:24.08 [3]	0:12.59 [3]	8.8L	-1
		Alana Livesey		800-600	800-600		(0:13.97)	(0:10.71)	(0:10.98)	(0:11.49)	(0:12.59)		
5	12	POPSTAR PRINCESS	14	70.7	0:10.61	0:25.00	0:59.87	0:45.48 [13]	0:34.87 [10]	0:23.66 [11]	0:12.15 [9]	9.6L	+4
		Jason Holder		800-600	800-600		(0:14.39)	(0:10.61)	(0:11.21)	(0:11.51)	(0:12.15)		
6	15	HER EXCELLENCY	13	71.1	0:10.68	0:24.70	0:59.97	0:45.95 [8]	0:35.27 [6]	0:24.00 [6]	0:12.71 [4]	10.3L	+6
		Jessica Eaton		800-600	800-600		(0:14.02)	(0:10.68)	(0:11.27)	(0:11.28)	(0:12.71)		
7	6	THE LAST DANCE	15	68.8	0:10.90	0:25.22	0:59.99	0:45.67 [12]	0:34.77 [14]	0:23.25 [14]	0:12.07 [12]	10.4L	+6
		Ben Price		800-600	800-600		(0:14.32)	(0:10.90)	(0:11.52)	(0:11.18)	(0:12.07)		
8	16	SIOUX WARRIOR	11	71.5	0:10.56	0:24.56	1:00.02	0:46.02 [6]	0:35.45 [3]	0:24.27 [4]	0:12.76 [4]	10.6L	+4
		Alice Lindsay		800-600	800-600		(0:14.00)	(0:10.56)	(0:11.18)	(0:11.51)	(0:12.76)		
9	17	PRODIGAL LAD	17	71.1	0:10.71	0:25.10	1:00.09	0:45.70 [14]	0:34.99 [13]	0:23.63 [12]	0:12.21 [10]	11.1L	+8
		Paul Gatt		800-600	800-600		(0:14.39)	(0:10.71)	(0:11.36)	(0:11.42)	(0:12.21)		
10	9	ESTICON	4	69.6	0:10.65	0:24.64	1:00.15	0:46.16 [5]	0:35.51 [4]	0:24.34 [5]	0:12.70 [7]	11.4L	+2
		Will Price		800-600	800-600		(0:13.99)	(0:10.65)	(0:11.17)	(0:11.64)	(0:12.70)		

Scratched: My Crackling (#4), Ok Gerry (#11), Press Express (#13), Alibis (#18)

Report Created: Sat 13 January 2024 13:58:02 GMT+11 (Note: Timing is based on positional data)

Position in running at each section and finish No data available at this section

No data available

Saddle cloth number





Page 1/16

Murray Bridge Racing Club



### **Thomas Farms RC Murray Bridge SA**

### Race 2: Thomas Farms Three-Year-Old Maiden Plate - 1000m

13 January 2024 - 1:09PM



Track Rating: Soft 5, Weather: Overcast, Rail Position: +5m 1000m-W/Post; +2m 1200m **Chute, True Remainder** 

Section Field Time	es						Overall 0:58.40 (0:13.69)	L800 0:44.71 (0:10.67)	L600 0:34.04 (0:11.05)	L400 0:22.99 (0:11.11)	L200 0:11.88 (0:11.88)		
Position	#	Horse/Jockey	Barrier	Top Speed [km/h]	Fastest Section	First 400m						Margin	From Winner [m]
11	14	TAMERICA	12	69.0	0:11.00	0:25.08	1:00.30	0:46.22 [10]	0:35.22 [12]	0:23.76 [13]	0:12.30 [13]	12.4L	+6
		Justin Potter		800-600	800-600		(0:14.08)	(0:11.00)	(0:11.46)	(0:11.46)	(0:12.30)		
12	3	MAGIC FIELD	10	70.1	0:10.82	0:24.80	1:00.33	0:46.35 [4]	0:35.53 [7]	0:24.25 [7]	0:12.81 [8]	12.6L	+4
		Harry Grace		800-600	800-600		(0:13.98)	(0:10.82)	(0:11.28)	(0:11.44)	(0:12.81)		
13	5	RHINESTONE RORY	5	68.9	0:10.76	0:24.81	1:00.55	0:46.50 [9]	0:35.74 [8]	0:24.45 [8]	0:12.66 [11]	14.0L	+1
		Rochelle Milnes		800-600	800-600		(0:14.05)	(0:10.76)	(0:11.28)	(0:11.79)	(0:12.66)		
14	7	BARYNYA	3	68.2	0:10.83	0:24.84	1:00.62	0:46.61 [7]	0:35.78 [9]	0:24.44 [10]	0:12.62 [14]	14.5L	-2
		Teagan Voorham		800-600	800-600		(0:14.01)	(0:10.83)	(0:11.34)	(0:11.82)	(0:12.62)		

Scratched: My Crackling (#4), Ok Gerry (#11), Press Express (#13), Alibis (#18)



Page 2/16

Saddle cloth number

Horse/Jockey Name	IN MY ROOM
Finish Rank	1
Fastest Section Time (Section)	0:10.54 (L800)
Top Speed [km/h] (Section)	70.1 (L800)
Race State	Finished



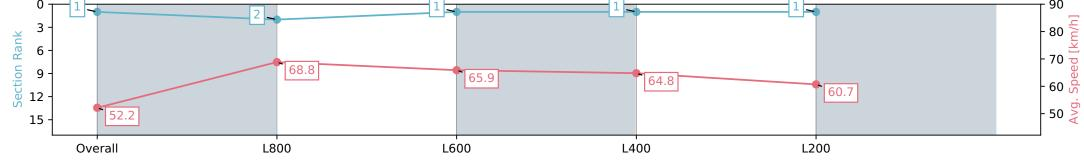
## Race 2: Thomas Farms Three-Year-Old Maiden Plate - 1000m

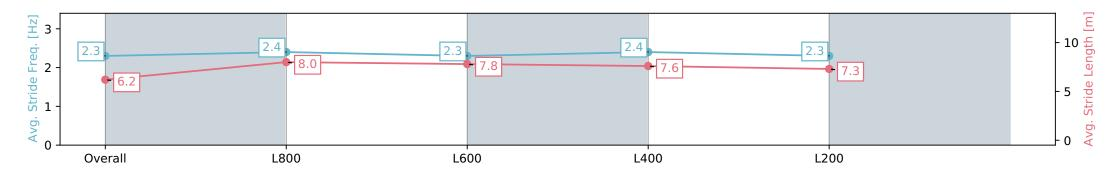
13 January 2024 - 1:09PM





			_	Wir dot, 12m 12ddin driate, 11dd Remaine	
Section	Overall	L1000	L800	L600	L400
Section Times	0:58.40 [1] (0:13.81)	0:44.59 [2] (0:10.54)	0:34.05 [1] (0:11.05)	0:23.00 [1] (0:11.12)	0:11.88 [1] (0:11.88)
Average Speed [km/h]	52.2	68.8	65.9	64.8	60.7
Top Speed [km/h]	68.4	70.1	67.7	66.9	62.7
Avg. Dist. to Rail [m]	2.2	2.8	3.4	6.1	5.3
Avg. Stride Freq. [Hz]	2.3	2.4	2.3	2.4	2.3
Avg. Stride Length [m]	6.2	8.0	7.8	7.6	7.3
0 1	2	1	1	1	90





Report Created: Sat 13 January 2024 13:58:04 GMT+11 (Note: Timing is based on positional data)

[] Ranking at each section and finish

-:--- No data available at this section



Horse/Jockey Name	BLANC VISAGE
Finish Rank	2
Fastest Section Time (Section)	0:10.73 (L800)
Top Speed [km/h] (Section)	69.2 (L800)
Race State	Finished



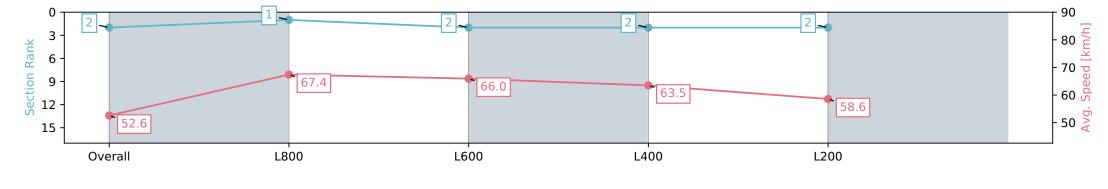
## Race 2: Thomas Farms Three-Year-Old Maiden Plate - 1000m

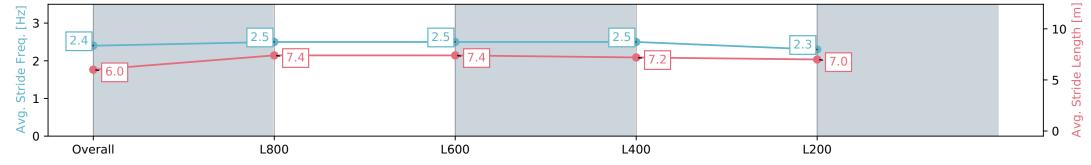
13 January 2024 - 1:09PM



Track Rating: Soft 5, Weather: Overcast, Rail Position: +5m 1000m-W/Post; +2m 1200m Chute, True Remainder

Section	Overall	L1000	L800	L600	L400
Section Times	0:59.05 [2] (0:13.68)	0:45.37 [1] (0:10.73)	0:34.64 [2] (0:11.00)	0:23.64 [2] (0:11.35)	0:12.28 [2] (0:12.28)
Average Speed [km/h]	52.6	67.4	66.0	63.5	58.6
Top Speed [km/h]	68.2	69.2	68.3	66.0	60.9
Avg. Dist. to Rail [m]	1.9	1.3	2.2	3.6	3.9
Avg. Stride Freq. [Hz]	2.4	2.5	2.5	2.5	2.3
Avg. Stride Length [m]	6.0	7.4	7.4	7.2	7.0





Report Created: Sat 13 January 2024 13:58:07 GMT+11 (Note: Timing is based on positional data)

[] Ranking at each section and finish

-:--- No data available at this section

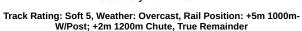


Horse/Jockey Name	KALBARRI
Finish Rank	3
Fastest Section Time (Section)	0:10.79 (L800)
Top Speed [km/h] (Section)	69.1 (L800)
Race State	Finished



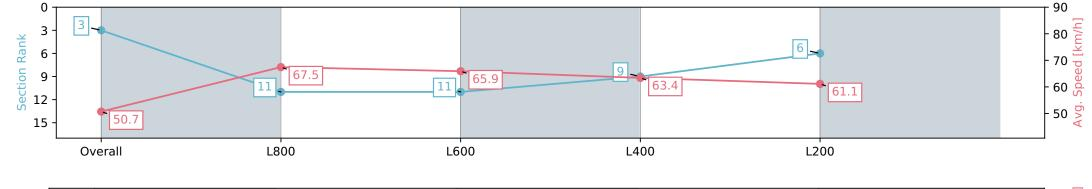
## Race 2: Thomas Farms Three-Year-Old Maiden Plate - 1000m

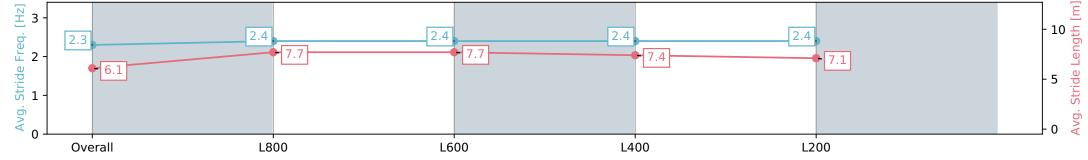
13 January 2024 - 1:09PM





Section	Overall	L1000	L800	L600	L400
Section Times	0:59.24 [3] (0:14.22)	0:45.02 [11] (0:10.79)	0:34.23 [11] (0:11.10)	0:23.13 [9] (0:11.34)	0:11.79 [6] (0:11.79)
Average Speed [km/h]	50.7	67.5	65.9	63.4	61.1
Top Speed [km/h]	67.9	69.1	67.2	66.7	62.3
Avg. Dist. to Rail [m]	3.3	3.1	4.0	10.3	10.6
Avg. Stride Freq. [Hz]	2.3	2.4	2.4	2.4	2.4
Avg. Stride Length [m]	6.1	7.7	7.7	7.4	7.1





Report Created: Sat 13 January 2024 13:58:09 GMT+11 (Note: Timing is based on positional data)

[] Ranking at each section and finish

-:--- No data available at this section



Horse/Jockey Name	MAHI MAHI
Finish Rank	4
Fastest Section Time (Section)	0:10.71 (L800)
Top Speed [km/h] (Section)	68.6 (L800)
Race State	Finished



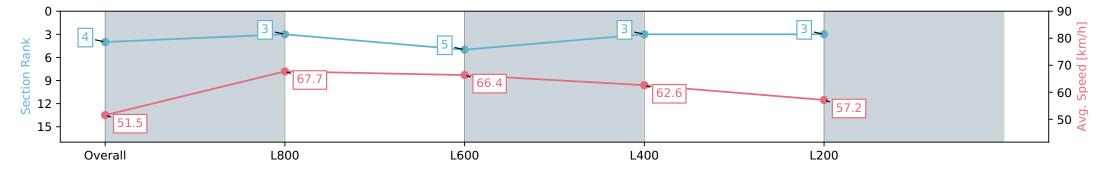
## Race 2: Thomas Farms Three-Year-Old Maiden Plate - 1000m

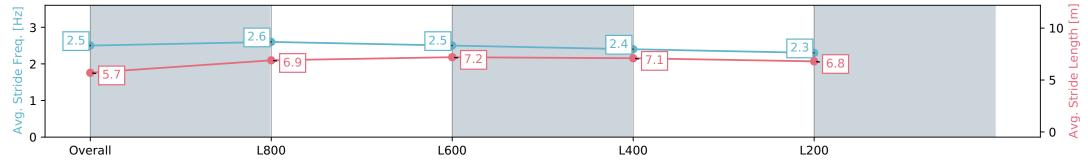
13 January 2024 - 1:09PM





Section	Overall	L1000	L800	L600	L400
Section Times	0:59.74 [4] (0:13.97)	0:45.77 [3] (0:10.71)	0:35.06 [5] (0:10.98)	0:24.08 [3] (0:11.49)	0:12.59 [3] (0:12.59)
Average Speed [km/h]	51.5	67.7	66.4	62.6	57.2
Top Speed [km/h]	67.4	68.6	67.4	64.8	60.3
Avg. Dist. to Rail [m]	1.9	2.1	2.8	3.4	2.4
Avg. Stride Freq. [Hz]	2.5	2.6	2.5	2.4	2.3
Avg. Stride Length [m]	5.7	6.9	7.2	7.1	6.8





Report Created: Sat 13 January 2024 13:58:11 GMT+11 (Note: Timing is based on positional data)

[] Ranking at each section and finish

-:--- No data available at this section



Horse/Jockey Name	POPSTAR PRINCESS
Finish Rank	5
Fastest Section Time (Section)	0:10.61 (L800)
Top Speed [km/h] (Section)	70.7 (L800)
Race State	Finished



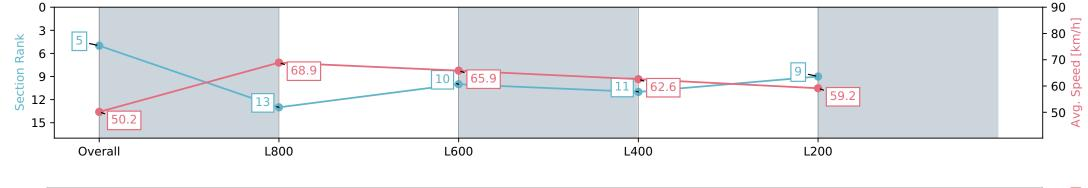
# Race 2: Thomas Farms Three-Year-Old Maiden Plate - 1000m

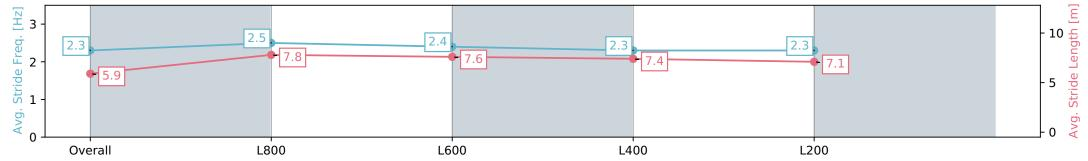
13 January 2024 - 1:09PM





Section	Overall	L1000	L800	L600	L400
Section Times	0:59.87 [5] (0:14.39)	0:45.48 [13] (0:10.61)	0:34.87 [10] (0:11.21)	0:23.66 [11] (0:11.51)	0:12.15 [9] (0:12.15)
Average Speed [km/h]	50.2	68.9	65.9	62.6	59.2
Top Speed [km/h]	69.8	70.7	66.9	64.8	62.1
Avg. Dist. to Rail [m]	6.7	4.8	6.2	8.9	9.1
Avg. Stride Freq. [Hz]	2.3	2.5	2.4	2.3	2.3
Avg. Stride Length [m]	5.9	7.8	7.6	7.4	7.1





Report Created: Sat 13 January 2024 13:58:13 GMT+11 (Note: Timing is based on positional data)

[] Ranking at each section and finish

-:--- No data available at this section



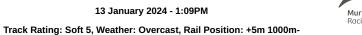
Horse/Jockey Name	HER EXCELLENCY
Finish Rank	6
Fastest Section Time (Section)	0:10.68 (L800)
Top Speed [km/h] (Section)	71.1 (L800)
Race State	Finished



#### Race 2: Thomas Farms Three-Year-Old Maiden Plate -1000m

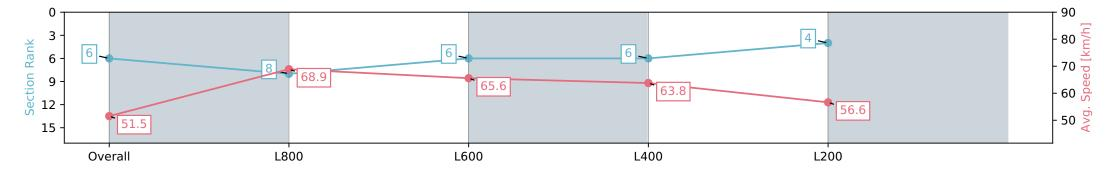
13 January 2024 - 1:09PM

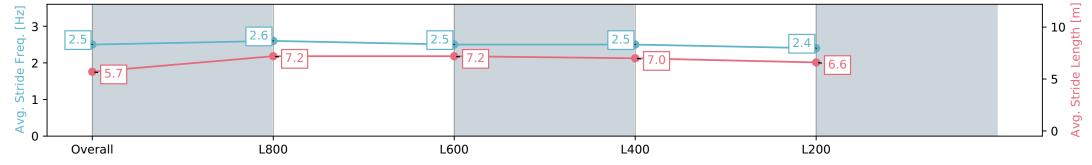
W/Post; +2m 1200m Chute, True Remainder





Section	Overall	L1000	L800	L600	L400
Section Times	0:59.97 [6] (0:14.02)	0:45.95 [8] (0:10.68)	0:35.27 [6] (0:11.27)	0:24.00 [6] (0:11.28)	0:12.71 [4] (0:12.71)
Average Speed [km/h]	51.5	68.9	65.6	63.8	56.6
Top Speed [km/h]	70.1	71.1	66.6	65.7	60.2
Avg. Dist. to Rail [m]	7.5	6.8	6.8	9.8	7.8
Avg. Stride Freq. [Hz]	2.5	2.6	2.5	2.5	2.4
Avg. Stride Length [m]	5.7	7.2	7.2	7.0	6.6





Report Created: Sat 13 January 2024 13:58:16 GMT+11 (Note: Timing is based on positional data)

Ranking at each section and finish

No data available at this section



Horse/Jockey Name	THE LAST DANCE
Finish Rank	7
Fastest Section Time (Section)	0:10.90 (L800)
Top Speed [km/h] (Section)	68.8 (L800)
Race State	Finished



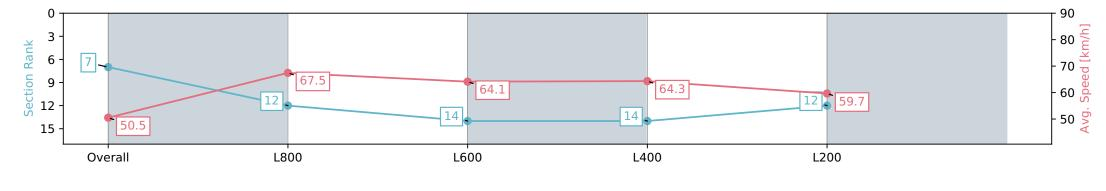
## Race 2: Thomas Farms Three-Year-Old Maiden Plate - 1000m

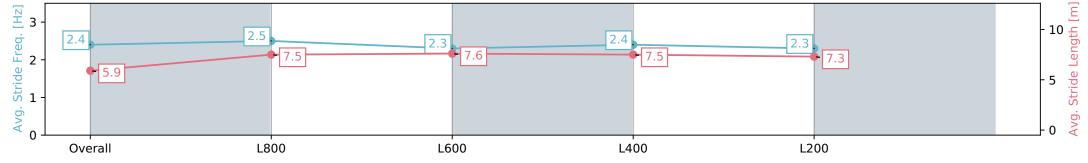
13 January 2024 - 1:09PM



Track Rating: Soft 5, Weather: Overcast, Rail Position: +5m 1000m-W/Post; +2m 1200m Chute, True Remainder

Section	Overall	L1000	L800	L600	L400
Section Times	0:59.99 [7] (0:14.32)	0:45.67 [12] (0:10.90)	0:34.77 [14] (0:11.52)	0:23.25 [14] (0:11.18)	0:12.07 [12] (0:12.07)
Average Speed [km/h]	50.5	67.5	64.1	64.3	59.7
Top Speed [km/h]	68.0	68.8	65.0	65.3	62.6
Avg. Dist. to Rail [m]	10.0	7.4	5.6	5.4	6.5
Avg. Stride Freq. [Hz]	2.4	2.5	2.3	2.4	2.3
Avg. Stride Length [m]	5.9	7.5	7.6	7.5	7.3





Report Created: Sat 13 January 2024 13:58:18 GMT+11 (Note: Timing is based on positional data)

[] Ranking at each section and finish

-:--.- No data available at this section



Horse/Jockey Name	SIOUX WARRIOR
Finish Rank	8
Fastest Section Time (Section)	0:10.56 (L800)
Top Speed [km/h] (Section)	71.5 (L800)
Race State	Finished



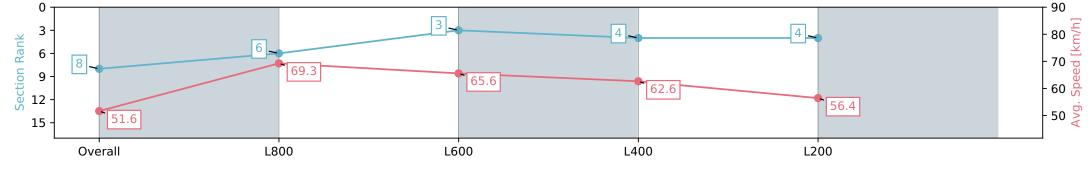
# Race 2: Thomas Farms Three-Year-Old Maiden Plate - 1000m

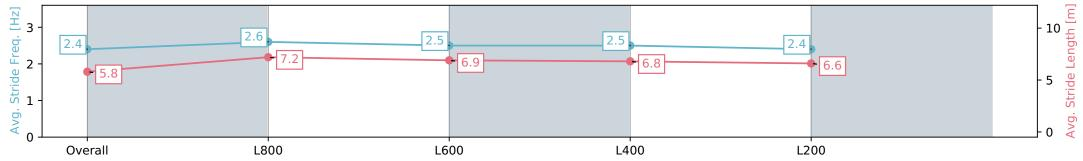
13 January 2024 - 1:09PM





Section	Overall	L1000	L800	L600	L400
Section Times	1:00.02 [8] (0:14.00)	0:46.02 [6] (0:10.56)	0:35.45 [3] (0:11.18)	0:24.27 [4] (0:11.51)	0:12.76 [4] (0:12.76)
Average Speed [km/h]	51.6	69.3	65.6	62.6	56.4
Top Speed [km/h]	69.8	71.5	67.6	64.7	59.8
Avg. Dist. to Rail [m]	5.9	5.6	5.0	8.0	6.2
Avg. Stride Freq. [Hz]	2.4	2.6	2.5	2.5	2.4
Avg. Stride Length [m]	5.8	7.2	6.9	6.8	6.6





Report Created: Sat 13 January 2024 13:58:21 GMT+11 (Note: Timing is based on positional data)

[] Ranking at each section and finish

-:--- No data available at this section



Horse/Jockey Name	PRODIGAL LAD
Finish Rank	9
Fastest Section Time (Section)	0:10.71 (L800)
Top Speed [km/h] (Section)	71.1 (L800)
Race State	Finished



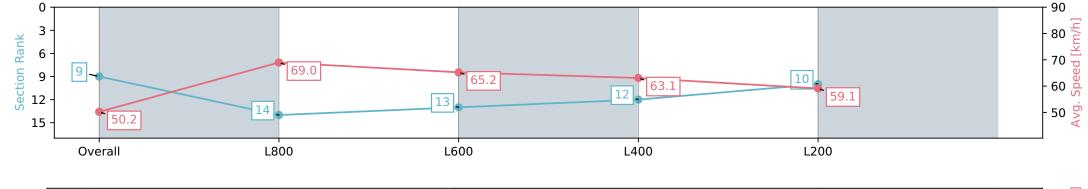
## Race 2: Thomas Farms Three-Year-Old Maiden Plate - 1000m

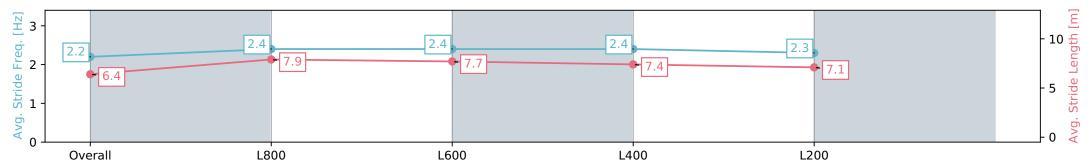
13 January 2024 - 1:09PM





Section	Overall	L1000	L800	L600	L400
Section Times	1:00.09 [9] (0:14.39)	0:45.70 [14] (0:10.71)	0:34.99 [13] (0:11.36)	0:23.63 [12] (0:11.42)	0:12.21 [10] (0:12.21)
Average Speed [km/h]	50.2	69.0	65.2	63.1	59.1
Top Speed [km/h]	69.1	71.1	67.1	65.3	62.2
Avg. Dist. to Rail [m]	10.1	8.0	7.5	10.4	11.1
Avg. Stride Freq. [Hz]	2.2	2.4	2.4	2.4	2.3
Avg. Stride Length [m]	6.4	7.9	7.7	7.4	7.1





Report Created: Sat 13 January 2024 13:58:23 GMT+11 (Note: Timing is based on positional data)

[] Ranking at each section and finish

-:--- No data available at this section

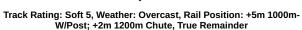


Horse/Jockey Name	ESTICON
Finish Rank	10
Fastest Section Time (Section)	0:10.65 (L800)
Top Speed [km/h] (Section)	69.6 (L800)
Race State	Finished



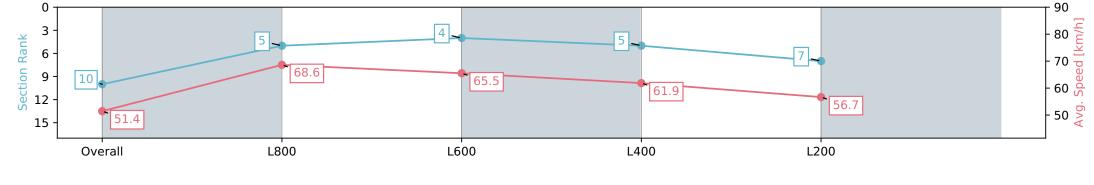
## Race 2: Thomas Farms Three-Year-Old Maiden Plate - 1000m

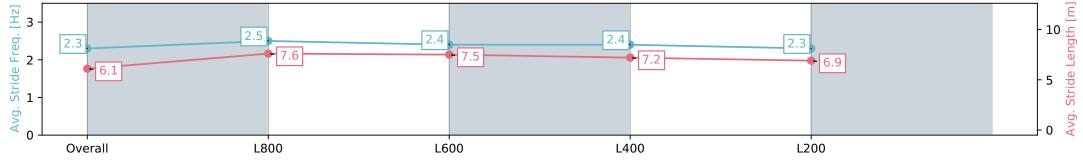
13 January 2024 - 1:09PM





Section	Overall	L1000	L800	L600	L400
Section Times	1:00.15 [10] (0:13.99)	0:46.16 [5] (0:10.65)	0:35.51 [4] (0:11.17)	0:24.34 [5] (0:11.64)	0:12.70 [7] (0:12.70)
Average Speed [km/h]	51.4	68.6	65.5	61.9	56.7
Top Speed [km/h]	68.4	69.6	67.5	64.9	60.0
Avg. Dist. to Rail [m]	1.1	3.6	4.5	5.9	4.4
Avg. Stride Freq. [Hz]	2.3	2.5	2.4	2.4	2.3
Avg. Stride Length [m]	6.1	7.6	7.5	7.2	6.9





Report Created: Sat 13 January 2024 13:58:26 GMT+11 (Note: Timing is based on positional data)

[] Ranking at each section and finish

-:--- No data available at this section



Horse/Jockey Name	TAMERICA
Finish Rank	11
Fastest Section Time (Section)	0:11.00 (L800)
Top Speed [km/h] (Section)	69.0 (L800)
Race State	Finished



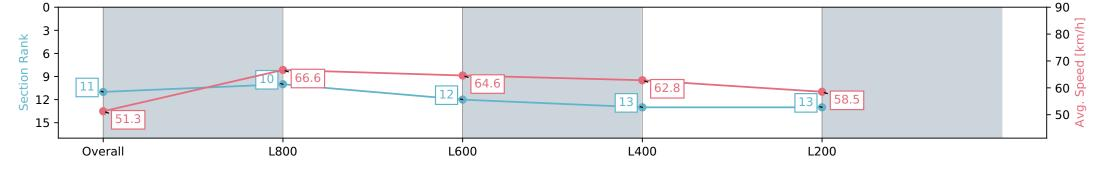
## Race 2: Thomas Farms Three-Year-Old Maiden Plate - 1000m

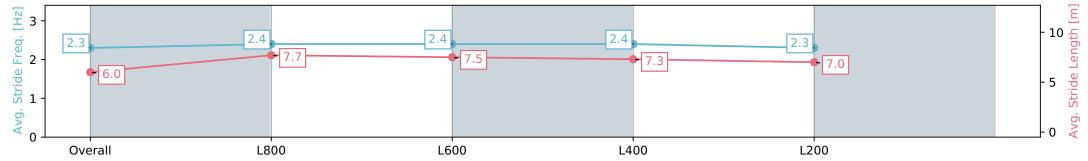
13 January 2024 - 1:09PM



Track Rating: Soft 5, Weather: Overcast, Rail Position: +5m 1000m-W/Post; +2m 1200m Chute, True Remainder

Section	Overall	L1000	L800	L600	L400
Section Times	1:00.30 [11] (0:14.08)	0:46.22 [10] (0:11.00)	0:35.22 [12] (0:11.46)	0:23.76 [13] (0:11.46)	0:12.30 [13] (0:12.30)
Average Speed [km/h]	51.3	66.6	64.6	62.8	58.5
Top Speed [km/h]	68.6	69.0	66.8	64.7	61.0
Avg. Dist. to Rail [m]	7.1	6.0	6.6	7.8	8.6
Avg. Stride Freq. [Hz]	2.3	2.4	2.4	2.4	2.3
Avg. Stride Length [m]	6.0	7.7	7.5	7.3	7.0





Report Created: Sat 13 January 2024 13:58:28 GMT+11 (Note: Timing is based on positional data)

[] Ranking at each section and finish

-:--- No data available at this section



Horse/Jockey Name	MAGIC FIELD
Finish Rank	12
Fastest Section Time (Section)	0:10.82 (L800)
Top Speed [km/h] (Section)	70.1 (L800)
Race State	Finished



## Race 2: Thomas Farms Three-Year-Old Maiden Plate - 1000m

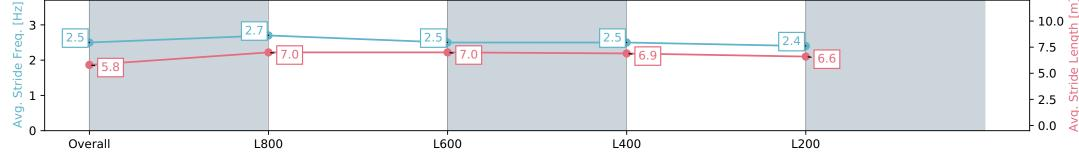
13 January 2024 - 1:09PM





Section	Overall	L1000	L800	L600	L400
Section Times	1:00.33 [12] (0:13.98)	0:46.35 [4] (0:10.82)	0:35.53 [7] (0:11.28)	0:24.25 [7] (0:11.44)	0:12.81 [8] (0:12.81)
Average Speed [km/h]	51.6	67.7	65.4	62.9	56.3
Top Speed [km/h]	69.1	70.1	67.0	66.2	60.1
Avg. Dist. to Rail [m]	3.6	4.9	5.7	7.0	5.7
Avg. Stride Freq. [Hz]	2.5	2.7	2.5	2.5	2.4
Avg. Stride Length [m]	5.8	7.0	7.0	6.9	6.6





Report Created: Sat 13 January 2024 13:58:31 GMT+11 (Note: Timing is based on positional data)

[] Ranking at each section and finish

-:--- No data available at this section



Horse/Jockey Name	RHINESTONE RORY
Finish Rank	13
Fastest Section Time (Section)	0:10.76 (L800)
Top Speed [km/h] (Section)	68.9 (L800)
Race State	Finished



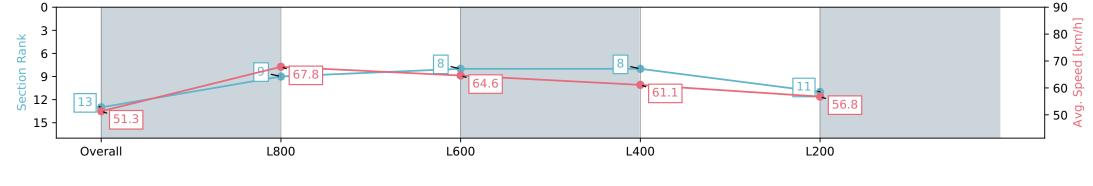
# Race 2: Thomas Farms Three-Year-Old Maiden Plate - 1000m

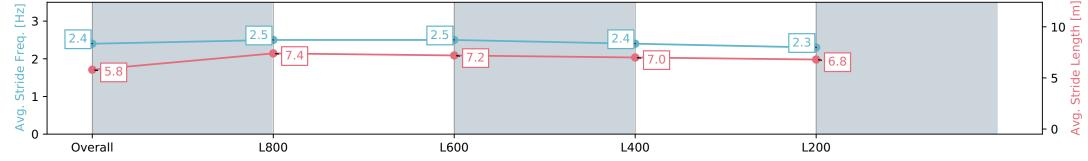
13 January 2024 - 1:09PM





Section	Overall	L1000	L800	L600	L400
Section Times	1:00.55 [13] (0:14.05)	0:46.50 [9] (0:10.76)	0:35.74 [8] (0:11.28)	0:24.45 [8] (0:11.79)	0:12.66 [11] (0:12.66)
Average Speed [km/h]	51.3	67.8	64.6	61.1	56.8
Top Speed [km/h]	68.0	68.9	66.1	64.1	59.0
Avg. Dist. to Rail [m]	1.3	4.1	3.2	3.2	3.6
Avg. Stride Freq. [Hz]	2.4	2.5	2.5	2.4	2.3
Avg. Stride Length [m]	5.8	7.4	7.2	7.0	6.8





Report Created: Sat 13 January 2024 13:58:33 GMT+11 (Note: Timing is based on positional data)

[] Ranking at each section and finish

-:--- No data available at this section

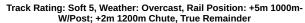


Horse/Jockey Name	BARYNYA
Finish Rank	14
Fastest Section Time (Section)	0:10.83 (L800)
Top Speed [km/h] (Section)	68.2 (L800)
Race State	Finished



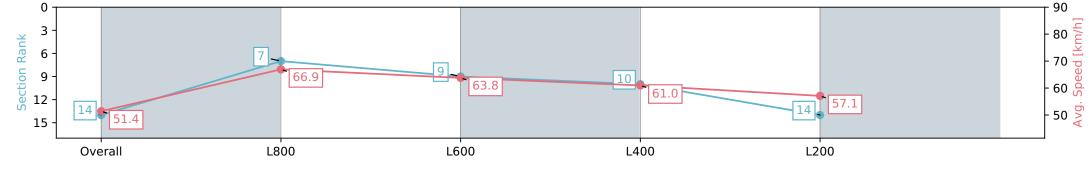
# Race 2: Thomas Farms Three-Year-Old Maiden Plate - 1000m

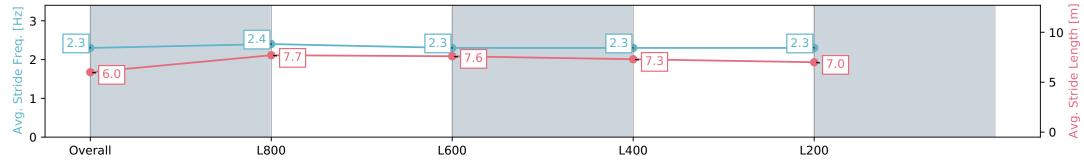
13 January 2024 - 1:09PM





Section	Overall	L1000	L800	L600	L400
Section Times	1:00.62 [14] (0:14.01)	0:46.61 [7] (0:10.83)	0:35.78 [9] (0:11.34)	0:24.44 [10] (0:11.82)	0:12.62 [14] (0:12.62)
Average Speed [km/h]	51.4	66.9	63.8	61.0	57.1
Top Speed [km/h]	67.1	68.2	65.5	62.6	59.1
Avg. Dist. to Rail [m]	1.3	1.6	1.6	2.5	2.2
Avg. Stride Freq. [Hz]	2.3	2.4	2.3	2.3	2.3
Avg. Stride Length [m]	6.0	7.7	7.6	7.3	7.0





Report Created: Sat 13 January 2024 13:58:36 GMT+11 (Note: Timing is based on positional data)

[] Ranking at each section and finish

-:--- No data available at this section

