

Thomas Farms RC Murray Bridge SA

Race 8: Duttons Easy to do Business with!! Rating 0 - 56 Handicap - 1200m

01 January 2024 - 5:23PM



Track Rating: Good 4, Weather: Fine, Rail Position: True

Section Field Tim	es						Overall 1:11.46 (0:13.52)	L1000 0:57.94 (0:10.56)	L800 0:47.38 (0:11.03)	L600 0:36.35 (0:11.77)	L400 0:24.57 (0:11.78)	L200 0:12.81 (0:12.81)		
Position	#	Horse/Jockey	Barrier	Top Speed [km/h]	Fastest Section	First 400m							Margin	From Winner [m]
1	7	IN THE DARKNESS	19	67.3	0:10.88	0:24.95	1:11.46	0:57.39 [8]	0:46.51 [8]	0:35.52 [7]	0:24.25 [4]	0:12.81 [1]	1:11.46	
		Jessica Eaton		800-600	1000-800		(0:14.07)	(0:10.88)	(0:10.99)	(0:11.27)	(0:11.44)	(0:12.81)		
2	6	DASH IT	17	66.6	0:11.03	0:25.50	1:11.67	0:57.20 [15]	0:46.17 [15]	0:35.06 [13]	0:23.68 [14]	0:12.34 [7]	1.3L	+3
		Caitlin Tootell		800-600	1000-800		(0:14.47)	(0:11.03)	(0:11.11)	(0:11.38)	(0:11.34)	(0:12.34)	1	
3	14	JIVE BABY	7	66.9	0:10.90	0:25.09	1:11.74	0:57.55 [10]	0:46.65 [9]	0:35.51 [9]	0:24.19 [8]	0:12.55 [4]	1.8L	-1
		Justin Potter		1000-800	1000-800		(0:14.19)	(0:10.90)	(0:11.14)	(0:11.32)	(0:11.64)	(0:12.55)		
4	9	VERZENAY	11	67.7	0:10.86	0:25.16	1:11.80	0:57.50 [12]	0:46.64 [10]	0:35.46 [10]	0:24.16 [10]	0:12.59 [5]	2.1L	+1
		Caitlyn Munro		800-600	1000-800		(0:14.30)	(0:10.86)	(0:11.18)	(0:11.30)	(0:11.56)	(0:12.59)	1	
5	16	VALLEY RATTLER	18	67.6	0:10.81	0:24.65	1:11.95	0:58.11 [5]	0:47.30 [6]	0:36.24 [6]	0:24.75 [3]	0:12.96 [2]	3.0L	+1
		Nichola Yuen		1000-800	1000-800		(0:13.84)	(0:10.81)	(0:11.06)	(0:11.49)	(0:11.79)	(0:12.96)		
6	15	FIAMETTE	4	66.7	0:11.06	0:25.43	1:12.11	0:57.74 [13]	0:46.68 [12]	0:35.52 [12]	0:24.25 [13]	0:12.71 [9]	4.1L	-4
		Alana Livesey		800-600	1000-800		(0:14.37)	(0:11.06)	(0:11.16)	(0:11.27)	(0:11.54)	(0:12.71)	1	
7	11	LORD GEORGE	14	66.2	0:11.17	0:25.46	1:12.21	0:57.92 [11]	0:46.75 [13]	0:35.56 [14]	0:24.36 [12]	0:12.79 [10]	4.7L	-1
		Kelsey Hannan		1000-800	1000-800		(0:14.28)	(0:11.17)	(0:11.18)	(0:11.21)	(0:11.56)	(0:12.79)		
8	8	TESTA DEXTA	3	68.3	0:10.68	0:24.52	1:12.24	0:58.40 [6]	0:47.72 [5]	0:36.73 [5]	0:24.97 [6]	0:12.98 [6]	4.9L	-4
		Todd Pannell		1000-800	1000-800		(0:13.84)	(0:10.68)	(0:10.99)	(0:11.76)	(0:11.99)	(0:12.98)		
9	3	WARRANDYTE ROAD	16	66.8	0:11.05	0:25.46	1:12.33	0:57.92 [14]	0:46.87 [14]	0:35.52 [15]	0:23.89 [16]	0:12.33 [15]	5.4L	+2
		Dylan Caboche		1000-800	1000-800		(0:14.41)	(0:11.05)	(0:11.35)	(0:11.63)	(0:11.56)	(0:12.33)		
10	18	SUNNY GREEN	12	67.5	0:10.94	0:25.64	1:12.35	0:57.65 [16]	0:46.71 [16]	0:35.49 [16]	0:24.07 [15]	0:12.41 [14]	5.5L	+3
		Sairyn Fawke		1000-800	1000-800		(0:14.70)	(0:10.94)	(0:11.22)	(0:11.42)	(0:11.66)	(0:12.41)		

Scratched: Lancelotto (#2), Catalina Blue (#10), Not A Single Bid (#19), Mr Whitacre (#20)

Report Created: Mon 01 January 2024 18:09:20 GMT+11 (Note: Timing is based on positional data)

Position in running at each section and finish **SCN** Saddle cloth number [] No data available at this section

DNF Did not finish

No data available NA

-0----

DNT Did not track

Background shading for fastest section

RIPLESDATA data processed by





Thomas Farms RC Murray Bridge SA

Race 8: Duttons Easy to do Business with!! Rating 0 - 56 Handicap - 1200m

01 January 2024 - 5:23PM



Track Rating: Good 4, Weather: Fine, Rail Position: True

Section Field Time	es						Overall 1:11.46 (0:13.52)	L1000 0:57.94 (0:10.56)	L800 0:47.38 (0:11.03)	L600 0:36.35 (0:11.77)	L400 0:24.57 (0:11.78)	L200 0:12.81 (0:12.81)		
Position	#	Horse/Jockey	Barrier	Top Speed [km/h]	Fastest Section	First 400m							Margin	From Winner [m]
11	5	AMANI FARASI	2	69.2	0:10.51	0:24.18	1:12.42	0:58.75 [2]	0:48.24 [2]	0:37.31 [1]	0:25.55 [1]	0:13.35 [3]	6.0L	-2
		Rochelle Milnes		1000-800	1000-800		(0:13.67)	(0:10.51)	(0:10.93)	(0:11.76)	(0:12.20)	(0:13.35)		
12	1	ABAN	6	67.1	0:10.89	0:24.75	1:12.49	0:58.63 [7]	0:47.74 [7]	0:36.47 [8]	0:24.93 [9]	0:12.79 [12]	6.4L	-3
		Britney Wong		1000-800	1000-800		(0:13.86)	(0:10.89)	(0:11.27)	(0:11.54)	(0:12.14)	(0:12.79)		
13	4	LITTLE RICH BOY	20	68.1	0:10.69	0:24.48	1:12.79	0:59.00 [4]	0:48.31 [4]	0:37.38 [3]	0:25.65 [2]	0:13.39 [8]	8.3L	+1
		Jason Holder		1200-1000	1000-800		(0:13.79)	(0:10.69)	(0:10.93)	(0:11.73)	(0:12.26)	(0:13.39)		
14	17	WARMINSTER	15	66.4	0:11.12	0:25.26	1:12.84	0:58.70 [9]	0:47.57 [11]	0:36.45 [11]	0:25.00 [11]	0:13.18 [11]	8.6L	-1
		Ben Price		800-600	1000-800		(0:14.14)	(0:11.12)	(0:11.13)	(0:11.45)	(0:11.82)	(0:13.18)		
15	12	REMARKABLES	9	67.9	0:10.77	0:24.48	1:14.39	1:00.68 [3]	0:49.91 [3]	0:38.90 [4]	0:27.12 [7]	0:14.48 [13]	18.3L	-4
		Stacey Metcalfe		1000-800	1000-800		(0:13.71)	(0:10.77)	(0:11.01)	(0:11.78)	(0:12.64)	(0:14.48)		
16	13	LADY TUCAN	1	69.4	0:10.56	0:24.08	1:14.66	1:01.14 [1]	0:50.57 [1]	0:39.54 [2]	0:27.41 [5]	0:14.23 [16]	20.0L	-3
		Jeffrey Maund		1200-1000	1000-800		(0:13.52)	(0:10.56)	(0:11.04)	(0:12.13)	(0:13.18)	(0:14.23)		

Scratched: Lancelotto (#2), Catalina Blue (#10), Not A Single Bid (#19), Mr Whitacre (#20)

Report Created: Mon 01 January 2024 18:09:20 GMT+11 (Note: Timing is based on positional data)

Position in running at each section and finish **SCN** Saddle cloth number [] No data available at this section

DNF Did not finish

No data available NA

-0----

DNT Did not track

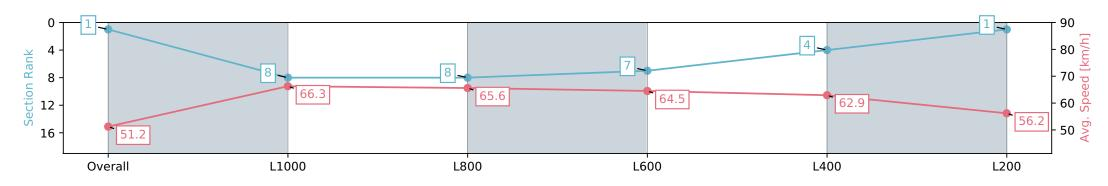
Background shading for fastest section

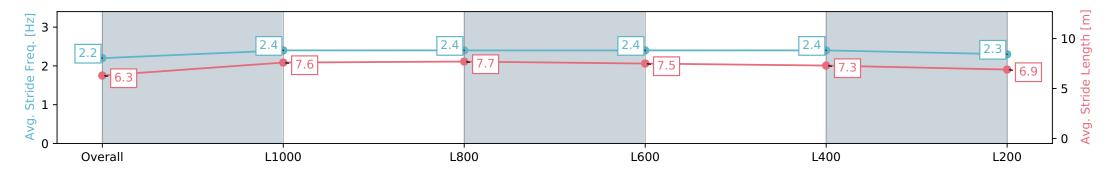
data processed by

Page 2/18



Horse/Jockey Name	IN THE	DARKNESS		Thomas Farms R	C Murray Bridge SA - Professional		
Finish Rank	1			Race 8: Duttons Easy to do Business with!! Rating 0 - 56			
Fastest Section Time (Section)	0:10.88	B (L1000)	The second s		Handicap - 1200m	Murray Bridge	
Top Speed [km/h] (Section)	67.3 (L	.800)	RACINGSA	01	January 2024 - 5:23PM	Murray Bridge Racing Club	
Race State	Finish	Finished		Track Rating: Goo			
Section	Overall	L1000	L800	L600	L400	L200	
Section Times	1:11.46 [1] (0:14.07)	0:57.39 [8] (0:10.88)	0:46.51 [8] (0:10.99)	0:35.52 [7] (0:11.27)	0:24.25 [4] (0:11.44)	0:12.81 [1] (0:12.81)	
Average Speed [km/h]	51.2	66.3	65.6	64.5	62.9	56.2	
Top Speed [km/h]	66.6	67.1	67.3	65.5	64.8	60.4	
Avg. Dist. to Rail [m]	12.0	4.7	2.1	2.2	7.8	8.7	
Avg. Stride Freq. [Hz]	2.2	2.4	2.4	2.4	2.4	2.3	
Avg. Stride Length [m]	6.3	7.6	7.7	7.5	7.3	6.9	





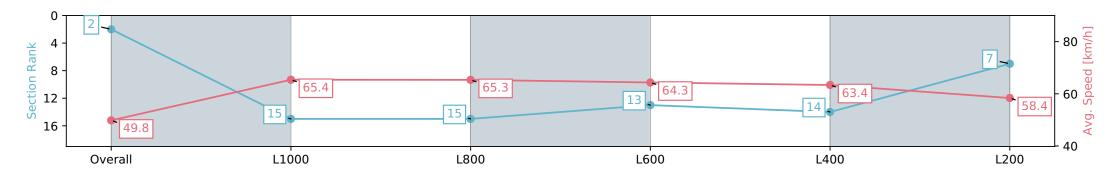
Report Created: Mon 01 January 2024 18:09:22 GMT+11 (Note: Timing is based on positional data)

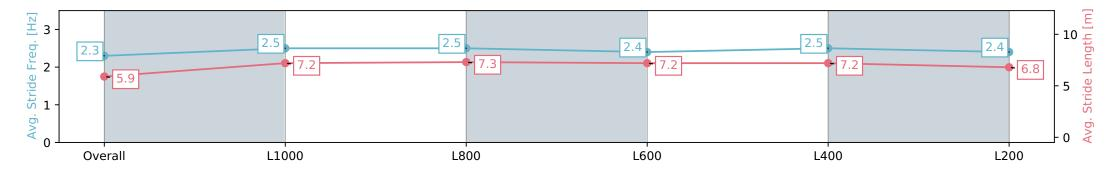
[] Ranking at each section and finish

-:--- No data available at this section



Horse/Jockey Name	DASH	IT		Thomas Farms R	C Murray Bridge SA - Professional	
Finish Rank	2				Race 8: Duttons Easy to do Business with!! Rating 0 - 56 Handicap - 1200m	
Fastest Section Time (Section) 0:1		3 (L1000)	The second		Murray Bridge	
Top Speed [km/h] (Section)	66.6 (I	_800)	RACINGSA	01	Murray Bridge Racing Club	
Race State	Finish	ied		Track Rating: Goo		
Section	Overall	L1000	L800	L600	L400	L200
Section Times	1:11.67 [2] (0:14.47)	0:57.20 [15] (0:11.03)	0:46.17 [15] (0:11.11)	0:35.06 [13] (0:11.38)	0:23.68 [14] (0:11.34)	0:12.34 [7] (0:12.34)
Average Speed [km/h]	49.8	65.4	65.3	64.3	63.4	58.4
Top Speed [km/h]	64.5	66.4	66.6	65.8	65.0	61.8
Avg. Dist. to Rail [m]	10.4	4.1	3.0	3.9	9.6	10.8
Avg. Stride Freq. [Hz]	2.3	2.5	2.5	2.4	2.5	2.4
Avg. Stride Length [m]	5.9	7.2	7.3	7.2	7.2	6.8





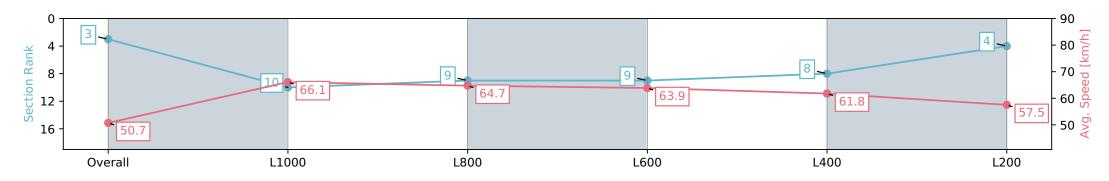
Report Created: Mon 01 January 2024 18:09:25 GMT+11 (Note: Timing is based on positional data)

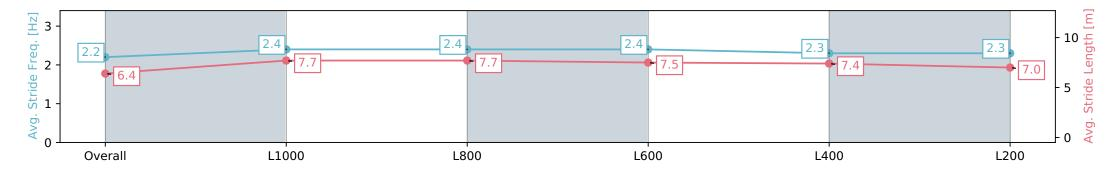
[] Ranking at each section and finish

-:--- No data available at this section



Horse/Jockey Name	JIVE B	ABY		Thomas Farms RC	C Murray Bridge SA - Professional	
Finish Rank	3				Race 8: Duttons Easy to do Business with!! Rating 0 - 56	
astest Section Time (Section) 0:10.90 (L1000)		D (L1000)	The second se	I	Handicap - 1200m	
Top Speed [km/h] (Section)	66.9 (L	.1000)	RACINGSA	RACINGSA 01 January 2024 - 5:23PM		Murray Bridge Racing Club
Race State	Finish	Finished		Track Rating: Goo		
Section	Overall	L1000	L800	L600	L400	L200
Section Times	1:11.74 [3] (0:14.19)	0:57.55 [10] (0:10.90)	0:46.65 [9] (0:11.14)	0:35.51 [9] (0:11.32)	0:24.19 [8] (0:11.64)	0:12.55 [4] (0:12.55)
Average Speed [km/h]	50.7	66.1	64.7	63.9	61.8	57.5
Top Speed [km/h]	66.4	66.9	66.8	64.4	63.8	60.1
Avg. Dist. to Rail [m]	4.3	0.9	1.1	0.8	2.8	4.7
Avg. Stride Freq. [Hz]	2.2	2.4	2.4	2.4	2.3	2.3
Avg. Stride Length [m]	6.4	7.7	7.7	7.5	7.4	7.0





Report Created: Mon 01 January 2024 18:09:28 GMT+11 (Note: Timing is based on positional data)

Ranking at each section and finish []

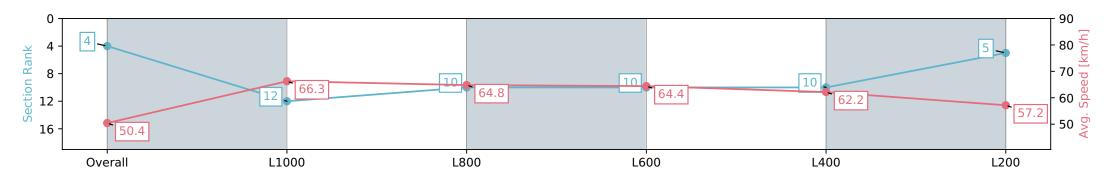
No data available at this section -----

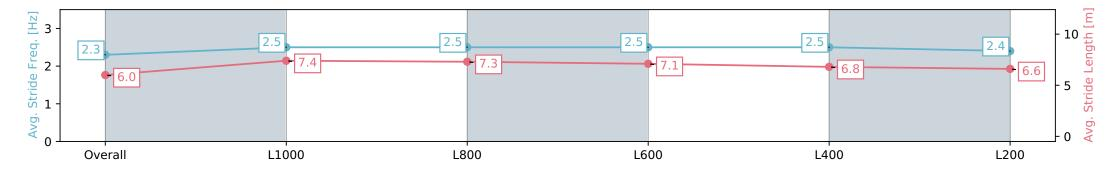
No data available NA



Page 5/18

Horse/Jockey Name	VERZ	ENAY		Thomas Farms R	C Murray Bridge SA - Professional	
Finish Rank	4				sy to do Business with!! Rating 0 - 56 Handicap - 1200m	-
astest Section Time (Section) 0:10		6 (L1000)	The second s		Murray Bridge Racing Club	
Top Speed [km/h] (Section)	67.7 (_800)	RACINGSA	01	Racing Club	
Race State	Finish	ed		Track Rating: Goo		
Section	Overall	L1000	L800	L600	L400	L200
Section Times	1:11.80 [4] (0:14.30)	0:57.50 [12] (0:10.86)	0:46.64 [10] (0:11.18)	0:35.46 [10] (0:11.30)	0:24.16 [10] (0:11.56)	0:12.59 [5] (0:12.59)
Average Speed [km/h]	50.4	66.3	64.8	64.4	62.2	57.2
Top Speed [km/h]	66.6	66.9	67.7	65.5	63.0	60.8
Avg. Dist. to Rail [m]	5.9	2.6	2.4	2.4	9.2	11.0
Avg. Stride Freq. [Hz]	2.3	2.5	2.5	2.5	2.5	2.4
Avg. Stride Length [m]	6.0	7.4	7.3	7.1	6.8	6.6





Report Created: Mon 01 January 2024 18:09:31 GMT+11 (Note: Timing is based on positional data)

Ranking at each section and finish []

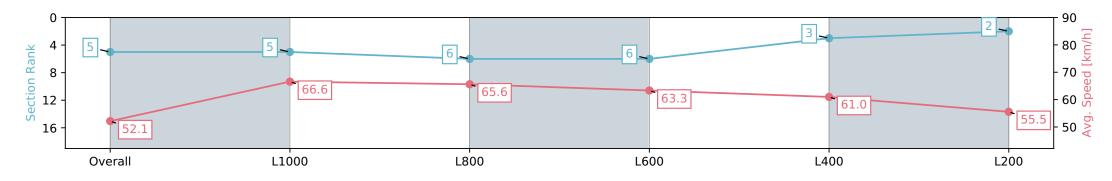
No data available at this section -----

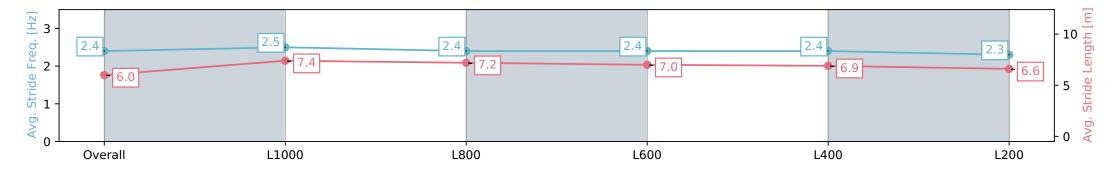
No data available NA



Page 6/18

Horse/Jockey Name	VALLE	Y RATTLER		Thomas Farms R	C Murray Bridge SA - Professional	
Finish Rank	5				sy to do Business with!! Rating 0 - 56	
Fastest Section Time (Section)	0:10.81	L (L1000)	The second s		Handicap - 1200m	Murray Bridge
Top Speed [km/h] (Section)	67.6 (L	1000)	RACINGSA	01	January 2024 - 5:23PM	Murray Bridge Racing Club
Race State	Finishe	Finished		Track Rating: Goo		
Section	Overall	L1000	L800	L600	L400	L200
Section Times	1:11.95 [5] (0:13.84)	0:58.11 [5] (0:10.81)	0:47.30 [6] (0:11.06)	0:36.24 [6] (0:11.49)	0:24.75 [3] (0:11.79)	0:12.96 [2] (0:12.96)
Average Speed [km/h]	52.1	66.6	65.6	63.3	61.0	55.5
Top Speed [km/h]	65.9	67.6	67.0	65.5	62.6	58.4
Avg. Dist. to Rail [m]	10.6	4.3	3.3	1.9	5.1	7.1
Avg. Stride Freq. [Hz]	2.4	2.5	2.4	2.4	2.4	2.3
Avg. Stride Length [m]	6.0	7.4	7.2	7.0	6.9	6.6





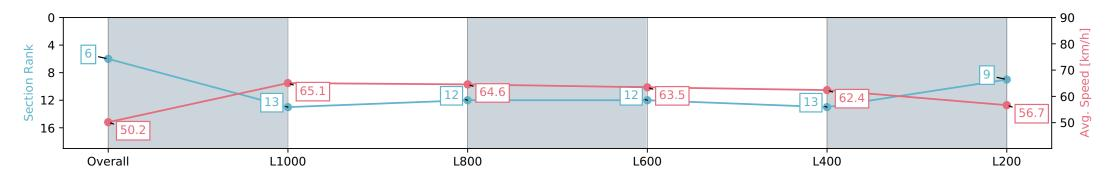
Report Created: Mon 01 January 2024 18:09:33 GMT+11 (Note: Timing is based on positional data)

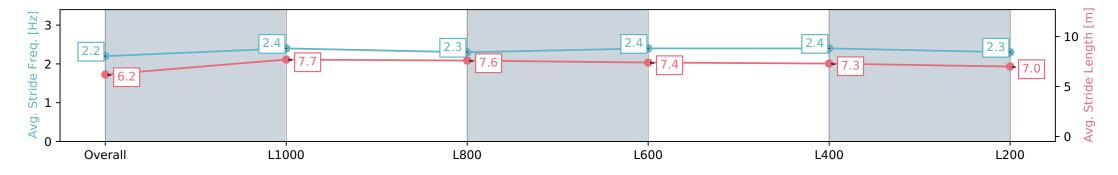
[] Ranking at each section and finish

-:--- No data available at this section



Horse/Jockey Name	•			Thomas Farms RC	C Murray Bridge SA - Professional		
Finish Rank	6				sy to do Business with!! Rating 0 - 56		
Fastest Section Time (Section) 0:11.06		6 (L1000)	The second		Handicap - 1200m		
Top Speed [km/h] (Section)	66.7 (L	.800)	RACINGSA	01	01 January 2024 - 5:23PM		
Race State	Finish	Finished		Track Rating: Goo			
Section	Overall	L1000	L800	L600	L400	L200	
Section Times	1:12.11 [6] (0:14.37)	0:57.74 [13] (0:11.06)	0:46.68 [12] (0:11.16)	0:35.52 [12] (0:11.27)	0:24.25 [13] (0:11.54)	0:12.71 [9] (0:12.71)	
Average Speed [km/h]	50.2	65.1	64.6	63.5	62.4	56.7	
Top Speed [km/h]	65.0	66.1	66.7	64.6	64.6	59.9	
Avg. Dist. to Rail [m]	1.9	0.3	0.7	1.4	1.9	5.0	
Avg. Stride Freq. [Hz]	2.2	2.4	2.3	2.4	2.4	2.3	
Avg. Stride Length [m]	6.2	7.7	7.6	7.4	7.3	7.0	





Report Created: Mon 01 January 2024 18:09:36 GMT+11 (Note: Timing is based on positional data)

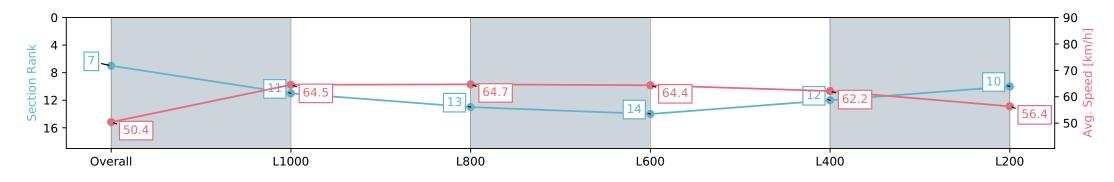
Ranking at each section and finish []

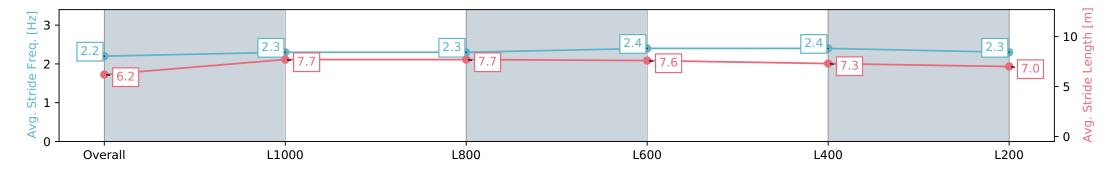
No data available at this section -----

No data available NA



Horse/Jockey Name	LORD	GEORGE		Thomas Farms R	C Murray Bridge SA - Professional	
Finish Rank	7				sy to do Business with!! Rating 0 - 56	
Fastest Section Time (Section)	0:11.17	7 (L1000)	The second s		Handicap - 1200m	Murray Bridge
Top Speed [km/h] (Section)	66.2 (L	.1000)	RACINGSA	01	January 2024 - 5:23PM	Murray Bridge Racing Club
Race State	Finishe	ed		Track Rating: Goo	d 4, Weather: Fine, Rail Position: True	
Section	Overall	L1000	L800	L600	L400	L200
Section Times	1:12.21 [7] (0:14.28)	0:57.92 [11] (0:11.17)	0:46.75 [13] (0:11.18)	0:35.56 [14] (0:11.21)	0:24.36 [12] (0:11.56)	0:12.79 [10] (0:12.79)
Average Speed [km/h]	50.4	64.5	64.7	64.4	62.2	56.4
Top Speed [km/h]	64.1	66.2	65.7	65.6	64.4	60.0
Avg. Dist. to Rail [m]	7.3	2.5	1.9	0.9	4.8	8.3
Avg. Stride Freq. [Hz]	2.2	2.3	2.3	2.4	2.4	2.3
Avg. Stride Length [m]	6.2	7.7	7.7	7.6	7.3	7.0





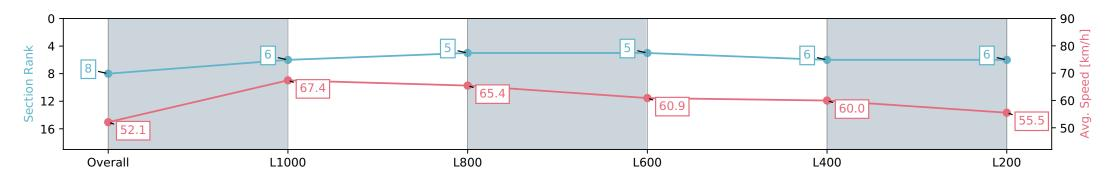
Report Created: Mon 01 January 2024 18:09:39 GMT+11 (Note: Timing is based on positional data)

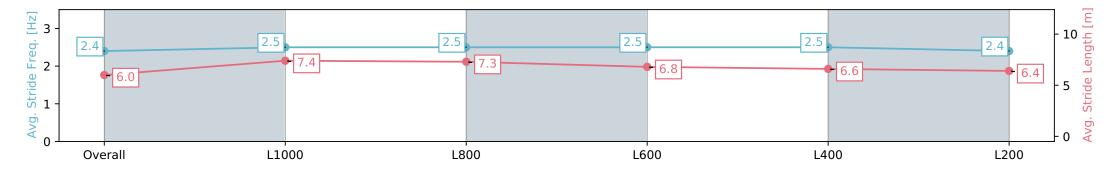
[] Ranking at each section and finish

-:--- No data available at this section



Horse/Jockey Name	•			Thomas Farms R	C Murray Bridge SA - Professional		
Finish Rank	8				sy to do Business with!! Rating 0 - 56		
astest Section Time (Section) 0:10.68 (L1000)		8 (L1000)	The second s		Handicap - 1200m		
Top Speed [km/h] (Section)	68.3 (L	.1000)	RACINGSA	01	01 January 2024 - 5:23PM		
Race State	Finish	Finished		Track Rating: Goo			
Section	Overall	L1000	L800	L600	L400	L200	
Section Times	1:12.24 [8] (0:13.84)	0:58.40 [6] (0:10.68)	0:47.72 [5] (0:10.99)	0:36.73 [5] (0:11.76)	0:24.97 [6] (0:11.99)	0:12.98 [6] (0:12.98)	
Average Speed [km/h]	52.1	67.4	65.4	60.9	60.0	55.5	
Top Speed [km/h]	67.1	68.3	67.4	63.3	61.2	57.6	
Avg. Dist. to Rail [m]	3.3	0.6	0.7	1.3	0.8	2.2	
Avg. Stride Freq. [Hz]	2.4	2.5	2.5	2.5	2.5	2.4	
Avg. Stride Length [m]	6.0	7.4	7.3	6.8	6.6	6.4	





Report Created: Mon 01 January 2024 18:09:42 GMT+11 (Note: Timing is based on positional data)

Ranking at each section and finish []

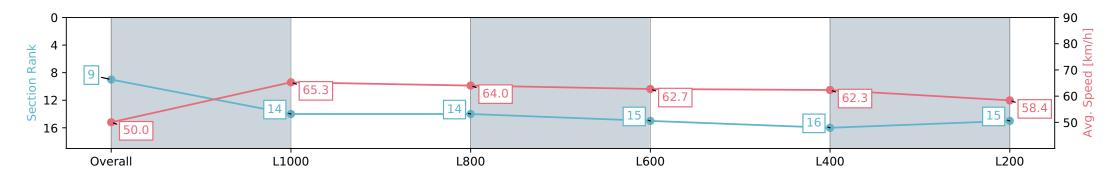
No data available at this section -----

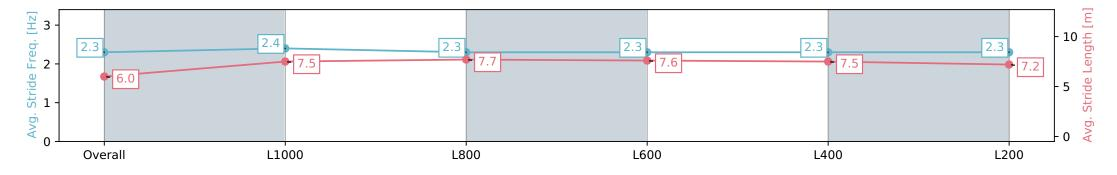
No data available NA



Page 10/18

Horse/Jockey Name	WARR	ANDYTE ROAD		Thomas Farms R	C Murray Bridge SA - Professional	
Finish Rank	9				sy to do Business with!! Rating 0 - 56	
Fastest Section Time (Section)	0:11.0	5 (L1000)	The second s		Handicap - 1200m	Murray Bridge Racing Club
Top Speed [km/h] (Section)	66.8 (L	_1000)	RACINGSA	01	January 2024 - 5:23PM	Racing Club
Race State	Finish	ed		Track Rating: Goo	od 4, Weather: Fine, Rail Position: True	
Section	Overall	L1000	L800	L600	L400	L200
Section Times	1:12.33 [9] (0:14.41)	0:57.92 [14] (0:11.05)	0:46.87 [14] (0:11.35)	0:35.52 [15] (0:11.63)	0:23.89 [16] (0:11.56)	0:12.33 [15] (0:12.33)
Average Speed [km/h]	50.0	65.3	64.0	62.7	62.3	58.4
Top Speed [km/h]	64.4	66.8	65.9	63.4	63.5	60.6
Avg. Dist. to Rail [m]	9.6	4.3	3.8	3.1	7.8	11.1
Avg. Stride Freq. [Hz]	2.3	2.4	2.3	2.3	2.3	2.3
Avg. Stride Length [m]	6.0	7.5	7.7	7.6	7.5	7.2





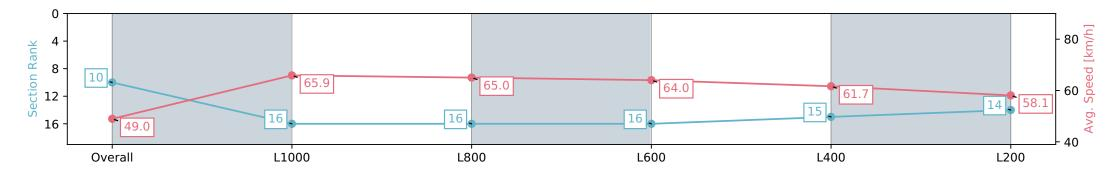
Report Created: Mon 01 January 2024 18:09:45 GMT+11 (Note: Timing is based on positional data)

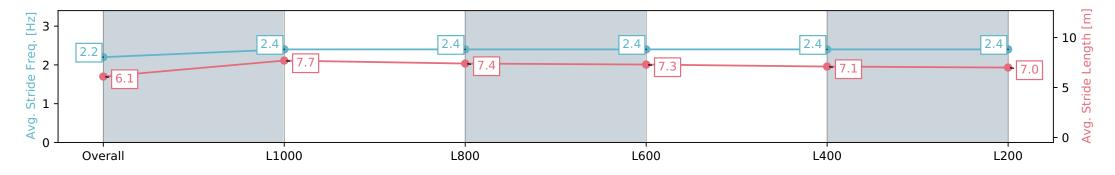
[] Ranking at each section and finish

-:--- No data available at this section



Horse/Jockey Name	SUNN	Y GREEN		Thomas Farms RC	C Murray Bridge SA - Professional	
Finish Rank	10				Race 8: Duttons Easy to do Business with!! Rating 0 - 56	
Fastest Section Time (Section) 0:10.9		4 (L1000)	The second		Handicap - 1200m	
Top Speed [km/h] (Section)	67.5 (L	.1000)	RACINGSA	01	01 January 2024 - 5:23PM	
Race State	Finish	Finished		Track Rating: Goo		
Section	Overall	L1000	L800	L600	L400	L200
Section Times	1:12.35 [10] (0:14.70)	0:57.65 [16] (0:10.94)	0:46.71 [16] (0:11.22)	0:35.49 [16] (0:11.42)	0:24.07 [15] (0:11.66)	0:12.41 [14] (0:12.41)
Average Speed [km/h]	49.0	65.9	65.0	64.0	61.7	58.1
Top Speed [km/h]	65.2	67.5	65.8	65.3	63.1	60.9
Avg. Dist. to Rail [m]	7.7	4.3	4.7	3.5	9.5	12.3
Avg. Stride Freq. [Hz]	2.2	2.4	2.4	2.4	2.4	2.4
Avg. Stride Length [m]	6.1	7.7	7.4	7.3	7.1	7.0





Report Created: Mon 01 January 2024 18:09:50 GMT+11 (Note: Timing is based on positional data)

[] Ranking at each section and finish

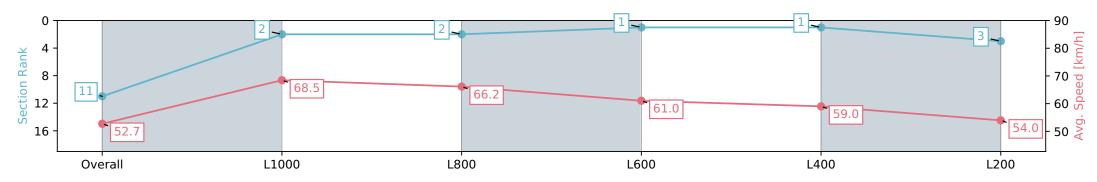
-:--- No data available at this section

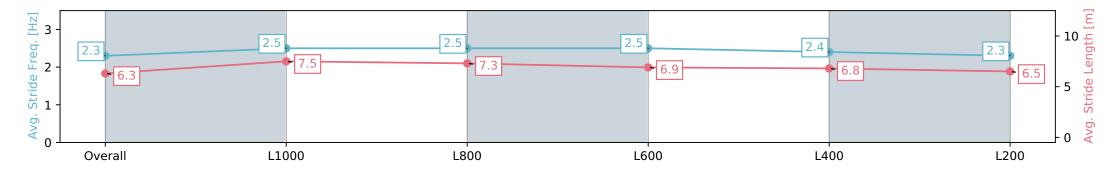
NA No data available



Page 12/18

ms RC Murray Bridge SA - Professional	
ons Easy to do Business with!! Rating 0 - 56	Murray Bridge Racing Club
01 January 2024 - 5:23PM	
ng: Good 4, Weather: Fine, Rail Position: True	
L400 L200)
59.0 54.0	
60.4 57.1	
1.0 2.9	
2.4 2.3	
6.8 6.5	
	Handicap - 1200m 01 January 2024 - 5:23PM ng: Good 4, Weather: Fine, Rail Position: True L400 L200 0:25.55 [1] 0:13.35 (0:12.20) (0:13.3 59.0 54.0 60.4 57.1 1.0 2.9 2.4 2.3





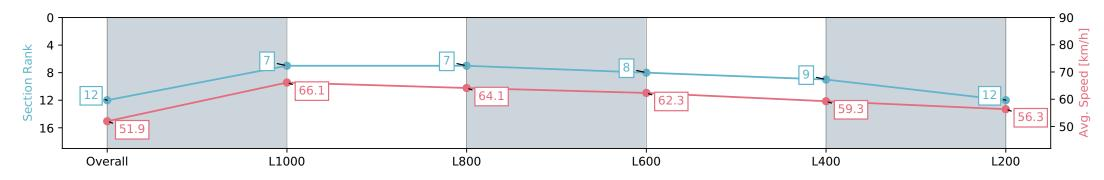
Report Created: Mon 01 January 2024 18:09:53 GMT+11 (Note: Timing is based on positional data)

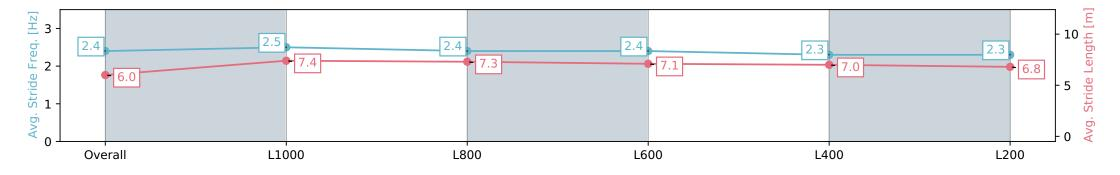
- Ranking at each section and finish []
- No data available at this section -----
- No data available NA



Page 13/18

Horse/Jockey Name	ABAN			Thomas Farms RC	C Murray Bridge SA - Professional	
Finish Rank	12			Race 8: Duttons Easy to do Business with!! Rating 0 - 56 Handicap - 1200m		Murray Bridge Racing Club
Fastest Section Time (Section)	0:10.89	9 (L1000)	and the second se			
Top Speed [km/h] (Section)	67.1 (L	1000)	RACINGSA	01 January 2024 - 5:23PM		
Race State	Finishe	ed		Track Rating: Goo	Track Rating: Good 4, Weather: Fine, Rail Position: True	
Section	Overall	L1000	L800	L600	L400	L200
Section Times	1:12.49 [12] (0:13.86)	0:58.63 [7] (0:10.89)	0:47.74 [7] (0:11.27)	0:36.47 [8] (0:11.54)	0:24.93 [9] (0:12.14)	0:12.79 [12] (0:12.79)
Average Speed [km/h]	51.9	66.1	64.1	62.3	59.3	56.3
Top Speed [km/h]	65.8	67.1	65.6	63.4	61.4	57.3
Avg. Dist. to Rail [m]	5.1	2.2	1.2	0.7	0.9	1.3
Avg. Stride Freq. [Hz]	2.4	2.5	2.4	2.4	2.3	2.3
Avg. Stride Length [m]	6.0	7.4	7.3	7.1	7.0	6.8





Report Created: Mon 01 January 2024 18:09:56 GMT+11 (Note: Timing is based on positional data)

Ranking at each section and finish []

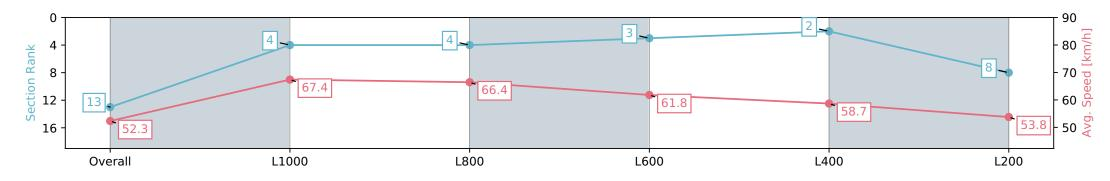
No data available at this section -----

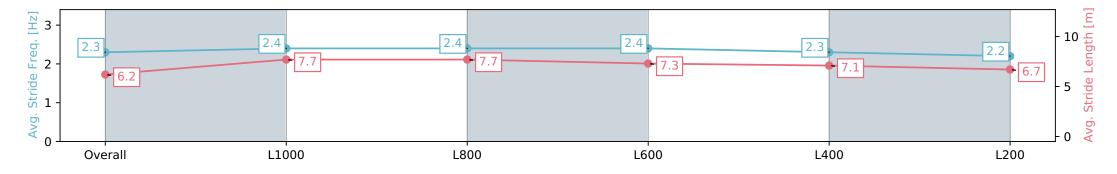
No data available NA



Page 14/18

Horse/Jockey Name	LITTLE	RICH BOY		Thomas Farms RC Murray Bridge SA - Professional		
Finish Rank	13			Race 8: Duttons Easy to do Business with!! Rating 0 - 56 Handicap - 1200m 01 January 2024 - 5:23PM		
Fastest Section Time (Section)	0:10.69) (L1000)	The second			Murray Bridge
Top Speed [km/h] (Section)	68.1 (O	verall)	RACINGSA			Murray Bridge Racing Club
Race State	Finishe	ed		Track Rating: Go		
Section	Overall	L1000	L800	L600	L400	L200
Section Times	1:12.79 [13] (0:13.79)	0:59.00 [4] (0:10.69)	0:48.31 [4] (0:10.93)	0:37.38 [3] (0:11.73)	0:25.65 [2] (0:12.26)	0:13.39 [8] (0:13.39)
Average Speed [km/h]	52.3	67.4	66.4	61.8	58.7	53.8
Top Speed [km/h]	68.1	68.1	67.8	64.0	61.8	56.5
Avg. Dist. to Rail [m]	12.6	5.4	3.3	1.5	4.8	7.4
Avg. Stride Freq. [Hz]	2.3	2.4	2.4	2.4	2.3	2.2
Avg. Stride Length [m]	6.2	7.7	7.7	7.3	7.1	6.7





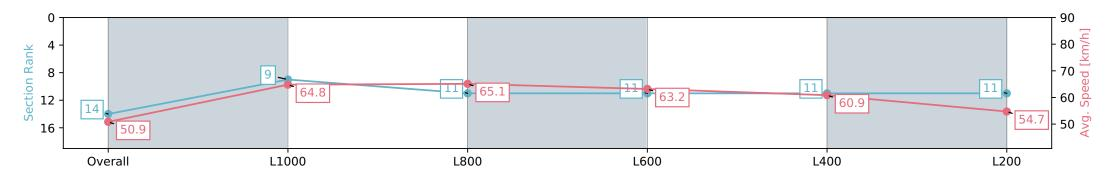
Report Created: Mon 01 January 2024 18:09:59 GMT+11 (Note: Timing is based on positional data)

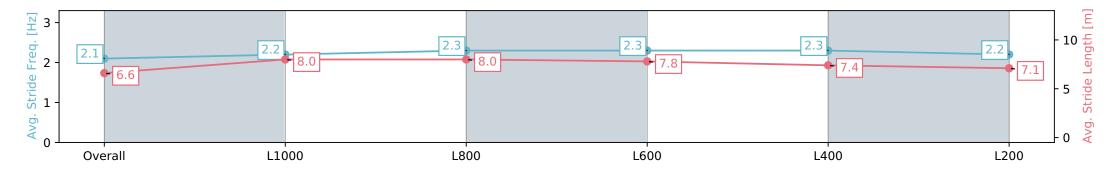
[] Ranking at each section and finish

-:--- No data available at this section



Horse/Jockey Name	rse/Jockey Name WARMINSTER			Thomas Farms R	C Murray Bridge SA - Professional	
Finish Rank	14			Race 8: Duttons Easy to do Business with!! Rating 0 - 56		Murray Bridge Racing Club
Fastest Section Time (Section)	0:11.12	2 (L1000)	The second se	Handicap - 1200m		
Top Speed [km/h] (Section)	66.4 (L	800)	RACINGSA	01 January 2024 - 5:23PM		
Race State	Finishe	ed		Track Rating: Goo		
Section	Overall	L1000	L800	L600	L400	L200
Section Times	1:12.84 [14] (0:14.14)	0:58.70 [9] (0:11.12)	0:47.57 [11] (0:11.13)	0:36.45 [11] (0:11.45)	0:25.00 [11] (0:11.82)	0:13.18 [11] (0:13.18)
Average Speed [km/h]	50.9	64.8	65.1	63.2	60.9	54.7
Top Speed [km/h]	65.2	65.6	66.4	64.5	63.4	58.0
Avg. Dist. to Rail [m]	8.6	3.3	2.4	1.3	6.3	8.3
Avg. Stride Freq. [Hz]	2.1	2.2	2.3	2.3	2.3	2.2
Avg. Stride Length [m]	6.6	8.0	8.0	7.8	7.4	7.1





Report Created: Mon 01 January 2024 18:10:02 GMT+11 (Note: Timing is based on positional data)

[] Ranking at each section and finish

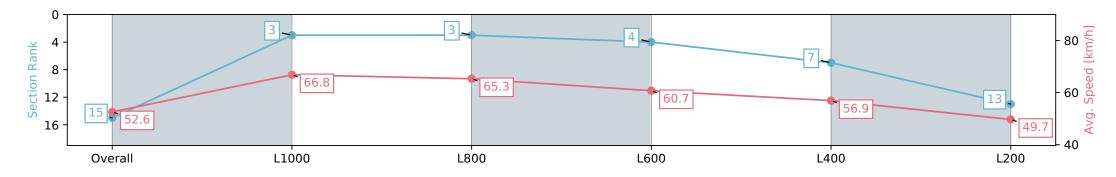
-:--- No data available at this section

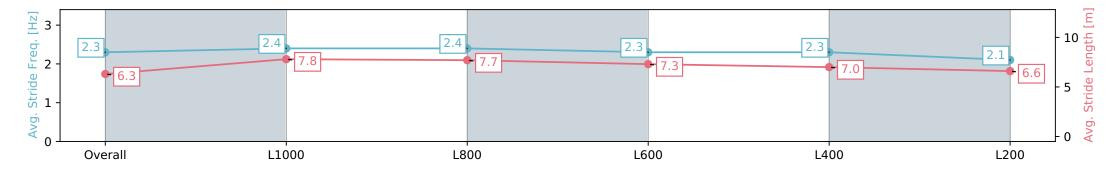
NA No data available



Page 16/18

Horse/Jockey Name	REMA	RKABLES		Thomas Farms RC Murray Bridge SA - Professional			
Finish Rank	15			Race 8: Duttons Easy to do Business with!! Rating 0 - 56 Handicap - 1200m			
Fastest Section Time (Section)	0:10.77	7 (L1000)	The second second			Murray Bridge	
Top Speed [km/h] (Section)	67.9 (L	.1000)	RACINGSA	01 January 2024 - 5:23PM		Murray Bridge Racing Club	
Race State	Finishe	ed		Track Rating: Goo			
Section	Overall	L1000	L800	L600	L400	L200	
Section Times	1:14.39 [15] (0:13.71)	1:00.68 [3] (0:10.77)	0:49.91 [3] (0:11.01)	0:38.90 [4] (0:11.78)	0:27.12 [7] (0:12.64)	0:14.48 [13] (0:14.48)	
Average Speed [km/h]	52.6	66.8	65.3	60.7	56.9	49.7	
Top Speed [km/h]	66.3	67.9	67.3	63.4	60.1	54.2	
Avg. Dist. to Rail [m]	4.6	1.9	1.1	1.5	1.0	1.2	
Avg. Stride Freq. [Hz]	2.3	2.4	2.4	2.3	2.3	2.1	
Avg. Stride Length [m]	6.3	7.8	7.7	7.3	7.0	6.6	





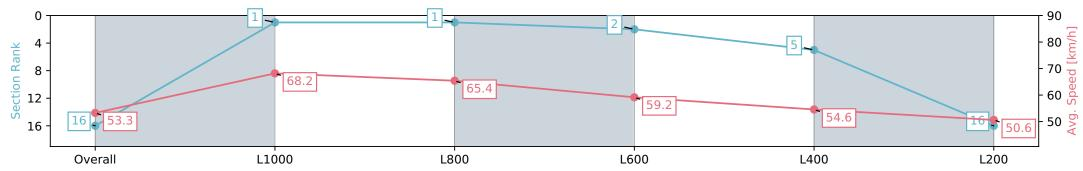
Report Created: Mon 01 January 2024 18:10:05 GMT+11 (Note: Timing is based on positional data)

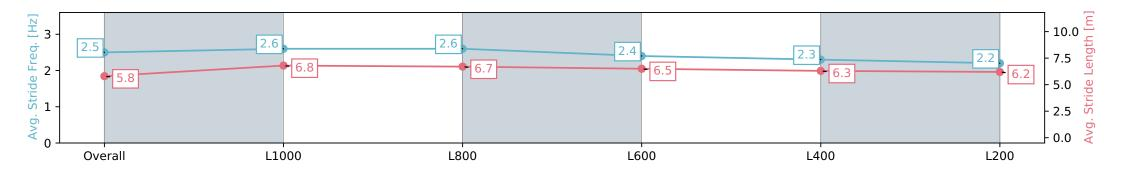
[] Ranking at each section and finish

-:--- No data available at this section



Murray Bridge Racing Club
Murray Bridge Racing Club
Racing Club
L200
0:14.23 [16] (0:14.23)
50.6
53.0
1.8
2.2
6.2





Report Created: Mon 01 January 2024 18:10:07 GMT+11 (Note: Timing is based on positional data)

Ranking at each section and finish []

No data available at this section -----

No data available NA

