

### Race 2: Kookaburra Homes Maiden Plate - 1400m

01 January 2024 - 1:28PM

Track Rating: Good 4, Weather: Fine, Rail Position: True



Section Field Time	es						Overall 1:24.18 (0:13.82)	L1200 1:10.36 (0:10.64)	L1000 0:59.72 (0:11.12)	L800 0:48.60 (0:11.51)	L600 0:37.09 (0:11.78)	L400 0:25.31 (0:12.20)	
Position	#	Horse/Jockey	Barrier	Top Speed [km/h]	Fastest Section	First 400m							From Winner [m]
1	1	CHELSEA CUBE	1	69.0	0:10.60	0:24.46	1:24.18	1:10.32 [4]	0:59.72 [1]	0:48.56 [2]	0:37.10 [1]	0:25.32 [1]	
		Jacob Opperman		1400-1200	1200-1000		(0:13.86)	(0:10.60)	(0:11.15)	(0:11.47)	(0:11.78)	(0:12.20)	
2	3	HOLMES	5	68.2	0:10.90	0:24.84	1:24.49	1:10.55 [6]	0:59.65 [8]	0:48.48 [7]	0:37.00 [5]	0:25.11 [4]	+8
		Todd Pannell		1200-1000	1200-1000		(0:13.94)	(0:10.90)	(0:11.17)	(0:11.48)	(0:11.89)	(0:12.09)	
3	4	MILITARY PRESS	10	68.9	0:10.57	0:25.02	1:24.66	1:10.22 [11]	0:59.64 [12]	0:48.42 [11]	0:36.89 [11]	0:25.03 [10]	+7
		Rochelle Milnes		1200-1000	1200-1000		(0:14.44)	(0:10.57)	(0:11.22)	(0:11.53)	(0:11.86)	(0:12.12)	
4	5	WINNING AURA	12	68.1	0:10.78	0:24.98	1:24.80	1:10.60 [9]	0:59.82 [10]	0:48.46 [12]	0:37.03 [10]	0:25.21 [9]	+13
		Jason Holder		1200-1000	1200-1000		(0:14.20)	(0:10.78)	(0:11.36)	(0:11.43)	(0:11.82)	(0:12.03)	
5	9	MISS VIGNETTE	4	68.8	0:10.73	0:24.55	1:24.83	1:11.01 [1]	1:00.28 [2]	0:49.00 [6]	0:37.30 [6]	0:25.35 [6]	+8
		Jeffrey Maund		1200-1000	1200-1000		(0:13.82)	(0:10.73)	(0:11.28)	(0:11.70)	(0:11.95)	(0:12.23)	
6	6	SANPAGO	8	69.4	0:10.56	0:24.77	1:25.04	1:10.84 [10]	1:00.27 [7]	0:48.93 [8]	0:37.39 [8]	0:25.31 [11]	+4
		Kelsey Hannan		1200-1000	1200-1000		(0:14.20)	(0:10.56)	(0:11.34)	(0:11.54)	(0:12.08)	(0:12.34)	
7	13	VALKUR	11	69.1	0:10.64	0:24.59	1:25.22	1:11.27 [7]	1:00.63 [3]	0:49.65 [1]	0:37.83 [4]	0:25.89 [3]	+12
		Sophie Logan		1200-1000	1200-1000		(0:13.95)	(0:10.64)	(0:10.98)	(0:11.82)	(0:11.94)	(0:12.28)	
8	8	DETORON	7	67.1	0:10.92	0:24.84	1:25.35	1:11.43 [5]	1:00.51 [9]	0:49.20 [9]	0:37.61 [9]	0:25.86 [7]	+14
		Caitlyn Munro		1200-1000	1200-1000		(0:13.92)	(0:10.92)	(0:11.31)	(0:11.59)	(0:11.75)	(0:12.28)	
9	11	LUNASHA	3	69.8	0:10.47	0:24.60	1:25.35	1:11.22 [8]	1:00.75 [4]	0:49.54 [5]	0:37.82 [7]	0:26.13 [2]	+2
		Kayla Crowther		1200-1000	1200-1000		(0:14.13)	(0:10.47)	(0:11.21)	(0:11.72)	(0:11.69)	(0:12.34)	
10	7	CALL OUT FEE	13	67.5	0:10.79	0:25.39	1:25.39	1:10.79 [13]	1:00.00 [13]	0:48.82 [13]	0:37.24 [13]	0:25.40 [13]	+3
		Britney Wong		1200-1000	1200-1000		(0:14.60)	(0:10.79)	(0:11.18)	(0:11.57)	(0:11.84)	(0:12.22)	

Background shading for fastest section

Report Created: Mon 01 January 2024 14:16:53 GMT+11 (Note: Timing is based on positional data)

Position in running at each section and finish SCN Saddle cloth number No data available at this section

No data available

**DNT** Did not track

Did not finish





### Race 2: Kookaburra Homes Maiden Plate - 1400m

01 January 2024 - 1:28PM

Track Rating: Good 4, Weather: Fine, Rail Position: True

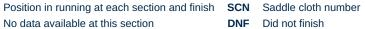


	Section Field Time	s						Overall 1:24.18 (0:13.82)	L1200 1:10.36 (0:10.64)	L1000 0:59.72 (0:11.12)	L800 0:48.60 (0:11.51)	L600 0:37.09 (0:11.78)	L400 0:25.31 (0:12.20)	
	Position	#	Horse/Jockey	Barrier	Top Speed [km/h]	Fastest Section	First 400m							From Winner [m]
	11	10	CODY'S SQUID	9	69.5	0:10.54	0:25.02	1:26.36	1:11.88 [12]	1:01.34 [11]	0:50.13 [10]	0:38.37 [12]	0:26.50 [12]	+2
			Dylan Caboche		1200-1000	1200-1000		(0:14.48)	(0:10.54)	(0:11.21)	(0:11.76)	(0:11.87)	(0:12.72)	
	12	2	CRACKEN GOOD TIME	6	68.7	0:10.80	0:24.63	1:26.44	1:12.61 [2]	1:01.81 [5]	0:50.76 [3]	0:39.10 [2]	0:26.97 [5]	+6
			Justin Potter		1200-1000	1200-1000		(0:13.83)	(0:10.80)	(0:11.05)	(0:11.66)	(0:12.13)	(0:12.88)	
	13	12	SHIFFANY	2	69.2	0:10.83	0:24.68	1:27.91	1:14.06 [3]	1:03.23 [6]	0:52.14 [4]	0:40.54 [3]	0:28.34 [8]	+0
			Alice Lindsay		1400-1200	1200-1000		(0:13.85)	(0:10.83)	(0:11.09)	(0:11.60)	(0:12.20)	(0:13.38)	

Background shading for fastest section

Report Created: Mon 01 January 2024 14:16:53 GMT+11 (Note: Timing is based on positional data)

No data available at this section









### Race 2: Kookaburra Homes Maiden Plate - 1400m

01 January 2024 - 1:28PM

Track Rating: Good 4, Weather: Fine, Rail Position: True



Section **Field Times**  L200

0:13.11 (0.13 11)

							(0:13.11)					
Position	#	Horse/Jockey	Barrier	Top Speed [km/h]	Fastest Section	First 400m		Margin				From Winner [m]
1	1	CHELSEA CUBE	1	69.0	0:10.60	0:24.46	0:13.12 [1]	1:24.18				
		Jacob Opperman		1400-1200	1200-1000		(0:13.12)					
2	3	HOLMES	5	68.2	0:10.90	0:24.84	0:13.02 [2]	2.0L				+8
		Todd Pannell		1200-1000	1200-1000		(0:13.02)					
3	4	MILITARY PRESS	10	68.9	0:10.57	0:25.02	0:12.91 [7]	3.0L				+7
		Rochelle Milnes		1200-1000	1200-1000		(0:12.91)					
4	5	WINNING AURA	12	68.1	0:10.78	0:24.98	0:13.18 [5]	3.9L			:	+13
		Jason Holder		1200-1000	1200-1000		(0:13.18)					
5	9	MISS VIGNETTE	4	68.8	0:10.73	0:24.55	0:13.12 [6]	4.1L				+8
		Jeffrey Maund		1200-1000	1200-1000		(0:13.12)					
6	6	SANPAGO	8	69.4	0:10.56	0:24.77	0:12.97 [9]	5.4L				+4
		Kelsey Hannan		1200-1000	1200-1000		(0:12.97)					
7	13	VALKUR	11	69.1	0:10.64	0:24.59	0:13.60 [4]	6.5L				+12
		Sophie Logan		1200-1000	1200-1000		(0:13.60)					
8	8	DETORON	7	67.1	0:10.92	0:24.84	0:13.56 [8]	7.3L		1		+14
		Caitlyn Munro		1200-1000	1200-1000		(0:13.56)					
9	11	LUNASHA	3	69.8	0:10.47	0:24.60	0:13.79 [3]	7.3L				+2
		Kayla Crowther		1200-1000	1200-1000		(0:13.79)					
10	7	CALL OUT FEE	13	67.5	0:10.79	0:25.39	0:13.18 [10]	7.6L				+3
		Britney Wong		1200-1000	1200-1000		(0:13.18)					

Background shading for fastest section

Report Created: Mon 01 January 2024 14:16:53 GMT+11 (Note: Timing is based on positional data)

Position in running at each section and finish SCN Saddle cloth number No data available at this section







## Race 2: Kookaburra Homes Maiden Plate - 1400m

01 January 2024 - 1:28PM

Track Rating: Good 4, Weather: Fine, Rail Position: True



**Section Field Times** 

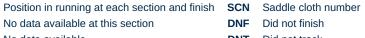
L200 0:13.11

Position	#	Horse/Jockey	Barrier	Top Speed [km/h]	Fastest Section	First 400m	(0:13.11)	Margin			From Winner [m]
11	10	CODY'S SQUID	9	69.5	0:10.54	0:25.02	0:13.78 [12]	13.7L			+2
		Dylan Caboche		1200-1000	1200-1000		(0:13.78)				
12	2	CRACKEN GOOD TIME	6	68.7	0:10.80	0:24.63	0:14.09 [11]	14.2L			+6
		Justin Potter		1200-1000	1200-1000		(0:14.09)				
13	12	SHIFFANY	2	69.2	0:10.83	0:24.68	0:14.96 [13]	23.4L			+0
		Alice Lindsay		1400-1200	1200-1000		(0:14.96)				

Background shading for fastest section

Report Created: Mon 01 January 2024 14:16:53 GMT+11 (Note: Timing is based on positional data)

Did not finish **DNT** Did not track





# Horse/Jockey Name CHELSEA CUBE Finish Rank 1 Fastest Section Time (Section) Top Speed [km/h] (Section) 69.0 (Overall)

**Finished** 



#### Thomas Farms RC Murray Bridge SA - Professional

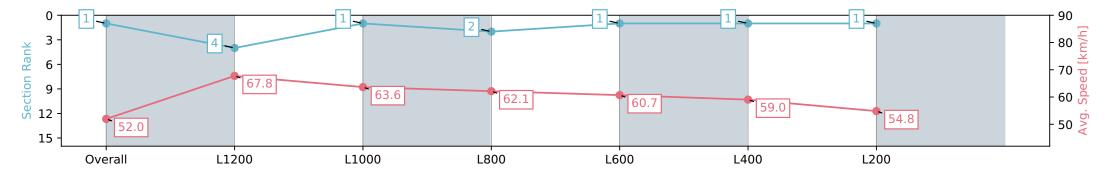
Race 2: Kookaburra Homes Maiden Plate - 1400m

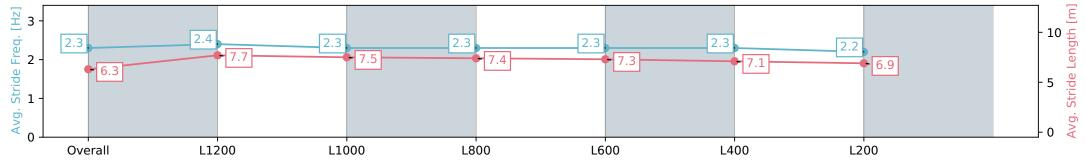
01 January 2024 - 1:28PM





Section	Overall	L1200	L1000	L800	L600	L400	L200
Section Times	1:24.18 [1] (0:13.86)	1:10.32 [4] (0:10.60)	0:59.72 [1] (0:11.15)	0:48.56 [2] (0:11.47)	0:37.10 [1] (0:11.78)	0:25.32 [1] (0:12.20)	0:13.12 [1] (0:13.12)
Average Speed [km/h]	52.0	67.8	63.6	62.1	60.7	59.0	54.8
Top Speed [km/h]	69.0	68.7	66.4	63.6	61.4	60.3	57.3
Avg. Dist. to Rail [m]	2.7	3.2	2.6	1.8	1.7	0.6	0.3
Avg. Stride Freq. [Hz]	2.3	2.4	2.3	2.3	2.3	2.3	2.2
Avg. Stride Length [m]	6.3	7.7	7.5	7.4	7.3	7.1	6.9





Report Created: Mon 01 January 2024 14:16:56 GMT+11 (Note: Timing is based on positional data)

[] Ranking at each section and finish

:--.- No data available at this section

NA No data available



Horse/Jockey Name
HOLMES
Finish Rank
2
Fastest Section Time (Section)
0:10.90 (L1200)
Top Speed [km/h] (Section)
68.2 (L1200)

**Finished** 



#### Thomas Farms RC Murray Bridge SA - Professional

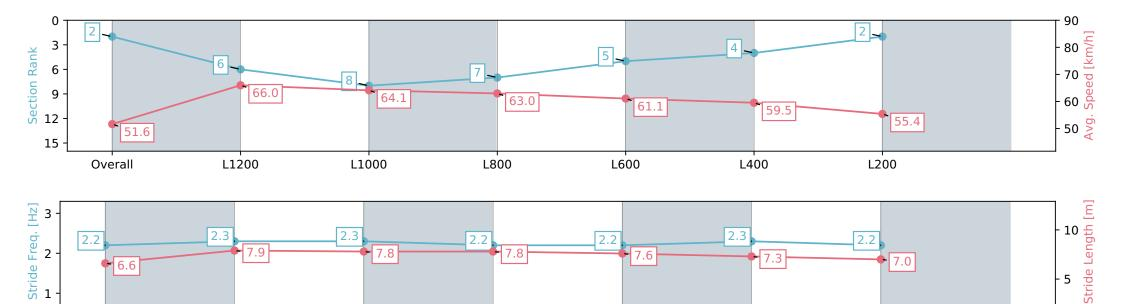
#### Race 2: Kookaburra Homes Maiden Plate - 1400m

01 January 2024 - 1:28PM

Track Rating: Good 4, Weather: Fine, Rail Position: True



Section	Overall	L1200	L1000	L800	L600	L400	L200
Section Times	1:24.49 [2] (0:13.94)	1:10.55 [6] (0:10.90)	0:59.65 [8] (0:11.17)	0:48.48 [7] (0:11.48)	0:37.00 [5] (0:11.89)	0:25.11 [4] (0:12.09)	0:13.02 [2] (0:13.02)
Average Speed [km/h]	51.6	66.0	64.1	63.0	61.1	59.5	55.4
Top Speed [km/h]	67.4	68.2	65.2	63.8	62.0	60.6	58.1
Avg. Dist. to Rail [m]	1.7	1.7	1.0	1.0	2.4	4.0	5.0
Avg. Stride Freq. [Hz]	2.2	2.3	2.3	2.2	2.2	2.3	2.2
Avg. Stride Length [m]	6.6	7.9	7.8	7.8	7.6	7.3	7.0



L600

L400

L800



L1000

L1200

[] Ranking at each section and finish

-:--.- No data available at this section

Overall

NA No data available

Avg.

**Race State** 



L200

Avg.

Horse/Jockey Name MILITARY PRESS
Finish Rank 3
Fastest Section Time (Section) 0:10.57 (L1200)
Top Speed [km/h] (Section) 68.9 (L1200)

**Finished** 



#### **Thomas Farms RC Murray Bridge SA - Professional**

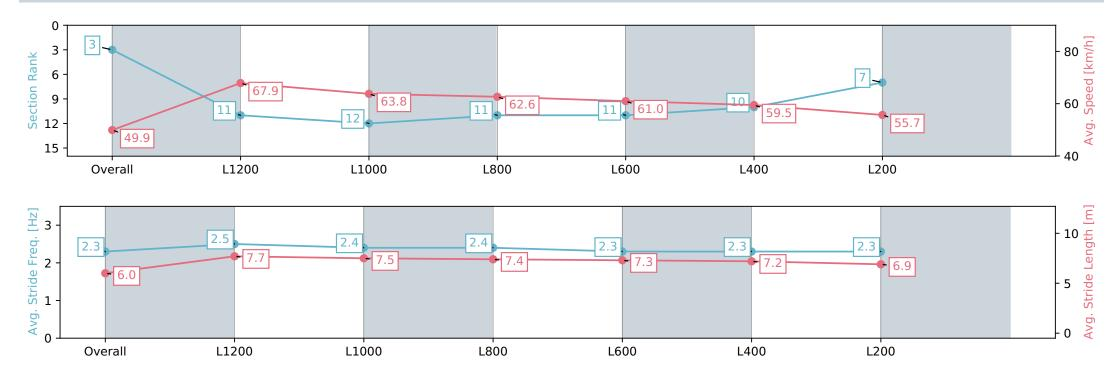
Race 2: Kookaburra Homes Maiden Plate - 1400m

01 January 2024 - 1:28PM





Section	Overall	L1200	L1000	L800	L600	L400	L200
Section Times	1:24.66 [3] (0:14.44)	1:10.22 [11] (0:10.57)	0:59.64 [12] (0:11.22)	0:48.42 [11] (0:11.53)	0:36.89 [11] (0:11.86)	0:25.03 [10] (0:12.12)	0:12.91 [7] (0:12.91)
Average Speed [km/h]	49.9	67.9	63.8	62.6	61.0	59.5	55.7
Top Speed [km/h]	68.0	68.9	66.6	63.7	62.1	61.5	58.1
Avg. Dist. to Rail [m]	6.0	2.3	1.2	1.1	0.6	1.1	0.5
Avg. Stride Freq. [Hz]	2.3	2.5	2.4	2.4	2.3	2.3	2.3
Avg. Stride Length [m]	6.0	7.7	7.5	7.4	7.3	7.2	6.9





[] Ranking at each section and finish

:--.- No data available at this section

NA No data available



Horse/Jockey Name	WINNING AURA
Finish Rank	4
Fastest Section Time (Section)	0:10.78 (L1200)
Top Speed [km/h] (Section)	68.1 (L1200)



#### **Thomas Farms RC Murray Bridge SA - Professional**

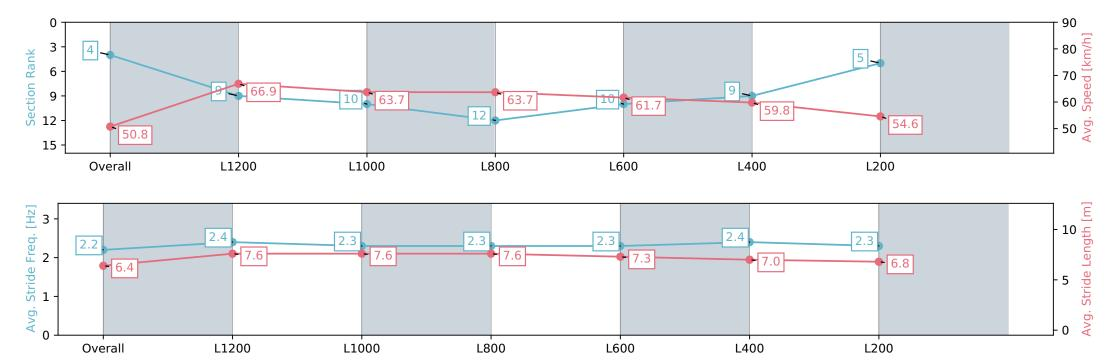
Race 2: Kookaburra Homes Maiden Plate - 1400m

01 January 2024 - 1:28PM





Section	Overall	L1200	L1000	L800	L600	L400	L200
Section Times	1:24.80 [4] (0:14.20)	1:10.60 [9] (0:10.78)	0:59.82 [10] (0:11.36)	0:48.46 [12] (0:11.43)	0:37.03 [10] (0:11.82)	0:25.21 [9] (0:12.03)	0:13.18 [5] (0:13.18)
Average Speed [km/h]	50.8	66.9	63.7	63.7	61.7	59.8	54.6
Top Speed [km/h]	68.0	68.1	65.1	65.0	63.0	62.8	56.8
Avg. Dist. to Rail [m]	8.1	0.4	1.3	1.8	3.2	6.0	7.0
Avg. Stride Freq. [Hz]	2.2	2.4	2.3	2.3	2.3	2.4	2.3
Avg. Stride Length [m]	6.4	7.6	7.6	7.6	7.3	7.0	6.8



Report Created: Mon 01 January 2024 14:17:04 GMT+11 (Note: Timing is based on positional data)

[] Ranking at each section and finish

:--.- No data available at this section

NA No data available



Horse/Jockey Name	MISS VIGNETTE
Finish Rank	5
Fastest Section Time (Section)	0:10.73 (L1200)
Top Speed [km/h] (Section)	68.8 (L1200)



#### Thomas Farms RC Murray Bridge SA - Professional

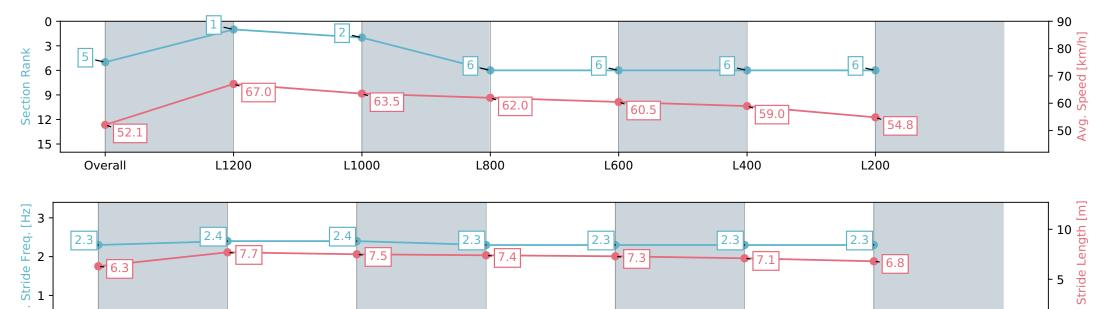
Race 2: Kookaburra Homes Maiden Plate - 1400m

01 January 2024 - 1:28PM





Section	Overall	L1200	L1000	L800	L600	L400	L200
Section Times	1:24.83 [5] (0:13.82)	1:11.01 [1] (0:10.73)	1:00.28 [2] (0:11.28)	0:49.00 [6] (0:11.70)	0:37.30 [6] (0:11.95)	0:25.35 [6] (0:12.23)	0:13.12 [6] (0:13.12)
Average Speed [km/h]	52.1	67.0	63.5	62.0	60.5	59.0	54.8
Top Speed [km/h]	68.3	68.8	65.9	62.9	61.6	61.5	56.9
Avg. Dist. to Rail [m]	1.3	1.7	0.7	1.1	1.4	2.0	3.1
Avg. Stride Freq. [Hz]	2.3	2.4	2.4	2.3	2.3	2.3	2.3
Avg. Stride Length [m]	6.3	7.7	7.5	7.4	7.3	7.1	6.8



L600

L400

L800

Report Created: Mon 01 January 2024 14:17:07 GMT+11 (Note: Timing is based on positional data)

L1000

L1200

[] Ranking at each section and finish

:--.- No data available at this section

Overall

NA No data available

Avg.

**Race State** 



L200

Avg.

Horse/Jockey Name	SANPAGO
Finish Rank	6
Fastest Section Time (Section)	0:10.56 (L1200)
Top Speed [km/h] (Section)	69.4 (L1200)
Race State	Finished



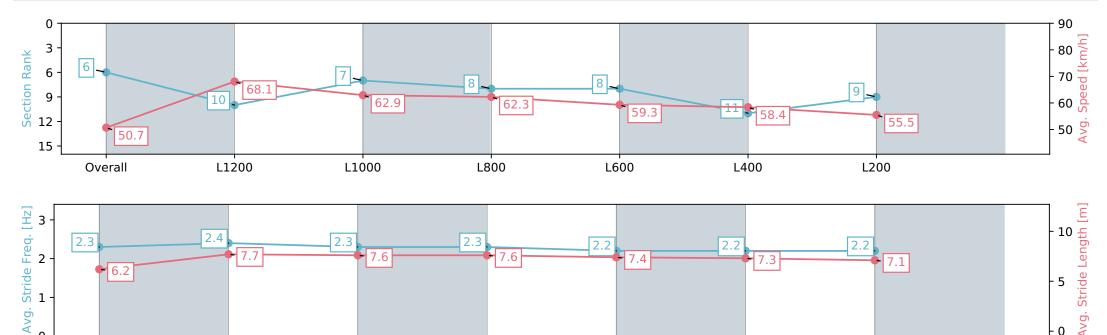
Race 2: Kookaburra Homes Maiden Plate - 1400m

01 January 2024 - 1:28PM





Section	Overall	L1200	L1000	L800	L600	L400	L200
Section Times	1:25.04 [6] (0:14.20)	1:10.84 [10] (0:10.56)	1:00.27 [7] (0:11.34)	0:48.93 [8] (0:11.54)	0:37.39 [8] (0:12.08)	0:25.31 [11] (0:12.34)	0:12.97 [9] (0:12.97)
Average Speed [km/h]	50.7	68.1	62.9	62.3	59.3	58.4	55.5
Top Speed [km/h]	68.3	69.4	65.1	63.0	62.1	58.8	58.2
Avg. Dist. to Rail [m]	4.3	2.0	1.4	0.4	0.8	2.5	5.6
Avg. Stride Freq. [Hz]	2.3	2.4	2.3	2.3	2.2	2.2	2.2
Avg. Stride Length [m]	6.2	7.7	7.6	7.6	7.4	7.3	7.1



L600

L400

L800

Report Created: Mon 01 January 2024 14:17:10 GMT+11 (Note: Timing is based on positional data)

L1000

L1200

Ranking at each section and finish

No data available at this section

Overall

NA No data available



L200

Avg.

Horse/Jockey Name	VALKUR
Finish Rank	7
Fastest Section Time (Section)	0:10.64 (L1200)
Top Speed [km/h] (Section)	69.1 (L1200)
Race State	Finished



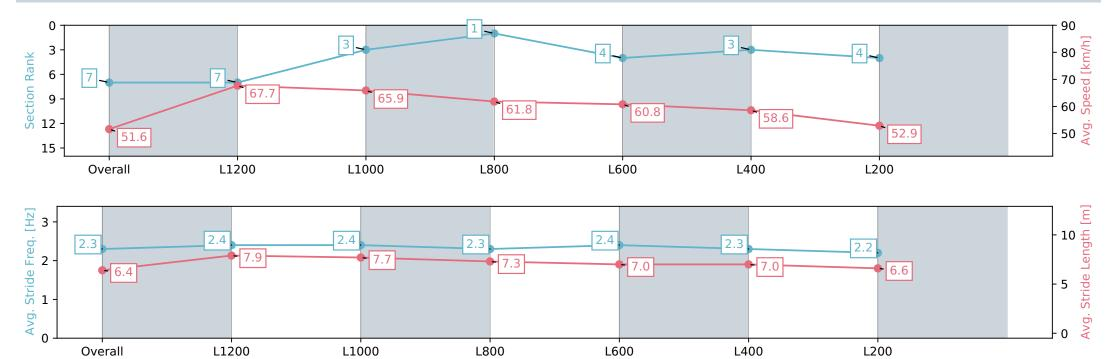
Race 2: Kookaburra Homes Maiden Plate - 1400m

01 January 2024 - 1:28PM





Section	Overall	L1200	L1000	L800	L600	L400	L200
Section Times	1:25.22 [7] (0:13.95)	1:11.27 [7] (0:10.64)	1:00.63 [3] (0:10.98)	0:49.65 [1] (0:11.82)	0:37.83 [4] (0:11.94)	0:25.89 [3] (0:12.28)	0:13.60 [4] (0:13.60)
Average Speed [km/h]	51.6	67.7	65.9	61.8	60.8	58.6	52.9
Top Speed [km/h]	67.5	69.1	67.2	64.0	61.9	61.8	56.2
Avg. Dist. to Rail [m]	6.6	1.7	1.4	2.4	1.9	3.6	4.7
Avg. Stride Freq. [Hz]	2.3	2.4	2.4	2.3	2.4	2.3	2.2
Avg. Stride Length [m]	6.4	7.9	7.7	7.3	7.0	7.0	6.6



Report Created: Mon 01 January 2024 14:17:13 GMT+11 (Note: Timing is based on positional data)

[] Ranking at each section and finish

:--.- No data available at this section

NA No data available



Horse/Jockey Name	DETORON
Finish Rank	8
Fastest Section Time (Section)	0:10.92 (L1200)
Top Speed [km/h] (Section)	67.1 (L1200)



#### **Thomas Farms RC Murray Bridge SA - Professional**

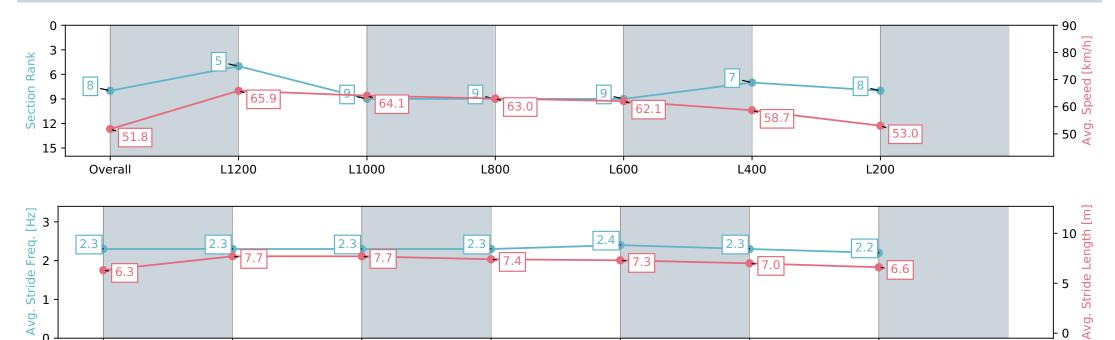
Race 2: Kookaburra Homes Maiden Plate - 1400m

01 January 2024 - 1:28PM





Section	Overall	L1200	L1000	L800	L600	L400	L200
Section Times	1:25.35 [8] (0:13.92)	1:11.43 [5] (0:10.92)	1:00.51 [9] (0:11.31)	0:49.20 [9] (0:11.59)	0:37.61 [9] (0:11.75)	0:25.86 [7] (0:12.28)	0:13.56 [8] (0:13.56)
Average Speed [km/h]	51.8	65.9	64.1	63.0	62.1	58.7	53.0
Top Speed [km/h]	67.0	67.1	65.3	64.6	63.0	61.2	55.7
Avg. Dist. to Rail [m]	4.1	0.9	1.2	3.1	3.1	5.6	6.9
Avg. Stride Freq. [Hz]	2.3	2.3	2.3	2.3	2.4	2.3	2.2
Avg. Stride Length [m]	6.3	7.7	7.7	7.4	7.3	7.0	6.6



L600

L400

L800

Report Created: Mon 01 January 2024 14:17:16 GMT+11 (Note: Timing is based on positional data)

L1000

L1200

[] Ranking at each section and finish

:--.- No data available at this section

Overall

NA No data available

**Race State** 



L200

Horse/Jockey Name	LUNASHA
Finish Rank	9
Fastest Section Time (Section)	0:10.47 (L1200)
Top Speed [km/h] (Section)	69.8 (L1200)
Race State	Finished



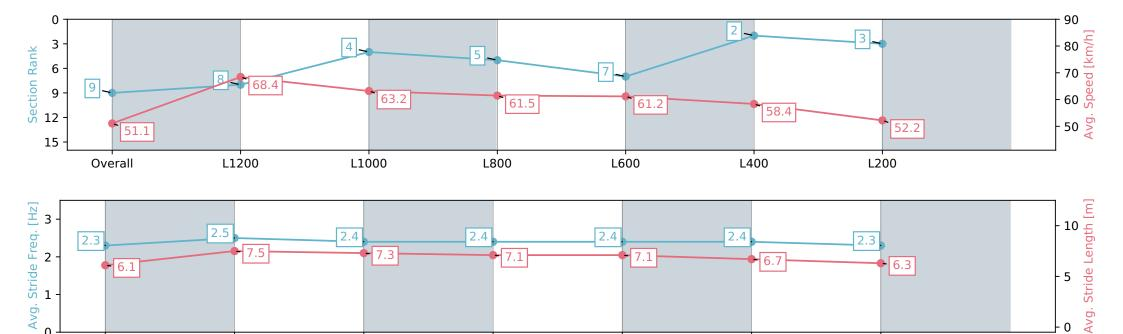
Race 2: Kookaburra Homes Maiden Plate - 1400m

01 January 2024 - 1:28PM





Section	Overall	L1200	L1000	L800	L600	L400	L200
Section Times	1:25.35 [9] (0:14.13)	1:11.22 [8] (0:10.47)	1:00.75 [4] (0:11.21)	0:49.54 [5] (0:11.72)	0:37.82 [7] (0:11.69)	0:26.13 [2] (0:12.34)	0:13.79 [3] (0:13.79)
Average Speed [km/h]	51.1	68.4	63.2	61.5	61.2	58.4	52.2
Top Speed [km/h]	68.6	69.8	64.3	63.3	62.0	61.5	55.8
Avg. Dist. to Rail [m]	1.3	4.3	2.8	0.7	1.3	0.5	1.4
Avg. Stride Freq. [Hz]	2.3	2.5	2.4	2.4	2.4	2.4	2.3
Avg. Stride Length [m]	6.1	7.5	7.3	7.1	7.1	6.7	6.3



L600

L400

L800

Report Created: Mon 01 January 2024 14:17:19 GMT+11 (Note: Timing is based on positional data)

L1000

L1200

[] Ranking at each section and finish

:--.- No data available at this section

Overall

NA No data available



L200

Horse/Jockey Name	CALL OUT FEE
Finish Rank	10
Fastest Section Time (Section)	0:10.79 (L1200)
Top Speed [km/h] (Section)	67.5 (L1200)



#### **Thomas Farms RC Murray Bridge SA - Professional**

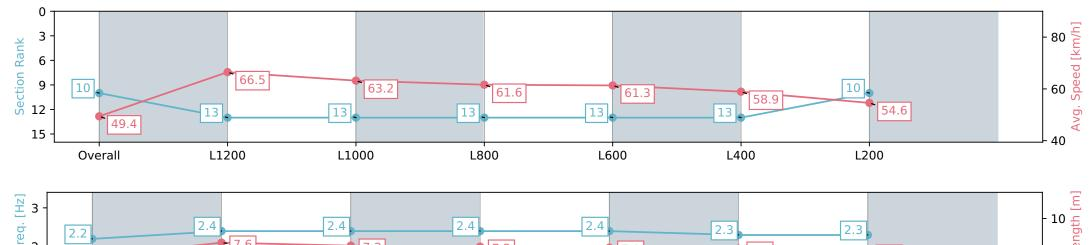
Race 2: Kookaburra Homes Maiden Plate - 1400m

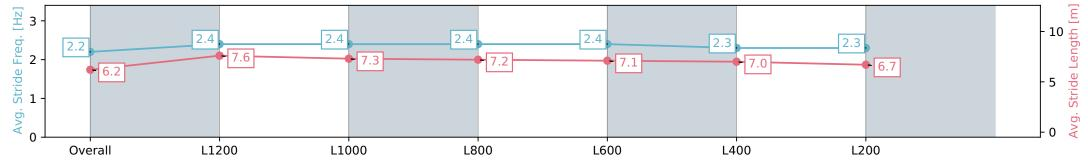
01 January 2024 - 1:28PM





Section	Overall	L1200	L1000	L800	L600	L400	L200
Section Times	1:25.39 [10] (0:14.60)	1:10.79 [13] (0:10.79)	1:00.00 [13] (0:11.18)	0:48.82 [13] (0:11.57)	0:37.24 [13] (0:11.84)	0:25.40 [13] (0:12.22)	0:13.18 [10] (0:13.18)
Average Speed [km/h]	49.4	66.5	63.2	61.6	61.3	58.9	54.6
Top Speed [km/h]	65.2	67.5	65.3	63.2	62.9	60.9	57.1
Avg. Dist. to Rail [m]	8.5	2.9	3.5	1.5	2.1	8.4	9.9
Avg. Stride Freq. [Hz]	2.2	2.4	2.4	2.4	2.4	2.3	2.3
Avg. Stride Length [m]	6.2	7.6	7.3	7.2	7.1	7.0	6.7





Report Created: Mon 01 January 2024 14:17:21 GMT+11 (Note: Timing is based on positional data)

[] Ranking at each section and finish

-:--- No data available at this section

NA No data available



Horse/Jockey Name	CODY'S SQUID
Finish Rank	11
Fastest Section Time (Section)	0:10.54 (L1200)
Top Speed [km/h] (Section)	69.5 (L1200)
Race State	Finished



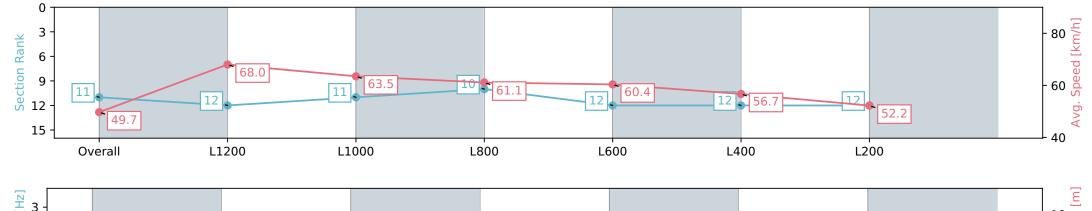
Race 2: Kookaburra Homes Maiden Plate - 1400m

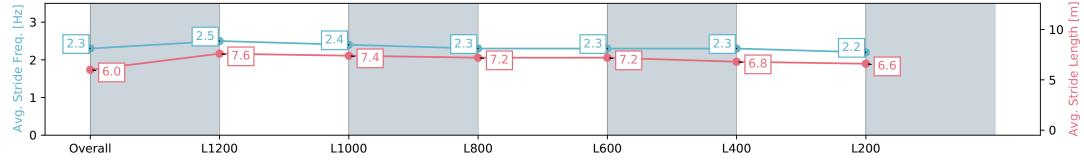
01 January 2024 - 1:28PM





Section	Overall	L1200	L1000	L800	L600	L400	L200
Section Times	1:26.36 [11] (0:14.48)	1:11.88 [12] (0:10.54)	1:01.34 [11] (0:11.21)	0:50.13 [10] (0:11.76)	0:38.37 [12] (0:11.87)	0:26.50 [12] (0:12.72)	0:13.78 [12] (0:13.78)
Average Speed [km/h]	49.7	68.0	63.5	61.1	60.4	56.7	52.2
Top Speed [km/h]	67.4	69.5	65.5	62.0	62.0	60.3	54.2
Avg. Dist. to Rail [m]	4.7	3.3	2.6	0.5	1.2	1.6	4.3
Avg. Stride Freq. [Hz]	2.3	2.5	2.4	2.3	2.3	2.3	2.2
Avg. Stride Length [m]	6.0	7.6	7.4	7.2	7.2	6.8	6.6





Report Created: Mon 01 January 2024 14:17:24 GMT+11 (Note: Timing is based on positional data)

Ranking at each section and finish

No data available at this section

NA No data available



Horse/Jockey Name	CRACKEN GOOD TIME
Finish Rank	12
Fastest Section Time (Section)	0:10.80 (L1200)
Top Speed [km/h] (Section)	68.7 (L1200)



#### **Thomas Farms RC Murray Bridge SA - Professional**

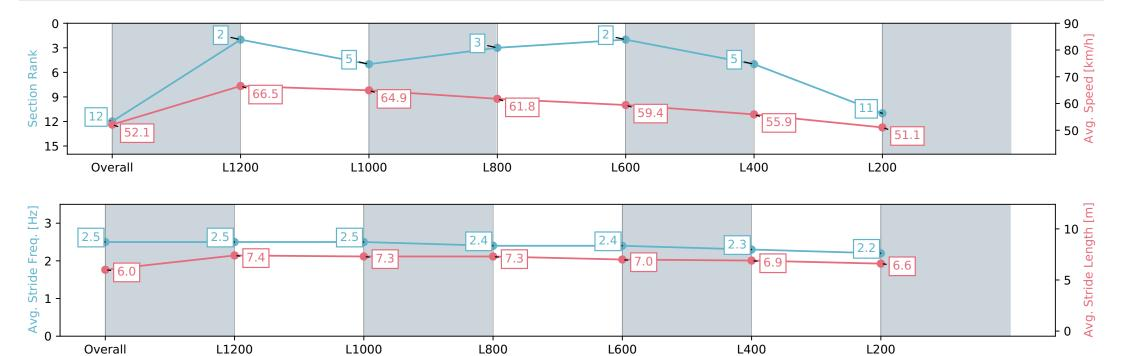
Race 2: Kookaburra Homes Maiden Plate - 1400m

01 January 2024 - 1:28PM





Section	Overall	L1200	L1000	L800	L600	L400	L200
Section Times	1:26.44 [12] (0:13.83)	1:12.61 [2] (0:10.80)	1:01.81 [5] (0:11.05)	0:50.76 [3] (0:11.66)	0:39.10 [2] (0:12.13)	0:26.97 [5] (0:12.88)	0:14.09 [11] (0:14.09)
Average Speed [km/h]	52.1	66.5	64.9	61.8	59.4	55.9	51.1
Top Speed [km/h]	67.9	68.7	65.7	63.6	60.3	58.8	53.5
Avg. Dist. to Rail [m]	2.6	0.2	0.8	0.3	0.6	0.6	1.2
Avg. Stride Freq. [Hz]	2.5	2.5	2.5	2.4	2.4	2.3	2.2
Avg. Stride Length [m]	6.0	7.4	7.3	7.3	7.0	6.9	6.6



Report Created: Mon 01 January 2024 14:17:27 GMT+11 (Note: Timing is based on positional data)

[] Ranking at each section and finish

-:--- No data available at this section

NA No data available



Horse/Jockey Name
SHIFFANY
Finish Rank
13
Fastest Section Time (Section)
0:10.83 (L1200)
Top Speed [km/h] (Section)
69.2 (Overall)

**Finished** 



#### **Thomas Farms RC Murray Bridge SA - Professional**

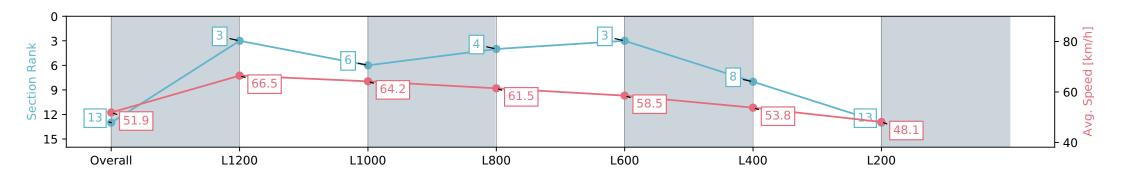
Race 2: Kookaburra Homes Maiden Plate - 1400m

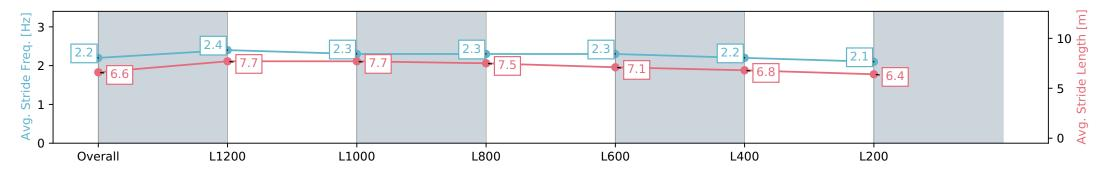
01 January 2024 - 1:28PM





Section	Overall	L1200	L1000	L800	L600	L400	L200
Section Times	1:27.91 [13] (0:13.85)	1:14.06 [3] (0:10.83)	1:03.23 [6] (0:11.09)	0:52.14 [4] (0:11.60)	0:40.54 [3] (0:12.20)	0:28.34 [8] (0:13.38)	0:14.96 [13] (0:14.96)
Average Speed [km/h]	51.9	66.5	64.2	61.5	58.5	53.8	48.1
Top Speed [km/h]	69.2	68.5	66.3	63.1	60.5	57.0	50.6
Avg. Dist. to Rail [m]	1.6	1.9	2.0	1.9	1.7	1.3	4.5
Avg. Stride Freq. [Hz]	2.2	2.4	2.3	2.3	2.3	2.2	2.1
Avg. Stride Length [m]	6.6	7.7	7.7	7.5	7.1	6.8	6.4





Report Created: Mon 01 January 2024 14:17:30 GMT+11 (Note: Timing is based on positional data)

[] Ranking at each section and finish

:--.- No data available at this section

NA No data available

