Sportsbet Gawler SA



Race 5: Wolf Blass Adelaide Hills Wine Bar Hahndorf Benchmark 56 Handicap - 1100m 16 July 2025 - 3:06PM



Track Rating: Heavy 8, Weather: Overcast, Rail Position: +3m 1400m-1200m, +6m 1200m-800m, +7m 800m-400m, +5m 400m-0m, True Remainder

Section Field Time	s						Overall 1:09.04 (0:08.42)	L1000 1:00.62 (0:11.83)	L800 0:48.79 (0:12.23)	L600 0:36.55 (0:12.02)	L400 0:24.53 (0:11.88)	L200 0:12.65 (0:12.65)		
Position	#	Horse/Jockey	Barrier	Top Speed [km/h]	Fastest Section	First 400m							Margin	Distance Travelled From Winner [m]
1	9	ALOHA BLUE	10	63.5	0:11.75	0:26.63	1:09.04	1:00.13 [10]	0:48.38 [6]	0:36.40 [4]	0:24.53 [2]	0:12.65 [1]	1:09.04	
		Jason Holder		1200-1000	1000-800		(0:08.91)	(0:11.75)	(0:11.98)	(0:11.87)	(0:11.88)	(0:12.65)		
2	2	BABAYKA	5	63.1	0:11.76	0:26.20	1:09.48	1:00.99 [3]	0:49.23 [1]	0:36.97 [2]	0:24.93 [3]	0:12.84 [2]	2.48L	-3
		Caitlin Tootell		1200-1000	1000-800		(0:08.49)	(0:11.76)	(0:12.26)	(0:12.04)	(0:12.09)	(0:12.84)		
3	8	I LOVERAIN	7	62.4	0:11.86	0:27.10	1:09.49	1:00.58 [9]	0:48.40 [10]	0:36.36 [9]	0:24.49 [8]	0:12.63 [5]	2.52L	-5
		Jake Toeroek		800-600	400-200		(0:08.91)	(0:12.18)	(0:12.04)	(0:11.87)	(0:11.86)	(0:12.63)		
4	6	JUSTICA'S BONUS	4	61.8	0:12.00	0:26.57	1:09.50	1:00.92 [5]	0:48.85 [4]	0:36.85 [5]	0:24.79 [5]	0:12.61 [6]	2.61L	-7
		Isaac Sit		1000-800	800-600		(0:08.57)	(0:12.07)	(0:12.00)	(0:12.06)	(0:12.18)	(0:12.61)		
5	3	KUSHAN KHANIVALE	9	63.4	0:11.83	0:26.53	1:09.56	1:00.91 [6]	0:48.91 [5]	0:37.08 [1]	0:25.06 [1]	0:12.82 [4]	2.94L	+1
		Alyssa Webb		1000-800	800-600		(0:08.65)	(0:12.00)	(0:11.83)	(0:12.02)	(0:12.24)	(0:12.82)		
6	1	COOL THE JETS	6	63.1	0:11.87	0:26.85	1:09.62	1:01.12 [4]	0:48.91 [7]	0:36.77 [7]	0:24.84 [6]	0:12.97 [3]	3.29L	+4
		Brooke King		600-400	400-200		(0:08.50)	(0:12.21)	(0:12.14)	(0:11.93)	(0:11.87)	(0:12.97)		
7	10	PONTY WELL	8	62.5	0:11.91	0:27.30	1:09.64	1:00.82 [7]	0:48.58 [9]	0:36.49 [10]	0:24.58 [9]	0:12.66 [7]	3.36L	+2
		Polly Brewster		1000-800	600-400		(0:08.82)	(0:12.24)	(0:12.09)	(0:11.91)	(0:11.92)	(0:12.66)		
8	4	PRODIGAL LAD	2	61.0	0:12.14	0:26.69	1:09.78	1:01.31 [2]	0:49.17 [3]	0:36.97 [6]	0:24.83 [7]	0:12.66 [8]	4.2L	-5
		Alysha Warren		1000-800	1000-800		(0:08.47)	(0:12.14)	(0:12.20)	(0:12.14)	(0:12.17)	(0:12.66)		
9	5	FLYIN' FOR US	1	62.1	0:12.05	0:26.91	1:10.98	1:02.12 [8]	0:50.03 [8]	0:37.98 [8]	0:25.81 [10]	0:13.36 [10]	10.98L	-11
		Rochelle Milnes		1200-1000	800-600		(0:08.86)	(0:12.09)	(0:12.05)	(0:12.17)	(0:12.45)	(0:13.36)		
10	7	QUANAH	3	61.8	0:12.05	0:26.47	1:11.23	1:02.82 [1]	0:50.71 [2]	0:38.66 [3]	0:26.59 [4]	0:13.95 [9]	12.44L	-10
		Alana Livesey		1200-1000	800-600		(0:08.41)	(0:12.11)	(0:12.05)	(0:12.07)	(0:12.64)	(0:13.95)		

Scratched: Sir Leapalot (#11), Big Shaq (#12), Prince Kuro (#13), Mr Ferrari (#14)

Report Created: Wed 16 July 2025 15:53:23 GMT+10 (Note: Timing is based on positional data)

[] Position in running at each section and finish

-:--.- No data available at this section NA No data available

Background shading for fastest section

Saddle cloth number

DNF Did not finishDNT Did not track



Page 1/11

Horse/Jockey Name	ALOHA BLUE/Jason Holder
Finish Rank	1
Fastest Section Time (Section)	0:11.75 (L1000)
Top Speed [km/h] (Section)	63.5 (Overall)
Race State	Finished



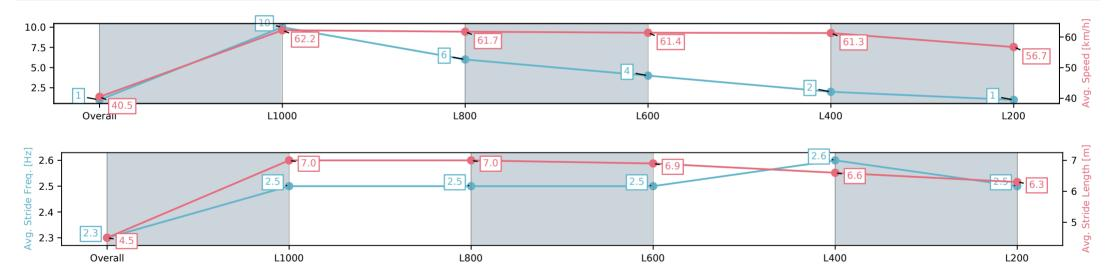
Race 5: Wolf Blass Adelaide Hills Wine Bar Hahndorf Benchmark 56 Handicap - 1100m

16 July 2025 - 3:06PM



Track Rating: Heavy 8, Weather: Overcast, Rail Position: +3m 1400m-1200m, +6m 1200m-800m, +7m 800m-400m, +5m 400m-0m, True Remainder

Section	Overall	L1000	L800	L600	L400	L200
Section Times	1:09.04[1] (0:08.91)	1:00.13[10] (0:11.75)	0:48.38[6] (0:11.98)	0:36.40[4] (0:11.87)	0:24.53[2] (0:11.88)	0:12.65[1] (0:12.65)
Average Speed [km/h]	40.5	62.2	61.7	61.4	61.3	56.7
Top Speed [km/h]	59.0	63.5	62.5	62.0	61.9	59.9
Avg. Dist. to Rail [m]	8.3	5.4	4.1	3.0	5.3	8.1
Avg. Stride Freq. [Hz]	2.3	2.5	2.5	2.5	2.6	2.5
Avg. Stride Length [m]	4.5	7.0	7.0	6.9	6.6	6.3





Ranking at each section and finish

:--.- No data available at this section



Horse/Jockey Name	BABAYKA/Caitlin Tootell
Finish Rank	2
Fastest Section Time (Section)	0:11.76 (L1000)
Top Speed [km/h] (Section)	63.1 (Overall)
Race State	Finished



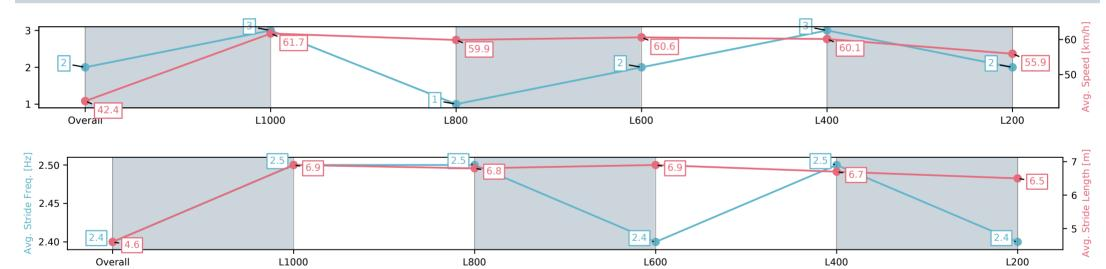
Race 5: Wolf Blass Adelaide Hills Wine Bar Hahndorf Benchmark 56 Handicap - 1100m

16 July 2025 - 3:06PM



Track Rating: Heavy 8, Weather: Overcast, Rail Position: +3m 1400m-1200m, +6m 1200m-800m, +7m 800m-400m, +5m 400m-0m, True Remainder

Section	Overall	L1000	L800	L600	L400	L200
Section Times	1:09.48[2] (0:08.49)	1:00.99[3] (0:11.76)	0:49.23[1] (0:12.26)	0:36.97[2] (0:12.04)	0:24.93[3] (0:12.09)	0:12.84[2] (0:12.84)
Average Speed [km/h]	42.4	61.7	59.9	60.6	60.1	55.9
Top Speed [km/h]	59.4	63.1	62.5	62.0	60.6	59.2
Avg. Dist. to Rail [m]	4.1	2.8	3.1	2.7	5.0	5.4
Avg. Stride Freq. [Hz]	2.4	2.5	2.5	2.4	2.5	2.4
Avg. Stride Length [m]	4.6	6.9	6.8	6.9	6.7	6.5





] Ranking at each section and finish

:--.- No data available at this section



Horse/Jockey Name	I LOVERAIN/Jake Toeroek
Finish Rank	3
Fastest Section Time (Section)	0:11.86 (L400)
Top Speed [km/h] (Section)	62.4 (L800)
Race State	Finished



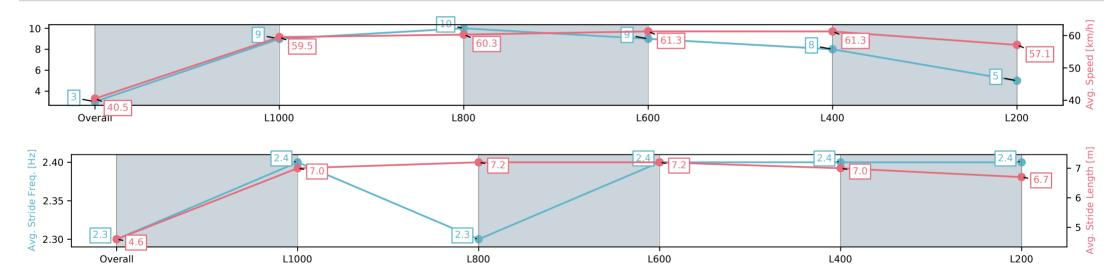
Race 5: Wolf Blass Adelaide Hills Wine Bar Hahndorf Benchmark 56 Handicap - 1100m

16 July 2025 - 3:06PM



Track Rating: Heavy 8, Weather: Overcast, Rail Position: +3m 1400m-1200m, +6m 1200m-800m, +7m 800m-400m, +5m 400m-0m, True Remainder

Section	Overall	L1000	L800	L600	L400	L200
Section Times	1:09.49[3] (0:08.91)	1:00.58[9] (0:12.18)	0:48.40[10] (0:12.04)	0:36.36[9] (0:11.87)	0:24.49[8] (0:11.86)	0:12.63[5] (0:12.63)
Average Speed [km/h]	40.5	59.5	60.3	61.3	61.3	57.1
Top Speed [km/h]	60.0	61.3	61.4	62.4	62.2	60.1
Avg. Dist. to Rail [m]	5.0	2.9	1.6	2.0	5.8	8.0
Avg. Stride Freq. [Hz]	2.3	2.4	2.3	2.4	2.4	2.4
Avg. Stride Length [m]	4.6	7.0	7.2	7.2	7.0	6.7





] Ranking at each section and finish

:--.- No data available at this section



Horse/Jockey Name	JUSTICA'S BONUS/Isaac Sit
Finish Rank	4
Fastest Section Time (Section)	0:12.00 (L800)
Top Speed [km/h] (Section)	61.8 (L1000)
Race State	Finished



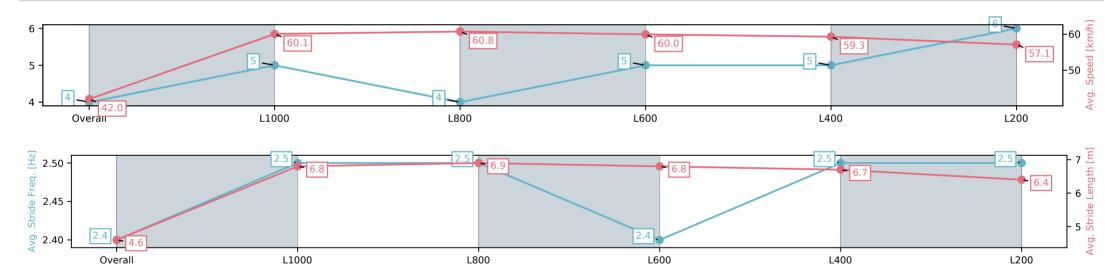
Race 5: Wolf Blass Adelaide Hills Wine Bar Hahndorf Benchmark 56 Handicap - 1100m

16 July 2025 - 3:06PM



Track Rating: Heavy 8, Weather: Overcast, Rail Position: +3m 1400m-1200m, +6m 1200m-800m, +7m 800m-400m, +5m 400m-0m, True Remainder

Section	Overall	L1000	L800	L600	L400	L200
Section Times	1:09.50[4] (0:08.57)	1:00.92[5] (0:12.07)	0:48.85[4] (0:12.00)	0:36.85[5] (0:12.06)	0:24.79[5] (0:12.18)	0:12.61[6] (0:12.61)
Average Speed [km/h]	42.0	60.1	60.8	60.0	59.3	57.1
Top Speed [km/h]	58.8	61.0	61.8	60.7	60.4	59.0
Avg. Dist. to Rail [m]	3.5	2.6	1.9	0.8	3.0	2.3
Avg. Stride Freq. [Hz]	2.4	2.5	2.5	2.4	2.5	2.5
Avg. Stride Length [m]	4.6	6.8	6.9	6.8	6.7	6.4





] Ranking at each section and finish

:--.- No data available at this section



Horse/Jockey Name	KUSHAN KHANIVALE/Alyssa Webb
Finish Rank	5
Fastest Section Time (Section)	0:11.83 (L800)
Top Speed [km/h] (Section)	63.4 (L1000)
Race State	Finished



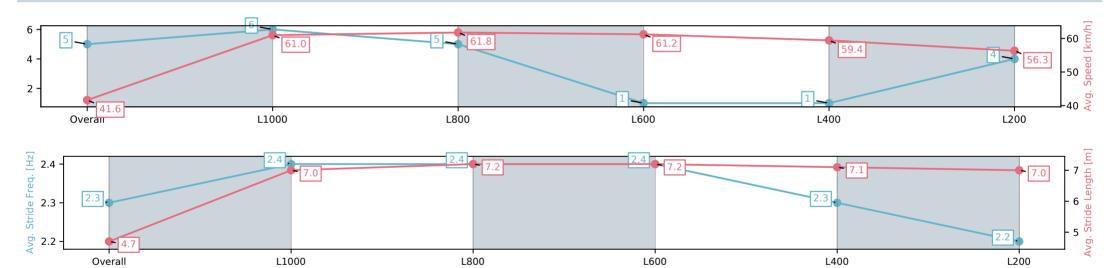
Race 5: Wolf Blass Adelaide Hills Wine Bar Hahndorf Benchmark 56 Handicap - 1100m

16 July 2025 - 3:06PM



Track Rating: Heavy 8, Weather: Overcast, Rail Position: +3m 1400m-1200m, +6m 1200m-800m, +7m 800m-400m, +5m 400m-0m, True Remainder

Section	Overall	L1000	L800	L600	L400	L200
Section Times	1:09.56[5] (0:08.65)	1:00.91[6] (0:12.00)	0:48.91[5] (0:11.83)	0:37.08[1] (0:12.02)	0:25.06[1] (0:12.24)	0:12.82[4] (0:12.82)
Average Speed [km/h]	41.6	61.0	61.8	61.2	59.4	56.3
Top Speed [km/h]	57.4	63.3	63.4	61.9	60.8	58.4
Avg. Dist. to Rail [m]	7.4	5.6	3.0	4.1	7.4	7.8
Avg. Stride Freq. [Hz]	2.3	2.4	2.4	2.4	2.3	2.2
Avg. Stride Length [m]	4.7	7.0	7.2	7.2	7.1	7.0





] Ranking at each section and finish

:--.- No data available at this section



Horse/Jockey Name	COOL THE JETS/Brooke King
Finish Rank	6
Fastest Section Time (Section)	0:11.87 (L400)
Top Speed [km/h] (Section)	63.1 (L600)
Race State	Finished



Race 5: Wolf Blass Adelaide Hills Wine Bar Hahndorf Benchmark 56 Handicap - 1100m

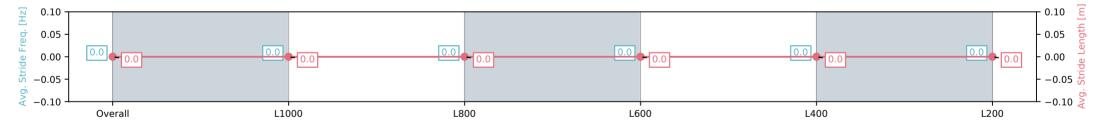
16 July 2025 - 3:06PM



Track Rating: Heavy 8, Weather: Overcast, Rail Position: +3m 1400m-1200m, +6m 1200m-800m, +7m 800m-400m, +5m 400m-0m, True Remainder

Section	Overall	L1000	L800	L600	L400	L200
Section Times	1:09.62[6] (0:08.50)	1:01.12[4] (0:12.21)	0:48.91[7] (0:12.14)	0:36.77[7] (0:11.93)	0:24.84[6] (0:11.87)	0:12.97[3] (0:12.97)
Average Speed [km/h]	42.2	60.0	61.0	61.6	61.8	55.4
Top Speed [km/h]	58.7	62.6	62.8	62.5	63.1	60.1
Avg. Dist. to Rail [m]	5.4	5.3	4.6	5.3	9.2	10.0
Avg. Stride Freq. [Hz]	0.0	0.0	0.0	0.0	0.0	0.0
Avg. Stride Length [m]	0.0	0.0	0.0	0.0	0.0	0.0







Ranking at each section and finish

:--.- No data available at this section



Horse/Jockey Name	PONTY WELL/Polly Brewster
Finish Rank	7
Fastest Section Time (Section)	0:11.91 (L600)
Top Speed [km/h] (Section)	62.5 (L1000)
Race State	Finished



Race 5: Wolf Blass Adelaide Hills Wine Bar Hahndorf Benchmark 56 Handicap - 1100m

16 July 2025 - 3:06PM



Track Rating: Heavy 8, Weather: Overcast, Rail Position: +3m 1400m-1200m, +6m 1200m-800m, +7m 800m-400m, +5m 400m-0m, True Remainder

Section	Overall	L1000	L800	L600	L400	L200
Section Times	1:09.64[7] (0:08.82)	1:00.82[7] (0:12.24)	0:48.58[9] (0:12.09)	0:36.49[10] (0:11.91)	0:24.58[9] (0:11.92)	0:12.66[7] (0:12.66)
Average Speed [km/h]	41.0	59.6	61.0	61.7	61.2	57.0
Top Speed [km/h]	57.8	60.9	62.5	61.9	62.1	59.7
Avg. Dist. to Rail [m]	6.5	4.4	4.2	4.0	8.6	11.6
Avg. Stride Freq. [Hz]	2.2	2.4	2.5	2.5	2.5	2.4
Avg. Stride Length [m]	4.7	6.8	6.7	6.8	6.8	6.5





Report Created: Wed 16 July 2025 15:53:30 GMT+10 (Note: Timing is based on positional data)

Ranking at each section and finish

:--.- No data available at this section



Horse/Jockey Name	PRODIGAL LAD/Alysha Warren
Finish Rank	8
Fastest Section Time (Section)	0:12.14 (L1000)
Top Speed [km/h] (Section)	61.0 (L1000)
Race State	Finished



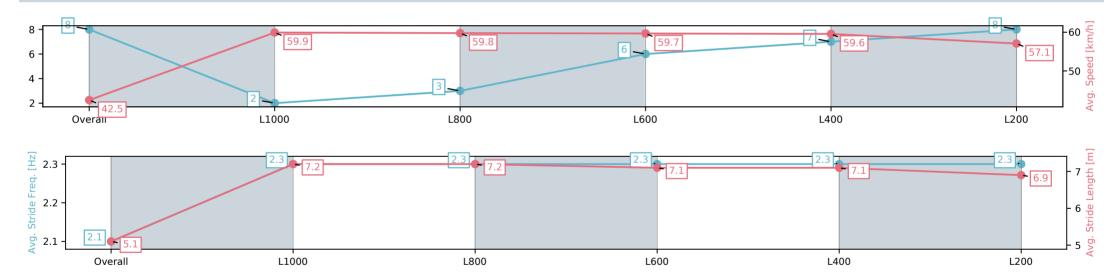
Race 5: Wolf Blass Adelaide Hills Wine Bar Hahndorf Benchmark 56 Handicap - 1100m

16 July 2025 - 3:06PM



Track Rating: Heavy 8, Weather: Overcast, Rail Position: +3m 1400m-1200m, +6m 1200m-800m, +7m 800m-400m, +5m 400m-0m, True Remainder

Section	Overall	L1000	L800	L600	L400	L200
Section Times	1:09.78[8] (0:08.47)	1:01.31[2] (0:12.14)	0:49.17[3] (0:12.20)	0:36.97[6] (0:12.14)	0:24.83[7] (0:12.17)	0:12.66[8] (0:12.66)
Average Speed [km/h]	42.5	59.9	59.8	59.7	59.6	57.1
Top Speed [km/h]	59.0	60.3	61.0	60.6	60.3	59.2
Avg. Dist. to Rail [m]	1.5	2.1	1.9	1.5	5.5	8.7
Avg. Stride Freq. [Hz]	2.1	2.3	2.3	2.3	2.3	2.3
Avg. Stride Length [m]	5.1	7.2	7.2	7.1	7.1	6.9





] Ranking at each section and finish

:--.- No data available at this section



Horse/Jockey Name	FLYIN' FOR US/Rochelle Milnes
Finish Rank	9
Fastest Section Time (Section)	0:12.05 (L800)
Top Speed [km/h] (Section)	62.1 (Overall)
Race State	Finished



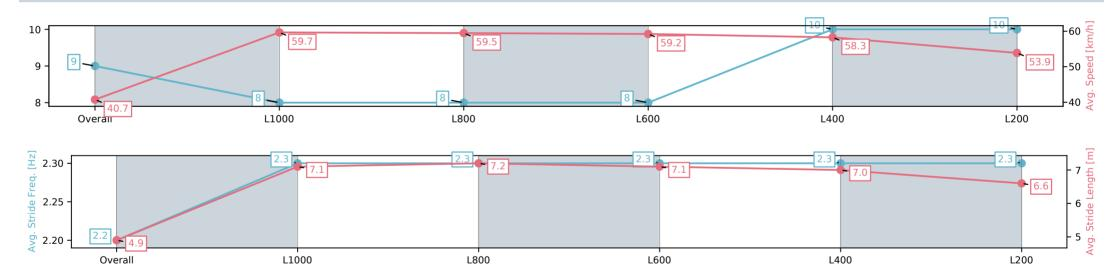
Race 5: Wolf Blass Adelaide Hills Wine Bar Hahndorf Benchmark 56 Handicap - 1100m

16 July 2025 - 3:06PM



Track Rating: Heavy 8, Weather: Overcast, Rail Position: +3m 1400m-1200m, +6m 1200m-800m, +7m 800m-400m, +5m 400m-0m, True Remainder

Section	Overall	L1000	L800	L600	L400	L200
Section Times	1:10.98[9] (0:08.86)	1:02.12[8] (0:12.09)	0:50.03[8] (0:12.05)	0:37.98[8] (0:12.17)	0:25.81[10] (0:12.45)	0:13.36[10] (0:13.36)
Average Speed [km/h]	40.7	59.7	59.5	59.2	58.3	53.9
Top Speed [km/h]	60.6	62.1	60.4	59.8	59.1	57.0
Avg. Dist. to Rail [m]	0.9	1.6	1.0	0.7	3.8	4.8
Avg. Stride Freq. [Hz]	2.2	2.3	2.3	2.3	2.3	2.3
Avg. Stride Length [m]	4.9	7.1	7.2	7.1	7.0	6.6





] Ranking at each section and finish

:--.- No data available at this section



Horse/Jockey Name	QUANAH/Alana Livesey
Finish Rank	10
Fastest Section Time (Section)	0:12.05 (L800)
Top Speed [km/h] (Section)	61.8 (Overall)
Race State	Finished



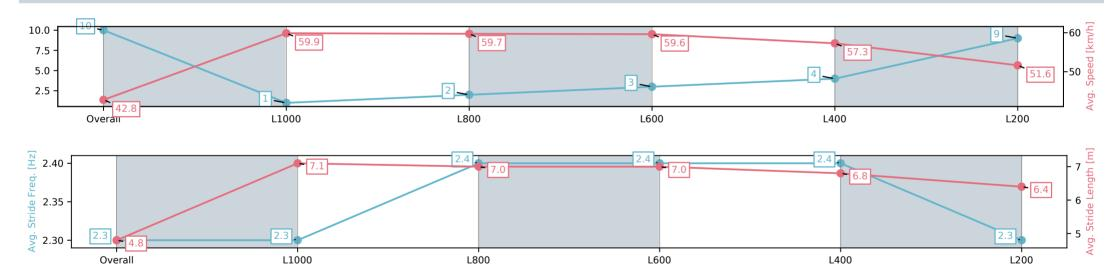
Race 5: Wolf Blass Adelaide Hills Wine Bar Hahndorf Benchmark 56 Handicap - 1100m

16 July 2025 - 3:06PM



Track Rating: Heavy 8, Weather: Overcast, Rail Position: +3m 1400m-1200m, +6m 1200m-800m, +7m 800m-400m, +5m 400m-0m, True Remainder

Section	Overall	L1000	L800	L600	L400	L200
Section Times	1:11.23[10] (0:08.41)	1:02.82[1] (0:12.11)	0:50.71[2] (0:12.05)	0:38.66[3] (0:12.07)	0:26.59[4] (0:12.64)	0:13.95[9] (0:13.95)
Average Speed [km/h]	42.8	59.9	59.7	59.6	57.3	51.6
Top Speed [km/h]	59.1	61.8	61.0	60.8	59.4	54.5
Avg. Dist. to Rail [m]	2.6	2.2	0.3	0.8	3.2	4.3
Avg. Stride Freq. [Hz]	2.3	2.3	2.4	2.4	2.4	2.3
Avg. Stride Length [m]	4.8	7.1	7.0	7.0	6.8	6.4





] Ranking at each section and finish

:--.- No data available at this section

