# RACINGSA

Section

### **Sportsbet Gawler SA**

### Race 4: Kingsford Hotel Class One Handicap - 1200m

16 July 2025 - 2:31PM

Track Rating: Heavy 8, Weather: Overcast, Rail Position: +3m 1400m-1200m, +6m 1200m-800m, +7m 800m-400m, +5m 400m-0m, True Remainder

Overall

L1000

L800

L600

L400



L200

Field Time	es						1:15.94 (0:14.35)	1:01.59 (0:11.76)	0:49.83 (0:11.98)	0:37.85 (0:11.97)	0:25.88 (0:12.33)	0:13.56 (0:13.56)		
Position	#	Horse/Jockey	Barrier	Top Speed [km/h]	Fastest Section	First 400m							Margin	Distance Travelled From Winner [m]
1	8	HOT STRUT	8	63.9	0:11.63	0:26.17	1:15.94	1:01.40 [2]	0:49.77 [2]	0:37.86 [1]	0:25.89 [1]	0:13.56 [1]	1:15.94	
		Alysha Warren		1200-1000	1000-800		(0:14.54)	(0:11.63)	(0:11.91)	(0:11.97)	(0:12.33)	(0:13.56)		
2	2	IMMORTAL SHIELD	6	63.5	0:11.81	0:26.48	1:16.31	1:01.64 [4]	0:49.83 [5]	0:37.87 [4]	0:25.84 [3]	0:13.54 [2]	2.12L	+10
		Alyssa Webb		1200-1000	1000-800		(0:14.67)	(0:11.81)	(0:11.96)	(0:12.03)	(0:12.30)	(0:13.54)		
3	5	ALL TOO MYSTI	9	65.7	0:11.66	0:26.45	1:16.49	1:01.70 [6]	0:50.04 [4]	0:38.23 [2]	0:26.15 [2]	0:13.53 [4]	3.1L	+2
		Jake Toeroek		1200-1000	1000-800		(0:14.79)	(0:11.66)	(0:11.81)	(0:12.08)	(0:12.62)	(0:13.53)		
4	1	TOWER OF TUSCANY	1	64.9	0:11.47	0:26.65	1:16.49	1:01.31 [8]	0:49.84 [7]	0:37.67 [8]	0:25.55 [7]	0:13.16 [6]	3.14L	+13
		Jacob Opperman		1200-1000	1000-800		(0:15.18)	(0:11.47)	(0:12.17)	(0:12.12)	(0:12.39)	(0:13.16)		
5	3	MERCURY EIGHT	10	62.6	0:11.89	0:26.55	1:16.53	1:01.87 [3]	0:49.98 [6]	0:37.84 [6]	0:25.74 [5]	0:13.36 [5]	3.38L	+9
		Todd Pannell		1200-1000	1000-800		(0:14.66)	(0:11.89)	(0:12.14)	(0:12.10)	(0:12.38)	(0:13.36)		
6	4	WALLY WEST	2	63.6	0:11.65	0:26.44	1:16.66	1:01.87 [5]	0:50.22 [3]	0:38.19 [5]	0:26.09 [4]	0:13.71 [3]	4.11L	+4
		Rochelle Milnes		1200-1000	1000-800		(0:14.79)	(0:11.65)	(0:12.03)	(0:12.10)	(0:12.38)	(0:13.71)		
7	9	BALISTIQUE	5	63.8	0:11.67	0:26.87	1:17.09	1:01.89 [9]	0:50.22 [9]	0:38.21 [9]	0:26.11 [8]	0:13.69 [7]	6.51L	+6
		Jessica Tzaferis		1200-1000	1000-800		(0:15.20)	(0:11.67)	(0:12.01)	(0:12.10)	(0:12.42)	(0:13.69)		
8	6	RIVOLI VIEW	4	62.9	0:11.84	0:26.80	1:18.33	1:03.37 [7]	0:51.53 [8]	0:39.55 [7]	0:27.21 [9]	0:14.17 [8]	13.6L	+4
		Felicity Atkinson		1000-800	1000-800		(0:14.96)	(0:11.84)	(0:11.98)	(0:12.34)	(0:13.04)	(0:14.17)		
9	10	BLUE ISLES	3	60.3	0:12.19	0:28.09	1:18.95	1:03.05 [10]	0:50.86 [10]	0:38.40 [10]	0:25.82 [10]	0:13.25 [10]	17.07L	-4
		Monika Wolanin		1200-1000	1000-800		(0:15.90)	(0:12.19)	(0:12.46)	(0:12.57)	(0:12.56)	(0:13.25)		
10	11	TOTEMO HAYAI	7	63.0	0:11.75	0:26.10	1:19.37	1:05.02 [1]	0:53.27 [1]	0:41.02 [3]	0:28.58 [6]	0:15.17 [9]	19.49L	+2
		Sairyn Fawke		1200-1000	1000-800		(0:14.35)	(0:11.75)	(0:12.25)	(0:12.44)	(0:13.41)	(0:15.17)		

Scratched: Good Bloke (#7), Kindra Park (#12), Liselle's Luck (#13), Tara Rani (#14)

Report Created: Wed 16 July 2025 15:32:38 GMT+10 (Note: Timing is based on positional data)

[] Position in running at each section and finish

-:--.- No data available at this section NA No data available

Background shading for fastest section

# Saddle cloth number

DNF Did not finishDNT Did not track



## Horse/Jockey Name Finish Rank Fastest Section Time (Section) Top Speed [km/h] (Section) Race State HOT STRUT/Alysha Warren 0:11.63 (L1000) Finished



### **Sportsbet Gawler SA - Professional**

### Race 4: Kingsford Hotel Class One Handicap - 1200m

16 July 2025 - 2:31PM



Track Rating: Heavy 8, Weather: Overcast, Rail Position: +3m 1400m-1200m, +6m 1200m-800m, +7m 800m-400m, +5m 400m-0m, True Remainder

Section	Overall	L1000	L800	L600	L400	L200
Section Times	1:15.94[1] (0:14.54)	1:01.40[2] (0:11.63)	0:49.77[2] (0:11.91)	0:37.86[1] (0:11.97)	0:25.89[1] (0:12.33)	0:13.56[1] (0:13.56)
Average Speed [km/h]	49.5	62.2	60.1	60.0	58.7	53.1
Top Speed [km/h]	63.6	63.9	61.4	60.6	60.5	57.0
Avg. Dist. to Rail [m]	5.2	1.6	0.8	0.4	2.7	3.6
Avg. Stride Freq. [Hz]	2.3	2.4	2.4	2.4	2.4	2.3
Avg. Stride Length [m]	5.7	7.2	7.0	6.9	6.9	6.4





Report Created: Wed 16 July 2025 15:32:40 GMT+10 (Note: Timing is based on positional data)

[] Ranking at each section and finish

:--.- No data available at this section



### Horse/Jockey Name IMMORTAL SHIELD/Alyssa Webb Finish Rank 2 Fastest Section Time (Section) 0:11.81 (L1000) Top Speed [km/h] (Section) 63.5 (Overall)

**Finished** 



### **Sportsbet Gawler SA - Professional**

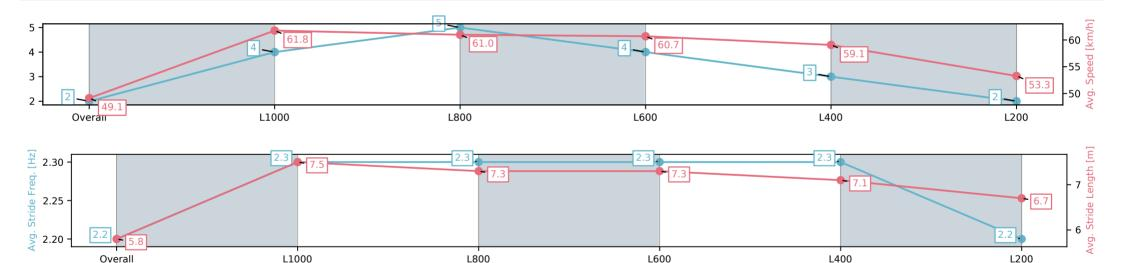
### Race 4: Kingsford Hotel Class One Handicap - 1200m

16 July 2025 - 2:31PM



Track Rating: Heavy 8, Weather: Overcast, Rail Position: +3m 1400m-1200m, +6m 1200m-800m, +7m 800m-400m, +5m 400m-0m, True Remainder

Section	Overall	L1000	L800	L600	L400	L200
Section Times	1:16.31[2] (0:14.67)	1:01.64[4] (0:11.81)	0:49.83[5] (0:11.96)	0:37.87[4] (0:12.03)	0:25.84[3] (0:12.30)	0:13.54[2] (0:13.54)
Average Speed [km/h]	49.1	61.8	61.0	60.7	59.1	53.3
Top Speed [km/h]	63.5	63.1	62.4	61.4	60.9	57.2
Avg. Dist. to Rail [m]	4.3	3.0	2.7	3.1	5.1	5.7
Avg. Stride Freq. [Hz]	2.2	2.3	2.3	2.3	2.3	2.2
Avg. Stride Length [m]	5.8	7.5	7.3	7.3	7.1	6.7





[] Ranking at each section and finish

:--.- No data available at this section

NA No data available

**Race State** 



### Horse/Jockey Name ALL TOO MYSTI/Jake Toeroek Finish Rank 3 Fastest Section Time (Section) 0:11.66 (L1000) Top Speed [km/h] (Section) 65.7 (Overall)

**Finished** 



### **Sportsbet Gawler SA - Professional**

### Race 4: Kingsford Hotel Class One Handicap - 1200m

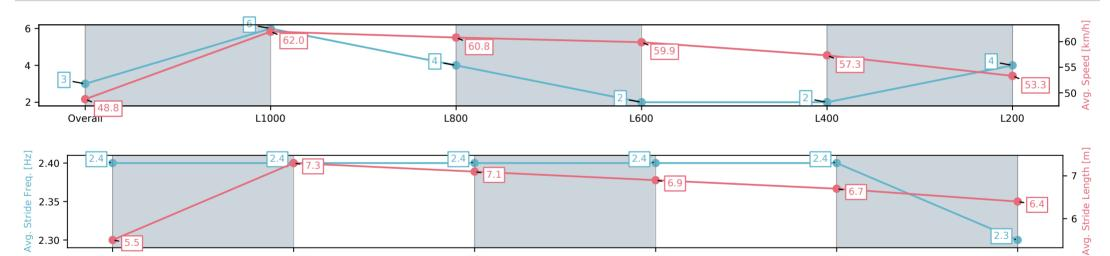
16 July 2025 - 2:31PM



Track Rating: Heavy 8, Weather: Overcast, Rail Position: +3m 1400m-1200m, +6m 1200m-800m, +7m 800m-400m, +5m 400m-0m, True Remainder

L400

Section	Overall	L1000	L800	L600	L400	L200
Section Times	1:16.49[3] (0:14.79)	1:01.70[6] (0:11.66)	0:50.04[4] (0:11.81)	0:38.23[2] (0:12.08)	0:26.15[2] (0:12.62)	0:13.53[4] (0:13.53)
Average Speed [km/h]	48.8	62.0	60.8	59.9	57.3	53.3
Top Speed [km/h]	65.7	64.4	62.9	61.2	59.7	55.8
Avg. Dist. to Rail [m]	6.1	2.4	0.5	1.1	3.7	6.3
Avg. Stride Freq. [Hz]	2.4	2.4	2.4	2.4	2.4	2.3
Avg. Stride Length [m]	5.5	7.3	7.1	6.9	6.7	6.4



L600

L800



L1000

[] Ranking at each section and finish

Overall

:--.- No data available at this section

NA No data available

**Race State** 



L200

### Horse/Jockey Name TOWER OF TUSCANY/Jacob Opperman Finish Rank 4 Fastest Section Time (Section) 0:11.47 (L1000) Top Speed [km/h] (Section) 64.9 (Overall)

**Finished** 



### **Sportsbet Gawler SA - Professional**

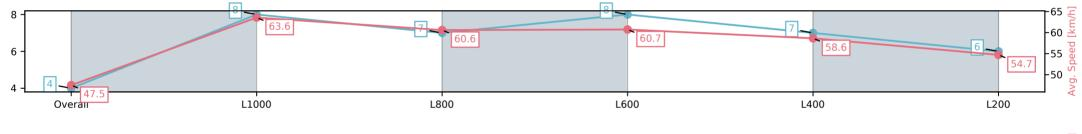
### Race 4: Kingsford Hotel Class One Handicap - 1200m

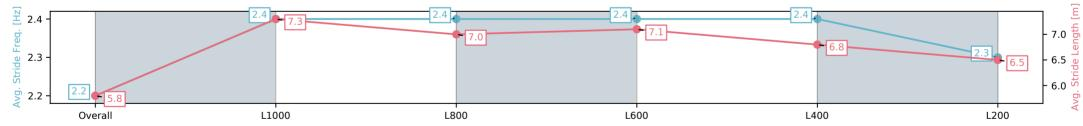
16 July 2025 - 2:31PM



Track Rating: Heavy 8, Weather: Overcast, Rail Position: +3m 1400m-1200m, +6m 1200m-800m, +7m 800m-400m, +5m 400m-0m, True Remainder

Section	Overall	L1000	L800	L600	L400	L200
Section Times	1:16.49[4] (0:15.18)	1:01.31[8] (0:11.47)	0:49.84[7] (0:12.17)	0:37.67[8] (0:12.12)	0:25.55[7] (0:12.39)	0:13.16[6] (0:13.16)
Average Speed [km/h]	47.5	63.6	60.6	60.7	58.6	54.7
Top Speed [km/h]	62.6	64.9	62.1	61.1	59.5	57.1
Avg. Dist. to Rail [m]	1.7	4.2	4.1	4.1	7.4	9.6
Avg. Stride Freq. [Hz]	2.2	2.4	2.4	2.4	2.4	2.3
Avg. Stride Length [m]	5.8	7.3	7.0	7.1	6.8	6.5







Ranking at each section and finish

:--.- No data available at this section

NA No data available

**Race State** 



Horse/Jockey Name	MERCURY EIGHT/Todd Pannell
Finish Rank	5
Fastest Section Time (Section)	0:11.89 (L1000)
Top Speed [km/h] (Section)	62.6 (Overall)
Race State	Finished



### Race 4: Kingsford Hotel Class One Handicap - 1200m

16 July 2025 - 2:31PM



Track Rating: Heavy 8, Weather: Overcast, Rail Position: +3m 1400m-1200m, +6m 1200m-800m, +7m 800m-400m, +5m 400m-0m, True Remainder

Section	Overall	L1000	L800	L600	L400	L200
Section Times	1:16.53[5] (0:14.66)	1:01.87[3] (0:11.89)	0:49.98[6] (0:12.14)	0:37.84[6] (0:12.10)	0:25.74[5] (0:12.38)	0:13.36[5] (0:13.36)
Average Speed [km/h]	48.5	61.2	60.7	60.2	58.8	53.8
Top Speed [km/h]	61.9	62.6	61.8	61.5	60.5	56.9
Avg. Dist. to Rail [m]	7.7	3.7	3.3	3.2	5.7	7.2
Avg. Stride Freq. [Hz]	2.2	2.3	2.4	2.4	2.4	2.3
Avg. Stride Length [m]	5.8	7.3	7.0	7.1	6.9	6.4





Report Created: Wed 16 July 2025 15:32:44 GMT+10 (Note: Timing is based on positional data)

Ranking at each section and finish

-:--- No data available at this section



Horse/Jockey Name	WALLY WEST/Rochelle Milnes
Finish Rank	6
Fastest Section Time (Section)	0:11.65 (L1000)
Top Speed [km/h] (Section)	63.6 (Overall)
Race State	Finished



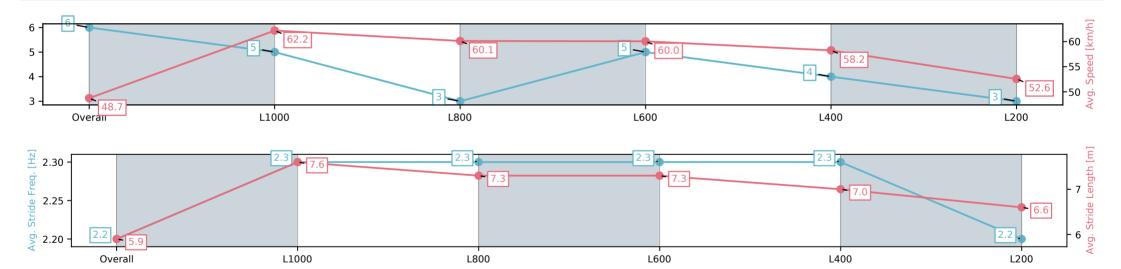
### Race 4: Kingsford Hotel Class One Handicap - 1200m

16 July 2025 - 2:31PM



Track Rating: Heavy 8, Weather: Overcast, Rail Position: +3m 1400m-1200m, +6m 1200m-800m, +7m 800m-400m, +5m 400m-0m, True Remainder

Section	Overall	L1000	L800	L600	L400	L200
Section Times	1:16.66[6] (0:14.79)	1:01.87[5] (0:11.65)	0:50.22[3] (0:12.03)	0:38.19[5] (0:12.10)	0:26.09[4] (0:12.38)	0:13.71[3] (0:13.71)
Average Speed [km/h]	48.7	62.2	60.1	60.0	58.2	52.6
Top Speed [km/h]	63.6	63.1	62.2	61.0	60.4	55.1
Avg. Dist. to Rail [m]	1.8	1.6	1.2	1.6	2.6	3.9
Avg. Stride Freq. [Hz]	2.2	2.3	2.3	2.3	2.3	2.2
Avg. Stride Length [m]	5.9	7.6	7.3	7.3	7.0	6.6





Ranking at each section and finish

-:--- No data available at this section



### Horse/Jockey Name BALISTIQUE/Jessica Tzaferis Finish Rank 7 Fastest Section Time (Section) 0:11.67 (L1000) Top Speed [km/h] (Section) 63.8 (Overall)

**Finished** 



### **Sportsbet Gawler SA - Professional**

### Race 4: Kingsford Hotel Class One Handicap - 1200m

16 July 2025 - 2:31PM



Track Rating: Heavy 8, Weather: Overcast, Rail Position: +3m 1400m-1200m, +6m 1200m-800m, +7m 800m-400m, +5m 400m-0m, True Remainder

Section	Overall	L1000	L800	L600	L400	L200
Section Times	1:17.09[7] (0:15.20)	1:01.89[9] (0:11.67)	0:50.22[9] (0:12.01)	0:38.21[9] (0:12.10)	0:26.11[8] (0:12.42)	0:13.69[7] (0:13.69)
Average Speed [km/h]	47.3	62.4	60.3	60.0	58.2	52.7
Top Speed [km/h]	62.0	63.8	61.1	61.1	60.5	55.4
Avg. Dist. to Rail [m]	4.0	3.2	1.2	1.5	4.0	5.4
Avg. Stride Freq. [Hz]	2.2	2.4	2.4	2.4	2.4	2.3
Avg. Stride Length [m]	5.6	7.2	7.1	7.0	6.6	6.2







Ranking at each section and finish

:--.- No data available at this section

NA No data available

**Race State** 



Horse/Jockey Name	RIVOLI VIEW/Felicity Atkinson
Finish Rank	8
Fastest Section Time (Section)	0:11.84 (L1000)
Top Speed [km/h] (Section)	62.9 (L1000)
Race State	Finished



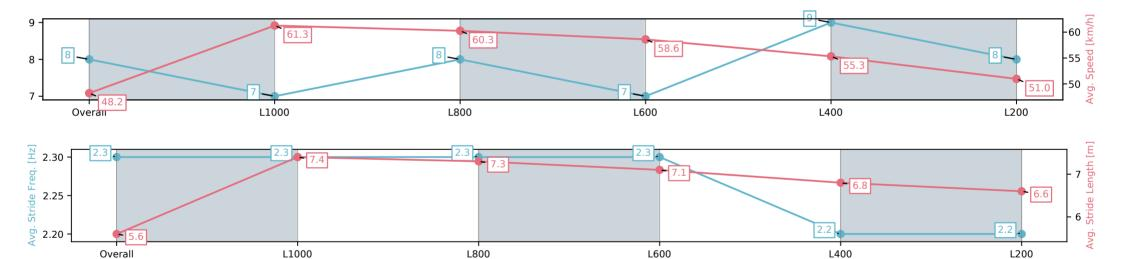
### Race 4: Kingsford Hotel Class One Handicap - 1200m

16 July 2025 - 2:31PM



Track Rating: Heavy 8, Weather: Overcast, Rail Position: +3m 1400m-1200m, +6m 1200m-800m, +7m 800m-400m, +5m 400m-0m, True Remainder

Section	Overall	L1000	L800	L600	L400	L200
Section Times	1:18.33[8] (0:14.96)	1:03.37[7] (0:11.84)	0:51.53[8] (0:11.98)	0:39.55[7] (0:12.34)	0:27.21[9] (0:13.04)	0:14.17[8] (0:14.17)
Average Speed [km/h]	48.2	61.3	60.3	58.6	55.3	51.0
Top Speed [km/h]	61.5	62.6	62.9	60.0	57.4	53.3
Avg. Dist. to Rail [m]	3.9	3.0	0.6	0.5	4.2	6.6
Avg. Stride Freq. [Hz]	2.3	2.3	2.3	2.3	2.2	2.2
Avg. Stride Length [m]	5.6	7.4	7.3	7.1	6.8	6.6





Ranking at each section and finish

-:--- No data available at this section



Horse/Jockey Name	BLUE ISLES/Monika Wolanin
Finish Rank	9
Fastest Section Time (Section)	0:12.19 (L1000)
Top Speed [km/h] (Section)	60.3 (Overall)
Race State	Finished



### Race 4: Kingsford Hotel Class One Handicap - 1200m

16 July 2025 - 2:31PM



Track Rating: Heavy 8, Weather: Overcast, Rail Position: +3m 1400m-1200m, +6m 1200m-800m, +7m 800m-400m, +5m 400m-0m, True Remainder

Section	Overall	L1000	L800	L600	L400	L200
Section Times	1:18.95[9] (0:15.90)	1:03.05[10] (0:12.19)	0:50.86[10] (0:12.46)	0:38.40[10] (0:12.57)	0:25.82[10] (0:12.56)	0:13.25[10] (0:13.25)
Average Speed [km/h]	45.3	59.0	57.1	56.8	57.5	54.2
Top Speed [km/h]	59.2	60.3	58.3	58.0	57.9	56.8
Avg. Dist. to Rail [m]	1.9	0.9	2.1	1.3	1.8	2.6
Avg. Stride Freq. [Hz]	2.3	2.5	2.4	2.4	2.4	2.4
Avg. Stride Length [m]	5.2	6.7	6.7	6.7	6.6	6.4







[] Ranking at each section and finish

:--.- No data available at this section



Horse/Jockey Name	TOTEMO HAYAI/Sairyn Fawke
Finish Rank	10
Fastest Section Time (Section)	0:11.75 (L1000)
Top Speed [km/h] (Section)	63.0 (Overall)
Race State	Finished



### Race 4: Kingsford Hotel Class One Handicap - 1200m

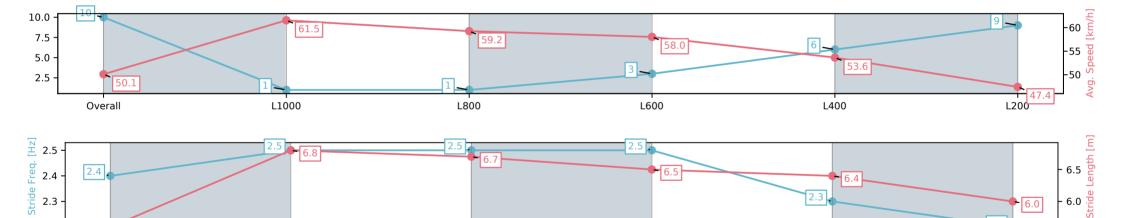
16 July 2025 - 2:31PM



Track Rating: Heavy 8, Weather: Overcast, Rail Position: +3m 1400m-1200m, +6m 1200m-800m, +7m 800m-400m, +5m 400m-0m, True Remainder

L400

Section	Overall	L1000	L800	L600	L400	L200
Section Times	1:19.37[10] (0:14.35)	1:05.02[1] (0:11.75)	0:53.27[1] (0:12.25)	0:41.02[3] (0:12.44)	0:28.58[6] (0:13.41)	0:15.17[9] (0:15.17)
Average Speed [km/h]	50.1	61.5	59.2	58.0	53.6	47.4
Top Speed [km/h]	63.0	62.6	60.5	60.1	56.9	50.7
Avg. Dist. to Rail [m]	5.3	1.4	1.5	0.6	0.7	3.1
Avg. Stride Freq. [Hz]	2.4	2.5	2.5	2.5	2.3	2.2
Avg. Stride Length [m]	5.6	6.8	6.7	6.5	6.4	6.0



L800

L600



L1000

] Ranking at each section and finish

-:--- No data available at this section

Overall

NA No data available

2.2



L200