Sportsbet Gawler-Professional-2025-06-25

Race 5: Kingsford Hotel Class One Handicap - 1100m

25 June 2025 - 2:05PM



Track Rating: Heavy 8, Weather: Overcast, Rail Position: +6m 1450m-900m Incl 1500m Chute, +5m Remainder

Section Field Time	s						Overall 1:08.99 (0:08.56)	L1000 1:00.43 (0:11.15)	L800 0:49.28 (0:11.80)	L600 0:37.47 (0:12.11)	L400 0:25.36 (0:12.27)	L200 0:13.09 (0:13.09)		
Position	#	Horse/Jockey	Barrier	Top Speed [km/h]	Fastest Section	First 400m							Margin	Distance Travelled From Winner [m]
1	1	SHADOW EAGLE	2	65.0	0:11.45	0:26.02	1:08.99	1:00.28 [3]	0:48.83 [5]	0:37.02 [7]	0:24.98 [8]	0:12.90 [4]	1:08.99	
		Sophie Potter		1200-1000	1000-800		(0:08.71)	(0:11.45)	(0:11.81)	(0:12.04)	(0:12.08)	(0:12.90)		
2	4	IMMORTAL SHIELD	9	66.0	0:11.31	0:25.78	1:09.18	1:00.45 [4]	0:49.14 [4]	0:37.40 [3]	0:25.40 [2]	0:13.29 [1]	1.19L	-3
		Rochelle Milnes		1200-1000	1000-800		(0:08.73)	(0:11.31)	(0:11.74)	(0:12.00)	(0:12.11)	(0:13.28)		
3	6	SIR LEAPALOT	7	67.4	0:10.98	0:25.63	1:09.35	1:00.40 [7]	0:49.42 [2]	0:37.84 [1]	0:25.73 [1]	0:13.36 [2]	2.19L	-6
		Anna Jordsjo		1200-1000	1000-800		(0:08.95)	(0:10.98)	(0:11.57)	(0:12.11)	(0:12.37)	(0:13.36)		
4	2	PERCIDIAN	10	64.6	0:11.56	0:26.55	1:09.36	1:00.28 [9]	0:48.72 [10]	0:36.94 [10]	0:25.05 [9]	0:13.12 [5]	2.28L	+1
		Jake Toeroek		1200-1000	1000-800		(0:09.08)	(0:11.56)	(0:11.78)	(0:11.89)	(0:11.93)	(0:13.12)	1	
5	5	LITTLEBOURKESTREET	1	65.3	0:11.34	0:26.00	1:09.42	1:00.59 [6]	0:49.25 [7]	0:37.54 [5]	0:25.41 [7]	0:13.18 [6]	2.63L	-7
		Jason Holder		1200-1000	1000-800		(0:08.83)	(0:11.34)	(0:11.71)	(0:12.13)	(0:12.23)	(0:13.18)		
6	3	WALLY WEST	3	66.1	0:11.15	0:26.18	1:09.49	1:00.26 [10]	0:49.11 [8]	0:37.47 [8]	0:25.54 [6]	0:13.19 [7]	3.05L	-3
		Jacob Opperman		1200-1000	1000-800		(0:09.23)	(0:11.15)	(0:11.64)	(0:11.93)	(0:12.35)	(0:13.19)	1	
7	10	SCANDALIST	4	65.1	0:11.53	0:26.38	1:09.92	1:00.93 [8]	0:49.40 [9]	0:37.54 [9]	0:25.53 [10]	0:13.35 [9]	5.65L	+4
		Todd Pannell		1200-1000	1000-800		(0:08.99)	(0:11.53)	(0:11.86)	(0:12.01)	(0:12.18)	(0:13.35)		
8	7	BY THE BOOK	8	66.4	0:11.35	0:25.87	1:09.94	1:01.13 [5]	0:49.78 [6]	0:38.08 [4]	0:26.14 [3]	0:13.88 [3]	5.77L	+4
		Caitlin Tootell		1000-800	1000-800		(0:08.81)	(0:11.35)	(0:11.70)	(0:11.94)	(0:12.26)	(0:13.88)	-	
9	11	FOUR DIVA	5	64.5	0:11.43	0:25.87	1:10.01	1:01.44 [2]	0:50.01 [3]	0:38.10 [6]	0:26.07 [5]	0:13.68 [8]	6.2L	-4
		Sairyn Fawke		1000-800	1000-800		(0:08.56)	(0:11.43)	(0:11.91)	(0:12.03)	(0:12.39)	(0:13.68)		
10	9	ΤΟΤΕΜΟ ΗΑΥΑΙ	6	66.4	0:11.16	0:25.64	1:11.30	1:02.75 [1]	0:51.59 [1]	0:39.70 [2]	0:27.44 [4]	0:14.48 [10]	14.0L	-6
		Matthew Chadwick		1200-1000	1000-800		(0:08.55)	(0:11.16)	(0:11.89)	(0:12.26)	(0:12.96)	(0:14.48)		

Scratched: Velvet Fox (#8), Colonel Hathi (#12), She Sparkles (#13), Tara Rani (#14)

Report Created: Wed 25 June 2025 14:51:32 GMT+10 (Note: Timing is based on positional data)

#

[] Position in running at each section and finish

RACINGSA

-:--- No data available at this section

NA No data available

Background shading for fastest section

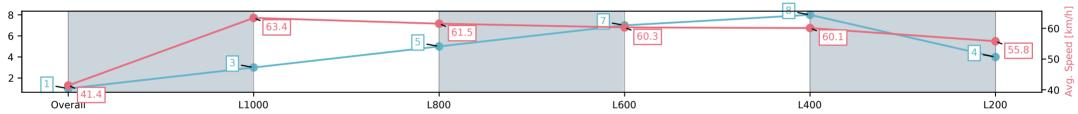
DNF Did not finish **DNT** Did not track

Saddle cloth number



Page 1/11

Horse/Jockey Name	SHADOW EAGLE/Sophie Potter		Sportsbet Gawler-Professional-2025-06-25					
Finish Rank	nish Rank 1		Ser.	Race 5: Kingsford Hotel Class One Handic		- 1100m		
Fastest Section Time (Section)	0:11.45 (L1000) 65.0 (Overall) Finished		RACINGSA	25 June 2	GAWLER BAROSSA JOCKEY CLUB			
Top Speed [km/h] (Section)				Track Rating: Heavy 8, Weath				
Race State				1450m-900m Incl 1500				
Section	Overall	L1000	L800	L600	L400	L200		
Section Times	1:08.99[1] (0:08.71)	1:00.28[3] (0:11.45)	0:48.83[5] (0:11.81)	0:37.02[7] (0:12.04)	0:24.98[8] (0:12.08)	0:12.90[4] (0:12.90)		
Average Speed [km/h]	41.4	63.4	61.5	60.3	60.1	55.8		
Top Speed [km/h]	60.4	65.0	63.5	61.5	62.6	58.6		
Avg. Dist. to Rail [m]	2.8	3.3	1.7	1.7	5.4	5.3		
Avg. Stride Freq. [Hz]	2.2	2.5	2.4	2.4	2.4	2.4		
Avg. Stride Length [m]	5.0	7.1	7.0	7.0	6.9	6.6		





Report Created: Wed 25 June 2025 14:51:33 GMT+10 (Note: Timing is based on positional data)

[] Ranking at each section and finish

-:--- No data available at this section



Interse/Jockey Name IMMORTAL SHIELD/Rochelle Milnes		Sportsbet Gawler-Professional-2025-06-25					
Finish Rank	nish Rank 2			Race 5: Kingsford Hotel Class One Handicap - 1100m		G	
Fastest Section Time (Section)	0:11.31 (L1000))	m. So	25 June 2	2025 - 2:05PM	GAWLER BAROSSA	
Top Speed [km/h] (Section)	66.0 (Overall)		RACINGSA	Track Rating: Heavy 8, Weat	BAROSSA		
Race State	Finished			1450m-900m Incl 1500	0m Chute, +5m Remainder		
Section	Overall	L1000	L800	L600	L400	L200	
Section Times	1:09.18[2] (0:08.73)	1:00.45[4] (0:11.31)	0:49.14[4] (0:11.74)	0:37.40[3] (0:12.00)	0:25.40[2] (0:12.11)	0:13.29[1] (0:13.28)	
Average Speed [km/h]	41.5	64.1	61.4	60.2	59.8	54.1	
Top Speed [km/h]	63.0	66.0	63.8	60.9	61.0	57.4	
Avg. Dist. to Rail [m]	9.3	5.5	0.7	0.8	4.1	4.6	
Avg. Stride Freq. [Hz]	2.3	2.4	2.3	2.3	2.4	2.3	
Avg. Stride Length [m]	4.9	7.5	7.3	7.3	7.0	6.6	
4 - 3 - 2 - 2	4 64.1	4 61	.4 3	60.2	59.8	-60 [4/us] pead 54.1 -50 add	



. L600

L800

Report Created: Wed 25 June 2025 14:51:34 GMT+10 (Note: Timing is based on positional data)

L1000

[] Ranking at each section and finish

41.5 Overaii

No data available at this section -:--.--

NA No data available

1 -



.40 ¥

1

L200

. L400

Horse/Jockey Name SIR LEAPALOT/Anna Jordsjo		Sportsbet Gawler-Professional-2025-06-25					
Finish Rank 3				Race 5: Kingsford Hote	l Class One Handicap - 1100m	G	
Fastest Section Time (Section)	0:10.98 (L1000)		m. S	25 June	≥ 2025 - 2:05PM	GAWLER	
Top Speed [km/h] (Section)	67.4 (Overall)		RACINGSA	Track Rating: Heavy 8, Wea	ather: Overcast, Rail Position: +6m	BAROSSA jockey club	
Race State	Finished			1450m-900m Incl 15	00m Chute, +5m Remainder		
Section	Overall	L1000	L800	L600	L400	L200	
Section Times	1:09.35[3] (0:08.95)	1:00.40[7] (0:10.98)	0:49.42[2] (0:11.57)	0:37.84[1] (0:12.11)	0:25.73[1] (0:12.37)	0:13.36[2] (0:13.36)	
Average Speed [km/h]	40.3	66.0	61.3	59.4	58.6	53.7	
Top Speed [km/h]	63.9	67.4	63.8	60.4	59.4	55.9	
Avg. Dist. to Rail [m]	6.3	3.4	1.8	1.1	3.3	4.1	
Avg. Stride Freq. [Hz]	2.3	2.6	2.5	2.5	2.5	2.4	
Avg. Stride Length [m]	4.7	7.0	6.7	6.6	6.5	6.3	
6 4 2 - - - - - - - - - - - - - - - - - -	7 66.0 L1000	61.3 2 L800]	59.4 L600	58.6 1 L400	-50 g to be consistent of the second	
2.5 - 2.5 - 2.4 - 2.3 - 4.7 Overall	2.6 7.0 L1000	2.5 6. L800	.7	2.5 6.6 L600	2.5 6.5 L400	6.3 6 6 7 7 (E) 6 6 7 6 6 7 7 7 7 8 7 9 7 9 7 9 7 9 7 9 7 9 7 9 7 9 7 9 7 9	

Report Created: Wed 25 June 2025 14:51:35 GMT+10 (Note: Timing is based on positional data)

[] Ranking at each section and finish

-:--- No data available at this section



Horse/Jockey Name PERCIDIAN/Jake Toeroek			Sportsbet Gawler-Professional-2025-06-25						
Finish Rank	inish Rank 4		Sec.	Race 5: Kingsford Hotel (Class One Handicap - 1100m	G			
Fastest Section Time (Section)	0:11.56 (L1000)		my to	25 June 2	GAWLER BAROSSA				
Top Speed [km/h] (Section)	64.6 (Overall)		RACING <mark>SA</mark>		ner: Overcast, Rail Position: +6m	BAROSSA Jockey Club			
Race State	Finished			1450m-900m Incl 1500m Chute, +5m Remainder					
Section	Overall	L1000	L800	L600	L400	L200			
Section Times	1:09.36[4] (0:09.08)	1:00.28[9] (0:11.56)	0:48.72[10] (0:11.78)	0:36.94[10] (0:11.89)	0:25.05[9] (0:11.93)	0:13.12[5] (0:13.12)			
Average Speed [km/h]	39.9	63.0	61.8	60.7	61.1	54.8			
Top Speed [km/h]	59.8	64.6	61.9	61.7	62.0	58.9			
Avg. Dist. to Rail [m]	9.9	5.8	1.3	1.3	6.0	6.3			
Avg. Stride Freq. [Hz]	2.2	2.5	2.4	2.4	2.5	2.4			
Avg. Stride Length [m]	4.9	7.1	7.1	7.0	6.8	6.5			
10 - 8 - 6 -	63.0	10 .	1.8	60.7	61.1	-60 y			



. L600

. L800

Report Created: Wed 25 June 2025 14:51:36 GMT+10 (Note: Timing is based on positional data)

. L1000

[] Ranking at each section and finish

-:--- No data available at this section

NA No data available

Δ

Overall

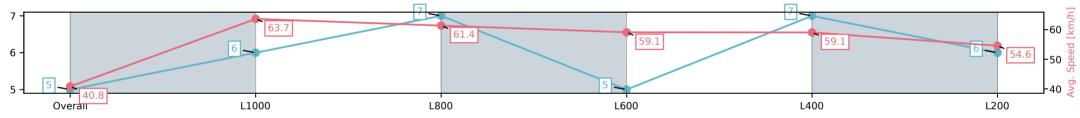


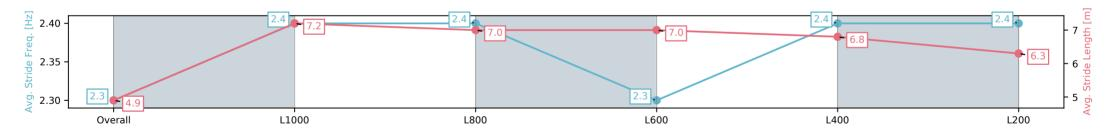
. L400

40 5

L200

Horse/Jockey Name	LITTLEBOURKESTREET/Jason Holder			Sportsbet Gawler-P		
Finish Rank	Finish Rank 5		See and the second seco	Race 5: Kingsford Hotel	Class One Handicap - 1100m	G
Fastest Section Time (Section)	0:11.34 (L1000) 65.3 (Overall) Finished		RACINGSA	25 June 2		
Top Speed [km/h] (Section)				Track Rating: Heavy 8, Weath		
Race State				1450m-900m Incl 1500		
Section	Overall	L1000	L800	L600	L400	L200
Section Times	1:09.42[5] (0:08.83)	1:00.59[6] (0:11.34)	0:49.25[7] (0:11.71)	0:37.54[5] (0:12.13)	0:25.41[7] (0:12.23)	0:13.18[6] (0:13.18)
Average Speed [km/h]	40.8	63.7	61.4	59.1	59.1	54.6
Top Speed [km/h]	60.4	65.3	63.4	60.3	59.6	57.2
Avg. Dist. to Rail [m]	1.7	1.8	0.6	0.8	1.6	2.5
Avg. Stride Freq. [Hz]	2.3	2.4	2.4	2.3	2.4	2.4
Avg. Stride Length [m]	4.9	7.2	7.0	7.0	6.8	6.3
		_			_	





Report Created: Wed 25 June 2025 14:51:37 GMT+10 (Note: Timing is based on positional data)

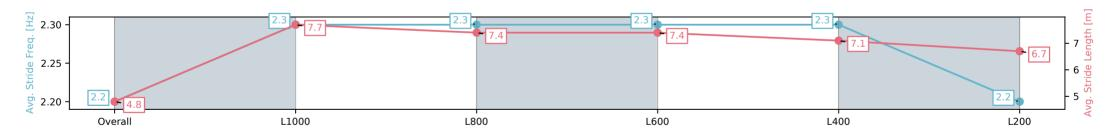
[] Ranking at each section and finish

-:--- No data available at this section



Horse/Jockey Name	WALLY WES	T/Jacob Opperman		rofessional-2025-06-25			
Finish Rank	sh Rank 6			Race 5: Kingsford Hotel Class One Handicap - 1100m		G	
Fastest Section Time (Section)	test Section Time (Section) 0:11.15 (L1000)		m	25 June 2	2025 - 2:05PM	GAWLER BAROSSA	
Top Speed [km/h] (Section)	peed [km/h] (Section) 66.1 (Overall)		RACINGSA	Track Rating: Heavy 8, Weat	BAROSSA Jockey Club		
Race State	Finished			1450m-900m Incl 1500m Chute, +5m Remainder			
Section	Overall	L1000	L800	L600	L400	L200	
Section Times	1:09.49[6] (0:09.23)	1:00.26[10] (0:11.15)	0:49.11[8] (0:11.64)	0:37.47[8] (0:11.93)	0:25.54[6] (0:12.35)	0:13.19[7] (0:13.19)	
Average Speed [km/h]	38.9	65.1	61.6	60.9	59.1	54.5	
Top Speed [km/h]	62.8	66.1	62.8	61.5	60.2	58.3	
Avg. Dist. to Rail [m]	2.8	2.6	0.4	1.8	7.5	10.5	
Avg. Stride Freq. [Hz]	2.2	2.3	2.3	2.3	2.3	2.2	
Avg. Stride Length [m]	4.8	7.7	7.4	7.4	7.1	6.7	
10	10						
10	65.1						





Report Created: Wed 25 June 2025 14:51:37 GMT+10 (Note: Timing is based on positional data)

[] Ranking at each section and finish


-:--.- No data available at this section

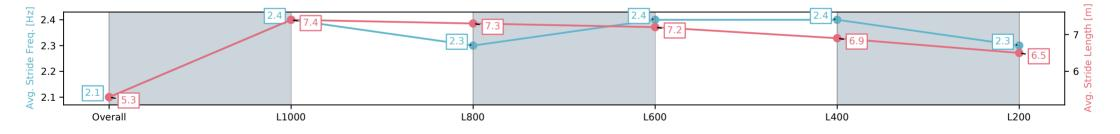
NA No data available



Page 7/11

Horse/Jockey Name SCANDALIST/Todd Pannell		odd Pannell	Sportsbet Gawler-Professional-2025-06-25					
Finish Rank	7		Sec.	Race 5: Kingsford Hotel	Class One Handicap - 1100m	G		
Fastest Section Time (Section)	0:11.53 (L1000)		RACINGSA	25 June 2	GAWLER BAROSSA JOCKEY CLUB			
Top Speed [km/h] (Section)	65.1 (Overall)			Track Rating: Heavy 8, Weath				
Race State	Finished			1450m-900m Incl 1500				
Section	Overall	L1000	L800	L600	L400	L200		
Section Times	1:09.92[7] (0:08.99)	1:00.93[8] (0:11.53)	0:49.40[9] (0:11.86)	0:37.54[9] (0:12.01)	0:25.53[10] (0:12.18)	0:13.35[9] (0:13.35)		
Average Speed [km/h]	40.1	63.4	61.7	60.6	59.8	54.0		
Top Speed [km/h]	60.4	65.1	63.5	61.6	61.2	56.8		
Avg. Dist. to Rail [m]	5.2	5.6	2.7	2.5	8.2	9.1		
Avg. Stride Freq. [Hz]	2.1	2.4	2.3	2.4	2.4	2.3		
Avg. Stride Length [m]	5.3	7.4	7.3	7.2	6.9	6.5		





Report Created: Wed 25 June 2025 14:51:38 GMT+10 (Note: Timing is based on positional data)

[] Ranking at each section and finish

-:--.- No data available at this section



Horse/Jockey Name BY THE BOOK/Caitlin Tootell		Sportsbet Gawler-Professional-2025-06-25					
Finish Rank Fastest Section Time (Section) Top Speed [km/h] (Section) Race State	8 0:11.35 (L1000) 66.4 (L1000) Finished		RACINGSA	Race 5: Kingsford Hotel Class One Handicap - 1100m 25 June 2025 - 2:05PM Track Rating: Heavy 8, Weather: Overcast, Rail Position: +6m 1450m-900m Incl 1500m Chute, +5m Remainder		GAWLER BAROSSA JOCKY CUB	
Section	Overall	L1000	L800	L600	L400	L200	
Section Times	1:09.94[8] (0:08.81)	1:01.13[5] (0:11.35)	0:49.78[6] (0:11.70)	0:38.08[4] (0:11.94)	0:26.14[3] (0:12.26)	0:13.88[3] (0:13.88)	
Average Speed [km/h]	41.0	64.2	62.7	61.1	59.1	51.9	
Top Speed [km/h]	61.4	65.4	66.4	61.9	61.0	56.5	
Avg. Dist. to Rail [m]	7.5	5.4	3.2	2.7	5.3	5.5	
Avg. Stride Freq. [Hz]	2.3	2.4	2.5	2.4	2.4	2.3	
Avg. Stride Length [m]	4.9	7.3	7.1	7.0	6.8	6.3	
8 - 8 - 6 - 4	64.2 5 L1000	6 - 62 L800	4	61.1 L600	59.1 59.1 L400	-60 [4] 51.9 -50 g 340 k L200	



Report Created: Wed 25 June 2025 14:51:39 GMT+10 (Note: Timing is based on positional data)

[] Ranking at each section and finish

-:--- No data available at this section



Horse/Jockey Name FOUR DIVA/Sairyn Fawke		Sportsbet Gawler-Professional-2025-06-25					
Finish Rank	9			Race 5: Kingsford Hote	el Class One Handicap - 1100m		
astest Section Time (Section)	0:11.43 (L1000)		The second	-	e 2025 - 2:05PM	CAWLER	
op Speed [km/h] (Section)	64.5 (L1000)		RACINGSA		ather: Overcast, Rail Position: +6m	GAWLER BAROSSA JOCKEY CLUB	
ace State	Finished			1450m-900m Incl 15	500m Chute, +5m Remainder		
Section	Overall	L1000	L800	L600	L400	L200	
Section Times	1:10.01[9] (0:08.56)	1:01.44[2] (0:11.43)	0:50.01[3] (0:11.91)	0:38.10[6] (0:12.03)	0:26.07[5] (0:12.39)	0:13.68[8] (0:13.68)	
Average Speed [km/h]	42.1	63.4	60.8	59.7	58.3	52.6	
Top Speed [km/h]	61.0	64.4	64.5	61.5	61.0	56.6	
Avg. Dist. to Rail [m]	4.4	3.0	0.8	0.6	2.8	4.3	
Avg. Stride Freq. [Hz]	2.4	2.5	2.5	2.4	2.4	2.3	
Avg. Stride Length [m]	4.7	7.1	6.9	6.8	6.9	6.4	
	63.4					8	
6 -	03.4	60.8	6	59.7	58.3	-60	
4 - 2 -	2	3				52.6 -50	
Overall	L1000	L800		L600	L400	L200	
₽ 2 1	2.5	2.5				6.4 - 7	
	7.1	6.9		6.8	6.9	- 7 - 6.1	
2.5 - 2.4 - 2.4				2.4	2.4	- 6	
2.3 - 4.7						2.3.	
Overall	L1000	L800		L600	L400	L200	

L600

L800

Report Created: Wed 25 June 2025 14:51:40 GMT+10 (Note: Timing is based on positional data)

L1000

[] Ranking at each section and finish

Overall

-:--- No data available at this section

NA No data available



. L400

. L200

Horse/Jockey Name	TOTEMO HAYAI/Matthew Chadwick		Sportsbet Gawler-Professional-2025-06-25					
Finish Rank	10			Race 5: Kingsford Hotel	Class One Handicap - 1100m	G		
Fastest Section Time (Section)	Fastest Section Time (Section)0:11.16 (L1000)		The second	25 June	2025 - 2:05PM	GAWLER		
Top Speed [km/h] (Section)	66.4 (Overall)		RACINGSA	Track Rating: Heavy 8, Weat	ther: Overcast, Rail Position: +6m	BAROSSA		
Race State	Finished			1450m-900m Incl 150	0m Chute, +5m Remainder			
Section	Overall	L1000	L800	L600	L400	L200		
Section Times	1:11.30[10] (0:08.55)	1:02.75[1] (0:11.16)	0:51.59[1] (0:11.89)	0:39.70[2] (0:12.26)	0:27.44[4] (0:12.96)	0:14.48[10] (0:14.48)		
Average Speed [km/h]	42.2	64.8	60.4	58.6	55.6	49.6		
Top Speed [km/h]	62.9	66.4	62.6	59.7	57.6	53.3		
Avg. Dist. to Rail [m]	5.4	3.6	0.4	0.8	1.3	4.5		
Avg. Stride Freq. [Hz]	2.4	2.6	2.5	2.4	2.4	2.2		
Avg. Stride Length [m]	4.7	7.0	6.7	6.7	6.6	6.2		
10.0 - 10	64.8 L1000	1).4	2 – L600	4 55.6 L400	-60 Para -60 Figure -6		
2.4 - 2.4 2.4 - 2.4 2.2 - 4.7 Overall	2.6 7.0 L1000	2.5 C	5.7	2.4 L600	2.4 L400	6.2 6 7 8 9 7 6 9 7 6 9 7 8 9 7 8 9 7 8 9 7 8 9 8 9 9 8 9 9 8 9 9 9 9		

Report Created: Wed 25 June 2025 14:51:40 GMT+10 (Note: Timing is based on positional data)

[] Ranking at each section and finish

-:--- No data available at this section

