

Sportsbet Gawler SA

Race 8: Crane Services Handicap - 1200m

14 December 2024 - 4:42PM

Track Rating: Good 4, Weather: Overcast, Rail Position: True



Section Field Time	es						Overall 1:11.42 (0:13.79)	L1000 0:57.63 (0:11.03)	L800 0:46.60 (0:11.38)	L600 0:35.22 (0:11.37)	L400 0:23.86 (0:11.63)	L200 0:12.23 (0:12.23)		
Position	#	Horse/Jockey	Barrier	Top Speed [km/h]	Fastest Section	First 400m							Margin	Distance Travelled From Winner [m]
1	2	THE STALKER	8	66.8	0:11.03	0:24.82	1:11.42	0:57.63 [1]	0:46.60 [1]	0:35.23 [1]	0:23.86 [1]	0:12.23 [1]	1:11.42	
		Alana Livesey		1200-1000	1000-800		(0:13.79)	(0:11.03)	(0:11.37)	(0:11.37)	(0:11.63)	(0:12.23)		
2	3	THE JOURNO	1	66.6	0:10.99	0:25.12	1:11.48	0:57.35 [2]	0:46.36 [3]	0:35.05 [3]	0:23.75 [2]	0:12.24 [2]	0.37L	-2
		Jacob Opperman		1200-1000	1000-800		(0:14.13)	(0:10.99)	(0:11.31)	(0:11.30)	(0:11.51)	(0:12.24)		
3	6	EL CAPONY	2	67.2	0:11.01	0:25.39	1:11.51	0:57.13 [6]	0:46.12 [6]	0:34.89 [6]	0:23.58 [5]	0:12.05 [3]	0.58L	-2
		Jason Holder		1200-1000	1000-800		(0:14.38)	(0:11.01)	(0:11.23)	(0:11.31)	(0:11.53)	(0:12.05)		
4	4	HALLSTATT	4	67.1	0:10.92	0:25.44	1:11.76	0:57.24 [7]	0:46.32 [7]	0:35.00 [7]	0:23.81 [6]	0:12.22 [4]	2.11L	+4
		Manoel Nunes		1200-1000	1000-800		(0:14.52)	(0:10.92)	(0:11.32)	(0:11.19)	(0:11.59)	(0:12.22)		
5	9	PERCIDIAN	7	66.4	0:11.03	0:25.76	1:12.33	0:57.60 [8]	0:46.57 [8]	0:35.27 [8]	0:24.04 [8]	0:12.44 [7]	5.67L	+1
		Ben Price		1200-1000	1000-800		(0:14.73)	(0:11.03)	(0:11.30)	(0:11.23)	(0:11.60)	(0:12.44)		
6	1	BRAVEMAN'SGAME	3	66.8	0:10.94	0:25.18	1:12.67	0:58.43 [5]	0:47.49 [4]	0:36.26 [2]	0:24.89 [4]	0:12.91 [6]	7.79L	+1
		Jake Toeroek		1200-1000	1000-800		(0:14.24)	(0:10.94)	(0:11.23)	(0:11.37)	(0:11.98)	(0:12.91)		
7	12	IMMORTAL SPIRIT	6	66.9	0:11.07	0:25.24	1:12.92	0:58.75 [3]	0:47.68 [5]	0:36.47 [4]	0:25.14 [3]	0:13.17 [5]	9.36L	-2
		Rochelle Milnes		1200-1000	1000-800		(0:14.17)	(0:11.07)	(0:11.21)	(0:11.33)	(0:11.97)	(0:13.17)		
8	13	INNER SANCTUM	5	68.4	0:10.85	0:25.07	1:14.49	1:00.27 [4]	0:49.42 [2]	0:37.97 [5]	0:26.40 [7]	0:14.13 [8]	19.2L	+7
		Jade Doyle		1200-1000	1000-800		(0:14.22)	(0:10.85)	(0:11.45)	(0:11.56)	(0:12.27)	(0:14.13)		

Scratched: Give Some Lip (#5), Eroica (#7), Grinzinger Ace (#8), Kindra Park (#10), Burnt By Bernie (#11)

Report Created: Sat 14 December 2024 17:34:11 GMT+11 (Note: Timing is based on positional data)

[] Position in running at each section and finish -:--- No data available at this section

NA No data available

Background shading for fastest section

Saddle cloth number

DNF Did not finish

DNT Did not finish



Horse/Jockey Name	THE STALKER/Alana Livesey
Finish Rank	1
Fastest Section Time (Section)	0:11.03 (L1000)
Top Speed [km/h] (Section)	66.8 (Overall)
Page State	Einichad



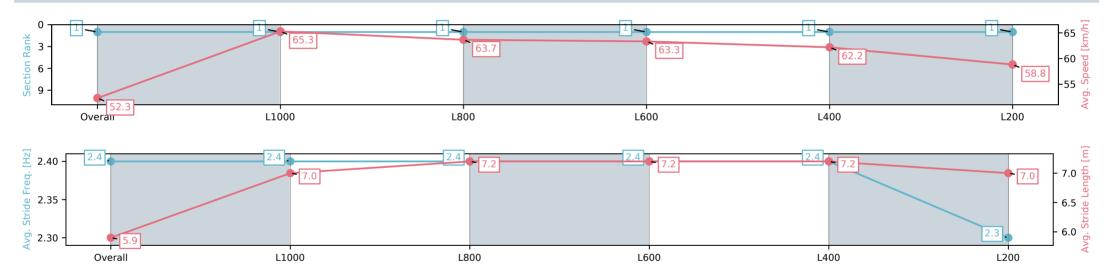
Race 8: Crane Services Handicap - 1200m

14 December 2024 - 4:42PM

Track Rating: Good 4, Weather: Overcast, Rail Position: True



Section	Overall	L1000	L800	L600	L400	L200
Section Times	1:11.42 [1] (0:13.79)	0:57.63 [1] (0:11.03)	0:46.60 [1] (0:11.37)	0:35.23 [1] (0:11.37)	0:23.86 [1] (0:11.63)	0:12.23 [1] (0:12.23)
Average Speed [km/h]	52.3	65.3	63.7	63.3	62.2	58.8
Top Speed [km/h]	66.6	66.8	64.4	64.2	63.1	61.5
Avg. Dist. to Rail [m]	7.4	1.3	0.6	0.4	0.9	0.9
Avg. Stride Freq. [Hz]	2.4	2.4	2.4	2.4	2.4	2.3
Avg. Stride Length [m]	5.9	7.0	7.2	7.2	7.2	7.0





[] Ranking at each section and finish

:--.- No data available at this section



Horse/Jockey Name	THE JOURNO/Jacob Opperman
Finish Rank	2
Fastest Section Time (Section)	0:10.99 (L1000)
Top Speed [km/h] (Section)	66.6 (Overall)
Race State	Finished



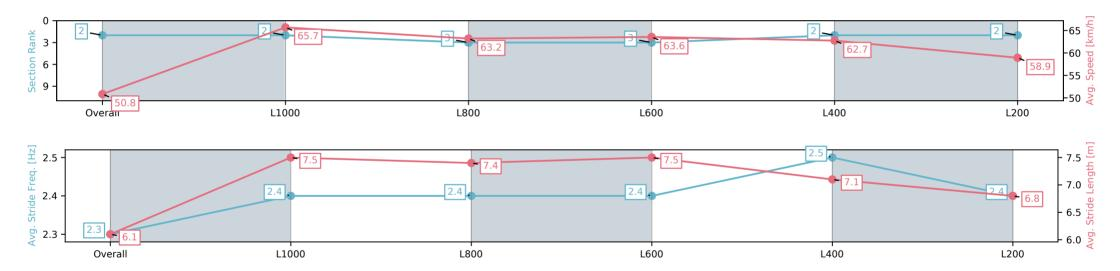
Race 8: Crane Services Handicap - 1200m

14 December 2024 - 4:42PM

Track Rating: Good 4, Weather: Overcast, Rail Position: True



Section	Overall	L1000	L800	L600	L400	L200
Section Times	1:11.48 [2] (0:14.13)	0:57.35 [2] (0:10.99)	0:46.36 [3] (0:11.31)	0:35.05 [3] (0:11.30)	0:23.75 [2] (0:11.51)	0:12.24 [2] (0:12.24)
Average Speed [km/h]	50.8	65.7	63.2	63.6	62.7	58.9
Top Speed [km/h]	65.1	66.6	64.2	64.3	64.1	62.5
Avg. Dist. to Rail [m]	1.7	0.4	0.9	0.9	1.8	1.6
Avg. Stride Freq. [Hz]	2.3	2.4	2.4	2.4	2.5	2.4
Avg. Stride Length [m]	6.1	7.5	7.4	7.5	7.1	6.8





Ranking at each section and finish

:--.- No data available at this section



Horse/Jockey Name	EL CAPONY/Jason Holder
Finish Rank	3
Fastest Section Time (Section)	0:11.01 (L1000)
Top Speed [km/h] (Section)	67.2 (Overall)
Race State	Finished



Race 8: Crane Services Handicap - 1200m

14 December 2024 - 4:42PM

Track Rating: Good 4, Weather: Overcast, Rail Position: True



Section	Overall	L1000	L800	L600	L400	L200
Section Times	1:11.51 [3] (0:14.38)	0:57.13 [6] (0:11.01)	0:46.12 [6] (0:11.23)	0:34.89 [6] (0:11.31)	0:23.58 [5] (0:11.53)	0:12.05 [3] (0:12.05)
Average Speed [km/h]	50.1	65.4	63.8	63.8	62.8	59.5
Top Speed [km/h]	65.1	67.2	64.7	65.0	63.8	61.5
Avg. Dist. to Rail [m]	2.0	0.2	0.6	0.8	2.1	4.2
Avg. Stride Freq. [Hz]	2.3	2.4	2.4	2.4	2.4	2.4
Avg. Stride Length [m]	6.2	7.6	7.5	7.5	7.3	7.0







:--.- No data available at this section



Horse/Jockey Name	HALLSTATT/Manoel Nunes
Finish Rank	4
Fastest Section Time (Section)	0:10.92 (L1000)
Top Speed [km/h] (Section)	67.1 (Overall)
Paca State	Finished



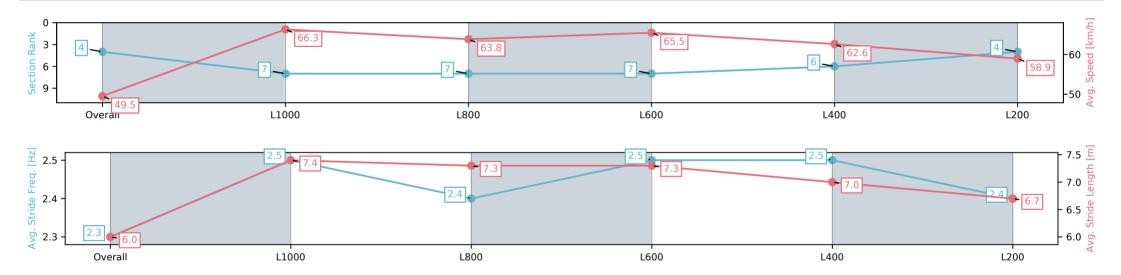
Race 8: Crane Services Handicap - 1200m

14 December 2024 - 4:42PM

Track Rating: Good 4, Weather: Overcast, Rail Position: True



Section	Overall	L1000	L800	L600	L400	L200
Section Times	1:11.76 [4] (0:14.52)	0:57.24 [7] (0:10.92)	0:46.32 [7] (0:11.32)	0:35.00 [7] (0:11.19)	0:23.81 [6] (0:11.59)	0:12.22 [4] (0:12.22)
Average Speed [km/h]	49.5	66.3	63.8	65.5	62.6	58.9
Top Speed [km/h]	65.4	67.1	64.6	66.0	64.6	62.8
Avg. Dist. to Rail [m]	2.2	1.1	0.9	2.7	6.0	5.4
Avg. Stride Freq. [Hz]	2.3	2.5	2.4	2.5	2.5	2.4
Avg. Stride Length [m]	6.0	7.4	7.3	7.3	7.0	6.7





Ranking at each section and finish

:--.- No data available at this section



Horse/Jockey Name	PERCIDIAN/Ben Price
Finish Rank	5
Fastest Section Time (Section)	0:11.03 (L1000)
Top Speed [km/h] (Section)	66.4 (Overall)
Paca State	Finished



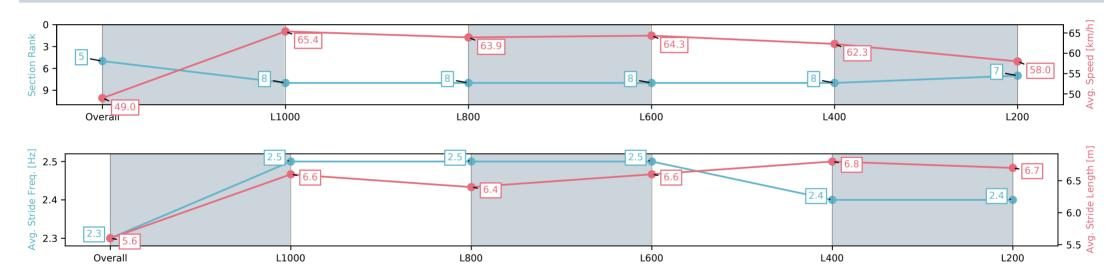
Race 8: Crane Services Handicap - 1200m

14 December 2024 - 4:42PM

Track Rating: Good 4, Weather: Overcast, Rail Position: True



Section	Overall	L1000	L800	L600	L400	L200
Section Times	1:12.33 [5] (0:14.73)	0:57.60 [8] (0:11.03)	0:46.57 [8] (0:11.30)	0:35.27 [8] (0:11.23)	0:24.04 [8] (0:11.60)	0:12.44 [7] (0:12.44)
Average Speed [km/h]	49.0	65.4	63.9	64.3	62.3	58.0
Top Speed [km/h]	65.3	66.4	64.5	65.0	64.9	60.5
Avg. Dist. to Rail [m]	6.4	1.5	0.6	0.4	3.7	8.0
Avg. Stride Freq. [Hz]	2.3	2.5	2.5	2.5	2.4	2.4
Avg. Stride Length [m]	5.6	6.6	6.4	6.6	6.8	6.7

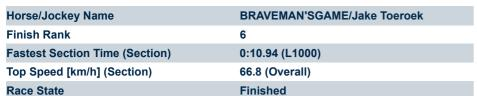




] Ranking at each section and finish

:--.- No data available at this section

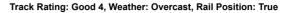






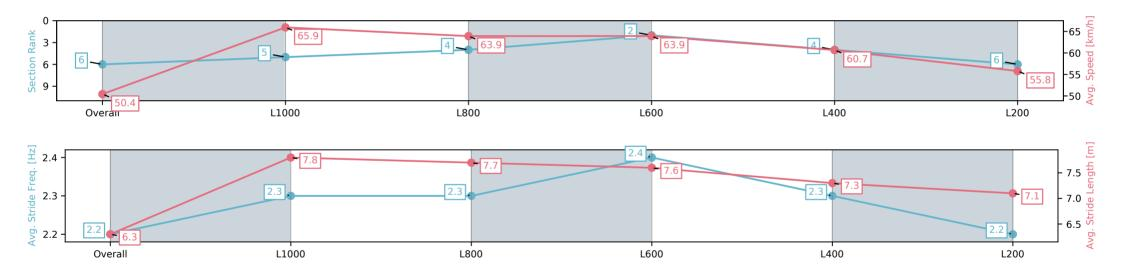
Race 8: Crane Services Handicap - 1200m

14 December 2024 - 4:42PM





Section	Overall	L1000	L800	L600	L400	L200
Section Times	1:12.67 [6] (0:14.24)	0:58.43 [5] (0:10.94)	0:47.49 [4] (0:11.23)	0:36.26 [2] (0:11.37)	0:24.89 [4] (0:11.98)	0:12.91 [6] (0:12.91)
Average Speed [km/h]	50.4	65.9	63.9	63.9	60.7	55.8
Top Speed [km/h]	66.2	66.8	65.3	65.2	63.1	57.8
Avg. Dist. to Rail [m]	2.2	0.4	0.5	2.2	4.0	4.7
Avg. Stride Freq. [Hz]	2.2	2.3	2.3	2.4	2.3	2.2
Avg. Stride Length [m]	6.3	7.8	7.7	7.6	7.3	7.1





Ranking at each section and finish

No data available at this section

NA No data available



Page 7/9

Horse/Jockey Name	IMMORTAL SPIRIT/Rochelle Milnes
Finish Rank	7
Fastest Section Time (Section)	0:11.07 (L1000)
Top Speed [km/h] (Section)	66.9 (Overall)
Race State	Finished



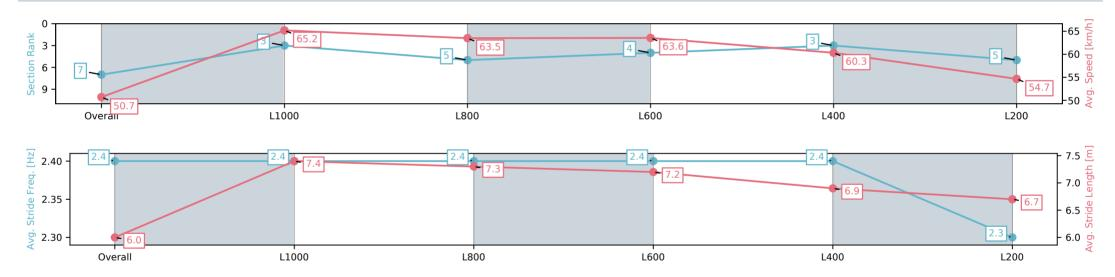
Race 8: Crane Services Handicap - 1200m

14 December 2024 - 4:42PM

Track Rating: Good 4, Weather: Overcast, Rail Position: True



Section Overall L1000 L800 L600 L400 L200 Section Times 1:12.92 [7] (0:14.17) 0:58.75 [3] (0:11.07) 0:47.68 [5] (0:11.21) 0:36.47 [4] (0:11.33) 0:25.14 [3] (0:11.97) 0:13.17 [5] (0:13.17) Average Speed [km/h] 50.7 65.2 63.5 63.6 60.3 54.7 Top Speed [km/h] 65.0 66.9 64.9 64.5 63.5 57.8 Avg. Dist. to Rail [m] 3.9 0.7 1.4 0.8 2.0 1.8 Avg. Stride Freq. [Hz] 2.4 2.4 2.4 2.4 2.4 2.4 Avg. Stride Length [m] 6.0 7.4 7.3 7.2 6.9 6.7							
Section Times (0:14.17) (0:11.07) (0:11.21) (0:11.33) (0:11.97) (0:13.17) Average Speed [km/h] 50.7 65.2 63.5 63.6 60.3 54.7 Top Speed [km/h] 65.0 66.9 64.9 64.5 63.5 57.8 Avg. Dist. to Rail [m] 3.9 0.7 1.4 0.8 2.0 1.8 Avg. Stride Freq. [Hz] 2.4 2.4 2.4 2.4 2.3	Section	Overall	L1000	L800	L600	L400	L200
Top Speed [km/h] 65.0 66.9 64.9 64.5 63.5 57.8 Avg. Dist. to Rail [m] 3.9 0.7 1.4 0.8 2.0 1.8 Avg. Stride Freq. [Hz] 2.4 2.4 2.4 2.4 2.4 2.3	Section Times						
Avg. Dist. to Rail [m] 3.9 0.7 1.4 0.8 2.0 1.8 Avg. Stride Freq. [Hz] 2.4 2.4 2.4 2.4 2.4 2.3	Average Speed [km/h]	50.7	65.2	63.5	63.6	60.3	54.7
Avg. Stride Freq. [Hz] 2.4 2.4 2.4 2.4 2.4 2.4 2.3	Top Speed [km/h]	65.0	66.9	64.9	64.5	63.5	57.8
	Avg. Dist. to Rail [m]	3.9	0.7	1.4	0.8	2.0	1.8
Avg. Stride Length [m] 6.0 7.4 7.3 7.2 6.9 6.7	Avg. Stride Freq. [Hz]	2.4	2.4	2.4	2.4	2.4	2.3
	Avg. Stride Length [m]	6.0	7.4	7.3	7.2	6.9	6.7





Ranking at each section and finish

:--.- No data available at this section



Horse/Jockey Name	INNER SANCTUM/Jade Doyle
Finish Rank	8
Fastest Section Time (Section)	0:10.85 (L1000)
Top Speed [km/h] (Section)	68.4 (Overall)
Paca State	Finished



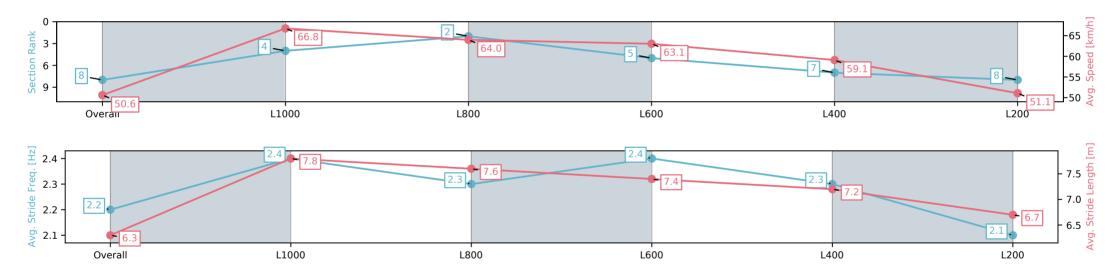
Race 8: Crane Services Handicap - 1200m

14 December 2024 - 4:42PM





Section	Overall	L1000	L800	L600	L400	L200
Section Times	1:14.49 [8] (0:14.22)	1:00.27 [4] (0:10.85)	0:49.42 [2] (0:11.45)	0:37.97 [5] (0:11.56)	0:26.40 [7] (0:12.27)	0:14.13 [8] (0:14.13)
Average Speed [km/h]	50.6	66.8	64.0	63.1	59.1	51.1
Top Speed [km/h]	66.5	68.4	65.5	64.5	61.9	56.3
Avg. Dist. to Rail [m]	5.9	2.7	2.5	2.9	5.3	5.3
Avg. Stride Freq. [Hz]	2.2	2.4	2.3	2.4	2.3	2.1
Avg. Stride Length [m]	6.3	7.8	7.6	7.4	7.2	6.7





Ranking at each section and finish

:--.- No data available at this section

