

# **Sportsbet Gawler SA**

# Race 6: Contract Engineering Handicap - 1100m

14 December 2024 - 3:28PM

Track Rating: Good 4, Weather: Overcast, Rail Position: True



Section Field Time	s						Overall 1:04.46 (0:08.28)	L1000 0:56.18 (0:10.48)	L800 0:45.69 (0:10.54)	L600 0:35.15 (0:10.96)	L400 0:24.18 (0:11.65)	L200 0:12.54 (0:12.54)		
Position	#	Horse/Jockey	Barrier	Top Speed [km/h]	Fastest Section	First 400m							Margin	Distance Travelled From Winner [m]
1	8	BEAUTY BOUND	6	68.1	0:10.67	0:25.10	1:04.46	0:55.51 [7]	0:44.71 [7]	0:34.04 [6]	0:23.22 [5]	0:12.01 [5]	1:04.46	
		Lachlan Neindorf		1200-1000	800-600		(0:08.95)	(0:10.80)	(0:10.67)	(0:10.82)	(0:11.21)	(0:12.01)		
2	7	STRATUM PRIDE	1	68.0	0:10.75	0:24.79	1:04.49	0:55.95 [3]	0:45.04 [5]	0:34.29 [4]	0:23.38 [4]	0:12.07 [3]	0.13L	+0
		Alana Livesey		1000-800	800-600		(0:08.54)	(0:10.91)	(0:10.75)	(0:10.91)	(0:11.31)	(0:12.07)		
3	2	SECRET WAR	3	70.7	0:10.44	0:24.05	1:04.63	0:56.31 [2]	0:45.87 [1]	0:35.32 [1]	0:24.36 [1]	0:12.71 [1]	1.04L	+0
		Rochelle Milnes		1200-1000	1000-800		(0:08.32)	(0:10.44)	(0:10.55)	(0:10.96)	(0:11.65)	(0:12.71)		
4	5	REFRESHING	2	69.3	0:10.67	0:24.75	1:04.78	0:56.05 [6]	0:45.34 [4]	0:34.67 [3]	0:23.84 [2]	0:12.48 [2]	2.0L	+0
		Jason Holder		1200-1000	800-600		(0:08.73)	(0:10.71)	(0:10.67)	(0:10.83)	(0:11.36)	(0:12.48)		
5	6	VEXATIOUS DANCER	4	68.7	0:10.70	0:24.47	1:04.89	0:56.61 [1]	0:45.91 [2]	0:34.95 [2]	0:23.91 [3]	0:12.46 [4]	2.66L	+2
		Callan Murray		1200-1000	1000-800		(0:08.28)	(0:10.70)	(0:10.96)	(0:11.04)	(0:11.45)	(0:12.46)		
6	3	ANDREW'S MEMORY	8	68.8	0:10.84	0:25.35	1:04.90	0:55.86 [8]	0:44.90 [8]	0:34.06 [8]	0:23.08 [8]	0:11.93 [8]	2.74L	+5
		Justin Potter		1000-800	800-600		(0:09.04)	(0:10.96)	(0:10.84)	(0:10.98)	(0:11.15)	(0:11.93)		
7	1	DEEPFLOAT DIVA	7	68.5	0:10.83	0:25.07	1:05.25	0:56.60 [4]	0:45.77 [6]	0:34.80 [7]	0:23.90 [7]	0:12.53 [6]	4.89L	+10
		Jake Toeroek		1200-1000	1000-800		(0:08.65)	(0:10.83)	(0:10.97)	(0:10.90)	(0:11.37)	(0:12.53)		
8	4	LEFT TURN CLYDE	5	67.9	0:10.77	0:24.94	1:05.40	0:56.73 [5]	0:45.96 [3]	0:35.02 [5]	0:24.09 [6]	0:12.54 [7]	5.83L	+3
		Manoel Nunes		1200-1000	1000-800		(0:08.67)	(0:10.77)	(0:10.94)	(0:10.93)	(0:11.55)	(0:12.54)		

Scratched: Millivoy (#9)

Report Created: Sat 14 December 2024 16:20:14 GMT+11 (Note: Timing is based on positional data)

[] Position in running at each section and finish

-:--.- No data available at this section NA No data available

Background shading for fastest section

# Saddle cloth numberDNF Did not finish

**DNF** Did not finish **DNT** Did not track



Horse/Jockey Name	BEAUTY BOUND/Lachlan Neindorf
Finish Rank	1
Fastest Section Time (Section)	0:10.67 (L800)
Top Speed [km/h] (Section)	68.1 (Overall)
Race State	Finished



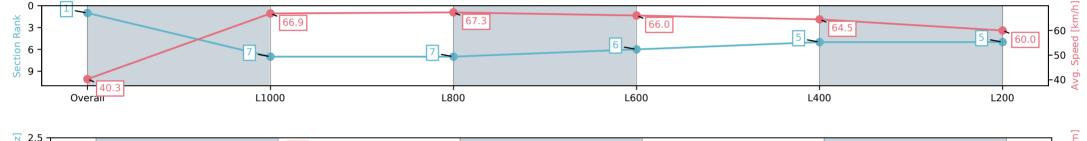
Race 6: Contract Engineering Handicap - 1100m

14 December 2024 - 3:28PM

Track Rating: Good 4, Weather: Overcast, Rail Position: True



			-			
Section	Overall	L1000	L800	L600	L400	L200
Section Times	1:04.46 [1] (0:08.95)	0:55.51 [7] (0:10.80)	0:44.71 [7] (0:10.67)	0:34.04 [6] (0:10.82)	0:23.22 [5] (0:11.21)	0:12.01 [5] (0:12.01)
Average Speed [km/h]	40.3	66.9	67.3	66.0	64.5	60.0
Top Speed [km/h]	64.1	68.1	67.7	67.2	66.6	62.8
Avg. Dist. to Rail [m]	6.3	1.5	0.8	1.2	3.4	5.9
Avg. Stride Freq. [Hz]	2.4	2.4	2.4	2.4	2.4	2.4
Avg. Stride Length [m]	5.3	7.7	7.6	7.6	7.3	7.0







Ranking at each section and finish

:--.- No data available at this section



Horse/Jockey Name	STRATUM PRIDE/Alana Livesey
Finish Rank	2
Fastest Section Time (Section)	0:10.75 (L800)
Top Speed [km/h] (Section)	68.0 (L1000)
Paca State	Finished



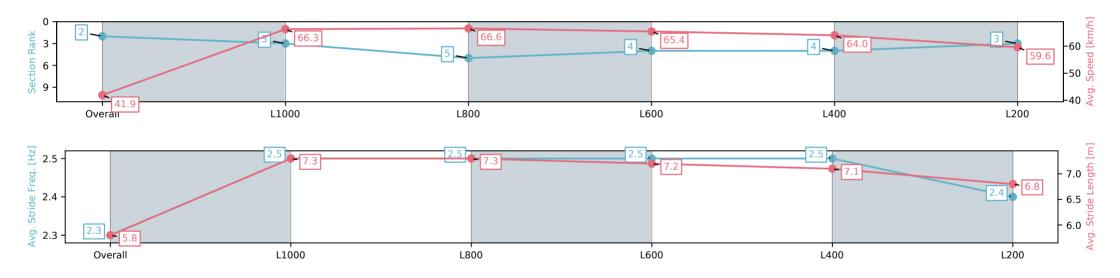
Race 6: Contract Engineering Handicap - 1100m

14 December 2024 - 3:28PM





Section	Overall	L1000	L800	L600	L400	L200
Section Times	1:04.49 [2] (0:08.54)	0:55.95 [3] (0:10.91)	0:45.04 [5] (0:10.75)	0:34.29 [4] (0:10.91)	0:23.38 [4] (0:11.31)	0:12.07 [3] (0:12.07)
Average Speed [km/h]	41.9	66.3	66.6	65.4	64.0	59.6
Top Speed [km/h]	63.1	67.4	68.0	66.5	65.5	62.9
Avg. Dist. to Rail [m]	0.5	0.6	0.8	1.3	1.4	1.9
Avg. Stride Freq. [Hz]	2.3	2.5	2.5	2.5	2.5	2.4
Avg. Stride Length [m]	5.8	7.3	7.3	7.2	7.1	6.8





Ranking at each section and finish

:--.- No data available at this section



Horse/Jockey Name	SECRET WAR/Rochelle Milnes
Finish Rank	3
Fastest Section Time (Section)	0:10.44 (L1000)
Top Speed [km/h] (Section)	70.7 (Overall)
Race State	Finished



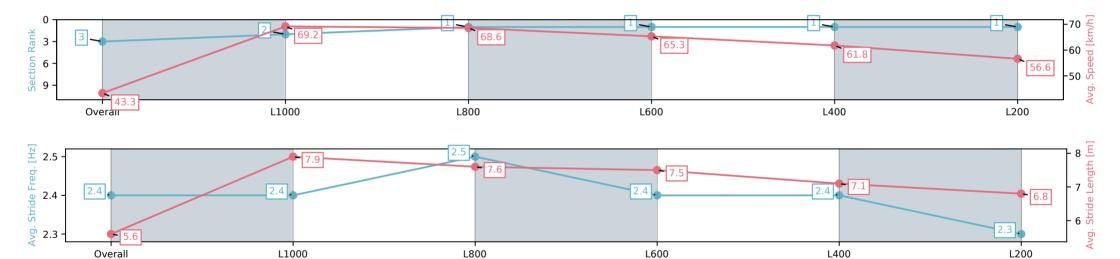
Race 6: Contract Engineering Handicap - 1100m

14 December 2024 - 3:28PM

Track Rating: Good 4, Weather: Overcast, Rail Position: True



Section     Overall     L1000     L800     L600     L400     L200       Section Times     1:04.63 [3] (0:08.32)     0:56.31 [2] (0:10.44)     0:45.87 [1] (0:10.55)     0:35.32 [1] (0:10.96)     0:24.36 [1] (0:11.61)     0:12.71 [1] (0:12.71)       Average Speed [km/h]     43.3     69.2     68.6     65.3     61.8     56.6       Top Speed [km/h]     64.6     70.7     69.5     68.0     63.5     59.8       Avg. Dist. to Rail [m]     3.4     1.6     0.9     0.7     0.5     2.7       Avg. Stride Freq. [Hz]     2.4     2.4     2.5     2.4     2.4     2.3       Avg. Stride Length [m]     5.6     7.9     7.6     7.5     7.1     6.8							
Section Times     (0:08.32)     (0:10.44)     (0:10.55)     (0:10.96)     (0:11.65)     (0:12.71)       Average Speed [km/h]     43.3     69.2     68.6     65.3     61.8     56.6       Top Speed [km/h]     64.6     70.7     69.5     68.0     63.5     59.8       Avg. Dist. to Rail [m]     3.4     1.6     0.9     0.7     0.5     2.7       Avg. Stride Freq. [Hz]     2.4     2.4     2.5     2.4     2.4     2.3	Section	Overall	L1000	L800	L600	L400	L200
Top Speed [km/h]     64.6     70.7     69.5     68.0     63.5     59.8       Avg. Dist. to Rail [m]     3.4     1.6     0.9     0.7     0.5     2.7       Avg. Stride Freq. [Hz]     2.4     2.4     2.5     2.4     2.4     2.3	Section Times		<del></del>				
Avg. Dist. to Rail [m] 3.4 1.6 0.9 0.7 0.5 2.7   Avg. Stride Freq. [Hz] 2.4 2.4 2.5 2.4 2.4 2.3	Average Speed [km/h]	43.3	69.2	68.6	65.3	61.8	56.6
Avg. Stride Freq. [Hz] 2.4 2.4 2.5 2.4 2.4 2.3	Top Speed [km/h]	64.6	70.7	69.5	68.0	63.5	59.8
	Avg. Dist. to Rail [m]	3.4	1.6	0.9	0.7	0.5	2.7
Avg. Stride Length [m] 5.6 7.9 7.6 7.5 7.1 6.8	Avg. Stride Freq. [Hz]	2.4	2.4	2.5	2.4	2.4	2.3
	Avg. Stride Length [m]	5.6	7.9	7.6	7.5	7.1	6.8





[] Ranking at each section and finish

:--.- No data available at this section



Horse/Jockey Name	REFRESHING/Jason Holder
Finish Rank	4
Fastest Section Time (Section)	0:10.67 (L800)
Top Speed [km/h] (Section)	69.3 (Overall)
Race State	Finished



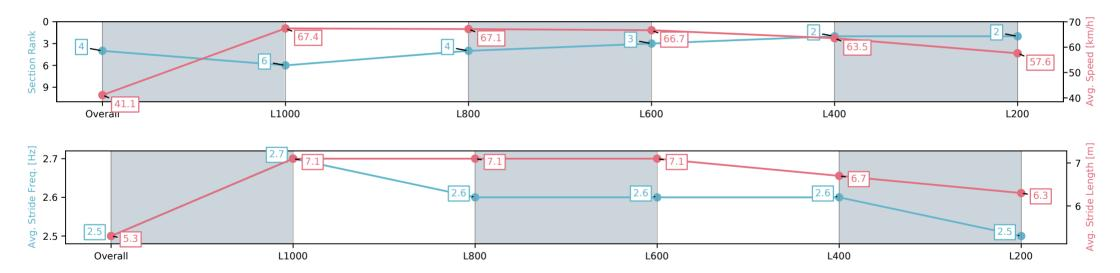
Race 6: Contract Engineering Handicap - 1100m

14 December 2024 - 3:28PM





Section	Overall	L1000	L800	L600	L400	L200
Section Times	1:04.78 [4] (0:08.73)	0:56.05 [6] (0:10.71)	0:45.34 [4] (0:10.67)	0:34.67 [3] (0:10.83)	0:23.84 [2] (0:11.36)	0:12.48 [2] (0:12.48)
Average Speed [km/h]	41.1	67.4	67.1	66.7	63.5	57.6
Top Speed [km/h]	63.3	69.3	68.0	67.5	66.5	61.6
Avg. Dist. to Rail [m]	1.7	0.9	0.7	0.6	2.4	3.9
Avg. Stride Freq. [Hz]	2.5	2.7	2.6	2.6	2.6	2.5
Avg. Stride Length [m]	5.3	7.1	7.1	7.1	6.7	6.3





Ranking at each section and finish

:--.- No data available at this section



Horse/Jockey Name	VEXATIOUS DANCER/Callan Murray
Finish Rank	5
Fastest Section Time (Section)	0:10.70 (L1000)
Top Speed [km/h] (Section)	68.7 (Overall)
Race State	Finished



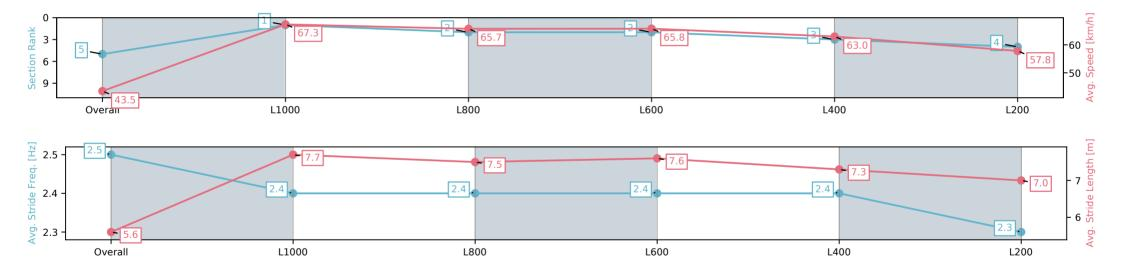
Race 6: Contract Engineering Handicap - 1100m

14 December 2024 - 3:28PM

Track Rating: Good 4, Weather: Overcast, Rail Position: True



Section	Overall	L1000	L800	L600	L400	L200
Section Times	1:04.89 [5] (0:08.28)	0:56.61 [1] (0:10.70)	0:45.91 [2] (0:10.96)	0:34.95 [2] (0:11.04)	0:23.91 [3] (0:11.45)	0:12.46 [4] (0:12.46)
Average Speed [km/h]	43.5	67.3	65.7	65.8	63.0	57.8
Top Speed [km/h]	63.5	68.7	67.2	66.3	64.7	61.4
Avg. Dist. to Rail [m]	3.1	0.6	0.8	1.4	0.8	2.5
Avg. Stride Freq. [Hz]	2.5	2.4	2.4	2.4	2.4	2.3
Avg. Stride Length [m]	5.6	7.7	7.5	7.6	7.3	7.0





Ranking at each section and finish

:--.- No data available at this section



Horse/Jockey Name	ANDREW'S MEMORY/Justin Potter
Finish Rank	6
Fastest Section Time (Section)	0:10.84 (L800)
Top Speed [km/h] (Section)	68.8 (L1000)
Race State	Finished



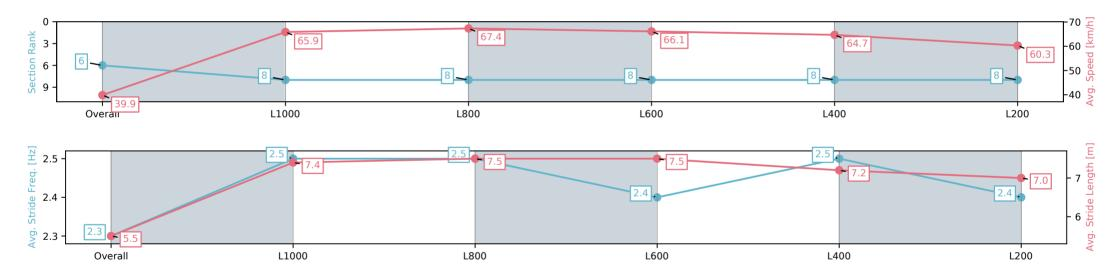
Race 6: Contract Engineering Handicap - 1100m

14 December 2024 - 3:28PM

Track Rating: Good 4, Weather: Overcast, Rail Position: True



Section	Overall	L1000	L800	L600	L400	L200
Section Times	1:04.90 [6] (0:09.04)	0:55.86 [8] (0:10.96)	0:44.90 [8] (0:10.84)	0:34.06 [8] (0:10.98)	0:23.08 [8] (0:11.15)	0:11.93 [8] (0:11.93)
Average Speed [km/h]	39.9	65.9	67.4	66.1	64.7	60.3
Top Speed [km/h]	60.0	68.5	68.8	67.6	66.6	62.6
Avg. Dist. to Rail [m]	7.4	1.5	1.9	1.6	1.7	2.1
Avg. Stride Freq. [Hz]	2.3	2.5	2.5	2.4	2.5	2.4
Avg. Stride Length [m]	5.5	7.4	7.5	7.5	7.2	7.0





Ranking at each section and finish

:--.- No data available at this section



Horse/Jockey Name	DEEPFLOAT DIVA/Jake Toeroek
Finish Rank	7
Fastest Section Time (Section)	0:10.83 (L1000)
Top Speed [km/h] (Section)	68.5 (Overall)
Paca State	Finished



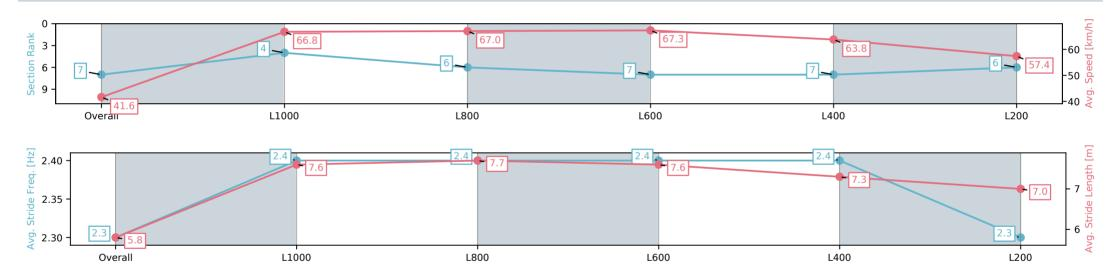
Race 6: Contract Engineering Handicap - 1100m

14 December 2024 - 3:28PM

Track Rating: Good 4, Weather: Overcast, Rail Position: True



Section	Overall	L1000	L800	L600	L400	L200
Section Times	1:05.25 [7] (0:08.65)	0:56.60 [4] (0:10.83)	0:45.77 [6] (0:10.97)	0:34.80 [7] (0:10.90)	0:23.90 [7] (0:11.37)	0:12.53 [6] (0:12.53)
Average Speed [km/h]	41.6	66.8	67.0	67.3	63.8	57.4
Top Speed [km/h]	62.5	68.5	68.1	68.4	66.8	61.9
Avg. Dist. to Rail [m]	6.6	1.9	3.2	3.6	5.2	7.2
Avg. Stride Freq. [Hz]	2.3	2.4	2.4	2.4	2.4	2.3
Avg. Stride Length [m]	5.8	7.6	7.7	7.6	7.3	7.0





Ranking at each section and finish

:--.- No data available at this section



Horse/Jockey Name	LEFT TURN CLYDE/Manoel Nunes			
Finish Rank	8			
Fastest Section Time (Section)	0:10.77 (L1000)			
Top Speed [km/h] (Section)	67.9 (Overall)			
Race State	Finished			



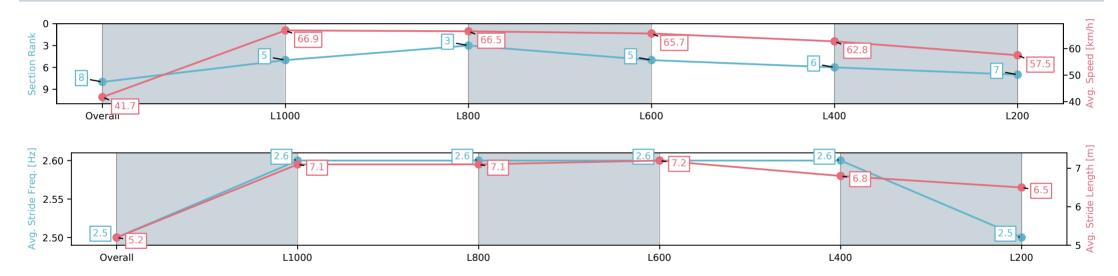
Race 6: Contract Engineering Handicap - 1100m

14 December 2024 - 3:28PM

Track Rating: Good 4, Weather: Overcast, Rail Position: True



Section	Overall	L1000	L800	L600	L400	L200
Section Times	1:05.40 [8] (0:08.67)	0:56.73 [5] (0:10.77)	0:45.96 [3] (0:10.94)	0:35.02 [5] (0:10.93)	0:24.09 [6] (0:11.55)	0:12.54 [7] (0:12.54)
Average Speed [km/h]	41.7	66.9	66.5	65.7	62.8	57.5
Top Speed [km/h]	64.9	67.9	67.8	66.8	65.6	60.7
Avg. Dist. to Rail [m]	4.2	1.4	1.0	0.5	3.0	4.4
Avg. Stride Freq. [Hz]	2.5	2.6	2.6	2.6	2.6	2.5
Avg. Stride Length [m]	5.2	7.1	7.1	7.2	6.8	6.5





] Ranking at each section and finish

:--.- No data available at this section

