

Gawler SA

Race 2: Benefitness & Health Centre Maiden Plate - 1200m 08 May 2024 - 12:45PM



Track Rating: Soft 5, Weather: Fine, Rail Position: +7m 800m-400m, +6m Remainder

| Section Field Time | es | | | | | | Overall 1:12.98 (0:14.21) | L1000 0:58.77 (0:11.47) | L800 0:47.30 (0:11.99) | L600 0:35.31 (0:12.10) | L400 0:23.21 (0:11.62) | L200 0:11.59 (0:11.59) | | |
|-----------------------|----|-------------------|---------|---------------------|--------------------|---------------|---------------------------------|-------------------------------|------------------------------|------------------------------|------------------------------|------------------------------|---------|--|
| Position | # | Horse/Jockey | Barrier | Top Speed [km/h] | Fastest Section | First 400m | | | | | | | Margin | Distance Travelled From Winner [m] |
| 1 | 6 | COVERT WITNESS | 3 | 65.9 | 0:11.26 | 0:26.23 | 1:12.98 | 0:58.46 [5] | 0:46.75 [6] | 0:34.80 [6] | 0:22.85 [5] | 0:11.59 [1] | 1:12.98 | |
| | | Jason Holder | | 600-400 | 400-200 | | (0:14.52) | (0:11.71) | (0:11.95) | (0:11.95) | (0:11.26) | (0:11.59) | | |
| 2 | 7 | FAIR LEGACY | 9 | 65.3 | 0:11.47 | 0:25.68 | 1:13.20 | 0:58.99 [1] | 0:47.52 [1] | 0:35.54 [1] | 0:23.43 [1] | 0:11.77 [2] | 0.22L | +0 |
| | | Sairyn Fawke | | 1200-1000 | 1000-800 | | (0:14.21) | (0:11.47) | (0:11.98) | (0:12.11) | (0:11.66) | (0:11.77) | | |
| 3 | 5 | LORD VALEN | 1 | 65.0 | 0:11.28 | 0:26.39 | 1:13.59 | 0:58.82 [7] | 0:47.20 [7] | 0:35.18 [8] | 0:23.21 [8] | 0:11.92 [4] | 0.39L | +2 |
| | | Todd Pannell | | 600-400 | 400-200 | | (0:14.77) | (0:11.62) | (0:12.02) | (0:11.97) | (0:11.28) | (0:11.92) | | |
| 4 | 2 | SAINT MICHAEL | 5 | 63.5 | 0:11.62 | 0:25.96 | 1:13.59 | 0:59.28 [2] | 0:47.63 [3] | 0:35.67 [4] | 0:23.62 [4] | 0:12.00 [3] | 0.0L | +2 |
| | | Margaret Collett | | 1200-1000 | 400-200 | | (0:14.31) | (0:11.65) | (0:11.96) | (0:12.05) | (0:11.62) | (0:12.00) | | |
| 5 | 4 | GREAT CITY | 4 | 63.8 | 0:11.55 | 0:26.06 | 1:13.64 | 0:59.13 [4] | 0:47.58 [4] | 0:35.78 [3] | 0:23.69 [3] | 0:11.94 [6] | 0.05L | -6 |
| | | Samuel Payne | | 1200-1000 | 1000-800 | | (0:14.51) | (0:11.55) | (0:11.80) | (0:12.09) | (0:11.75) | (0:11.94) | | |
| 6 | 8 | OCHEROUS | 7 | 63.0 | 0:11.64 | 0:26.18 | 1:14.12 | 0:59.58 [6] | 0:47.94 [5] | 0:35.96 [5] | 0:23.95 [6] | 0:12.26 [7] | 0.48L | +7 |
| | | Lachlan Neindorf | | 1200-1000 | 1000-800 | | (0:14.54) | (0:11.64) | (0:11.98) | (0:12.01) | (0:11.69) | (0:12.26) | | |
| 7 | 1 | MARGIN OF ERROR | 6 | 64.5 | 0:11.45 | 0:25.81 | 1:14.38 | 1:00.02 [3] | 0:48.57 [2] | 0:36.71 [2] | 0:24.61 [1] | 0:12.70 [5] | 0.26L | -1 |
| | | Anna Jordsjo | | 1200-1000 | 1000-800 | | (0:14.36) | (0:11.45) | (0:11.86) | (0:12.10) | (0:11.91) | (0:12.70) | | |
| 8 | 3 | ABSOLUTELY STOKED | 8 | 63.2 | 0:11.63 | 0:26.55 | 1:14.39 | 0:59.47 [8] | 0:47.84 [8] | 0:36.03 [7] | 0:24.17 [7] | 0:12.43 [8] | 0.01L | +2 |
| | | Ben Price | | 600-400 | 1000-800 | | (0:14.92) | (0:11.63) | (0:11.81) | (0:11.86) | (0:11.74) | (0:12.43) | | |
| 9 | 10 | SKY CANDY | 10 | 63.1 | 0:11.74 | 0:26.67 | 1:15.32 | 1:00.39 [9] | 0:48.65 [9] | 0:36.64 [9] | 0:24.59 [9] | 0:12.56 [9] | 0.93L | -1 |
| | | Rochelle Milnes | | 1200-1000 | 1000-800 | | (0:14.93) | (0:11.74) | (0:12.01) | (0:12.05) | (0:12.03) | (0:12.56) | | |

Scratched: Lady Leana (#9)

Report Created: Wed 08 May 2024 14:02:08 GMT+10 (Note: Timing is based on positional data)

[] Position in running at each section and finish

No data available at this section

No data available

Background shading for fastest section

Saddle cloth number

DNF Did not finish

DNT Did not track



Horse/Jockey Name **COVERT WITNESS/Jason Holder Finish Rank**

1

0:11.26 (L400) 65.9 (L600)

Finished



Gawler SA - Professional

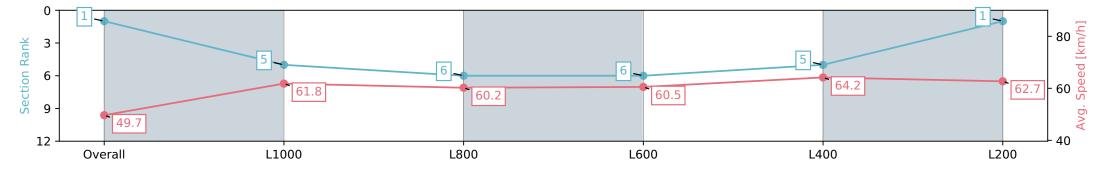
Race 2: Benefitness & Health Centre Maiden Plate - 1200m

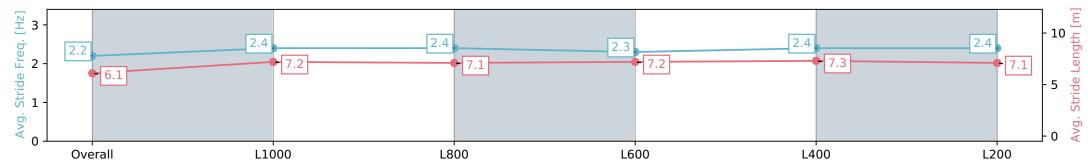
08 May 2024 - 12:45PM

Track Rating: Soft 5, Weather: Fine, Rail Position: +7m 800m-400m, +6m Remainder



| Section | Overall | L1000 | L800 | L600 | L400 | L200 |
|------------------------|--------------------------|--------------------------|--------------------------|--------------------------|--------------------------|--------------------------|
| Section Times | 1:12.98 [1] (0:14.52) | 0:58.46 [5] (0:11.71) | 0:46.75 [6] (0:11.95) | 0:34.80 [6] (0:11.95) | 0:22.85 [5] (0:11.26) | 0:11.59 [1] (0:11.59) |
| Average Speed [km/h] | 49.7 | 61.8 | 60.2 | 60.5 | 64.2 | 62.7 |
| Top Speed [km/h] | 62.7 | 64.3 | 62.7 | 63.0 | 65.9 | 65.9 |
| Avg. Dist. to Rail [m] | 1.1 | 1.8 | 0.4 | 1.1 | 3.3 | 3.7 |
| Avg. Stride Freq. [Hz] | 2.2 | 2.4 | 2.4 | 2.3 | 2.4 | 2.4 |
| Avg. Stride Length [m] | 6.1 | 7.2 | 7.1 | 7.2 | 7.3 | 7.1 |





Report Created: Wed 08 May 2024 14:02:10 GMT+10 (Note: Timing is based on positional data)

Ranking at each section and finish

No data available at this section

Fastest Section Time (Section)

Top Speed [km/h] (Section)

Race State

No data available NA



Horse/Jockey Name FAIR LEGACY/Sairyn Fawke Finish Rank 2



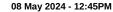
65.3 (Overall)

Finished



Gawler SA - Professional

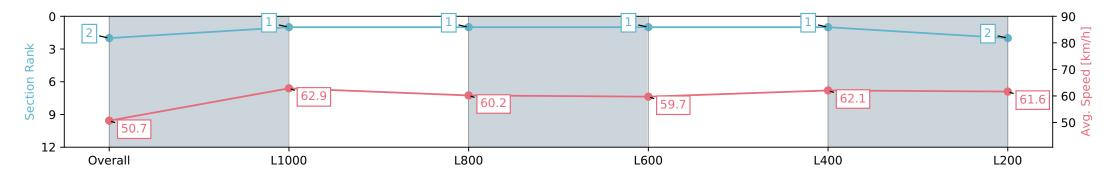
Race 2: Benefitness & Health Centre Maiden Plate - 1200m

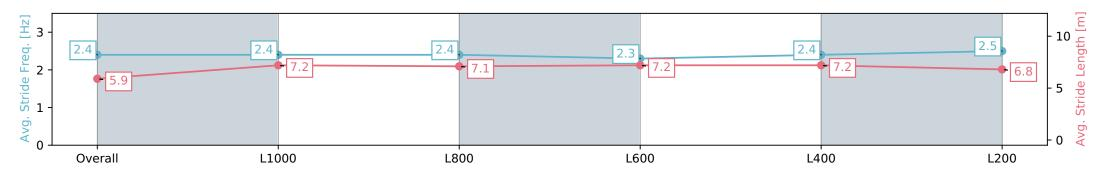


Track Rating: Soft 5, Weather: Fine, Rail Position: +7m 800m-400m, +6m Remainder



| Section | Overall | L1000 | L800 | L600 | L400 | L200 |
|------------------------|--------------------------|--------------------------|--------------------------|--------------------------|--------------------------|--------------------------|
| Section Times | 1:13.20 [2] (0:14.21) | 0:58.99 [1] (0:11.47) | 0:47.52 [1] (0:11.98) | 0:35.54 [1] (0:12.11) | 0:23.43 [1] (0:11.66) | 0:11.77 [2] (0:11.77) |
| Average Speed [km/h] | 50.7 | 62.9 | 60.2 | 59.7 | 62.1 | 61.6 |
| Top Speed [km/h] | 64.0 | 65.3 | 60.8 | 61.3 | 62.7 | 62.7 |
| Avg. Dist. to Rail [m] | 6.2 | 1.2 | 0.4 | 1.6 | 1.2 | 1.6 |
| Avg. Stride Freq. [Hz] | 2.4 | 2.4 | 2.4 | 2.3 | 2.4 | 2.5 |
| Avg. Stride Length [m] | 5.9 | 7.2 | 7.1 | 7.2 | 7.2 | 6.8 |





Report Created: Wed 08 May 2024 14:02:13 GMT+10 (Note: Timing is based on positional data)

[] Ranking at each section and finish

-:--- No data available at this section

Fastest Section Time (Section)

Top Speed [km/h] (Section)

Race State

NA No data available



Horse/Jockey Name LORD VALEN/Todd Pannell Finish Rank 3 Fastest Section Time (Section) Top Speed [km/h] (Section) 65.0 (L600)

Finished



Gawler SA - Professional

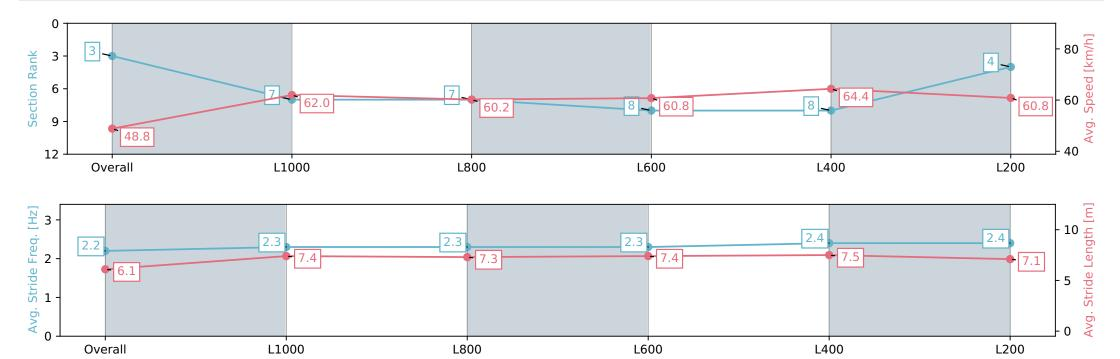
Race 2: Benefitness & Health Centre Maiden Plate - 1200m

08 May 2024 - 12:45PM

Track Rating: Soft 5, Weather: Fine, Rail Position: +7m 800m-400m, +6m Remainder



| Section | Overall | L1000 | L800 | L600 | L400 | L200 |
|------------------------|--------------------------|--------------------------|--------------------------|--------------------------|--------------------------|--------------------------|
| Section Times | 1:13.59 [3] (0:14.77) | 0:58.82 [7] (0:11.62) | 0:47.20 [7] (0:12.02) | 0:35.18 [8] (0:11.97) | 0:23.21 [8] (0:11.28) | 0:11.92 [4] (0:11.92) |
| Average Speed [km/h] | 48.8 | 62.0 | 60.2 | 60.8 | 64.4 | 60.8 |
| Top Speed [km/h] | 62.1 | 63.1 | 61.0 | 63.0 | 65.0 | 64.1 |
| Avg. Dist. to Rail [m] | 0.6 | 0.6 | 0.7 | 2.6 | 4.4 | 4.9 |
| Avg. Stride Freq. [Hz] | 2.2 | 2.3 | 2.3 | 2.3 | 2.4 | 2.4 |
| Avg. Stride Length [m] | 6.1 | 7.4 | 7.3 | 7.4 | 7.5 | 7.1 |



Report Created: Wed 08 May 2024 14:02:16 GMT+10 (Note: Timing is based on positional data)

[] Ranking at each section and finish

-:--.- No data available at this section

NA No data available



Horse/Jockey Name SAINT MICHAEL/Margaret Collett Finish Rank 4

0:11.62 (L400)

63.5 (Overall)

Finished





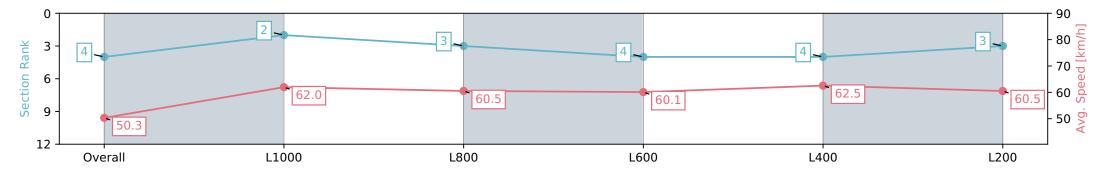
08 May 2024 - 12:45PM

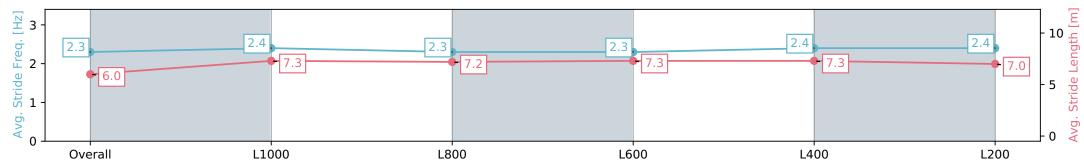


Track Rating: Soft 5, Weather: Fine, Rail Position: +7m 800m-400m, +6m Remainder

Gawler SA - Professional

| Section | Overall | L1000 | L800 | L600 | L400 | L200 |
|------------------------|--------------------------|--------------------------|--------------------------|--------------------------|--------------------------|--------------------------|
| Section Times | 1:13.59 [4] (0:14.31) | 0:59.28 [2] (0:11.65) | 0:47.63 [3] (0:11.96) | 0:35.67 [4] (0:12.05) | 0:23.62 [4] (0:11.62) | 0:12.00 [3] (0:12.00) |
| Average Speed [km/h] | 50.3 | 62.0 | 60.5 | 60.1 | 62.5 | 60.5 |
| Top Speed [km/h] | 63.5 | 62.7 | 62.0 | 61.6 | 63.3 | 62.0 |
| Avg. Dist. to Rail [m] | 3.0 | 1.9 | 0.6 | 1.7 | 3.9 | 6.3 |
| Avg. Stride Freq. [Hz] | 2.3 | 2.4 | 2.3 | 2.3 | 2.4 | 2.4 |
| Avg. Stride Length [m] | 6.0 | 7.3 | 7.2 | 7.3 | 7.3 | 7.0 |





Report Created: Wed 08 May 2024 14:02:19 GMT+10 (Note: Timing is based on positional data)

[] Ranking at each section and finish

-:--- No data available at this section

Fastest Section Time (Section)

Top Speed [km/h] (Section)

Race State

NA No data available



Horse/Jockey Name GREAT CITY/Samuel Payne Finish Rank 5 Fastest Section Time (Section) 0:11.55 (L1000) Top Speed [km/h] (Section) 63.8 (Overall)

Finished



Gawler SA - Professional

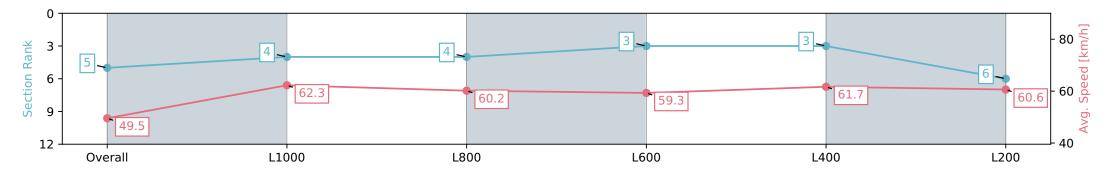
Race 2: Benefitness & Health Centre Maiden Plate - 1200m

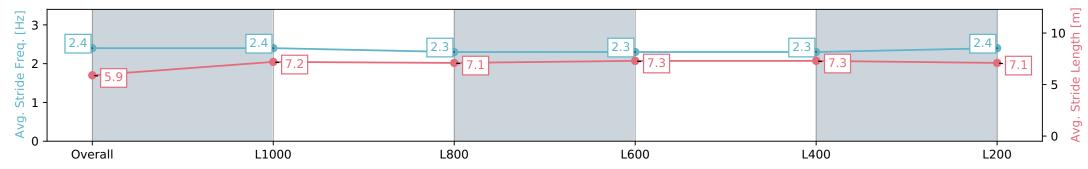
08 May 2024 - 12:45PM





| Section | Overall | L1000 | L800 | L600 | L400 | L200 |
|------------------------|--------------------------|--------------------------|--------------------------|--------------------------|--------------------------|--------------------------|
| Section Times | 1:13.64 [5] (0:14.51) | 0:59.13 [4] (0:11.55) | 0:47.58 [4] (0:11.80) | 0:35.78 [3] (0:12.09) | 0:23.69 [3] (0:11.75) | 0:11.94 [6] (0:11.94) |
| Average Speed [km/h] | 49.5 | 62.3 | 60.2 | 59.3 | 61.7 | 60.6 |
| Top Speed [km/h] | 62.6 | 63.8 | 61.7 | 60.6 | 62.9 | 62.9 |
| Avg. Dist. to Rail [m] | 1.1 | 0.6 | 2.2 | 0.6 | 1.0 | 2.9 |
| Avg. Stride Freq. [Hz] | 2.4 | 2.4 | 2.3 | 2.3 | 2.3 | 2.4 |
| Avg. Stride Length [m] | 5.9 | 7.2 | 7.1 | 7.3 | 7.3 | 7.1 |





Report Created: Wed 08 May 2024 14:02:22 GMT+10 (Note: Timing is based on positional data)

[] Ranking at each section and finish

-:--.- No data available at this section

NA No data available



Horse/Jockey Name OCHEROUS/Lachlan Neindorf Finish Rank 6 Fastest Section Time (Section) Top Speed [km/h] (Section) 63.0 (Overall)

Finished



Gawler SA - Professional

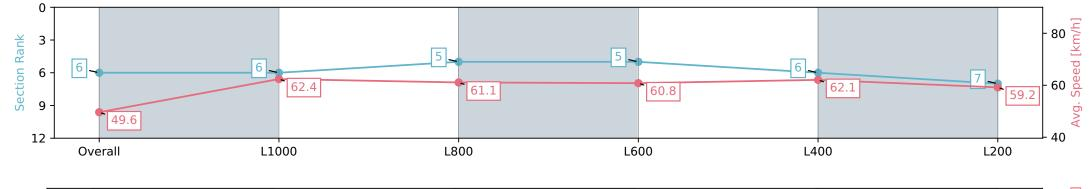
Race 2: Benefitness & Health Centre Maiden Plate - 1200m

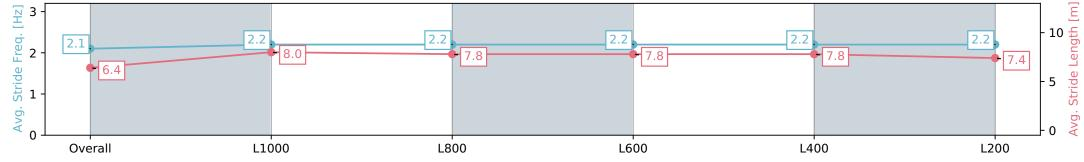
08 May 2024 - 12:45PM

Track Rating: Soft 5, Weather: Fine, Rail Position: +7m 800m-400m, +6m Remainder



| Section | Overall | L1000 | L800 | L600 | L400 | L200 |
|------------------------|--------------------------|--------------------------|--------------------------|--------------------------|--------------------------|--------------------------|
| Section Times | 1:14.12 [6] (0:14.54) | 0:59.58 [6] (0:11.64) | 0:47.94 [5] (0:11.98) | 0:35.96 [5] (0:12.01) | 0:23.95 [6] (0:11.69) | 0:12.26 [7] (0:12.26) |
| Average Speed [km/h] | 49.6 | 62.4 | 61.1 | 60.8 | 62.1 | 59.2 |
| Top Speed [km/h] | 62.4 | 63.0 | 62.1 | 62.7 | 62.9 | 61.2 |
| Avg. Dist. to Rail [m] | 4.2 | 2.7 | 2.4 | 3.5 | 5.6 | 7.4 |
| Avg. Stride Freq. [Hz] | 2.1 | 2.2 | 2.2 | 2.2 | 2.2 | 2.2 |
| Avg. Stride Length [m] | 6.4 | 8.0 | 7.8 | 7.8 | 7.8 | 7.4 |





Report Created: Wed 08 May 2024 14:02:25 GMT+10 (Note: Timing is based on positional data)

[] Ranking at each section and finish

-:--- No data available at this section

NA No data available



Horse/Jockey Name **MARGIN OF ERROR/Anna Jordsjo Finish Rank**

7

0:11.45 (L1000)

64.5 (Overall)





Gawler SA - Professional

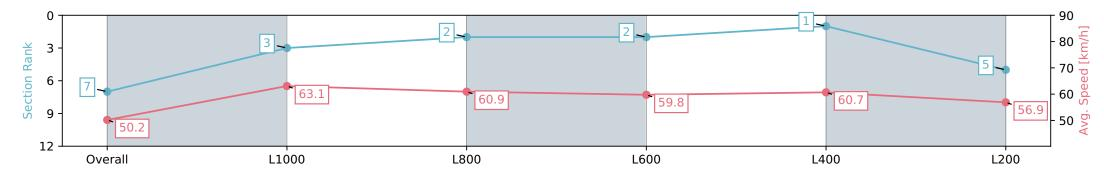
Race 2: Benefitness & Health Centre Maiden Plate - 1200m

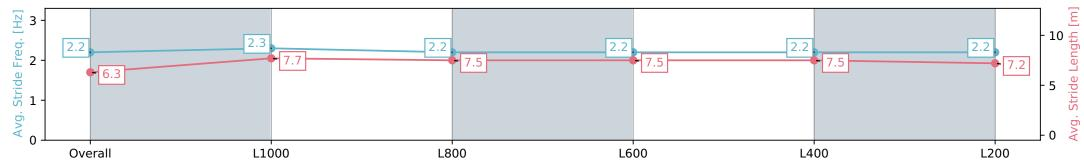
08 May 2024 - 12:45PM





| Section | Overall | L1000 | L800 | L600 | L400 | L200 |
|------------------------|--------------------------|--------------------------|--------------------------|--------------------------|--------------------------|--------------------------|
| Section Times | 1:14.38 [7] (0:14.36) | 1:00.02 [3] (0:11.45) | 0:48.57 [2] (0:11.86) | 0:36.71 [2] (0:12.10) | 0:24.61 [1] (0:11.91) | 0:12.70 [5] (0:12.70) |
| Average Speed [km/h] | 50.2 | 63.1 | 60.9 | 59.8 | 60.7 | 56.9 |
| Top Speed [km/h] | 62.8 | 64.5 | 62.9 | 60.8 | 61.1 | 60.1 |
| Avg. Dist. to Rail [m] | 3.1 | 2.1 | 0.5 | 1.0 | 1.9 | 3.0 |
| Avg. Stride Freq. [Hz] | 2.2 | 2.3 | 2.2 | 2.2 | 2.2 | 2.2 |
| Avg. Stride Length [m] | 6.3 | 7.7 | 7.5 | 7.5 | 7.5 | 7.2 |





Report Created: Wed 08 May 2024 14:02:28 GMT+10 (Note: Timing is based on positional data)

Ranking at each section and finish

No data available at this section

Fastest Section Time (Section)

Top Speed [km/h] (Section)

Race State

No data available NA



Horse/Jockey Name **ABSOLUTELY STOKED/Ben Price Finish Rank** 8 **Fastest Section Time (Section)** 0:11.63 (L1000) Top Speed [km/h] (Section)

63.2 (L600)

Finished



Gawler SA - Professional

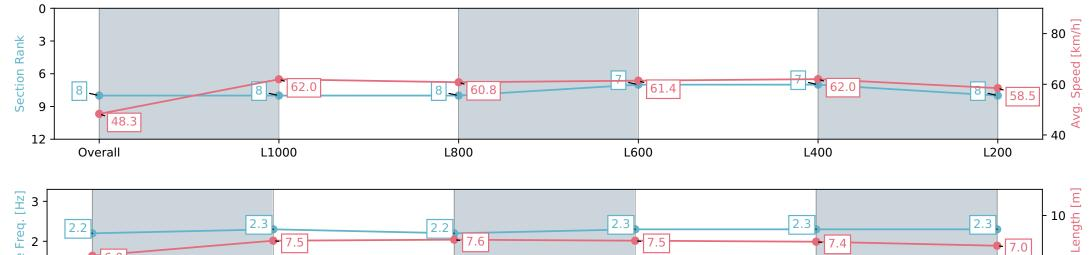
Race 2: Benefitness & Health Centre Maiden Plate - 1200m

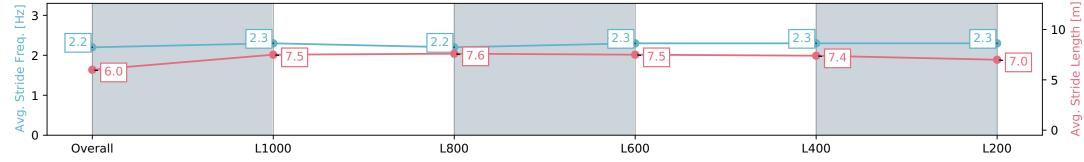
08 May 2024 - 12:45PM





| Section | Overall | L1000 | L800 | L600 | L400 | L200 |
|------------------------|--------------------------|--------------------------|--------------------------|--------------------------|--------------------------|--------------------------|
| Section Times | 1:14.39 [8] (0:14.92) | 0:59.47 [8] (0:11.63) | 0:47.84 [8] (0:11.81) | 0:36.03 [7] (0:11.86) | 0:24.17 [7] (0:11.74) | 0:12.43 [8] (0:12.43) |
| Average Speed [km/h] | 48.3 | 62.0 | 60.8 | 61.4 | 62.0 | 58.5 |
| Top Speed [km/h] | 62.4 | 62.6 | 61.9 | 63.0 | 63.2 | 60.4 |
| Avg. Dist. to Rail [m] | 4.3 | 1.0 | 0.7 | 2.5 | 7.7 | 11.9 |
| Avg. Stride Freq. [Hz] | 2.2 | 2.3 | 2.2 | 2.3 | 2.3 | 2.3 |
| Avg. Stride Length [m] | 6.0 | 7.5 | 7.6 | 7.5 | 7.4 | 7.0 |





Report Created: Wed 08 May 2024 14:02:31 GMT+10 (Note: Timing is based on positional data)

Ranking at each section and finish

No data available at this section

No data available NA

Race State



Page 9/10

Horse/Jockey Name SKY CANDY/Rochelle Milnes Finish Rank 9 Fastest Section Time (Section) 0:11.74 (L1000) Top Speed [km/h] (Section) 63.1 (Overall)

Finished



Gawler SA - Professional

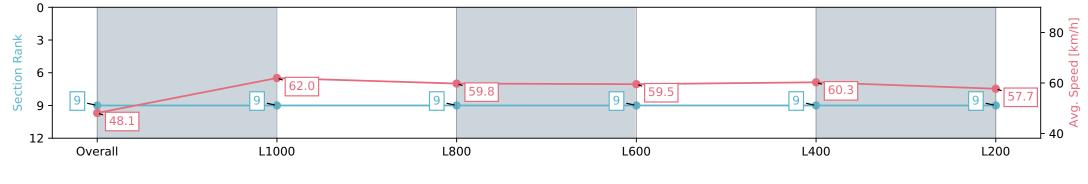
Race 2: Benefitness & Health Centre Maiden Plate - 1200m

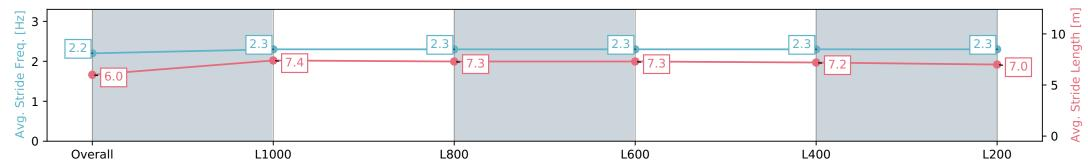
08 May 2024 - 12:45PM

Track Rating: Soft 5, Weather: Fine, Rail Position: +7m 800m-400m, +6m Remainder



| Section | Overall | L1000 | L800 | L600 | L400 | L200 |
|------------------------|--------------------------|--------------------------|--------------------------|--------------------------|--------------------------|--------------------------|
| Section Times | 1:15.32 [9] (0:14.93) | 1:00.39 [9] (0:11.74) | 0:48.65 [9] (0:12.01) | 0:36.64 [9] (0:12.05) | 0:24.59 [9] (0:12.03) | 0:12.56 [9] (0:12.56) |
| Average Speed [km/h] | 48.1 | 62.0 | 59.8 | 59.5 | 60.3 | 57.7 |
| Top Speed [km/h] | 62.2 | 63.1 | 60.4 | 60.3 | 61.3 | 59.5 |
| Avg. Dist. to Rail [m] | 6.5 | 3.3 | 1.4 | 1.1 | 2.7 | 4.8 |
| Avg. Stride Freq. [Hz] | 2.2 | 2.3 | 2.3 | 2.3 | 2.3 | 2.3 |
| Avg. Stride Length [m] | 6.0 | 7.4 | 7.3 | 7.3 | 7.2 | 7.0 |





Report Created: Wed 08 May 2024 14:02:33 GMT+10 (Note: Timing is based on positional data)

[] Ranking at each section and finish

-:--.- No data available at this section

NA No data available

