



25 April 2024 - 4:47PM

#### Track Rating: Soft 5, Weather: Overcast, Rail Position: +4m Entire, Sectional 608m

Section Field Time	es						Overall 1:33.93 (0:09.43)	L1400 1:24.50 (0:11.21)	L1200 1:13.28 (0:11.28)	L1000 1:02.01 (0:11.77)	L800 0:50.24 (0:12.28)	L600 0:37.96 (0:12.48)	
Position	#	Horse/Jockey	Barrier	Top Speed [km/h]	Fastest Section	First 400m							Distance Travelled From Winner [m]
1	1	КОМАСНІ	3	65.1	0:11.39	0:26.07	1:33.93	1:24.25 [6]	1:12.86 [5]	1:01.45 [4]	0:49.69 [4]	0:37.63 [5]	
		Kayla Crowther		1400-1200	1600-1400		(0:09.68)	(0:11.39)	(0:11.41)	(0:11.76)	(0:12.06)	(0:12.36)	
2	8	RUBINI	10	63.7	0:11.45	0:26.83	1:34.31	1:24.22 [12]	1:12.58 [11]	1:01.13 [11]	0:49.42 [11]	0:37.52 [10]	-7
		Ben Price		1200-1000	1400-1200		(0:10.09)	(0:11.64)	(0:11.45)	(0:11.71)	(0:11.90)	(0:12.13)	
3	3	IMPOSING SUSPECT	2	64.4	0:11.38	0:26.13	1:34.32	1:24.67 [4]	1:13.29 [4]	1:01.83 [5]	0:50.00 [5]	0:38.08 [3]	-9
		Felicity Atkinson		1400-1200	1600-1400		(0:09.65)	(0:11.38)	(0:11.46)	(0:11.83)	(0:11.92)	(0:12.44)	
4	5	SANTELMO FUEGO	1	64.5	0:11.28	0:25.96	1:34.39	1:24.74 [3]	1:13.45 [3]	1:02.06 [3]	0:50.26 [3]	0:38.13 [4]	-7
		Todd Pannell	1	1400-1200	1600-1400	1	(0:09.65)	(0:11.28)	(0:11.39)	(0:11.80)	(0:12.13)	(0:12.44)	
5	9	BOLTED IN	4	64.5	0:11.33	0:26.36	1:34.43	1:24.53 [9]	1:13.20 [7]	1:01.65 [8]	0:49.87 [7]	0:37.79 [7]	-4
		Jessica Eaton		1400-1200	1600-1400		(0:09.90)	(0:11.33)	(0:11.55)	(0:11.78)	(0:12.08)	(0:12.25)	
6	12	FIELD THE MOMENT	15	63.8	0:11.66	0:26.53	1:34.43	1:24.77 [5]	1:13.11 [8]	1:01.44 [9]	0:49.69 [10]	0:37.66 [8]	+6
		Lachlan Neindorf		1400-1200	1600-1400		(0:09.66)	(0:11.66)	(0:11.67)	(0:11.75)	(0:12.03)	(0:12.22)	
7	11	FLAMBARD	6	65.5	0:11.20	0:26.20	1:34.50	1:24.54 [11]	1:13.34 [6]	1:01.92 [6]	0:50.11 [6]	0:37.96 [6]	-3
		Jason Holder		1400-1200	1600-1400		(0:09.96)	(0:11.20)	(0:11.42)	(0:11.81)	(0:12.15)	(0:12.37)	
8	2	FLYWAY	12	65.4	0:11.24	0:25.93	1:34.91	1:25.26 [2]	1:14.02 [2]	1:02.62 [2]	0:50.86 [2]	0:38.85 [2]	-3
		Jake Toeroek		1400-1200	1600-1400		(0:09.65)	(0:11.24)	(0:11.40)	(0:11.76)	(0:12.01)	(0:12.39)	
9	4	SAN LUCIDO	5	64.7	0:11.43	0:26.40	1:34.95	1:25.22 [7]	1:13.62 [9]	1:02.19 [7]	0:50.37 [8]	0:38.18 [9]	+4
		Dom Tourneur		1400-1200	1400-1200		(0:09.73)	(0:11.60)	(0:11.43)	(0:11.82)	(0:12.19)	(0:12.54)	
10	6	BACK ME UP BENNY	16	65.0	0:11.42	0:26.88	1:34.98	1:25.12 [8]	1:13.24 [12]	1:01.82 [10]	0:50.25 [9]	0:38.18 [11]	+1
		Stacey Metcalfe		1000-800	1400-1200		(0:09.86)	(0:11.88)	(0:11.42)	(0:11.56)	(0:12.07)	(0:12.39)	

Scratched: I'm Kenny (#7), Stella Notation (#14), Tobiwashi (#15), Monseagle (#16)

Report Created: Thu 25 April 2024 17:33:20 GMT+10 (Note: Timing is based on positional data)

#

[] Position in running at each section and finish

-:--- No data available at this section

NA No data available

Background shading for fastest section

DNF Did not finish

**DNT** Did not track

Saddle cloth number

Page 1/16





25 April 2024 - 4:47PM

#### Track Rating: Soft 5, Weather: Overcast, Rail Position: +4m Entire, Sectional 608m

Section Field Tim	es						Overall 1:33.93 (0:09.43)	L1400 1:24.50 (0:11.21)	L1200 1:13.28 (0:11.28)	L1000 1:02.01 (0:11.77)	L800 0:50.24 (0:12.28)	L600 0:37.96 (0:12.48)	
Position	#	Horse/Jockey	Barrier	Top Speed [km/h]	Fastest Section	First 400m							Distance Travelled From Winner [m]
11	13	LI'L HANK	8	64.0	0:11.57	0:26.69	1:35.15	1:25.23 [10]	1:13.65 [10]	1:01.93 [12]	0:50.19 [12]	0:38.14 [12]	+6
		Sairyn Fawke		1400-1200	1600-1400		(0:09.92)	(0:11.57)	(0:11.72)	(0:11.74)	(0:12.05)	(0:12.22)	
12	10	SALUTE THE STARS	7	65.7	0:11.20	0:25.61	1:35.31	1:25.88 [1]	1:14.68 [1]	1:03.39 [1]	0:51.62 [1]	0:39.35 [1]	-3
		Anna Jordsjo		1400-1200	1600-1400		(0:09.43)	(0:11.20)	(0:11.28)	(0:11.77)	(0:12.27)	(0:12.54)	

Scratched: I'm Kenny (#7), Stella Notation (#14), Tobiwashi (#15), Monseagle (#16)

Report Created: Thu 25 April 2024 17:33:20 GMT+10 (Note: Timing is based on positional data)

[] Position in running at each section and finish

-:--- No data available at this section

NA No data available

Background shading for fastest section

# Saddle cloth number

**DNF** Did not finish

DNT Did not track







25 April 2024 - 4:47PM

#### Track Rating: Soft 5, Weather: Overcast, Rail Position: +4m Entire, Sectional 608m

Section Field Time	es						L400 0:25.48 (0:12.42)	L200 0:13.06 (0:13.06)					
Position	#	Horse/Jockey	Barrier	Top Speed [km/h]	Fastest Section	First 400m			Margin				Distance Travelled From Winner [m]
1	1	КОМАСНІ	3	65.1	0:11.39	0:26.07	0:25.27 [3]	0:13.06 [1]	1:33.93				
		Kayla Crowther		1400-1200	1600-1400		(0:12.21)	(0:13.06)					
2	8	RUBINI	10	63.7	0:11.45	0:26.83	0:25.39 [8]	0:13.08 [5]	0.38L				-7
		Ben Price		1200-1000	1400-1200		(0:12.31)	(0:13.08)			1		
3	3	IMPOSING SUSPECT	2	64.4	0:11.38	0:26.13	0:25.64 [4]	0:13.30 [3]	0.01L				-9
		Felicity Atkinson		1400-1200	1600-1400		(0:12.34)	(0:13.30)					
4	5	SANTELMO FUEGO	1	64.5	0:11.28	0:25.96	0:25.69 [5]	0:13.25 [4]	0.07L				-7
		Todd Pannell		1400-1200	1600-1400		(0:12.44)	(0:13.25)				1	
5	9	BOLTED IN	4	64.5	0:11.33	0:26.36	0:25.54 [6]	0:13.09 [7]	0.04L				-4
		Jessica Eaton		1400-1200	1600-1400		(0:12.45)	(0:13.09)					
6	12	FIELD THE MOMENT	15	63.8	0:11.66	0:26.53	0:25.44 [9]	0:12.95 [9]	0.0L				+6
		Lachlan Neindorf		1400-1200	1600-1400		(0:12.49)	(0:12.95)					
7	11	FLAMBARD	6	65.5	0:11.20	0:26.20	0:25.59 [7]	0:13.22 [6]	0.07L				-3
		Jason Holder		1400-1200	1600-1400		(0:12.37)	(0:13.22)					
8	2	FLYWAY	12	65.4	0:11.24	0:25.93	0:26.46 [1]	0:13.91 [2]	0.41L				-3
		Jake Toeroek		1400-1200	1600-1400		(0:12.55)	(0:13.91)				1	-
9	4	SAN LUCIDO	5	64.7	0:11.43	0:26.40	0:25.64 [12]	0:13.20 [12]	0.04L				+4
		Dom Tourneur		1400-1200	1400-1200		(0:12.44)	(0:13.20)					
10	6	BACK ME UP BENNY	16	65.0	0:11.42	0:26.88	0:25.79 [10]	0:13.27 [11]	0.03L				+1
		Stacey Metcalfe		1000-800	1400-1200		(0:12.52)	(0:13.27)					

Scratched: I'm Kenny (#7), Stella Notation (#14), Tobiwashi (#15), Monseagle (#16)

Report Created: Thu 25 April 2024 17:33:20 GMT+10 (Note: Timing is based on positional data)

[] Position in running at each section and finish

-:--- No data available at this section

No data available

NA

**DNF** Did not finish

Saddle cloth number

#

DNT Did not track

Background shading for fastest section







25 April 2024 - 4:47PM

#### Track Rating: Soft 5, Weather: Overcast, Rail Position: +4m Entire, Sectional 608m

Section Field Tim	es						L400 0:25.48 (0:12.42)	L200 0:13.06 (0:13.06)				
Position	#	Horse/Jockey	Barrier	Top Speed [km/h]	Fastest Section	First 400m			Margin			Distance Travelled From Winner [m]
11	13	LI'L HANK	8	64.0	0:11.57	0:26.69	0:25.92 [11]	0:13.49 [10]	0.17L			+6
		Sairyn Fawke		1400-1200	1600-1400		(0:12.43)	(0:13.49)				
12	10	SALUTE THE STARS	7	65.7	0:11.20	0:25.61	0:26.81 [2]	0:13.89 [8]	0.16L			-3
		Anna Jordsjo		1400-1200	1600-1400		(0:12.92)	(0:13.89)				

Scratched: I'm Kenny (#7), Stella Notation (#14), Tobiwashi (#15), Monseagle (#16)

Report Created: Thu 25 April 2024 17:33:20 GMT+10 (Note: Timing is based on positional data)

[] Position in running at each section and finish

-:--- No data available at this section

NA No data available

Background shading for fastest section

# Saddle cloth number

DNF Did not finish

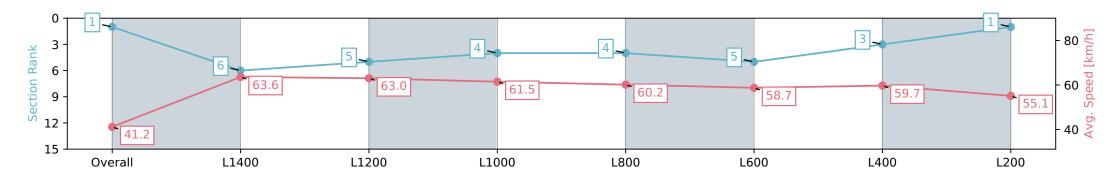
DNT Did not track

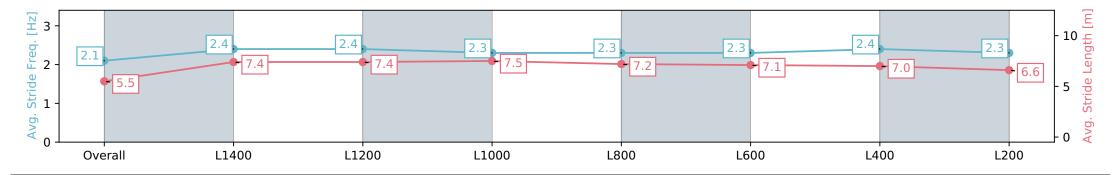


Page 4/16

**RIPLESDATA** 

Horse/Jockey Name		KOMACHI/Kayla Crov	vther			Gawler SA - Profes	sional		
Finish Rank		1				ern Front 1916 Rating 0			
Fastest Section Time (Section	ı)	0:11.39 (Overall)			A	delaide in Autumn Serie			
Top Speed [km/h] (Section)		65.1 (L1400)		RACINGSA		25 April 2024 - 4:47		GAWLER BAROSSA JOCKEY CLUB	
Race State		Finished			Track Rating: Soft 5, Weather: Overcast, Rail Position: +4m Entire, Sectional 608m				
Section	Overall	L1400	L1200	L1000	L800	L600	L400	L200	
Section Times	1:33.93 [1] (0:09.68)	1:24.25 [6] (0:11.39)	1:12.86 [5] (0:11.41)	1:01.45 [4] (0:11.76)	0:49.69 [4] (0:12.06)	0:37.63 [5] (0:12.36)	0:25.27 [3] (0:12.21)	0:13.06 [1] (0:13.06)	
Average Speed [km/h]	41.2	63.6	63.0	61.5	60.2	58.7	59.7	55.1	
Top Speed [km/h]	61.6	65.1	65.1	62.1	61.2	59.7	60.0	58.3	
Avg. Dist. to Rail [m]	2.5	2.1	1.6	1.9	1.3	1.9	5.7	8.2	
Avg. Stride Freq. [Hz]	2.1	2.4	2.4	2.3	2.3	2.3	2.4	2.3	
Avg. Stride Length [m]	5.5	7.4	7.4	7.5	7.2	7.1	7.0	6.6	





Report Created: Thu 25 April 2024 17:33:24 GMT+10 (Note: Timing is based on positional data)

- [] Ranking at each section and finish
- -:--- No data available at this section
- NA No data available



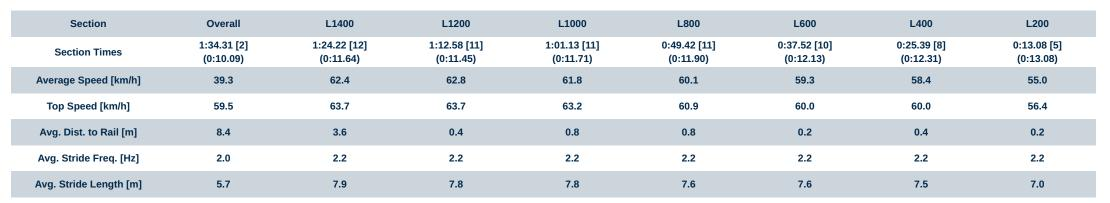
Page 5/16

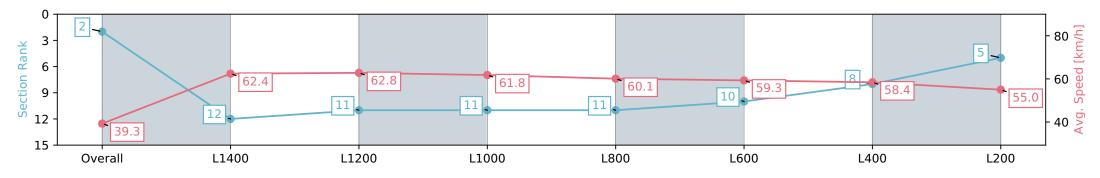
Horse/Jockey Name	RUBINI/Ben Price	
Finish Rank	2	F
Fastest Section Time (Section)	0:11.45 (L1400)	The second se
Top Speed [km/h] (Section)	63.7 (L1200)	RACINGSA
Race State	Finished	

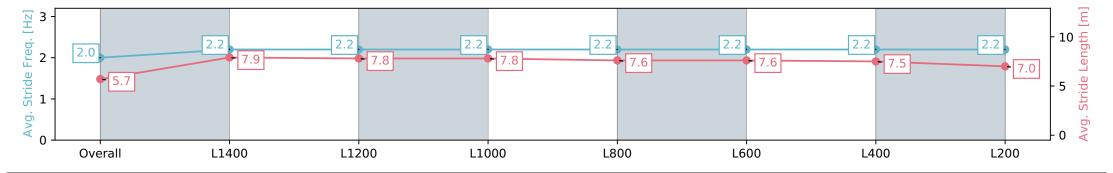
Race 8: Western Front 1916 Rating 0 - 62 Handicap (Heat of Adelaide in Autumn Series) - 1511m

25 April 2024 - 4:47PM

Track Rating: Soft 5, Weather: Overcast, Rail Position: +4m Entire, Sectional 608m







Report Created: Thu 25 April 2024 17:33:27 GMT+10 (Note: Timing is based on positional data)

- [] Ranking at each section and finish
- -:--- No data available at this section
- NA No data available



Page 6/16

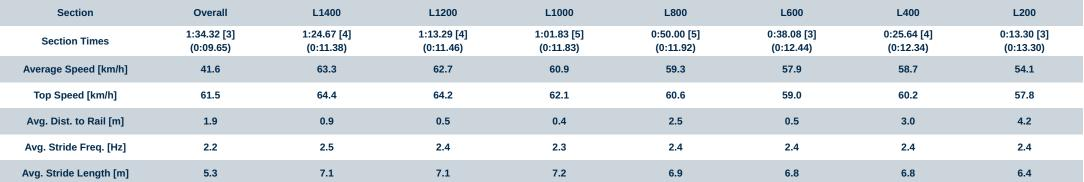


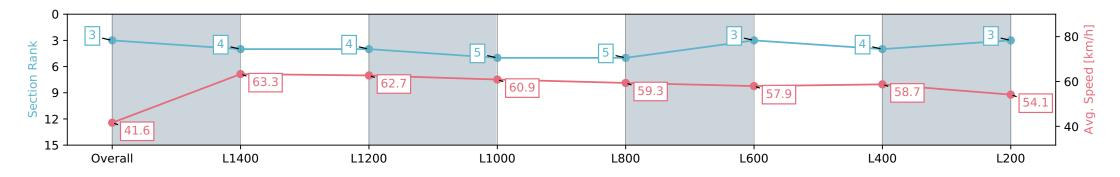
Horse/Jockey Name		IMPOSING SUSPECT	/Felicity Atkinson			Gaw
Finish Rank		3			Race 8: We	
Fastest Section Time (Sectio	on)	0:11.38 (Overall)				Adelaide
Top Speed [km/h] (Section)		64.4 (L1400)		RACINGSA		2
Race State		Finished			Track Rating	j: Soft 5, W
Section	Overall	L1400	L1200	L1000	L800	
Section Times	1:34.32 [3]	1:24.67 [4]	1:13.29 [4]	1:01.83 [5]	0:50.00 [5]	(

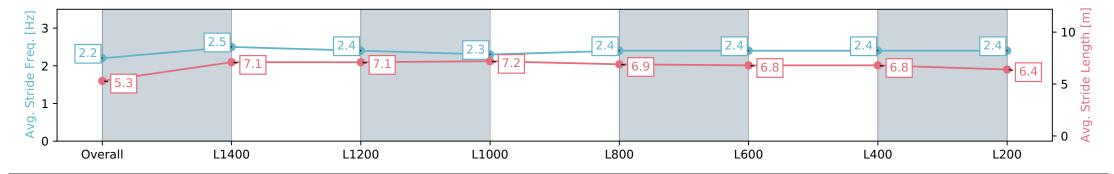
Race 8: Western Front 1916 Rating 0 - 62 Handicap (Heat of Adelaide in Autumn Series) - 1511m

25 April 2024 - 4:47PM

Frack Rating: Soft 5, Weather: Overcast, Rail Position: +4m Entire, Sectional 608m







Report Created: Thu 25 April 2024 17:33:31 GMT+10 (Note: Timing is based on positional data)

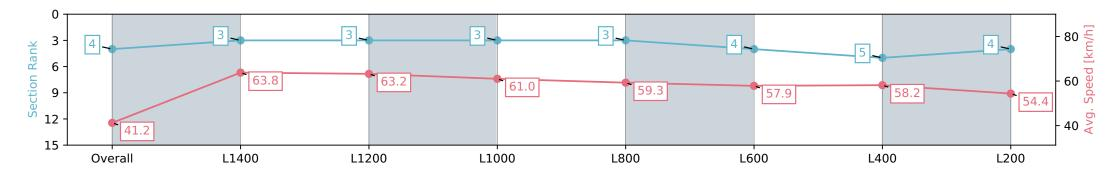
- [] Ranking at each section and finish
- -:--- No data available at this section
- NA No data available

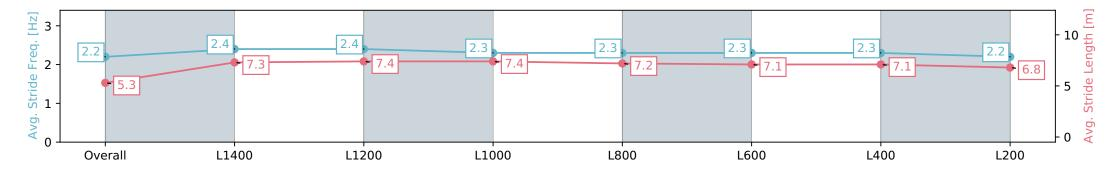


Page 7/16



Horse/Jockey Name		SANTELMO FUEGO/T	odd Pannell		Gawler SA - Professional				
Finish Rank		4				tern Front 1916 Rating 0			
Fastest Section Time (Section	ı)	0:11.28 (Overall)		The second s	F	Adelaide in Autumn Serie	•	GAWLER	
Top Speed [km/h] (Section)		64.5 (L1400)		RACINGSA		25 April 2024 - 4:47		BAROSSA	
Race State		Finished			Track Rating:				
Section	Overall	L1400	L1200	L1000	L800	L600	L400	L200	
Section Times	1:34.39 [4] (0:09.65)	1:24.74 [3] (0:11.28)	1:13.45 [3] (0:11.39)	1:02.06 [3] (0:11.80)	0:50.26 [3] (0:12.13)	0:38.13 [4] (0:12.44)	0:25.69 [5] (0:12.44)	0:13.25 [4] (0:13.25)	
Average Speed [km/h]	41.2	63.8	63.2	61.0	59.3	57.9	58.2	54.4	
Top Speed [km/h]	62.1	64.5	64.5	62.0	59.8	59.3	59.1	56.2	
Avg. Dist. to Rail [m]	1.6	0.3	0.6	0.3	0.4	0.5	2.8	3.5	
Avg. Stride Freq. [Hz]	2.2	2.4	2.4	2.3	2.3	2.3	2.3	2.2	
Avg. Stride Length [m]	5.3	7.3	7.4	7.4	7.2	7.1	7.1	6.8	





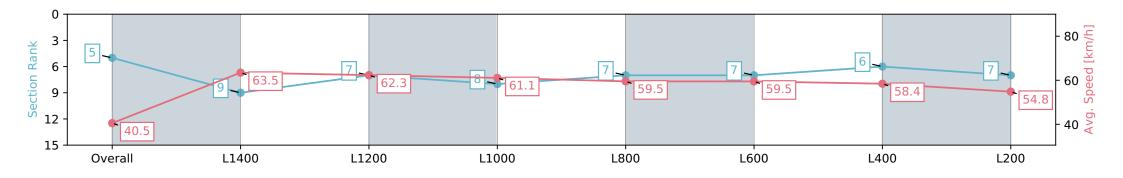
Report Created: Thu 25 April 2024 17:33:34 GMT+10 (Note: Timing is based on positional data)

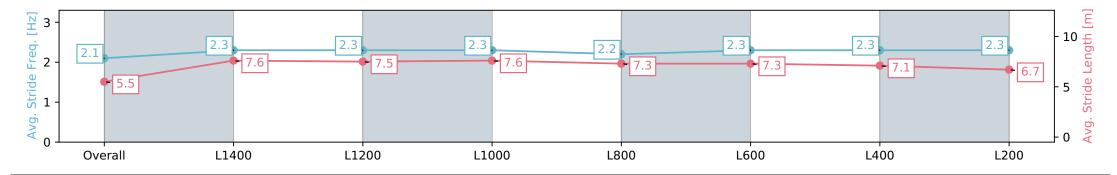
- [] Ranking at each section and finish
- -:--- No data available at this section
- NA No data available



Page 8/16

						/				
Horse/Jockey Name	Horse/Jockey Name BOLTED IN/Jessica Eaton				Gawler SA - Professional					
Finish Rank		5					- 62 Handicap (Heat of			
Fastest Section Time (Section)		0:11.33 (Overall)		The second se	A	delaide in Autumn Seri				
Top Speed [km/h] (Section)		64.5 (L1400)		RACINGSA		25 April 2024 - 4:47		GAWLER BAROSSA JOCKEY CLUB		
Race State		Finished			Track Rating:	Soft 5, Weather: Overcast, Sectional 608m				
Section	Overall	L1400	L1200	L1000	L800	L600	L400	L200		
Section Times	1:34.43 [5] (0:09.90)	1:24.53 [9] (0:11.33)	1:13.20 [7] (0:11.55)	1:01.65 [8] (0:11.78)	0:49.87 [7] (0:12.08)	0:37.79 [7] (0:12.25)	0:25.54 [6] (0:12.45)	0:13.09 [7] (0:13.09)		
Average Speed [km/h]	40.5	63.5	62.3	61.1	59.5	59.5	58.4	54.8		
Top Speed [km/h]	59.8	64.5	64.1	62.3	60.1	61.1	59.2	56.9		
Avg. Dist. to Rail [m]	3.5	1.0	0.2	0.4	0.9	2.3	6.3	8.4		
Avg. Stride Freq. [Hz]	2.1	2.3	2.3	2.3	2.2	2.3	2.3	2.3		
Avg. Stride Length [m]	5.5	7.6	7.5	7.6	7.3	7.3	7.1	6.7		





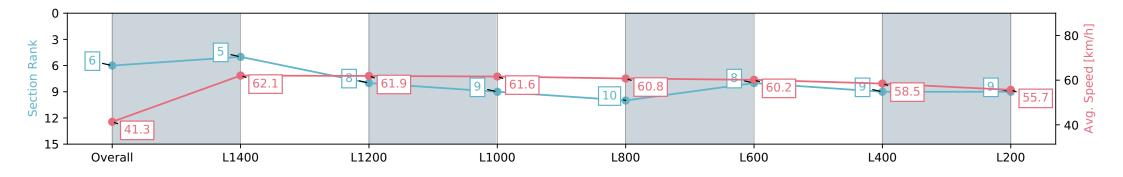
Report Created: Thu 25 April 2024 17:33:38 GMT+10 (Note: Timing is based on positional data)

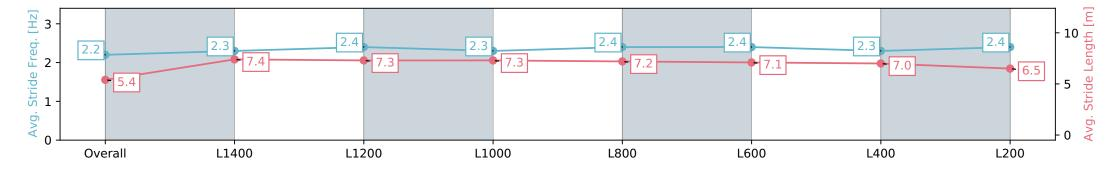
- Ranking at each section and finish []
- No data available at this section -:--.--
- No data available NA



Page 9/16

Horse/Jockey Name		FIELD THE MOMENT	/Lachlan Neindorf			Gawler SA - Profes	sional	
Finish Rank		6					- 62 Handicap (Heat of	
Fastest Section Time (Section	ı)	0:11.66 (Overall)		The second se	A	delaide in Autumn Seri	•	G
Top Speed [km/h] (Section)		63.8 (L1400)		RACINGSA		25 April 2024 - 4:47		GAWLER BAROSSA JOCKEY CLUB
Race State		Finished			Track Rating: \$	Soft 5, Weather: Overcast, Sectional 608m		
Section	Overall	L1400	L1200	L1000	L800	L600	L400	L200
Section Times	1:34.43 [6] (0:09.66)	1:24.77 [5] (0:11.66)	1:13.11 [8] (0:11.67)	1:01.44 [9] (0:11.75)	0:49.69 [10] (0:12.03)	0:37.66 [8] (0:12.22)	0:25.44 [9] (0:12.49)	0:12.95 [9] (0:12.95)
Average Speed [km/h]	41.3	62.1	61.9	61.6	60.8	60.2	58.5	55.7
Top Speed [km/h]	60.7	63.8	63.1	63.1	62.1	62.0	60.0	57.1
Avg. Dist. to Rail [m]	9.0	4.1	2.1	2.4	2.8	4.1	8.2	10.4
Avg. Stride Freq. [Hz]	2.2	2.3	2.4	2.3	2.4	2.4	2.3	2.4
Avg. Stride Length [m]	5.4	7.4	7.3	7.3	7.2	7.1	7.0	6.5





Report Created: Thu 25 April 2024 17:33:42 GMT+10 (Note: Timing is based on positional data)

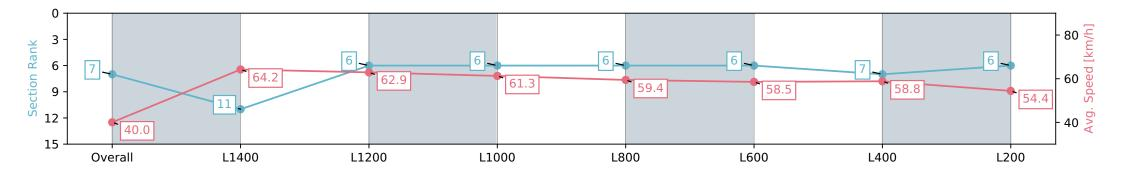
- Ranking at each section and finish []
- No data available at this section -0----
- NA No data available

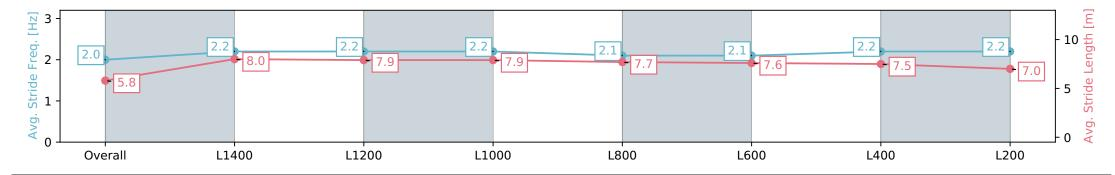




Page 10/16

					Cowler SA Drefeesional					
Horse/Jockey Name		FLAMBARD/Jason Ho	older		Gawler SA - Professional					
-inish Rank		7					- 62 Handicap (Heat of			
Fastest Section Time (Section	n)	0:11.20 (Overall)		The	, A	delaide in Autumn Serie				
Гор Speed [km/h] (Section)		65.5 (L1400)		RACINGSA		25 April 2024 - 4:47	PM	GAWLER BAROSSA JOCKEY CLUB		
Race State		Finished			Track Rating:	Soft 5, Weather: Overcast, Sectional 608m				
Section	Overall	L1400	L1200	L1000	L800	L600	L400	L200		
Section Times	1:34.50 [7] (0:09.96)	1:24.54 [11] (0:11.20)	1:13.34 [6] (0:11.42)	1:01.92 [6] (0:11.81)	0:50.11 [6] (0:12.15)	0:37.96 [6] (0:12.37)	0:25.59 [7] (0:12.37)	0:13.22 [6] (0:13.22)		
Average Speed [km/h]	40.0	64.2	62.9	61.3	59.4	58.5	58.8	54.4		
Top Speed [km/h]	62.2	65.5	64.2	62.3	60.6	60.5	59.5	57.0		
Avg. Dist. to Rail [m]	3.6	0.4	0.2	0.8	0.6	1.8	5.4	7.4		
Avg. Stride Freq. [Hz]	2.0	2.2	2.2	2.2	2.1	2.1	2.2	2.2		
Avg. Stride Length [m]	5.8	8.0	7.9	7.9	7.7	7.6	7.5	7.0		





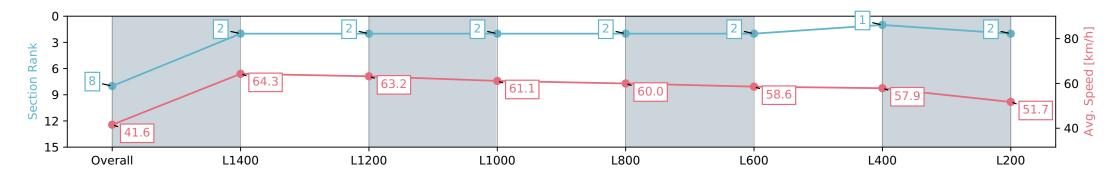
Report Created: Thu 25 April 2024 17:33:45 GMT+10 (Note: Timing is based on positional data)

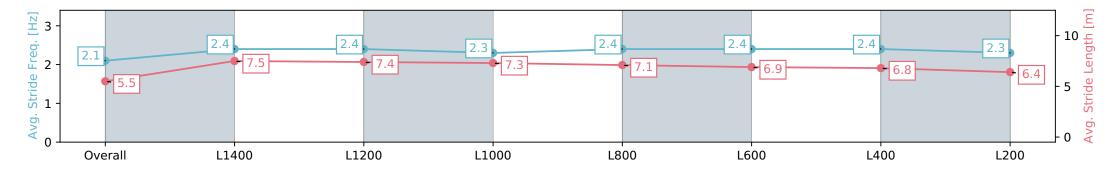
- [] Ranking at each section and finish
- -:--- No data available at this section
- NA No data available



Page 11/16

Horse/Jockey Name		FLYWAY/Jake Toeroe	k			Gawler SA - Profes	sional	
Finish Rank		8				ern Front 1916 Rating 0		
Fastest Section Time (Section	n)	0:11.24 (Overall)		The second second	P P	delaide in Autumn Serie		CAWLER
Top Speed [km/h] (Section)		65.4 (L1400)		RACINGSA		25 April 2024 - 4:47		GAWLER BAROSSA JOCKEY CLUB
Race State		Finished			Track Rating:	Soft 5, Weather: Overcast, I Sectional 608m		
Section	Overall	L1400	L1200	L1000	L800	L600	L400	L200
Section Times	1:34.91 [8] (0:09.65)	1:25.26 [2] (0:11.24)	1:14.02 [2] (0:11.40)	1:02.62 [2] (0:11.76)	0:50.86 [2] (0:12.01)	0:38.85 [2] (0:12.39)	0:26.46 [1] (0:12.55)	0:13.91 [2] (0:13.91)
Average Speed [km/h]	41.6	64.3	63.2	61.1	60.0	58.6	57.9	51.7
Top Speed [km/h]	62.5	65.4	64.9	62.0	60.5	60.0	59.4	55.7
Avg. Dist. to Rail [m]	6.7	2.7	0.3	0.4	0.6	1.7	5.1	6.8
Avg. Stride Freq. [Hz]	2.1	2.4	2.4	2.3	2.4	2.4	2.4	2.3
Avg. Stride Length [m]	5.5	7.5	7.4	7.3	7.1	6.9	6.8	6.4





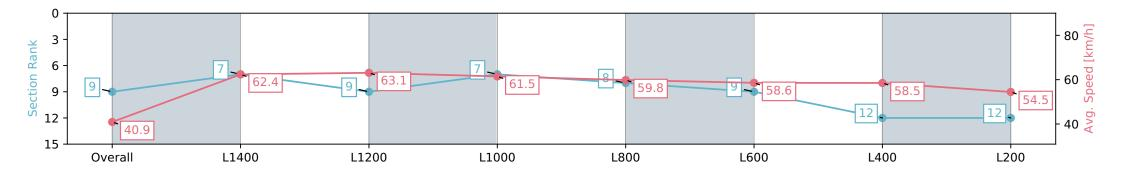
Report Created: Thu 25 April 2024 17:33:49 GMT+10 (Note: Timing is based on positional data)

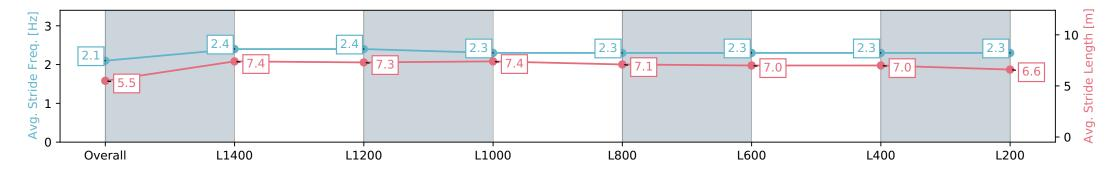
- [] Ranking at each section and finish
- -:--- No data available at this section
- NA No data available



Page 12/16

н	orse/Jockey Name		SAN LUCIDO/Dom To	urneur			Gawler SA - Profes	ssional	
Fi	nish Rank		9				ern Front 1916 Rating 0 delaide in Autumn Seri	- 62 Handicap (Heat of	
Fa	astest Section Time (Section	ı)	0:11.43 (L1400)		The second	~			
Т	op Speed [km/h] (Section)		64.7 (L1400)		RACINGSA		25 April 2024 - 4:47		GAWLER BAROSSA
R	ace State		Finished			Track Rating: S	Soft 5, Weather: Overcast, Sectional 608m		
	Section	Overall	L1400	L1200	L1000	L800	L600	L400	L200
	Section Times	1:34.95 [9] (0:09.73)	1:25.22 [7] (0:11.60)	1:13.62 [9] (0:11.43)	1:02.19 [7] (0:11.82)	0:50.37 [8] (0:12.19)	0:38.18 [9] (0:12.54)	0:25.64 [12] (0:12.44)	0:13.20 [12] (0:13.20)
	Average Speed [km/h]	40.9	62.4	63.1	61.5	59.8	58.6	58.5	54.5
	Top Speed [km/h]	60.5	64.7	64.4	62.3	61.3	60.0	59.4	57.8
	Avg. Dist. to Rail [m]	4.2	2.7	1.8	2.4	2.4	4.3	6.5	7.1
	Avg. Stride Freq. [Hz]	2.1	2.4	2.4	2.3	2.3	2.3	2.3	2.3
	Avg. Stride Length [m]	5.5	7.4	7.3	7.4	7.1	7.0	7.0	6.6





Report Created: Thu 25 April 2024 17:33:52 GMT+10 (Note: Timing is based on positional data)

- [] Ranking at each section and finish
- -:--- No data available at this section
- NA No data available



Page 13/16

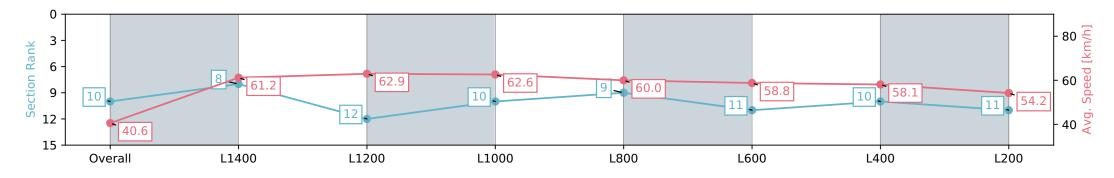
Horse/Jockey Name	BACK ME UP BENNY/Stacey Metcalfe	
Finish Rank	10	The second se
Fastest Section Time (Section)	0:11.42 (L1400)	The second se
Top Speed [km/h] (Section)	65.0 (L1000)	RACINGSA
Race State	Finished	

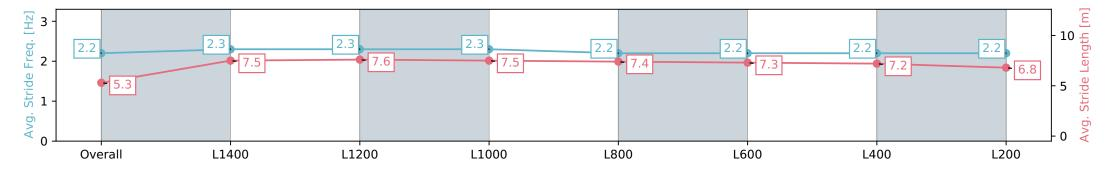
Race 8: Western Front 1916 Rating 0 - 62 Handicap (Heat of Adelaide in Autumn Series) - 1511m

25 April 2024 - 4:47PM

Track Rating: Soft 5, Weather: Overcast, Rail Position: +4m Entire, Sectional 608m

Section	Overall	L1400	L1200	L1000	L800	L600	L400	L200
Section Times	1:34.98 [10] (0:09.86)	1:25.12 [8] (0:11.88)	1:13.24 [12] (0:11.42)	1:01.82 [10] (0:11.56)	0:50.25 [9] (0:12.07)	0:38.18 [11] (0:12.39)	0:25.79 [10] (0:12.52)	0:13.27 [11] (0:13.27)
Average Speed [km/h]	40.6	61.2	62.9	62.6	60.0	58.8	58.1	54.2
Top Speed [km/h]	58.6	62.4	64.1	65.0	60.6	60.5	58.7	57.0
Avg. Dist. to Rail [m]	9.4	4.3	0.8	1.4	1.6	2.3	4.3	4.1
Avg. Stride Freq. [Hz]	2.2	2.3	2.3	2.3	2.2	2.2	2.2	2.2
Avg. Stride Length [m]	5.3	7.5	7.6	7.5	7.4	7.3	7.2	6.8





Report Created: Thu 25 April 2024 17:33:55 GMT+10 (Note: Timing is based on positional data)

- [] Ranking at each section and finish
- -:--- No data available at this section
- NA No data available



Page 14/16



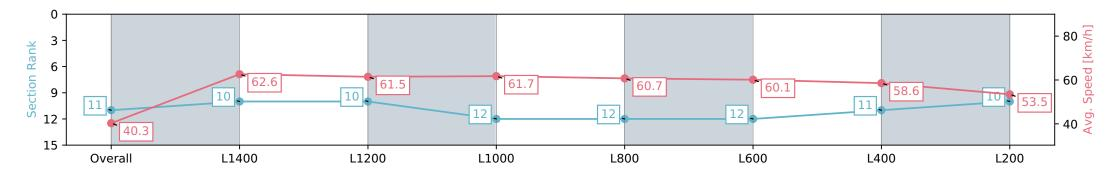
Horse/Jockey Name	LI'L HANK/Sairyn Fawke	
Finish Rank	11	
Fastest Section Time (Section)	0:11.57 (Overall)	The second se
Top Speed [km/h] (Section)	64.0 (L1400)	RACINGSA
Race State	Finished	

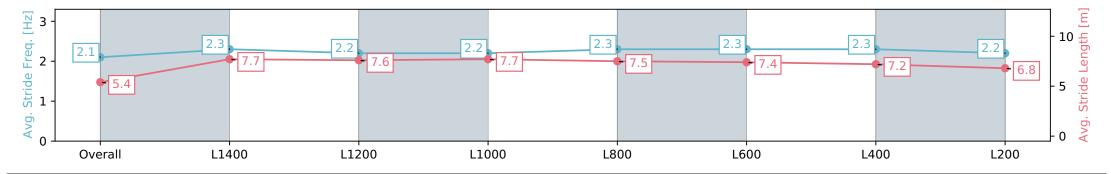
Race 8: Western Front 1916 Rating 0 - 62 Handicap (Heat of Adelaide in Autumn Series) - 1511m

25 April 2024 - 4:47PM

Track Rating: Soft 5, Weather: Overcast, Rail Position: +4m Entire, Sectional 608m

Section	Overall	L1400	L1200	L1000	L800	L600	L400	L200
Section Times	1:35.15 [11] (0:09.92)	1:25.23 [10] (0:11.57)	1:13.65 [10] (0:11.72)	1:01.93 [12] (0:11.74)	0:50.19 [12] (0:12.05)	0:38.14 [12] (0:12.22)	0:25.92 [11] (0:12.43)	0:13.49 [10] (0:13.49)
Average Speed [km/h]	40.3	62.6	61.5	61.7	60.7	60.1	58.6	53.5
Top Speed [km/h]	61.5	64.0	63.4	62.9	61.6	61.6	59.6	56.3
Avg. Dist. to Rail [m]	6.1	3.6	2.1	2.6	2.7	4.3	7.9	10.0
Avg. Stride Freq. [Hz]	2.1	2.3	2.2	2.2	2.3	2.3	2.3	2.2
Avg. Stride Length [m]	5.4	7.7	7.6	7.7	7.5	7.4	7.2	6.8





Report Created: Thu 25 April 2024 17:33:58 GMT+10 (Note: Timing is based on positional data)

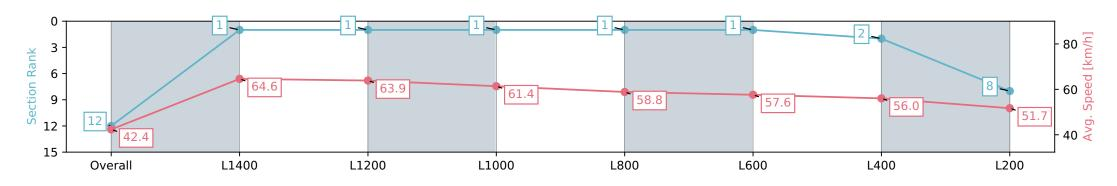
- [] Ranking at each section and finish
- -:--- No data available at this section
- NA No data available

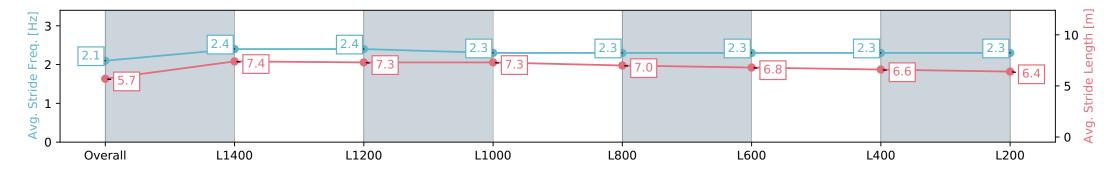


Page 15/16



Horse/Jockey Name		SALUTE THE STARS/Anna Jordsjo			Gawler SA - Professional				
Finish Rank		12			Race 8: Western Front 1916 Rating 0 - 62 Handicap (Heat of				
Fastest Section Time (Section	n)	0:11.20 (Overall)		The second se	A	Adelaide in Autumn Series) - 1511m 25 April 2024 - 4:47PM			
Top Speed [km/h] (Section)		65.7 (L1400)		RACINGSA		GAWLER BAROSSA IOCKEY CLUB			
Race State		Finished			Track Rating: Soft 5, Weather: Overcast, Rail Position: +4m Entire, Sectional 608m				
Section	Overall	L1400	L1200	L1000	L800	L600	L400	L200	
Section Times	1:35.31 [12] (0:09.43)	1:25.88 [1] (0:11.20)	1:14.68 [1] (0:11.28)	1:03.39 [1] (0:11.77)	0:51.62 [1] (0:12.27)	0:39.35 [1] (0:12.54)	0:26.81 [2] (0:12.92)	0:13.89 [8] (0:13.89)	
Average Speed [km/h]	42.4	64.6	63.9	61.4	58.8	57.6	56.0	51.7	
Top Speed [km/h]	62.6	65.7	65.6	62.4	59.4	58.5	57.9	54.2	
Avg. Dist. to Rail [m]	5.8	3.2	0.6	0.9	0.9	0.6	1.1	1.4	
Avg. Stride Freq. [Hz]	2.1	2.4	2.4	2.3	2.3	2.3	2.3	2.3	
Avg. Stride Length [m]	5.7	7.4	7.3	7.3	7.0	6.8	6.6	6.4	





Report Created: Thu 25 April 2024 17:34:01 GMT+10 (Note: Timing is based on positional data)

- [] Ranking at each section and finish
- -:--- No data available at this section
- NA No data available



Page 16/16