

Gawler SA Race 4: Holdfast Insurance Brokers Handicap - 1704m

06 January 2024 - 2:12PM



Track Rating: Soft 7, Weather: Raining, Rail Position: +2m 800m-400m, True Remainder

Section Field Time	es						Overall 1:45.61 (0:08.88)	L1600 1:36.73 (0:11.64)	L1400 1:25.09 (0:11.37)	L1200 1:13.72 (0:12.16)	L1000 1:01.56 (0:12.53)	L800 0:49.04 (0:12.40)		
Position	#	Horse/Jockey	Barrier	Top Speed [km/h]	Fastest Section	First 400m							Fro	om Winner [m]
1	4	CULLEN SKINK	6	63.4	0:08.98	0:26.77	1:45.61	1:36.63 [5]	1:24.53 [5]	1:12.60 [6]	1:00.46 [6]	0:47.97 [6]		
		Ben Price		600-400	1800-1600		(0:08.98)	(0:12.10)	(0:11.93)	(0:12.14)	(0:12.49)	(0:12.10)		
2	8	PLAISIR	1	64.4	0:08.90	0:25.92	1:45.81	1:36.91 [3]	1:25.28 [1]	1:13.93 [1]	1:01.77 [1]	0:49.24 [1]		-8
		Alana Livesey		1400-1200	1800-1600		(0:08.90)	(0:11.62)	(0:11.36)	(0:12.16)	(0:12.53)	(0:12.40)		
3	1	DIXIE WHISTLER	7	64.9	0:08.88	0:26.01	1:46.30	1:37.42 [1]	1:25.69 [2]	1:14.24 [2]	1:02.07 [2]	0:49.51 [2]		+4
		Kelsey Hannan		1400-1200	1800-1600		(0:08.88)	(0:11.73)	(0:11.45)	(0:12.17)	(0:12.56)	(0:12.45)		
4	2	TIGRE ROYALE	9	62.6	0:09.20	0:26.74	1:46.69	1:37.49 [6]	1:25.49 [6]	1:13.85 [5]	1:01.91 [5]	0:49.52 [4]		-5
		Rochelle Milnes		1400-1200	1800-1600		(0:09.20)	(0:12.00)	(0:11.64)	(0:11.94)	(0:12.39)	(0:12.32)		
5	7	MISSILE STAR	4	64.3	0:08.89	0:26.40	1:47.15	1:38.26 [2]	1:26.39 [3]	1:14.66 [3]	1:02.54 [3]	0:50.15 [3]		+3
		Margaret Collett		1600-1400	1800-1600		(0:08.89)	(0:11.87)	(0:11.73)	(0:12.12)	(0:12.39)	(0:12.30)		
6	3	BAMYAN BUDDHA	2	62.1	0:08.96	0:26.56	1:49.73	1:40.77 [4]	1:28.86 [4]	1:16.98 [4]	1:04.96 [4]	0:52.45 [5]		+4
		Jake Toeroek		1400-1200	1800-1600		(0:08.96)	(0:11.91)	(0:11.88)	(0:12.02)	(0:12.51)	(0:12.28)		

Scratched: Tametomo (#5), Cradle Of Life (#6), Myrtle Creek (#9), Fizique (#10)

Report Created: Sat 06 January 2024 14:54:04 GMT+11 (Note: Timing is based on positional data)

[] Position in running at each section and finish #

-:--- No data available at this section

NA No data available

Background shading for fastest section

Saddle cloth number



Page 1/8



Gawler SA Race 4: Holdfast Insurance Brokers Handicap - 1704m

06 January 2024 - 2:12PM



Track Rating: Soft 7, Weather: Raining, Rail Position: +2m 800m-400m, True Remainder

Section Field Tim	es						L600 0:36.64 (0:12.10)	L400 0:24.53 (0:12.11)	L200 0:12.43 (0:12.43)			
Position	#	Horse/Jockey	Barrier	Top Speed [km/h]	Fastest Section	First 400m				Margin		From Winner [m]
1	4	CULLEN SKINK	6	63.4	0:08.98	0:26.77	0:35.87 [6]	0:24.24 [4]	0:12.37 [2]	1:45.61		
		Ben Price		600-400	1800-1600		(0:11.63)	(0:11.87)	(0:12.37)			
2	8	PLAISIR	1	64.4	0:08.90	0:25.92	0:36.84 [1]	0:24.74 [1]	0:12.63 [1]	1.2L		-8
		Alana Livesey		1400-1200	1800-1600		(0:12.10)	(0:12.11)	(0:12.63)			
3	1	DIXIE WHISTLER	7	64.9	0:08.88	0:26.01	0:37.06 [2]	0:24.95 [3]	0:12.64 [3]	4.2L		+4
		Kelsey Hannan		1400-1200	1800-1600		(0:12.11)	(0:12.31)	(0:12.64)			
4	2	TIGRE ROYALE	9	62.6	0:09.20	0:26.74	0:37.20 [4]	0:25.17 [5]	0:12.84 [5]	6.6L		-5
		Rochelle Milnes		1400-1200	1800-1600		(0:12.03)	(0:12.33)	(0:12.84)			
5	7	MISSILE STAR	4	64.3	0:08.89	0:26.40	0:37.85 [3]	0:25.87 [2]	0:13.44 [4]	9.4L		+3
		Margaret Collett		1600-1400	1800-1600		(0:11.98)	(0:12.43)	(0:13.44)			
6	3	BAMYAN BUDDHA	2	62.1	0:08.96	0:26.56	0:40.16 [5]	0:27.97 [6]	0:15.05 [6]	25.1L		+4
		Jake Toeroek		1400-1200	1800-1600		(0:12.19)	(0:12.92)	(0:15.05)			

Scratched: Tametomo (#5), Cradle Of Life (#6), Myrtle Creek (#9), Fizique (#10)

Report Created: Sat 06 January 2024 14:54:04 GMT+11 (Note: Timing is based on positional data)

#

[] Position in running at each section and finish

-:--- No data available at this section

NA No data available

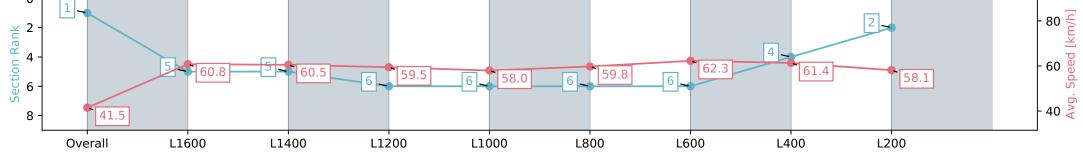


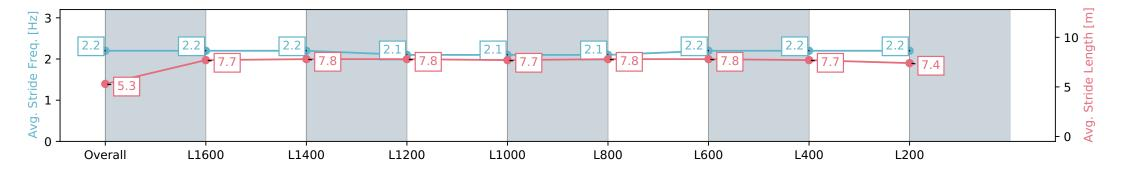
Saddle cloth number



Page 2/8

Horse/Jockey Name	orse/Jockey Name CULLEN SKINK						Gawler SA - Professional							
Finish Rank	1				Race 4: Holdfast Insurance Brokers Handicap - 1704m									
Fastest Section Time (Section)		0:08.98 (Overall)			The So	06	GAWLER							
Top Speed [km/h] (Section)		63.4 (L600)			RACINGSA	Track Rating: Soft 7	GAWLER BAROSSA jockty club							
Race State		Finished				800n								
Section	Overall	L1600	L1400	L1200	L1000	L800	L600	L400	L200					
Section Times	1:45.61 [1] (0:08.98)	1:36.63 [5] (0:12.10)	1:24.53 [5] (0:11.93)	1:12.60 [6] (0:12.14)	1:00.46 [6] (0:12.49)	0:47.97 [6] (0:12.10)	0:35.87 [6] (0:11.63)	0:24.24 [4] (0:11.87)	0:12.37 [2] (0:12.37)					
Average Speed [km/h]	41.5	60.8	60.5	59.5	58.0	59.8	62.3	61.4	58.1					
Top Speed [km/h]	58.4	61.2	61.3	61.3	59.4	62.4	63.4	62.4	59.5					
Avg. Dist. to Rail [m]	8.2	3.1	2.6	1.8	2.3	1.0	1.6	3.6	2.5					
Avg. Stride Freq. [Hz]	2.2	2.2	2.2	2.1	2.1	2.1	2.2	2.2	2.2					
Avg. Stride Length [m]	5.3	7.7	7.8	7.8	7.7	7.8	7.8	7.7	7.4					
0														
							2	1	- 80 🗧					





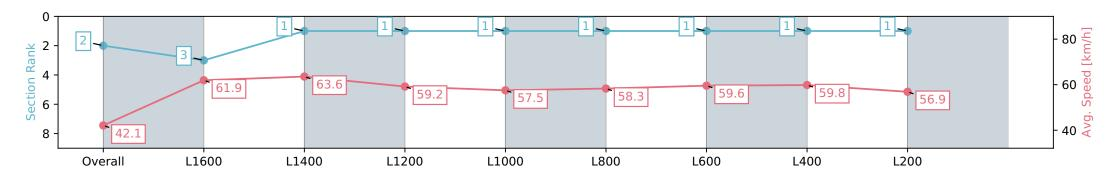
Report Created: Sat 06 January 2024 14:54:08 GMT+11 (Note: Timing is based on positional data)

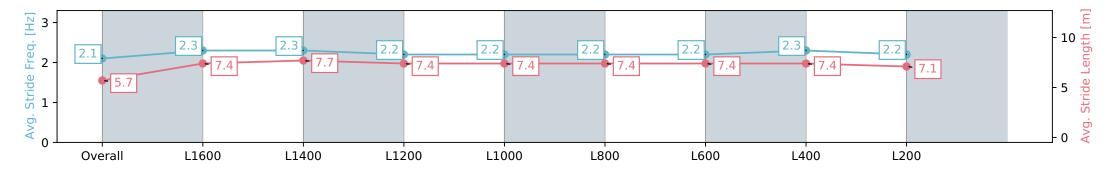
[] Ranking at each section and finish

-:--- No data available at this section



Horse/Jockey Name	Horse/Jockey Name PLAISIR						Gawler SA - Professional						
Finish Rank	2				Race 4: Holdfast In	surance Brokers Ha	ndicap - 1704m						
Fastest Section Time (Section	ו)	0:08.90 (Overall)			The State	06 .	GAWLER						
Top Speed [km/h] (Section)		64.4 (L1400)			RACINGSA	Track Rating: Soft 7	, Weather: Raining, Ra	il Position: +2m	GAWLER BAROSSA IOCKEY CLUB				
Race State		Finished				800m							
Section	Overall	L1600	L1400	L1200	L1000	L800	L600	L400	L200				
Section Times	1:45.81 [2] (0:08.90)	1:36.91 [3] (0:11.62)	1:25.28 [1] (0:11.36)	1:13.93 [1] (0:12.16)	1:01.77 [1] (0:12.53)	0:49.24 [1] (0:12.40)	0:36.84 [1] (0:12.10)	0:24.74 [1] (0:12.11)	0:12.63 [1] (0:12.63)				
Average Speed [km/h]	42.1	61.9	63.6	59.2	57.5	58.3	59.6	59.8	56.9				
Top Speed [km/h]	60.6	63.1	64.4	62.3	58.4	59.2	60.1	60.2	58.3				
Avg. Dist. to Rail [m]	4.7	0.4	0.7	0.4	1.1	0.7	0.3	1.0	0.2				
Avg. Stride Freq. [Hz]	2.1	2.3	2.3	2.2	2.2	2.2	2.2	2.3	2.2				
Avg. Stride Length [m]	5.7	7.4	7.7	7.4	7.4	7.4	7.4	7.4	7.1				





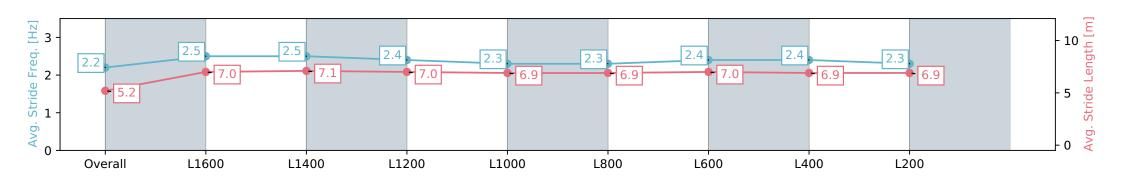
Report Created: Sat 06 January 2024 14:54:12 GMT+11 (Note: Timing is based on positional data)

[] Ranking at each section and finish

-:--- No data available at this section



Horse/Jockey Name		DIXIE WHISTLER			Gawler SA - Professional							
Finish Rank		3				ndicap - 1704m	G					
Fastest Section Time (Sectio	n)	0:08.88 (Overall)			The w	06 .	GAWLER					
Top Speed [km/h] (Section)		64.9 (L1400)			RACINGSA	Track Rating: Soft 7	GAWLER BAROSSA JOCKEY CLUB					
Race State		Finished				800m						
Section	Overall	L1600	L1400	L1200	L1000	L800	L600	L400	L200			
Section Times	1:46.30 [3] (0:08.88)	1:37.42 [1] (0:11.73)	1:25.69 [2] (0:11.45)	1:14.24 [2] (0:12.17)	1:02.07 [2] (0:12.56)	0:49.51 [2] (0:12.45)	0:37.06 [2] (0:12.11)	0:24.95 [3] (0:12.31)	0:12.64 [3] (0:12.64)			
Average Speed [km/h]	42.0	63.0	63.3	59.4	57.8	58.6	60.0	58.8	57.0			
Top Speed [km/h]	60.1	64.9	64.9	62.1	58.8	59.5	60.6	59.7	58.3			
Avg. Dist. to Rail [m]	9.3	4.4	3.4	2.7	3.0	2.3	2.0	2.5	2.5			
Avg. Stride Freq. [Hz]	2.2	2.5	2.5	2.4	2.3	2.3	2.4	2.4	2.3			
Avg. Stride Length [m]	5.2	7.0	7.1	7.0	6.9	6.9	7.0	6.9	6.9			
0 2 2 3 2 2 3 4 4 - 4 - 6 8 - 42.0	63.0	63.3	2	2 _	2 58.6	2 3	58.8	57.0	- 80 [lu/n] - 60 - 400 - 400 -			



L1000

L600

L800

L400

Report Created: Sat 06 January 2024 14:54:16 GMT+11 (Note: Timing is based on positional data)

L1600

L1400

L1200

Ranking at each section and finish []

Overall

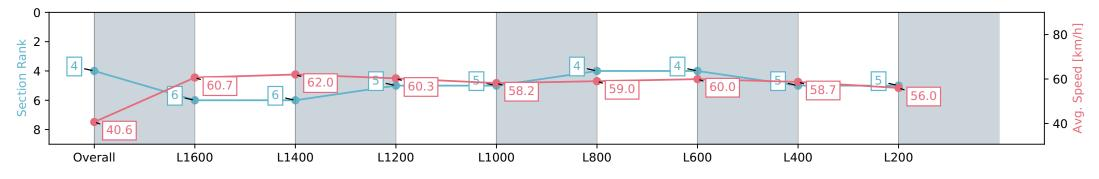
No data available at this section -:--.--

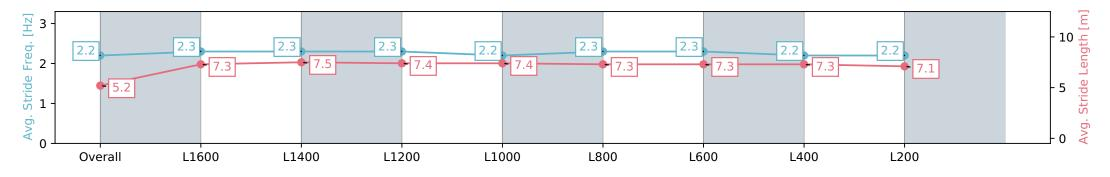
No data available NA



L200

Horse/Jockey Name	lorse/Jockey Name TIGRE ROYALE						Gawler SA - Professional					
Finish Rank	4				Race 4: Holdfast In	ndicap - 1704m						
Fastest Section Time (Sectio	n)	0:09.20 (Overall)			m	06	GAWLER BAROSSA bocky club					
Top Speed [km/h] (Section)		62.6 (L1400)			RACINGSA	Track Rating: Soft 7						
Race State		Finished				800n						
Section	Overall	L1600	L1400	L1200	L1000	L800	L600	L400	L200			
Section Times	1:46.69 [4] (0:09.20)	1:37.49 [6] (0:12.00)	1:25.49 [6] (0:11.64)	1:13.85 [5] (0:11.94)	1:01.91 [5] (0:12.39)	0:49.52 [4] (0:12.32)	0:37.20 [4] (0:12.03)	0:25.17 [5] (0:12.33)	0:12.84 [5] (0:12.84)			
Average Speed [km/h]	40.6	60.7	62.0	60.3	58.2	59.0	60.0	58.7	56.0			
Top Speed [km/h]	59.9	62.3	62.6	61.4	58.9	59.9	60.3	59.7	57.1			
Avg. Dist. to Rail [m]	9.8	2.0	0.9	0.8	1.3	1.1	0.9	1.4	1.3			
Avg. Stride Freq. [Hz]	2.2	2.3	2.3	2.3	2.2	2.3	2.3	2.2	2.2			
Avg. Stride Length [m]	5.2	7.3	7.5	7.4	7.4	7.3	7.3	7.3	7.1			





Report Created: Sat 06 January 2024 14:54:21 GMT+11 (Note: Timing is based on positional data)

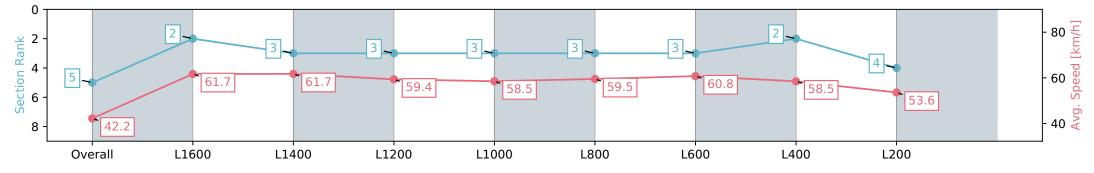
Ranking at each section and finish []

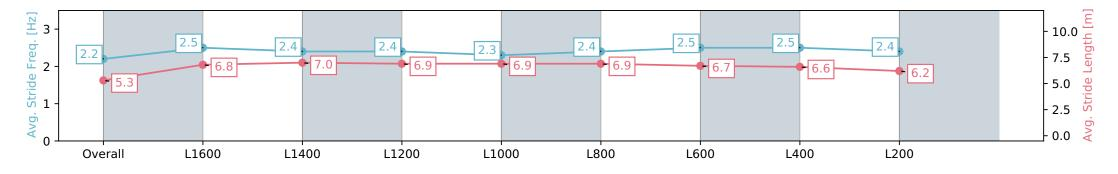
No data available at this section -----

No data available NA



Horse/Jockey Name	orse/Jockey Name MISSILE STAR						Gawler SA - Professional						
Finish Rank 5						Race 4: Holdfast In	ndicap - 1704m						
Fastest Section Time (Sectio	on)	0:08.89 (Overall)			The	06	GAWLER BAROSSA JOCKLY CLIB						
Top Speed [km/h] (Section)		64.3 (L1600)			RACINGSA	Track Rating: Soft 7							
Race State		Finished				800n							
Section	Overall	L1600	L1400	L1200	L1000	L800	L600	L400	L200				
Section Times	1:47.15 [5] (0:08.89)	1:38.26 [2] (0:11.87)	1:26.39 [3] (0:11.73)	1:14.66 [3] (0:12.12)	1:02.54 [3] (0:12.39)	0:50.15 [3] (0:12.30)	0:37.85 [3] (0:11.98)	0:25.87 [2] (0:12.43)	0:13.44 [4] (0:13.44)				
Average Speed [km/h]	42.2	61.7	61.7	59.4	58.5	59.5	60.8	58.5	53.6				
Top Speed [km/h]	58.7	64.3	63.5	62.7	59.7	61.9	61.3	60.5	56.4				
Avg. Dist. to Rail [m]	7.3	3.2	2.3	2.0	2.2	2.6	2.8	3.4	4.0				
Avg. Stride Freq. [Hz]	2.2	2.5	2.4	2.4	2.3	2.4	2.5	2.5	2.4				
Avg. Stride Length [m]	5.3	6.8	7.0	6.9	6.9	6.9	6.7	6.6	6.2				





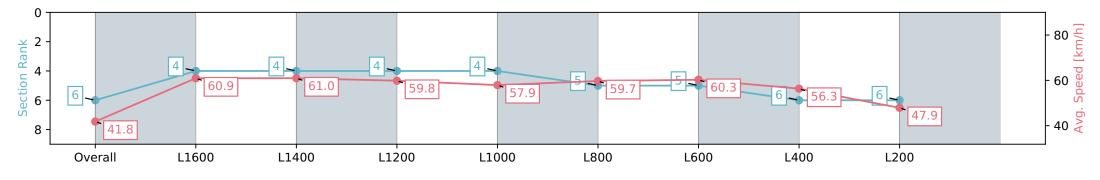
Report Created: Sat 06 January 2024 14:54:25 GMT+11 (Note: Timing is based on positional data)

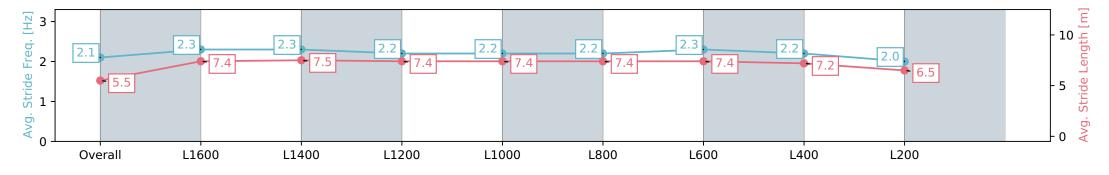
[] Ranking at each section and finish

-:--- No data available at this section



Horse/Jockey Name		Gawler SA - Professional							
Finish Rank	6			The second secon	Race 4: Holdfast In	ndicap - 1704m			
Fastest Section Time (Section	on)	0:08.96 (Overall)			The so	06	GAWLER BAROSSA		
Top Speed [km/h] (Section)		62.1 (L1400)			RACINGSA	Track Rating: Soft 7			
Race State		Finished				800n			
Section	Overall	L1600	L1400	L1200	L1000	L800	L600	L400	L200
Section Times	1:49.73 [6] (0:08.96)	1:40.77 [4] (0:11.91)	1:28.86 [4] (0:11.88)	1:16.98 [4] (0:12.02)	1:04.96 [4] (0:12.51)	0:52.45 [5] (0:12.28)	0:40.16 [5] (0:12.19)	0:27.97 [6] (0:12.92)	0:15.05 [6] (0:15.05)
Average Speed [km/h]	41.8	60.9	61.0	59.8	57.9	59.7	60.3	56.3	47.9
Top Speed [km/h]	58.7	61.9	62.1	61.4	58.3	61.0	61.3	59.0	53.9
Avg. Dist. to Rail [m]	6.1	1.7	2.2	1.9	2.4	3.0	4.1	6.4	7.0
Avg. Stride Freq. [Hz]	2.1	2.3	2.3	2.2	2.2	2.2	2.3	2.2	2.0
Avg. Stride Length [m]	5.5	7.4	7.5	7.4	7.4	7.4	7.4	7.2	6.5





Report Created: Sat 06 January 2024 14:54:29 GMT+11 (Note: Timing is based on positional data)

[] Ranking at each section and finish

-:--- No data available at this section

