Morphettville Parks-Professional-2025-07-19



Race 5: Sportsbet South Australian Sires' Produce Stakes - 1400m

19 July 2025 - 2:07PM

Track Rating: Soft 5, Weather: Fine, Rail Position: +3m 1000m-W/Post, True Remainder.

Sectional 604 metres



Position # Horse/Jockey	Section Field Time	es						Overall 1:26.45 (0:14.13)	L1200 1:12.32 (0:11.42)	L1000 1:00.90 (0:12.38)	L800 0:48.52 (0:12.36)	L600 0:36.16 (0:11.76)	L400 0:24.40 (0:11.99)	
Jason Holder 1400-1200 1200-1000 (0:14.47) (0:11.60) (0:12.26) (0:12.27) (0:11.66) (0:11.77) 2 4 MOSTLY FOR SHOW 2 64.1 0:11.56 0:26.18 1:26.51 1:11.90 [6] 1:00.33 [7] 0:35.68 [7] 0:24.04 [6] +1 Jake Toeroek 800-600 1200-1000 (0:14.61) (0:11.56) (0:12.40) (0:12.25) (0:11.64) (0:11.71) 3 10 TIPTOP TORI 9 63.9 0:11.59 0:26.10 1:26.56 1:12.05 [5] 1:00.46 [5] 0:48.08 [6] 0:35.78 [6] 0:24.10 [5] +4 Taylor Johnstone 1400-1200 1200-1000 (0:14.51) (0:11.59) (0:12.38) (0:12.30) (0:11.68) (0:11.82) 4 2 BOOTLEGGER 6 63.7 0:11.49 0:25.97 1:27.00 1:12.52 [4] 1:01.03 [3] 0:48.79 [3] 0:36.51 [3] 0:24.82 [3] +0 Emily Finnegan 1400-1200 1200-1000 (0:14.48) (0:11.49) (0:12.24) (0:12.28) (0:11.69) (0:11.95) 5 8 KAZARU 8 63.4 0:11.62 0:26.31 1:27.07 1:12.38 [8] 1:00.76 [8] 0:48.33 [8] 0:36.11 [8] 0:24.36 [8] +7 Lachlan Neindorf 1400-1200 1200-1000 (0:14.69) (0:11.62) (0:11.62) (0:12.28) (0:11.75) (0:12.04) 6 6 VIOLET LOVEBUG 1 63.6 0:11.50 0:26.12 1:27.61 1:12.99 [7] 1:01.49 [6] 0:49.23 [5] 0:25.08 [7] -3 Ben Price 1400-1200 1200-1000 (0:14.62) (0:11.50) (0:12.26) (0:12.28) (0:11.86) (0:12.11) 7 1 VOLKANO 3 64.0 0:11.54 0:25.80 1:27.86 1:13.60 [2] 1:02.06 [2] 0:49.82 [2] 0:37.52 [2] 0:25.78 [2] +1 Jacob Opperman 1400-1200 1200-1000 (0:14.26) (0:11.54) (0:12.24) (0:12.24) (0:12.23) (0:11.74) (0:12.28)	Position	#	Horse/Jockey	Barrier										Travelled From
2 4 MOSTLY FOR SHOW 2 64.1 0:11.56 0:26.18 1:26.51 1:11.90 [6] 1:00.33 [7] 0:47.93 [7] 0:24.04 [6] +1 Jake Toeroek 800-600 1200-1000 (0:14.61) (0:11.56) (0:12.40) (0:12.25) (0:11.64) (0:11.71) 3 10 TIPTOP TORI 9 63.9 0:11.59 0:26.10 1:26.56 1:12.05 [5] 1:00.46 [5] 0:48.08 [6] 0:35.78 [6] 0:24.10 [5] +4 Taylor Johnstone 1400-1200 1200-1000 (0:14.51) (0:11.59) (0:12.38) (0:12.30) (0:11.68) (0:11.62) 4 2 BOOTLEGGER 6 63.7 0:11.49 0:25.97 1:27.00 1:12.52 [4] 1:01.03 [3] 0:48.79 [3] 0:36.51 [3] 0:24.82 [3] +0 Emily Finnegan 1400-1200 1200-1000 (0:14.48) (0:11.49) (0:12.24) (0:12.28) (0:11.69) (0:11.95) 5 8 KAZARU 8 63.4 0:11.62 0:26.31 1:27.07 1:12.38 [8] 1:00.76 [8] 0:48.33 [8] 0:36.11 [8] 0:24.36 [8] +7 Lachlan Neindorf 1400-1200 1200-1000 (0:14.69) (0:11.62) (0:12.43) (0:12.22) (0:11.75) (0:12.04) 6 6 VIOLET LOVEBUG 1 63.6 0:11.50 0:26.12 1:27.61 1:12.99 [7] 1:01.49 [6] 0:49.23 [5] 0:36.94 [5] 0:25.08 [7] -3 Ben Price 1400-1200 1200-1000 (0:14.62) (0:11.50) (0:12.26) (0:12.28) (0:11.86) (0:12.11) 7 1 VOLKANO 3 64.0 0:11.54 0:25.80 1:27.86 1:13.60 [2] 1:02.06 [2] 0:49.82 [2] 0:37.52 [2] 0:25.78 [2] +1 Jacob Opperman 1400-1200 1200-1000 (0:14.26) (0:11.54) (0:12.24) (0:12.24) (0:12.30) (0:11.74) (0:12.28)	1	5	ETHEREUM GIRL	5	63.9	0:11.60	0:26.07	1:26.45	1:11.98 [3]	1:00.38 [4]	0:48.12 [4]	0:35.85 [4]	0:24.19 [4]	
Jake Toeroek 800-600 1200-1000 (0:14.61) (0:11.56) (0:12.40) (0:12.25) (0:11.64) (0:11.71) 3 10 TIPTOP TORI 9 63.9 0:11.59 0:26.10 1:26.56 1:12.05 [5] 1:00.46 [5] 0:48.08 [6] 0:35.78 [6] 0:24.10 [5] +4 Taylor Johnstone 1400-1200 1200-1000 (0:14.51) (0:11.59) (0:12.38) (0:12.30) (0:11.68) (0:11.82) 4 2 BOOTLEGGER Emily Finnegan 6 63.7 0:11.49 0:25.97 1:27.00 1:12.52 [4] 1:01.03 [3] 0:48.79 [3] 0:36.51 [3] 0:24.82 [3] +0 Emily Finnegan 1400-1200 1200-1000 (0:14.48) (0:11.49) (0:12.24) (0:12.28) (0:11.69) (0:11.95) 5 8 KAZARU 8 63.4 0:11.62 0:26.31 1:27.07 1:12.38 [8] 1:00.76 [8] 0:48.33 [8] 0:36.11 [8] 0:24.36 [8] +7 Lachlan Neindorf 1 63.6 0:11.50 0:26.12 1:27.			Jason Holder		1400-1200	1200-1000		(0:14.47)	(0:11.60)	(0:12.26)	(0:12.27)	(0:11.66)	(0:11.77)	
3 10 TIPTOP TORI 9 63.9 0:11.59 0:26.10 1:26.56 1:12.05 [5] 1:00.46 [5] 0:48.08 [6] 0:35.78 [6] 0:24.10 [5] +4 Taylor Johnstone 1400-1200 1200-1000 (0:14.51) (0:11.59) (0:12.38) (0:12.30) (0:11.68) (0:11.82) 4 2 BOOTLEGGER 6 63.7 0:11.49 0:25.97 1:27.00 1:12.52 [4] 1:01.03 [3] 0:48.79 [3] 0:36.51 [3] 0:24.82 [3] +0 Emily Finnegan 1400-1200 1200-1000 (0:14.48) (0:11.49) (0:12.24) (0:12.28) (0:11.69) (0:11.69) (0:11.69) 5 8 KAZARU 8 63.4 0:11.62 0:26.31 1:27.07 1:12.38 [8] 1:00.76 [8] 0:48.33 [8] 0:36.11 [8] 0:24.36 [8] +7 Lachlan Neindorf 1400-1200 1200-1000 (0:14.69) (0:11.62) (0:12.24) (0:12.22) (0:11.75) (0:12.04) 6 6 VIOLET LOVEBUG 1 63.6 0:11.50 0:26.12 1:27.61 1:12.99 [7] 1:01.49 [6] 0:49.23 [5] 0:36.94 [5] 0:25.08 [7] -3 Ben Price 1400-1200 1200-1000 (0:14.62) (0:11.50) (0:12.26) (0:12.28) (0:11.86) (0:12.11) 7 1 VOLKANO 3 64.0 0:11.54 0:25.80 1:27.86 1:13.60 [2] 1:02.06 [2] 0:49.82 [2] 0:37.52 [2] 0:25.78 [2] +1 Jacob Opperman 1400-1200 1200-1000 (0:14.26) (0:11.54) (0:12.24) (0:12.24) (0:12.30) (0:11.74) (0:12.28) 8 7 TOO MUCH TOO SOON 4 65.5 0:11.43 0:25.55 1:28.63 1:14.51 [1] 1:03.08 [1] 0:50.70 [1] 0:38.34 [1] 0:26.59 [1] +2	2	4	MOSTLY FOR SHOW	2	64.1	0:11.56	0:26.18	1:26.51	1:11.90 [6]	1:00.33 [7]	0:47.93 [7]	0:35.68 [7]	0:24.04 [6]	+1
Taylor Johnstone 1400-1200 1200-1000 (0:14.51) (0:11.59) (0:12.38) (0:12.30) (0:11.68) (0:11.82) 4 2 BOOTLEGGER 6 63.7 0:11.49 0:25.97 1:27.00 1:12.52 [4] 1:01.03 [3] 0:48.79 [3] 0:36.51 [3] 0:24.82 [3] +0 Emily Finnegan 1400-1200 1200-1000 (0:14.48) (0:11.49) (0:12.24) (0:12.28) (0:11.69) (0:11.95) 5 8 KAZARU 8 63.4 0:11.62 0:26.31 1:27.07 1:12.38 [8] 1:00.76 [8] 0:48.33 [8] 0:36.11 [8] 0:24.36 [8] +7 Lachlan Neindorf 1400-1200 1200-1000 (0:14.69) (0:11.62) (0:12.43) (0:12.22) (0:11.75) (0:12.04) 6 6 VIOLET LOVEBUG 1 63.6 0:11.50 0:26.12 1:27.61 1:12.99 [7] 1:01.49 [6] 0:49.23 [5] 0:36.94 [5] 0:25.08 [7] -3 Ben Price 1400-1200 1200-1000 (0:14.62) (0:11.50) (0:12.26) (0:12.28) (0:11.86) (0:12.11) 7 1 VOLKANO 3 64.0 0:11.54 0:25.80 1:27.86 1:13.60 [2] 1:02.06 [2] 0:49.82 [2] 0:37.52 [2] 0:25.78 [2] +1 Jacob Opperman 1400-1200 1200-1000 (0:14.26) (0:11.54) (0:12.24) (0:12.23) (0:11.74) (0:12.28) 8 7 TOO MUCH TOO SOON 4 65.5 0:11.43 0:25.55 1:28.63 1:14.51 [1] 1:03.08 [1] 0:50.70 [1] 0:38.34 [1] 0:26.59 [1] +2			Jake Toeroek		800-600	1200-1000		(0:14.61)	(0:11.56)	(0:12.40)	(0:12.25)	(0:11.64)	(0:11.71)	
4 2 BOOTLEGGER 6 63.7 0:11.49 0:25.97 1:27.00 1:12.52 [4] 1:01.03 [3] 0:48.79 [3] 0:36.51 [3] 0:24.82 [3] +0 Emily Finnegan 1400-1200 1200-1000 (0:14.48) (0:11.49) (0:12.24) (0:12.28) (0:11.69) (0:11.95) 5 8 KAZARU 8 63.4 0:11.62 0:26.31 1:27.07 1:12.38 [8] 1:00.76 [8] 0:48.33 [8] 0:36.11 [8] 0:24.36 [8] +7 Lachlan Neindorf 1400-1200 1200-1000 (0:14.69) (0:11.62) (0:12.43) (0:12.22) (0:11.75) (0:12.04) 6 6 VIOLET LOVEBUG 1 63.6 0:11.50 0:26.12 1:27.61 1:12.99 [7] 1:01.49 [6] 0:49.23 [5] 0:36.94 [5] 0:25.08 [7] -3 Ben Price 1400-1200 1200-1000 (0:14.62) (0:11.50) (0:12.26) (0:12.28) (0:11.86) (0:12.11) 7 1 VOLKANO 3 64.0 0:11.54 0:25.80 1:27.86 1:13.60 [2] 1:02.06 [2] 0:49.82 [2] 0:37.52 [2] 0:25.78 [2] +1 Jacob Opperman 1400-1200 1200-1000 (0:14.26) (0:11.54) (0:12.24) (0:12.24) (0:12.30) (0:11.74) (0:12.28) 8 7 TOO MUCH TOO SOON 4 65.5 0:11.43 0:25.55 1:28.63 1:14.51 [1] 1:03.08 [1] 0:50.70 [1] 0:38.34 [1] 0:26.59 [1] +2	3	10	TIPTOP TORI	9	63.9	0:11.59	0:26.10	1:26.56	1:12.05 [5]	1:00.46 [5]	0:48.08 [6]	0:35.78 [6]	0:24.10 [5]	+4
Emily Finnegan 1400-1200 1200-1000 (0:14.48) (0:11.49) (0:12.24) (0:12.28) (0:11.69) (0:11.69) (0:11.95) 5 8 KAZARU 8 63.4 0:11.62 0:26.31 1:27.07 1:12.38 [8] 1:00.76 [8] 0:48.33 [8] 0:36.11 [8] 0:24.36 [8] +7 Lachlan Neindorf 1400-1200 1200-1000 (0:14.69) (0:11.62) (0:12.43) (0:12.22) (0:11.75) (0:12.04) 6 6 VIOLET LOVEBUG 1 63.6 0:11.50 0:26.12 1:27.61 1:12.99 [7] 1:01.49 [6] 0:49.23 [5] 0:36.94 [5] 0:25.08 [7] -3 Ben Price 1400-1200 1200-1000 (0:14.62) (0:11.50) (0:12.26) (0:12.28) (0:11.86) (0:12.11) 7 1 VOLKANO 3 64.0 0:11.54 0:25.80 1:27.86 1:13.60 [2] 1:02.06 [2] 0:49.82 [2] 0:37.52 [2] 0:25.78 [2] +1 Jacob Opperman 1400-1200 1200-1000 (0:14.26) (0:14.26) (0:11.54) (0:12.24) (0:12.30) (0:11.74) (0:12.28) 8 7 TOO MUCH TOO SOON 4 65.5 0:11.43 0:25.55 1:28.63 1:14.51 [1] 1:03.08 [1] 0:50.70 [1] 0:38.34 [1] 0:26.59 [1] +2			Taylor Johnstone		1400-1200	1200-1000		(0:14.51)	(0:11.59)	(0:12.38)	(0:12.30)	(0:11.68)	(0:11.82)	
5 8 KAZARU 8 63.4 0:11.62 0:26.31 1:27.07 1:12.38 [8] 1:00.76 [8] 0:48.33 [8] 0:36.11 [8] 0:24.36 [8] +7 Lachlan Neindorf 1400-1200 1200-1000 (0:14.69) (0:11.62) (0:12.43) (0:12.22) (0:11.75) (0:12.04) 6 6 VIOLET LOVEBUG 1 63.6 0:11.50 0:26.12 1:27.61 1:12.99 [7] 1:01.49 [6] 0:49.23 [5] 0:36.94 [5] 0:25.08 [7] -3 Ben Price 1400-1200 1200-1000 (0:14.62) (0:11.50) (0:12.26) (0:12.28) (0:11.86) (0:12.11) 7 1 VOLKANO 3 64.0 0:11.54 0:25.80 1:27.86 1:3.60 [2] 1:02.06 [2] 0:49.82 [2] 0:37.52 [2] 0:25.78 [2] +1 Jacob Opperman 1400-1200 1200-1000 (0:14.26) (0:11.54) (0:12.24) (0:12.30) (0:11.74) (0:12.28) 8 7 TOO MUCH TOO SOON 4 65.5 0:11.43 0:25.55 1:28.63 1:14.51 [1] 1:03.08 [1] 0:50.70 [1] 0:38.34	4	2	BOOTLEGGER	6	63.7	0:11.49	0:25.97	1:27.00	1:12.52 [4]	1:01.03 [3]	0:48.79 [3]	0:36.51 [3]	0:24.82 [3]	+0
Lachlan Neindorf 1400-1200 1200-1000 (0:14.69) (0:11.62) (0:12.43) (0:12.22) (0:11.75) (0:12.04) 6 6 VIOLET LOVEBUG 1 63.6 0:11.50 0:26.12 1:27.61 1:12.99 [7] 1:01.49 [6] 0:49.23 [5] 0:36.94 [5] 0:25.08 [7] -3 Ben Price 1400-1200 1200-1000 (0:14.62) (0:11.50) (0:12.26) (0:12.28) (0:11.86) (0:12.11) 7 1 VOLKANO 3 64.0 0:11.54 0:25.80 1:27.86 1:13.60 [2] 1:02.06 [2] 0:49.82 [2] 0:37.52 [2] 0:25.78 [2] +1 Jacob Opperman 1400-1200 1200-1000 (0:14.26) (0:11.54) (0:12.24) (0:12.30) (0:11.74) (0:12.28) 8 7 TOO MUCH TOO SOON 4 65.5 0:11.43 0:25.55 1:28.63 1:14.51 [1] 1:03.08 [1] 0:50.70 [1] 0:38.34 [1] 0:26.59 [1] +2			Emily Finnegan		1400-1200	1200-1000		(0:14.48)	(0:11.49)	(0:12.24)	(0:12.28)	(0:11.69)	(0:11.95)	
6 6 VIOLET LOVEBUG 1 63.6 0:11.50 0:26.12 1:27.61 1:12.99 [7] 1:01.49 [6] 0:49.23 [5] 0:36.94 [5] 0:25.08 [7] -3 Ben Price 1400-1200 1200-1000 (0:14.62) (0:11.50) (0:12.26) (0:12.28) (0:11.86) (0:12.11) 7 1 VOLKANO 3 64.0 0:11.54 0:25.80 1:27.86 1:13.60 [2] 1:02.06 [2] 0:49.82 [2] 0:37.52 [2] 0:25.78 [2] +1 Jacob Opperman 1400-1200 1200-1000 (0:14.26) (0:11.54) (0:12.24) (0:12.30) (0:11.74) (0:12.28) 8 7 TOO MUCH TOO SOON 4 65.5 0:11.43 0:25.55 1:28.63 1:14.51 [1] 1:03.08 [1] 0:50.70 [1] 0:38.34 [1] 0:26.59 [1] +2	5	8	KAZARU	8	63.4	0:11.62	0:26.31	1:27.07	1:12.38 [8]	1:00.76 [8]	0:48.33 [8]	0:36.11 [8]	0:24.36 [8]	+7
Ben Price 1400-1200 1200-1000 (0:14.62) (0:11.50) (0:12.26) (0:12.28) (0:11.86) (0:12.11) 7 1 VOLKANO 3 64.0 0:11.54 0:25.80 1:27.86 1:13.60 [2] 1:02.06 [2] 0:49.82 [2] 0:37.52 [2] 0:25.78 [2] +1 Jacob Opperman 1400-1200 1200-1000 (0:14.26) (0:11.54) (0:12.24) (0:12.30) (0:11.74) (0:12.28) 8 7 TOO MUCH TOO SOON 4 65.5 0:11.43 0:25.55 1:28.63 1:14.51 [1] 1:03.08 [1] 0:50.70 [1] 0:38.34 [1] 0:26.59 [1] +2			Lachlan Neindorf		1400-1200	1200-1000		(0:14.69)	(0:11.62)	(0:12.43)	(0:12.22)	(0:11.75)	(0:12.04)	
7 1 VOLKANO 3 64.0 0:11.54 0:25.80 1:27.86 1:13.60 [2] 1:02.06 [2] 0:49.82 [2] 0:37.52 [2] 0:25.78 [2] +1 Jacob Opperman 1400-1200 1200-1000 (0:14.26) (0:11.54) (0:12.24) (0:12.30) (0:11.74) (0:12.28) 8 7 TOO MUCH TOO SOON 4 65.5 0:11.43 0:25.55 1:28.63 1:14.51 [1] 1:03.08 [1] 0:50.70 [1] 0:38.34 [1] 0:26.59 [1] +2	6	6	VIOLET LOVEBUG	1	63.6	0:11.50	0:26.12	1:27.61	1:12.99 [7]	1:01.49 [6]	0:49.23 [5]	0:36.94 [5]	0:25.08 [7]	-3
Jacob Opperman 1400-1200 1200-1000 (0:14.26) (0:11.54) (0:12.24) (0:12.30) (0:11.74) (0:12.28) 8 7 TOO MUCH TOO SOON 4 65.5 0:11.43 0:25.55 1:28.63 1:14.51 [1] 1:03.08 [1] 0:50.70 [1] 0:38.34 [1] 0:26.59 [1] +2			Ben Price		1400-1200	1200-1000		(0:14.62)	(0:11.50)	(0:12.26)	(0:12.28)	(0:11.86)	(0:12.11)	
8 7 TOO MUCH TOO SOON 4 65.5 0:11.43 0:25.55 1:28.63 1:14.51 [1] 1:03.08 [1] 0:50.70 [1] 0:38.34 [1] 0:26.59 [1] +2	7	1	VOLKANO	3	64.0	0:11.54	0:25.80	1:27.86	1:13.60 [2]	1:02.06 [2]	0:49.82 [2]	0:37.52 [2]	0:25.78 [2]	+1
			Jacob Opperman		1400-1200	1200-1000		(0:14.26)	(0:11.54)	(0:12.24)	(0:12.30)	(0:11.74)	(0:12.28)	
Liam Riordan 1400-1200 1200-1000 (0:14.12) (0:11.43) (0:12.38) (0:12.36) (0:11.75) (0:12.43)	8	7	TOO MUCH TOO SOON	4	65.5	0:11.43	0:25.55	1:28.63	1:14.51 [1]	1:03.08 [1]	0:50.70 [1]	0:38.34 [1]	0:26.59 [1]	+2
			Liam Riordan		1400-1200	1200-1000		(0:14.12)	(0:11.43)	(0:12.38)	(0:12.36)	(0:11.75)	(0:12.43)	

Scratched: Testing One Two (#3), His Lady Bay (#9)

Report Created: Sat 19 July 2025 15:08:44 GMT+10 (Note: Timing is based on positional data)

[] Position in running at each section and finish ----- No data available at this section

NA No data available

Background shading for fastest section

Saddle cloth number

DNF Did not finish

DNT Did not finish

DNT Did not track



Morphettville Parks-Professional-2025-07-19



Race 5: Sportsbet South Australian Sires' Produce Stakes - 1400m

19 July 2025 - 2:07PM

Track Rating: Soft 5, Weather: Fine, Rail Position: +3m 1000m-W/Post, True Remainder.

Sectional 604 metres



 Section
 L200

 Field Times
 0:12.42

 (0:12.42)
 (0:12.42)

							(0.12112)					
Position	#	Horse/Jockey	Barrier	Top Speed [km/h]	Fastest Section	First 400m		Margin				Distance Travelled From Winner [m]
1	5	ETHEREUM GIRL	5	63.9	0:11.60	0:26.07	0:12.42 [1]	1:26.45				
		Jason Holder		1400-1200	1200-1000		(0:12.42)					
2	4	MOSTLY FOR SHOW	2	64.1	0:11.56	0:26.18	0:12.33 [3]	0.34L				+1
		Jake Toeroek		800-600	1200-1000		(0:12.33)					
3	10	TIPTOP TORI	9	63.9	0:11.59	0:26.10	0:12.28 [4]	0.65L				+4
		Taylor Johnstone		1400-1200	1200-1000		(0:12.28)					
4	2	BOOTLEGGER	6	63.7	0:11.49	0:25.97	0:12.87 [2]	3.14L				+0
		Emily Finnegan		1400-1200	1200-1000		(0:12.87)					
5	8	KAZARU	8	63.4	0:11.62	0:26.31	0:12.32 [8]	3.52L				+7
		Lachlan Neindorf		1400-1200	1200-1000		(0:12.32)					
6	6	VIOLET LOVEBUG	1	63.6	0:11.50	0:26.12	0:12.97 [7]	6.62L		:	·	-3
		Ben Price		1400-1200	1200-1000		(0:12.97)					
7	1	VOLKANO	3	64.0	0:11.54	0:25.80	0:13.50 [5]	8.05L				+1
		Jacob Opperman		1400-1200	1200-1000		(0:13.50)					
8	7	TOO MUCH TOO SOON	4	65.5	0:11.43	0:25.55	0:14.16 [6]	12.43L				+2
		Liam Riordan		1400-1200	1200-1000		(0:14.16)					

Scratched: Testing One Two (#3), His Lady Bay (#9)

Report Created: Sat 19 July 2025 15:08:44 GMT+10 (Note: Timing is based on positional data)

[] Position in running at each section and finish
-:--- No data available at this section

NA No data available

Background shading for fastest section

Saddle cloth number

DNF Did not finish

DNT Did not track



Horse/Jockey Name ETHEREUM GIRL/Jason Holder

Finish Rank 1

Fastest Section Time (Section) 0:11.60 (L1200)

Top Speed [km/h] (Section) 63.9 (Overall)

Race State Finished



Morphettville Parks-Professional-2025-07-19

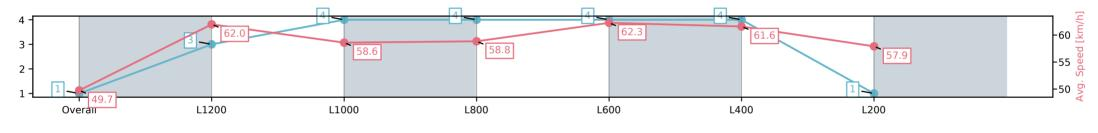
Race 5: Sportsbet South Australian Sires' Produce Stakes - 1400m

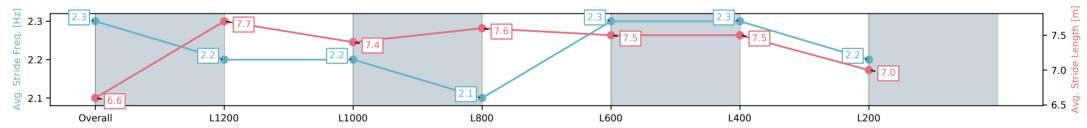


19 July 2025 - 2:07PM

Track Rating: Soft 5, Weather: Fine, Rail Position: +3m 1000m-W/ Post, True Remainder. Sectional 604 metres

Section	Overall	L1200	L1000	L800	L600	L400	L200
Section Times	1:26.45[1] (0:14.47)	1:11.98[3] (0:11.60)	1:00.38[4] (0:12.26)	0:48.12[4] (0:12.27)	0:35.85[4] (0:11.66)	0:24.19[4] (0:11.77)	0:12.42[1] (0:12.42)
Average Speed [km/h]	49.7	62.0	58.6	58.8	62.3	61.6	57.9
Top Speed [km/h]	62.1	63.9	59.8	61.0	63.0	62.3	60.4
Avg. Dist. to Rail [m]	3.5	1.2	0.6	1.0	1.6	2.8	4.7
Avg. Stride Freq. [Hz]	2.3	2.2	2.2	2.1	2.3	2.3	2.2
Avg. Stride Length [m]	6.6	7.7	7.4	7.6	7.5	7.5	7.0







Ranking at each section and finish

:--.- No data available at this section



Horse/Jockey Name MOSTLY FOR SHOW/Jake Toeroek

Finish Rank 2

Fastest Section Time (Section)

0:11.56 (L1200)

Top Speed [km/h] (Section) 64.1 (L800)

Race State Finished



Morphettville Parks-Professional-2025-07-19

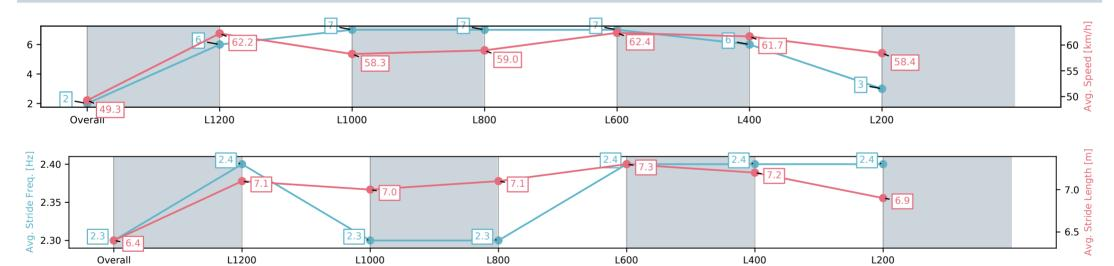
Race 5: Sportsbet South Australian Sires' Produce Stakes - 1400m



19 July 2025 - 2:07PM

Track Rating: Soft 5, Weather: Fine, Rail Position: +3m 1000m-W/ Post, True Remainder. Sectional 604 metres

Section	Overall	L1200	L1000	L800	L600	L400	L200
Section Times	1:26.51[2] (0:14.61)	1:11.90[6] (0:11.56)	1:00.33[7] (0:12.40)	0:47.93[7] (0:12.25)	0:35.68[7] (0:11.64)	0:24.04[6] (0:11.71)	0:12.33[3] (0:12.33)
Average Speed [km/h]	49.3	62.2	58.3	59.0	62.4	61.7	58.4
Top Speed [km/h]	60.8	63.2	60.0	60.3	64.1	62.7	60.8
Avg. Dist. to Rail [m]	2.6	1.3	0.9	0.9	1.6	2.3	5.4
Avg. Stride Freq. [Hz]	2.3	2.4	2.3	2.3	2.4	2.4	2.4
Avg. Stride Length [m]	6.4	7.1	7.0	7.1	7.3	7.2	6.9





] Ranking at each section and finish

:--.- No data available at this section



Horse/Jockey Name TIPTOP TORI/Taylor Johnstone

Finish Rank 3

Fastest Section Time (Section) 0:11.59 (L1200)

Top Speed [km/h] (Section) 63.9 (Overall)

Race State Finished



Morphettville Parks-Professional-2025-07-19

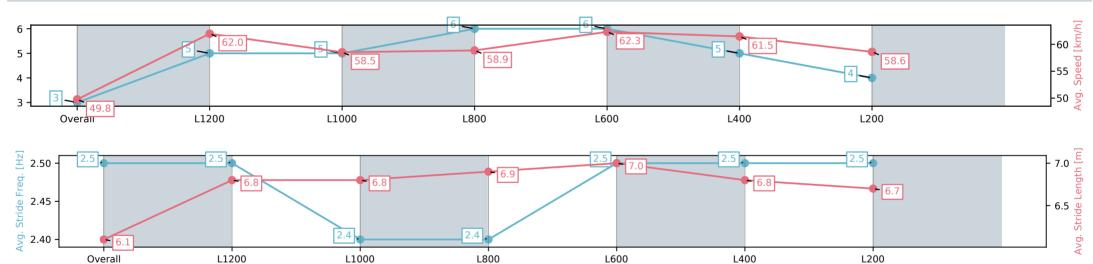
Race 5: Sportsbet South Australian Sires' Produce Stakes - 1400m



19 July 2025 - 2:07PM

Track Rating: Soft 5, Weather: Fine, Rail Position: +3m 1000m-W/ Post, True Remainder. Sectional 604 metres

Section	Overall	L1200	L1000	L800	L600	L400	L200
Section Times	1:26.56[3] (0:14.51)	1:12.05[5] (0:11.59)	1:00.46[5] (0:12.38)	0:48.08[6] (0:12.30)	0:35.78[6] (0:11.68)	0:24.10[5] (0:11.82)	0:12.28[4] (0:12.28)
Average Speed [km/h]	49.8	62.0	58.5	58.9	62.3	61.5	58.6
Top Speed [km/h]	62.5	63.9	60.8	60.9	63.3	62.1	62.0
Avg. Dist. to Rail [m]	6.3	1.5	1.1	2.0	2.2	5.2	7.9
Avg. Stride Freq. [Hz]	2.5	2.5	2.4	2.4	2.5	2.5	2.5
Avg. Stride Length [m]	6.1	6.8	6.8	6.9	7.0	6.8	6.7





] Ranking at each section and finish

:--.- No data available at this section



Horse/Jockey Name BOOTLEGGER/Emily Finnegan

Finish Rank 4

Fastest Section Time (Section) 0:11.49 (L1200)

Top Speed [km/h] (Section) 63.7 (Overall)

Race State Finished



Morphettville Parks-Professional-2025-07-19

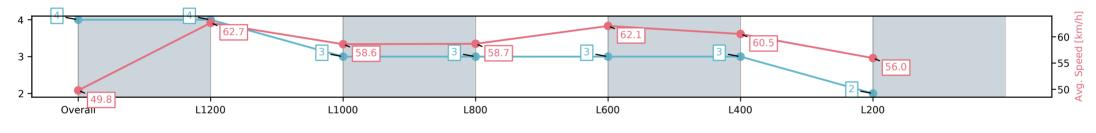
Race 5: Sportsbet South Australian Sires' Produce Stakes - 1400m

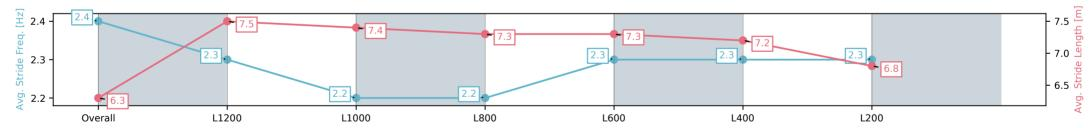


19 July 2025 - 2:07PM

Track Rating: Soft 5, Weather: Fine, Rail Position: +3m 1000m-W/ Post, True Remainder. Sectional 604 metres

Section	Overall	L1200	L1000	L800	L600	L400	L200
Section Times	1:27.00[4] (0:14.48)	1:12.52[4] (0:11.49)	1:01.03[3] (0:12.24)	0:48.79[3] (0:12.28)	0:36.51[3] (0:11.69)	0:24.82[3] (0:11.95)	0:12.87[2] (0:12.87)
Average Speed [km/h]	49.8	62.7	58.6	58.7	62.1	60.5	56.0
Top Speed [km/h]	62.9	63.7	61.0	60.2	63.2	63.1	59.7
Avg. Dist. to Rail [m]	5.8	1.5	0.5	0.4	1.5	3.1	4.8
Avg. Stride Freq. [Hz]	2.4	2.3	2.2	2.2	2.3	2.3	2.3
Avg. Stride Length [m]	6.3	7.5	7.4	7.3	7.3	7.2	6.8







Ranking at each section and finish

:--.- No data available at this section



Horse/Jockey Name **KAZARU/Lachlan Neindorf** Finish Rank 5 **Fastest Section Time (Section)**

0:11.62 (L1200)

63.4 (Overall) **Finished**



Morphettville Parks-Professional-2025-07-19

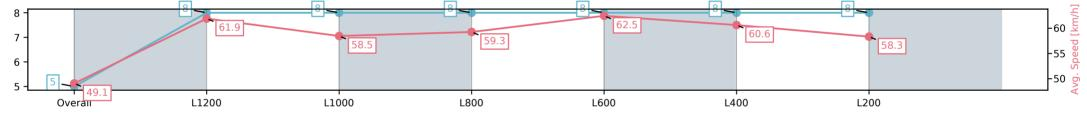
Race 5: Sportsbet South Australian Sires' Produce Stakes -1400m

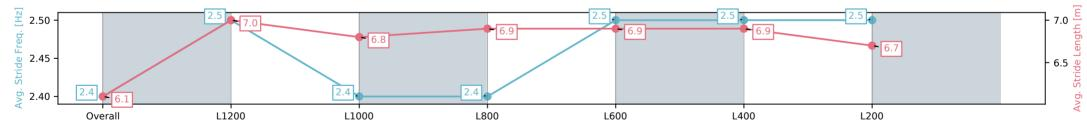


19 July 2025 - 2:07PM

Track Rating: Soft 5, Weather: Fine, Rail Position: +3m 1000m-W/ Post, True Remainder. Sectional 604 metres

Section	Overall	L1200	L1000	L800	L600	L400	L200
Section Times	1:27.07[5] (0:14.69)	1:12.38[8] (0:11.62)	1:00.76[8] (0:12.43)	0:48.33[8] (0:12.22)	0:36.11[8] (0:11.75)	0:24.36[8] (0:12.04)	0:12.32[8] (0:12.32)
Average Speed [km/h]	49.1	61.9	58.5	59.3	62.5	60.6	58.3
Top Speed [km/h]	60.8	63.4	60.1	60.9	63.0	62.0	60.4
Avg. Dist. to Rail [m]	5.8	2.1	1.8	2.2	3.6	4.9	4.8
Avg. Stride Freq. [Hz]	2.4	2.5	2.4	2.4	2.5	2.5	2.5
Avg. Stride Length [m]	6.1	7.0	6.8	6.9	6.9	6.9	6.7







Ranking at each section and finish

No data available at this section

Top Speed [km/h] (Section)

Race State

No data available NA



Horse/Jockey Name VIOLET LOVEBUG/Ben Price

Finish Rank 6

Fastest Section Time (Section) 0:11.50 (L1200)

Top Speed [km/h] (Section) 63.6 (Overall)

Race State Finished



Morphettville Parks-Professional-2025-07-19

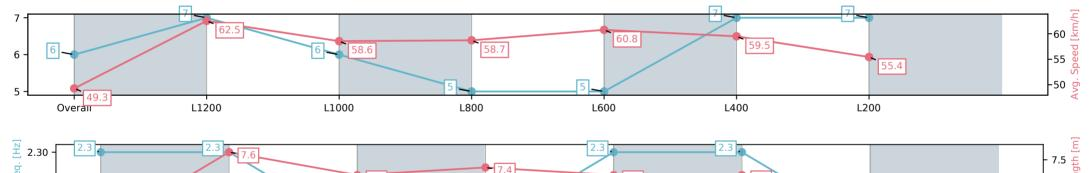
Race 5: Sportsbet South Australian Sires' Produce Stakes - 1400m

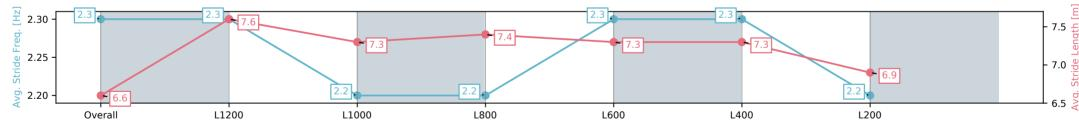


19 July 2025 - 2:07PM

Track Rating: Soft 5, Weather: Fine, Rail Position: +3m 1000m-W/ Post, True Remainder. Sectional 604 metres

Section	Overall	L1200	L1000	L800	L600	L400	L200
Section Times	1:27.61[6] (0:14.62)	1:12.99[7] (0:11.50)	1:01.49[6] (0:12.26)	0:49.23[5] (0:12.28)	0:36.94[5] (0:11.86)	0:25.08[7] (0:12.11)	0:12.97[7] (0:12.97)
Average Speed [km/h]	49.3	62.5	58.6	58.7	60.8	59.5	55.4
Top Speed [km/h]	61.5	63.6	59.8	60.1	61.6	61.6	58.9
Avg. Dist. to Rail [m]	1.3	1.0	0.5	0.3	0.5	1.5	1.7
Avg. Stride Freq. [Hz]	2.3	2.3	2.2	2.2	2.3	2.3	2.2
Avg. Stride Length [m]	6.6	7.6	7.3	7.4	7.3	7.3	6.9







] Ranking at each section and finish

:--.- No data available at this section



VOLKANO/Jacob Opperman Horse/Jockey Name

Finish Rank 7

Fastest Section Time (Section) 0:11.54 (L1200)

Top Speed [km/h] (Section) 64.0 (Overall) **Race State Finished**



Morphettville Parks-Professional-2025-07-19

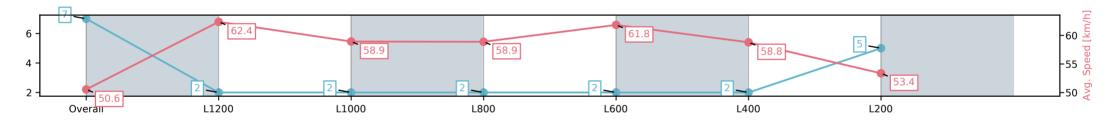
Race 5: Sportsbet South Australian Sires' Produce Stakes -1400m

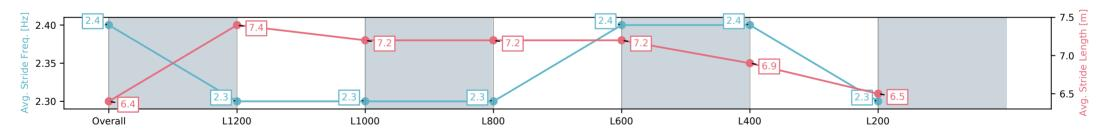


19 July 2025 - 2:07PM

Track Rating: Soft 5, Weather: Fine, Rail Position: +3m 1000m-W/ Post, True Remainder. Sectional 604 metres

Section	Overall	L1200	L1000	L800	L600	L400	L200
Section Times	1:27.86[7] (0:14.26)	1:13.60[2] (0:11.54)	1:02.06[2] (0:12.24)	0:49.82[2] (0:12.30)	0:37.52[2] (0:11.74)	0:25.78[2] (0:12.28)	0:13.50[5] (0:13.50)
Average Speed [km/h]	50.6	62.4	58.9	58.9	61.8	58.8	53.4
Top Speed [km/h]	63.0	64.0	61.0	60.8	62.8	61.3	58.2
Avg. Dist. to Rail [m]	2.5	0.7	0.9	1.3	1.7	1.8	3.3
Avg. Stride Freq. [Hz]	2.4	2.3	2.3	2.3	2.4	2.4	2.3
Avg. Stride Length [m]	6.4	7.4	7.2	7.2	7.2	6.9	6.5







Ranking at each section and finish

No data available at this section

No data available NA



Horse/Jockey Name **TOO MUCH TOO SOON/Liam Riordan** Finish Rank

8

Fastest Section Time (Section)

0:11.43 (L1200)

Top Speed [km/h] (Section) 65.5 (Overall)

Race State Finished



Morphettville Parks-Professional-2025-07-19

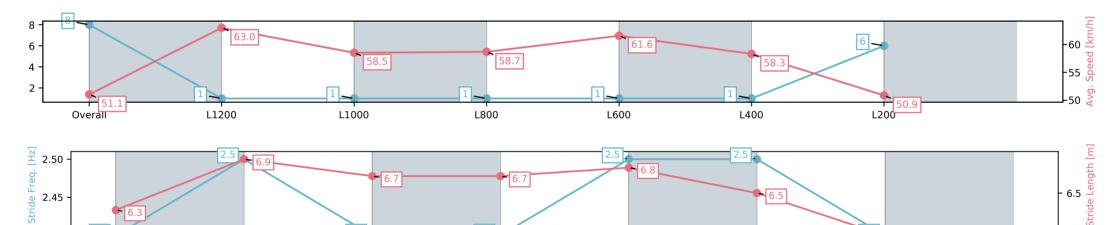
Race 5: Sportsbet South Australian Sires' Produce Stakes -1400m



19 July 2025 - 2:07PM

Track Rating: Soft 5, Weather: Fine, Rail Position: +3m 1000m-W/ Post, True Remainder. Sectional 604 metres

Section	Overall	L1200	L1000	L800	L600	L400	L200
Section Times	1:28.63[8] (0:14.12)	1:14.51[1] (0:11.43)	1:03.08[1] (0:12.38)	0:50.70[1] (0:12.36)	0:38.34[1] (0:11.75)	0:26.59[1] (0:12.43)	0:14.16[6] (0:14.16)
Average Speed [km/h]	51.1	63.0	58.5	58.7	61.6	58.3	50.9
Top Speed [km/h]	63.0	65.5	59.9	61.1	62.6	59.7	56.0
Avg. Dist. to Rail [m]	4.4	1.7	1.5	2.3	0.9	3.5	2.7
Avg. Stride Freq. [Hz]	2.4	2.5	2.4	2.4	2.5	2.5	2.4
Avg. Stride Length [m]	6.3	6.9	6.7	6.7	6.8	6.5	6.0



L600

L400

L800



L1200

L1000

Ranking at each section and finish

Overall

No data available at this section

No data available NA

2.40



L200