

Race 7: Festival Hire Handicap - 1250m

28 June 2025 - 3:12PM

Track Rating: Soft 6, Weather: Overcast, Rail Position: True



Section Field Time	s						Overall 1:16.33 (0:16.93)	L1000 0:59.40 (0:12.12)	L800 0:47.28 (0:12.04)	L600 0:35.24 (0:11.67)	L400 0:23.56 (0:11.49)	L200 0:12.08 (0:12.08)		
Position	#	Horse/Jockey	Barrier	Top Speed [km/h]	Fastest Section	First 400m							Margin	Distance Travelled From Winner [m]
1	9	METRICAL	1	64.7	0:11.37	0:26.60	1:16.33	0:58.68 [7]	0:46.68 [7]	0:34.74 [6]	0:23.14 [6]	0:11.77 [5]	1:16.33	
		Jason Holder		1000-800	400-200		(0:17.65)	(0:12.00)	(0:11.94)	(0:11.60)	(0:11.37)	(0:11.77)		
2	4	DELIGHTFUL SHECKY	11	66.4	0:11.14	0:26.83	1:16.40	0:58.69 [9]	0:46.55 [8]	0:34.63 [8]	0:22.96 [9]	0:11.82 [6]	0.42L	+11
		Matthew Chadwick		800-600	400-200		(0:17.71)	(0:12.14)	(0:11.92)	(0:11.67)	(0:11.14)	(0:11.82)		
3	1	MERCHANT BOSS	9	65.1	0:11.25	0:26.60	1:16.47	0:58.95 [5]	0:46.83 [6]	0:34.96 [5]	0:23.39 [4]	0:12.14 [2]	0.88L	+7
		Ben Price		800-600	400-200		(0:17.52)	(0:12.12)	(0:11.87)	(0:11.56)	(0:11.25)	(0:12.14)		
4	13	EXTRA HOT	2	64.0	0:11.39	0:26.88	1:16.59	0:58.74 [10]	0:46.65 [10]	0:34.74 [9]	0:23.15 [8]	0:11.76 [10]	1.69L	+1
		Lachlan Neindorf		800-600	400-200		(0:17.85)	(0:12.09)	(0:11.91)	(0:11.59)	(0:11.39)	(0:11.76)		
5	2	LONRODEX	3	64.0	0:11.45	0:26.28	1:16.60	0:59.34 [3]	0:47.29 [3]	0:35.29 [3]	0:23.64 [3]	0:12.19 [3]	1.73L	-1
		Margaret Collett		1000-800	400-200		(0:17.26)	(0:12.05)	(0:12.00)	(0:11.65)	(0:11.45)	(0:12.19)		
6	7	THREE RINGS	7	65.9	0:11.33	0:26.62	1:16.63	0:59.02 [6]	0:46.99 [5]	0:34.95 [7]	0:23.30 [7]	0:11.97 [7]	1.95L	+5
		Rochelle Milnes		800-600	400-200		(0:17.61)	(0:12.03)	(0:12.04)	(0:11.65)	(0:11.33)	(0:11.97)		
7	12	SUPER ALANA	5	63.8	0:11.49	0:26.05	1:16.66	0:59.74 [1]	0:47.62 [1]	0:35.58 [1]	0:23.91 [1]	0:12.42 [1]	2.14L	+1
		Jake Toeroek		800-600	400-200		(0:16.92)	(0:12.12)	(0:12.04)	(0:11.67)	(0:11.49)	(0:12.42)		
8	3	STAR SIRIUS	10	66.7	0:11.07	0:26.96	1:16.68	0:58.72 [11]	0:46.58 [11]	0:34.62 [11]	0:22.95 [11]	0:11.88 [9]	2.27L	+6
		Felicity Atkinson		800-600	400-200		(0:17.96)	(0:12.14)	(0:11.96)	(0:11.67)	(0:11.07)	(0:11.88)		
9	6	TALKIN' ITALIAN	8	64.9	0:11.39	0:26.80	1:17.00	0:59.30 [8]	0:47.10 [9]	0:35.11 [10]	0:23.43 [10]	0:12.04 [11]	4.28L	+5
		Justin Potter		800-600	400-200		(0:17.70)	(0:12.20)	(0:11.99)	(0:11.68)	(0:11.39)	(0:12.04)		
10	5	THISISMYTURF	4	63.0	0:11.66	0:26.39	1:17.19	0:59.89 [4]	0:47.80 [4]	0:35.84 [4]	0:24.06 [5]	0:12.40 [8]	5.55L	+4
		Jacob Opperman		800-600	400-200		(0:17.30)	(0:12.09)	(0:11.96)	(0:11.78)	(0:11.66)	(0:12.40)		

Scratched: Bangerang Redback (#8), Beauty Rising (#10), Walk Of Fame (#14), Invertational (#15), Deficit (#16)

Report Created: Sat 28 June 2025 16:03:34 GMT+10 (Note: Timing is based on positional data)

[] Position in running at each section and finish

-:--.- No data available at this section NA No data available

Background shading for fastest section

Saddle cloth number

DNF Did not finish

DNT Did not track





Race 7: Festival Hire Handicap - 1250m

28 June 2025 - 3:12PM

Track Rating: Soft 6, Weather: Overcast, Rail Position: True



	ection eld Time	s						Overall 1:16.33 (0:16.93)	L1000 0:59.40 (0:12.12)	L800 0:47.28 (0:12.04)	L600 0:35.24 (0:11.67)	L400 0:23.56 (0:11.49)	L200 0:12.08 (0:12.08)		
P	osition	#	Horse/Jockey	Barrier	Top Speed [km/h]	Fastest Section	First 400m							Margin	Distance Travelled From Winner [m]
	11	11	NOBLE STYLE	6	64.0	0:11.68	0:26.19	1:17.28	1:00.26 [2]	0:48.12 [2]	0:36.13 [2]	0:24.43 [2]	0:12.75 [4]	6.13L	+4
			Linda Meech		1000-800	400-200		(0:17.02)	(0:12.14)	(0:11.99)	(0:11.70)	(0:11.68)	(0:12.75)		

Scratched: Bangerang Redback (#8), Beauty Rising (#10), Walk Of Fame (#14), Invertational (#15), Deficit (#16)

Report Created: Sat 28 June 2025 16:03:34 GMT+10 (Note: Timing is based on positional data)

[] Position in running at each section and finish
-:--- No data available at this section

-.-- No data available at A No data available

Background shading for fastest section

Saddle cloth number

DNF Did not finish

DNT Did not track



Horse/Jockey Name	METRICAL/Jason Holder
Finish Rank	1
Fastest Section Time (Section)	0:11.37 (L200)
Top Speed [km/h] (Section)	64.7 (L800)
Race State	Finished



Race 7: Festival Hire Handicap - 1250m

L400



28 June 2025 - 3:12PM

Track Rating: Soft 6, Weather: Overcast, Rail Position: True

Section	Overall	L1000	L800	L600	L400	L200
Section Times	1:16.33[1] (0:17.65)	0:58.68[7] (0:12.00)	0:46.68[7] (0:11.94)	0:34.74[6] (0:11.60)	0:23.14[6] (0:11.37)	0:11.77[5] (0:11.77)
Average Speed [km/h]	51.1	60.1	60.3	62.4	63.8	61.1
Top Speed [km/h]	61.7	61.8	60.8	64.7	64.5	63.8
Avg. Dist. to Rail [m]	0.7	0.4	0.2	1.2	3.4	5.9
Avg. Stride Freq. [Hz]	2.2	2.3	2.2	2.3	2.3	2.3
Avg. Stride Length [m]	6.5	7.2	7.3	7.5	7.7	7.4



L600

L800



L1000

] Ranking at each section and finish

Overall

:--.- No data available at this section

NA No data available



Horse/Jockey Name	DELIGHTFUL SHECKY/Matthew Chadwick
Finish Rank	2
Fastest Section Time (Section)	0:11.14 (L200)
Top Speed [km/h] (Section)	66.4 (L600)
Race State	Finished



Race 7: Festival Hire Handicap - 1250m

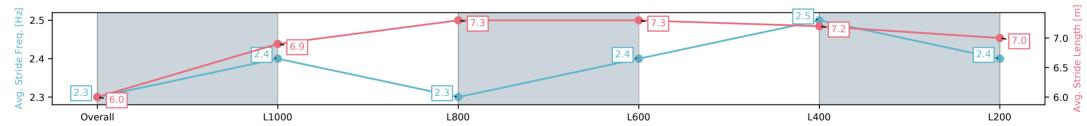
28 June 2025 - 3:12PM



Track Rating: Soft 6, Weather: Overcast, Rail Position: True

Section	Overall	L1000	L800	L600	L400	L200
Section Times	1:16.40[2] (0:17.71)	0:58.69[9] (0:12.14)	0:46.55[8] (0:11.92)	0:34.63[8] (0:11.67)	0:22.96[9] (0:11.14)	0:11.82[6] (0:11.82)
Average Speed [km/h]	50.9	60.6	61.0	63.3	65.2	61.0
Top Speed [km/h]	61.4	61.6	62.3	66.1	66.4	63.7
Avg. Dist. to Rail [m]	8.4	3.9	3.9	4.5	4.4	6.3
Avg. Stride Freq. [Hz]	2.3	2.4	2.3	2.4	2.5	2.4
Avg. Stride Length [m]	6.0	6.9	7.3	7.3	7.2	7.0







[] Ranking at each section and finish

:--.- No data available at this section



Horse/Jockey Name	MERCHANT BOSS/Ben Price
Finish Rank	3
Fastest Section Time (Section)	0:11.25 (L200)
Top Speed [km/h] (Section)	65.1 (L600)
Race State	Finished



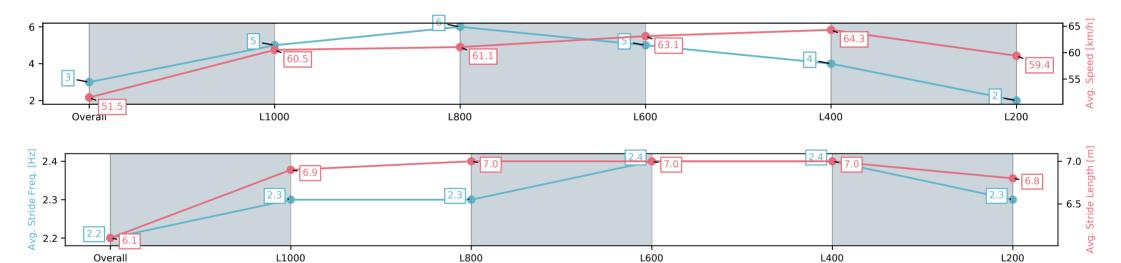
Race 7: Festival Hire Handicap - 1250m

28 June 2025 - 3:12PM



Track Rating: Soft 6, Weather: Overcast, Rail Position: True

Section	Overall	L1000	L800	L600	L400	L200
Section Times	1:16.47[3] (0:17.52)	0:58.95[5] (0:12.12)	0:46.83[6] (0:11.87)	0:34.96[5] (0:11.56)	0:23.39[4] (0:11.25)	0:12.14[2] (0:12.14)
Average Speed [km/h]	51.5	60.5	61.1	63.1	64.3	59.4
Top Speed [km/h]	61.5	61.6	61.3	64.6	65.1	63.2
Avg. Dist. to Rail [m]	7.7	3.8	2.7	2.6	3.0	3.8
Avg. Stride Freq. [Hz]	2.2	2.3	2.3	2.4	2.4	2.3
Avg. Stride Length [m]	6.1	6.9	7.0	7.0	7.0	6.8





Ranking at each section and finish

No data available at this section

NA No data available



Page 5/13

Horse/Jockey Name	EXTRA HOT/Lachlan Neindorf
Finish Rank	4
Fastest Section Time (Section)	0:11.39 (L200)
Top Speed [km/h] (Section)	64.0 (L600)
Pace State	Finished



Race 7: Festival Hire Handicap - 1250m

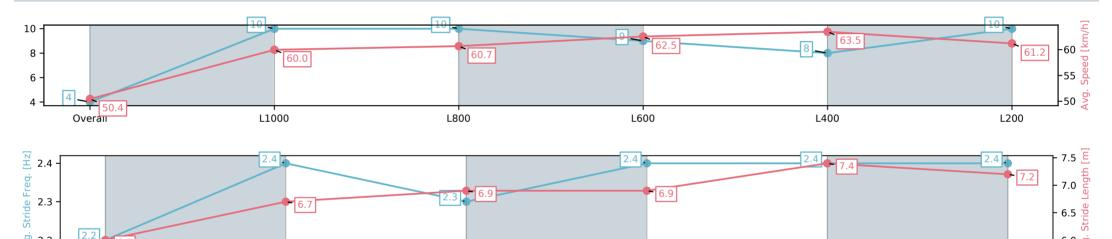
28 June 2025 - 3:12PM



L400



Section	Overall	L1000	L800	L600	L400	L200
Section Times	1:16.59[4] (0:17.85)	0:58.74[10] (0:12.09)	0:46.65[10] (0:11.91)	0:34.74[9] (0:11.59)	0:23.15[8] (0:11.39)	0:11.76[10] (0:11.76)
Average Speed [km/h]	50.4	60.0	60.7	62.5	63.5	61.2
Top Speed [km/h]	59.8	61.3	60.9	63.8	64.0	63.5
Avg. Dist. to Rail [m]	2.2	1.3	1.1	1.4	2.4	4.1
Avg. Stride Freq. [Hz]	2.2	2.4	2.3	2.4	2.4	2.4
Avg. Stride Length [m]	6.0	6.7	6.9	6.9	7.4	7.2



L600

L800



L1000

[] Ranking at each section and finish

:--.- No data available at this section

Overall

NA No data available



Horse/Jockey Name	LONRODEX/Margaret Collett
Finish Rank	5
Fastest Section Time (Section)	0:11.45 (L200)
Top Speed [km/h] (Section)	64.0 (L800)
Race State	Finished



Race 7: Festival Hire Handicap - 1250m

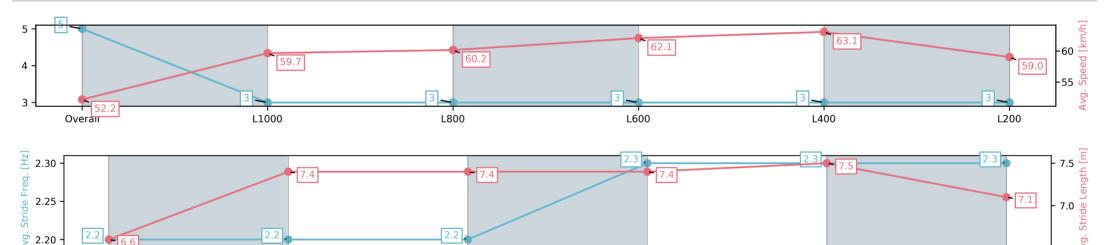
28 June 2025 - 3:12PM



L400



Section	Overall	L1000	L800	L600	L400	L200
Section Times	1:16.60[5] (0:17.26)	0:59.34[3] (0:12.05)	0:47.29[3] (0:12.00)	0:35.29[3] (0:11.65)	0:23.64[3] (0:11.45)	0:12.19[3] (0:12.19)
Average Speed [km/h]	52.2	59.7	60.2	62.1	63.1	59.0
Top Speed [km/h]	61.2	61.1	60.6	64.0	63.6	61.7
Avg. Dist. to Rail [m]	1.7	0.3	0.5	1.0	1.1	0.9
Avg. Stride Freq. [Hz]	2.2	2.2	2.2	2.3	2.3	2.3
Avg. Stride Length [m]	6.6	7.4	7.4	7.4	7.5	7.1



L600

L800



L1000

] Ranking at each section and finish

Overall

:--.- No data available at this section

NA No data available



Horse/Jockey Name	THREE RINGS/Rochelle Milnes
Finish Rank	6
Fastest Section Time (Section)	0:11.33 (L200)
Top Speed [km/h] (Section)	65.9 (L600)
Race State	Finished



Race 7: Festival Hire Handicap - 1250m

28 June 2025 - 3:12PM



L400



Section	Overall	L1000	L800	L600	L400	L200
Section Times	1:16.63[6] (0:17.61)	0:59.02[6] (0:12.03)	0:46.99[5] (0:12.04)	0:34.95[7] (0:11.65)	0:23.30[7] (0:11.33)	0:11.97[7] (0:11.97)
Average Speed [km/h]	51.2	60.1	60.2	62.8	64.1	60.2
Top Speed [km/h]	61.6	61.8	60.9	65.8	65.9	62.2
Avg. Dist. to Rail [m]	3.7	1.0	1.9	3.0	4.2	6.0
Avg. Stride Freq. [Hz]	2.3	2.3	2.3	2.4	2.5	2.4
Avg. Stride Length [m]	6.1	7.2	7.3	7.3	7.3	7.1



L600

L800



L1000

Ranking at each section and finish

:--.- No data available at this section

Overall

NA No data available



Horse/Jockey Name	SUPER ALANA/Jake Toeroek
Finish Rank	7
Fastest Section Time (Section)	0:11.49 (L200)
Top Speed [km/h] (Section)	63.8 (L600)
Race State	Finished



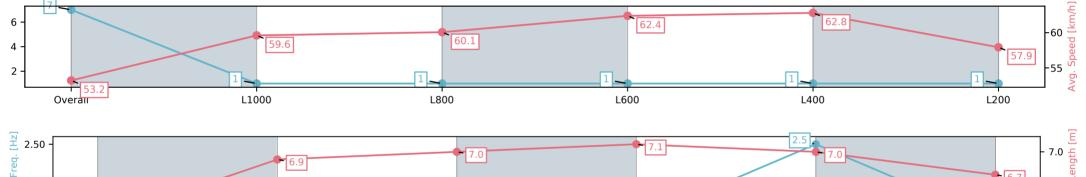
Race 7: Festival Hire Handicap - 1250m

28 June 2025 - 3:12PM



Track Rating: Soft 6, Weather: Overcast, Rail Position: True

Section	Overall	L1000	L800	L600	L400	L200
Section Times	1:16.66[7] (0:16.92)	0:59.74[1] (0:12.12)	0:47.62[1] (0:12.04)	0:35.58[1] (0:11.67)	0:23.91[1] (0:11.49)	0:12.42[1] (0:12.42)
Average Speed [km/h]	53.2	59.6	60.1	62.4	62.8	57.9
Top Speed [km/h]	62.6	60.8	61.0	63.5	63.8	61.8
Avg. Dist. to Rail [m]	3.2	0.9	1.7	1.9	0.9	1.7
Avg. Stride Freq. [Hz]	2.4	2.4	2.4	2.4	2.5	2.4
Avg. Stride Length [m]	6.1	6.9	7.0	7.1	7.0	6.7







Ranking at each section and finish

:--.- No data available at this section



Horse/Jockey Name	STAR SIRIUS/Felicity Atkinson
Finish Rank	8
Fastest Section Time (Section)	0:11.07 (L200)
Top Speed [km/h] (Section)	66.7 (L600)
Race State	Finished



Race 7: Festival Hire Handicap - 1250m

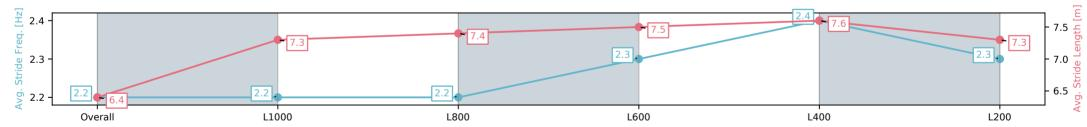
28 June 2025 - 3:12PM



Track Rating: Soft 6, Weather: Overcast, Rail Position: True

Section	Overall	L1000	L800	L600	L400	L200
Section Times	1:16.68[8] (0:17.96)	0:58.72[11] (0:12.14)	0:46.58[11] (0:11.96)	0:34.62[11] (0:11.67)	0:22.95[11] (0:11.07)	0:11.88[9] (0:11.88)
Average Speed [km/h]	50.2	60.0	60.6	62.6	65.7	60.6
Top Speed [km/h]	61.2	63.6	61.8	65.2	66.7	64.4
Avg. Dist. to Rail [m]	6.9	2.5	2.3	2.6	5.9	8.5
Avg. Stride Freq. [Hz]	2.2	2.2	2.2	2.3	2.4	2.3
Avg. Stride Length [m]	6.4	7.3	7.4	7.5	7.6	7.3







Ranking at each section and finish

:--.- No data available at this section



Horse/Jockey Name	TALKIN' ITALIAN/Justin Potter
Finish Rank	9
Fastest Section Time (Section)	0:11.39 (L200)
Top Speed [km/h] (Section)	64.9 (L600)
Race State	Finished



Race 7: Festival Hire Handicap - 1250m

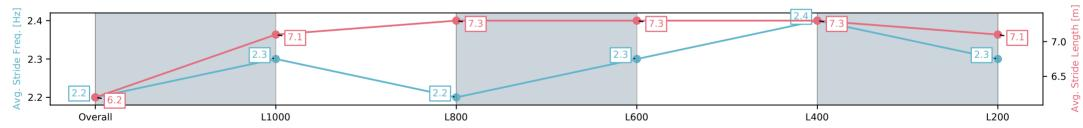
28 June 2025 - 3:12PM



Track Rating: Soft 6, Weather: Overcast, Rail Position: True

Section	Overall	L1000	L800	L600	L400	L200
Section Times	1:17.00[9] (0:17.70)	0:59.30[8] (0:12.20)	0:47.10[9] (0:11.99)	0:35.11[10] (0:11.68)	0:23.43[10] (0:11.39)	0:12.04[11] (0:12.04)
Average Speed [km/h]	50.9	59.8	60.4	62.4	63.7	59.8
Top Speed [km/h]	61.4	61.4	61.2	64.0	64.9	63.6
Avg. Dist. to Rail [m]	6.0	2.5	2.3	2.4	5.4	7.6
Avg. Stride Freq. [Hz]	2.2	2.3	2.2	2.3	2.4	2.3
Avg. Stride Length [m]	6.2	7.1	7.3	7.3	7.3	7.1







Ranking at each section and finish

:--.- No data available at this section



Horse/Jockey Name	THISISMYTURF/Jacob Opperman
Finish Rank	10
Fastest Section Time (Section)	0:11.66 (L200)
Top Speed [km/h] (Section)	63.0 (L600)
Race State	Finished



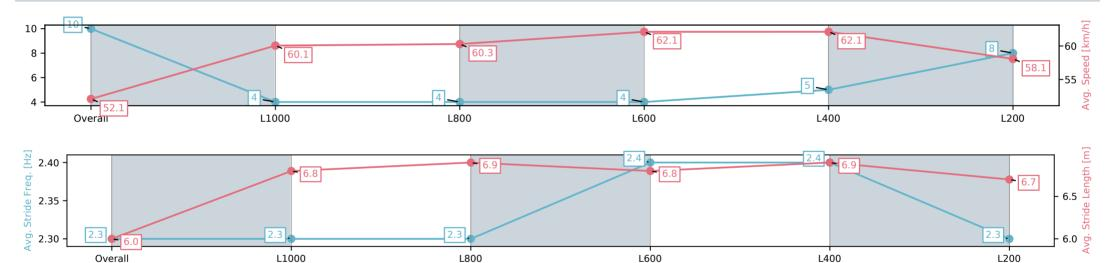
Race 7: Festival Hire Handicap - 1250m

28 June 2025 - 3:12PM



Track Rating: Soft 6, Weather: Overcast, Rail Position: True

Section	Overall	L1000	L800	L600	L400	L200
Section Times	1:17.19[10] (0:17.30)	0:59.89[4] (0:12.09)	0:47.80[4] (0:11.96)	0:35.84[4] (0:11.78)	0:24.06[5] (0:11.66)	0:12.40[8] (0:12.40)
Average Speed [km/h]	52.1	60.1	60.3	62.1	62.1	58.1
Top Speed [km/h]	61.5	61.3	60.5	62.8	63.0	61.2
Avg. Dist. to Rail [m]	3.2	1.6	1.0	2.3	3.6	4.9
Avg. Stride Freq. [Hz]	2.3	2.3	2.3	2.4	2.4	2.3
Avg. Stride Length [m]	6.0	6.8	6.9	6.8	6.9	6.7



L800



L1000

Ranking at each section and finish

Overall

No data available at this section

No data available



Horse/Jockey Name	NOBLE STYLE/Linda Meech
Finish Rank	11
Fastest Section Time (Section)	0:11.68 (L200)
Top Speed [km/h] (Section)	64.0 (L800)
Race State	Finished



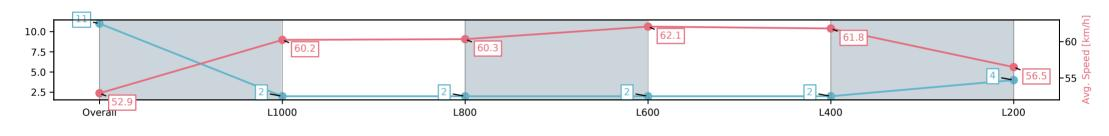
Race 7: Festival Hire Handicap - 1250m

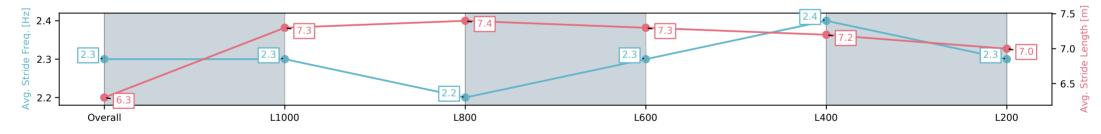
28 June 2025 - 3:12PM





Section	Overall	L1000	L800	L600	L400	L200
Section Times	1:17.28[11] (0:17.02)	1:00.26[2] (0:12.14)	0:48.12[2] (0:11.99)	0:36.13[2] (0:11.70)	0:24.43[2] (0:11.68)	0:12.75[4] (0:12.75)
Average Speed [km/h]	52.9	60.2	60.3	62.1	61.8	56.5
Top Speed [km/h]	62.2	61.2	60.9	64.0	63.3	59.6
Avg. Dist. to Rail [m]	5.2	2.8	1.9	1.4	2.0	2.7
Avg. Stride Freq. [Hz]	2.3	2.3	2.2	2.3	2.4	2.3
Avg. Stride Length [m]	6.3	7.3	7.4	7.3	7.2	7.0







[] Ranking at each section and finish

:--.- No data available at this section

