

## Race 4: Sportsbet Same Race Multi Handicap - 1000m

28 June 2025 - 1:19PM

Track Rating: Soft 6, Weather: Overcast, Rail Position: True



Section Field Time	s						Overall 0:58.47 (0:13.62)	L800 0:44.85 (0:10.90)	L600 0:33.95 (0:11.14)	L400 0:22.81 (0:10.90)	L200 0:11.90 (0:11.90)		
Position	#	Horse/Jockey	Barrier	Top Speed [km/h]	Fastest Section	First 400m						Margin	Distance Travelled From Winner [m]
1	2	SIR NOW	8	72.5	0:10.70	0:24.71	0:58.47	0:44.46 [6]	0:33.76 [3]	0:22.67 [4]	0:11.70 [2]	0:58.47	
		Margaret Collett		1000-800	800-600		(0:14.01)	(0:10.70)	(0:11.09)	(0:10.97)	(0:11.70)		
2	1	BEAST MODE	6	67.7	0:10.86	0:24.61	0:58.51	0:44.76 [2]	0:33.90 [2]	0:22.85 [1]	0:11.95 [1]	0.25L	-6
		Rochelle Milnes		600-400	800-600		(0:13.75)	(0:10.86)	(0:11.05)	(0:10.90)	(0:11.95)		
3	6	FICKLE	2	68.3	0:10.90	0:24.52	0:58.82	0:45.20 [1]	0:34.30 [1]	0:23.15 [2]	0:11.98 [3]	2.25L	-6
		Linda Meech		1000-800	800-600		(0:13.62)	(0:10.90)	(0:11.15)	(0:11.17)	(0:11.98)		
4	5	LINGANI	4	67.7	0:10.88	0:25.08	0:58.89	0:44.69 [8]	0:33.81 [8]	0:22.69 [9]	0:11.48 [8]	2.69L	-3
		Lachlan Neindorf		1000-800	800-600		(0:14.20)	(0:10.88)	(0:11.12)	(0:11.21)	(0:11.48)		
5	9	KOMACHI	1	68.3	0:10.77	0:25.23	0:58.92	0:44.46 [9]	0:33.69 [9]	0:22.74 [8]	0:11.63 [7]	2.9L	-7
		Ben Price		1000-800	800-600		(0:14.46)	(0:10.77)	(0:10.95)	(0:11.11)	(0:11.63)		
6	8	RATTLE AND BANG	5	67.8	0:10.88	0:24.78	0:59.09	0:45.19 [5]	0:34.31 [6]	0:23.19 [5]	0:11.98 [5]	4.02L	-7
		Sheridan Clarke		1000-800	800-600		(0:13.90)	(0:10.88)	(0:11.12)	(0:11.21)	(0:11.98)		
7	11	KOVA	7	67.7	0:10.88	0:24.73	0:59.13	0:45.28 [3]	0:34.40 [4]	0:23.19 [6]	0:12.01 [6]	4.23L	-4
		Caitlin Tootell		1000-800	800-600		(0:13.85)	(0:10.88)	(0:11.21)	(0:11.18)	(0:12.01)		
8	10	THE GOV	3	67.8	0:10.85	0:24.73	0:59.14	0:45.26 [4]	0:34.41 [5]	0:23.37 [3]	0:12.11 [4]	4.31L	-9
		Felicity Atkinson		1000-800	800-600		(0:13.88)	(0:10.85)	(0:11.04)	(0:11.26)	(0:12.11)		
9	12	GRAND HOST	9	70.6	0:10.87	0:25.07	0:59.40	0:45.20 [7]	0:34.33 [7]	0:23.24 [7]	0:11.78 [9]	6.01L	-1
		Jessica Tzaferis		1000-800	800-600		(0:14.20)	(0:10.87)	(0:11.09)	(0:11.46)	(0:11.78)		

Scratched: Favourite Child (#3), Big Me (#4), Sixteen Reasons (#7)

Report Created: Sat 28 June 2025 14:16:26 GMT+10 (Note: Timing is based on positional data)

[] Position in running at each section and finish ----- No data available at this section

NA No data available

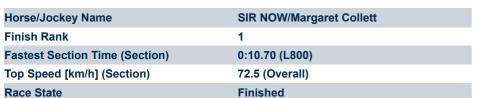
Background shading for fastest section

# Saddle cloth number

DNF Did not finish

**DNT** Did not track








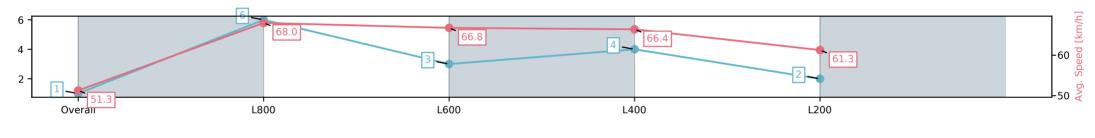
Race 4: Sportsbet Same Race Multi Handicap - 1000m

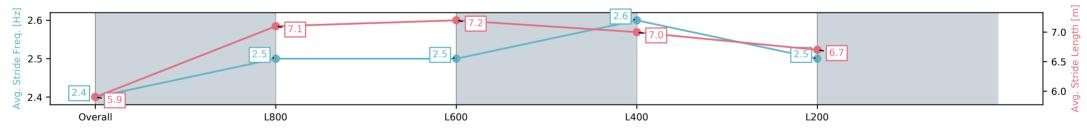
28 June 2025 - 1:19PM





Section	Overall	L800	L600	L400	L200
Section Times	0:58.47[1] (0:14.01)	0:44.46[6] (0:10.70)	0:33.76[3] (0:11.09)	0:22.67[4] (0:10.97)	0:11.70[2] (0:11.70)
Average Speed [km/h]	51.3	68.0	66.8	66.4	61.3
Top Speed [km/h]	66.4	72.5	67.8	67.7	63.9
Avg. Dist. to Rail [m]	7.5	3.8	5.1	5.4	5.7
Avg. Stride Freq. [Hz]	2.4	2.5	2.5	2.6	2.5
Avg. Stride Length [m]	5.9	7.1	7.2	7.0	6.7







[] Ranking at each section and finish

:--.- No data available at this section

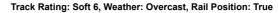


Horse/Jockey Name	BEAST MODE/Rochelle Milnes
Finish Rank	2
Fastest Section Time (Section)	0:10.86 (L800)
Top Speed [km/h] (Section)	67.7 (L600)
Race State	Finished



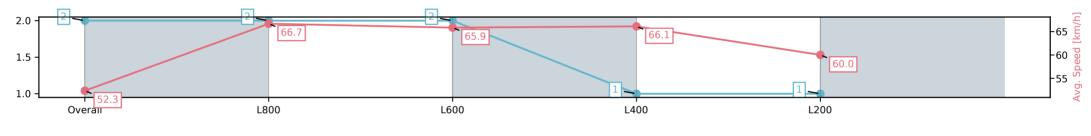
Race 4: Sportsbet Same Race Multi Handicap - 1000m

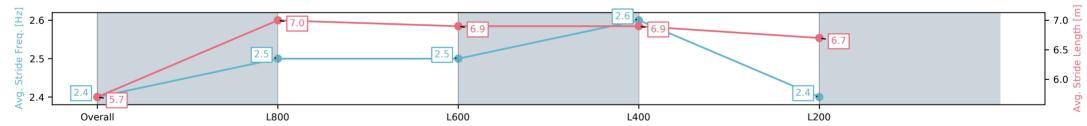
28 June 2025 - 1:19PM





Section	Overall	L800	L600	L400	L200
Section Times	0:58.51[2] (0:13.75)	0:44.76[2] (0:10.86)	0:33.90[2] (0:11.05)	0:22.85[1] (0:10.90)	0:11.95[1] (0:11.95)
Average Speed [km/h]	52.3	66.7	65.9	66.1	60.0
Top Speed [km/h]	66.8	67.4	67.3	67.7	64.1
Avg. Dist. to Rail [m]	5.9	2.6	1.8	1.7	3.8
Avg. Stride Freq. [Hz]	2.4	2.5	2.5	2.6	2.4
Avg. Stride Length [m]	5.7	7.0	6.9	6.9	6.7





Report Created: Sat 28 June 2025 14:16:28 GMT+10 (Note: Timing is based on positional data)

Ranking at each section and finish

:--.- No data available at this section



Horse/Jockey Name	FICKLE/Linda Meech
Finish Rank	3
Fastest Section Time (Section)	0:10.90 (L800)
Top Speed [km/h] (Section)	68.3 (Overall)
Race State	Finished



Race 4: Sportsbet Same Race Multi Handicap - 1000m

28 June 2025 - 1:19PM

Track Rating: Soft 6, Weather: Overcast, Rail Position: True



Section	Overall	L800	L600	L400	L200
Section Times	0:58.82[3] (0:13.62)	0:45.20[1] (0:10.90)	0:34.30[1] (0:11.15)	0:23.15[2] (0:11.17)	0:11.98[3] (0:11.98)
Average Speed [km/h]	52.9	66.3	65.4	64.8	59.7
Top Speed [km/h]	68.3	67.1	66.2	65.9	62.6
Avg. Dist. to Rail [m]	4.6	2.2	2.2	2.5	3.8
Avg. Stride Freq. [Hz]	2.4	2.6	2.6	2.6	2.5
Avg. Stride Length [m]	6.0	6.9	6.8	6.6	6.3



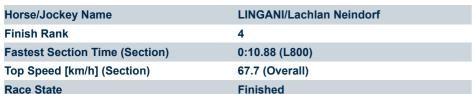




Ranking at each section and finish

:--.- No data available at this section







Race 4: Sportsbet Same Race Multi Handicap - 1000m

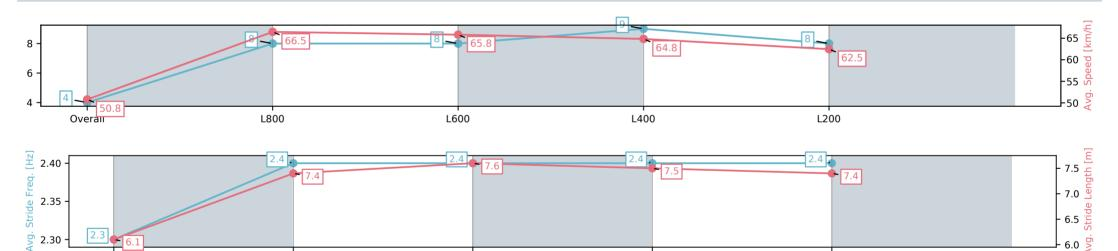
28 June 2025 - 1:19PM

Track Rating: Soft 6, Weather: Overcast, Rail Position: True

L200



Section Overall L800 L600	L400	L200
2000		
Section Times     0:58.89[4]     0:44.69[8]     0:33.81[8]       (0:14.20)     (0:10.88)     (0:11.12)	0:22.69[9] (0:11.21)	0:11.48[8] (0:11.48)
Average Speed [km/h] 50.8 66.5 65.8	64.8	62.5
Top Speed [km/h] 66.9 67.7 67.0	66.0	64.3
Avg. Dist. to Rail [m] 5.7 2.6 2.9	6.2	9.0
Avg. Stride Freq. [Hz] 2.3 2.4 2.4	2.4	2.4
Avg. Stride Length [m] 6.1 7.4 7.6	7.5	7.4



L400

L600



L800

Ranking at each section and finish

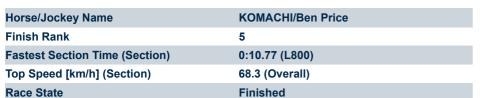
Overall

No data available at this section

No data available



Page 5/10





Race 4: Sportsbet Same Race Multi Handicap - 1000m

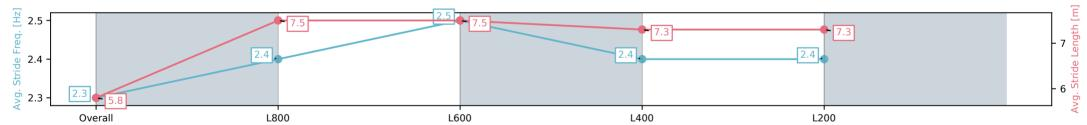
28 June 2025 - 1:19PM





Section	Overall	L800	L600	L400	L200
Section Times	0:58.92[5] (0:14.46)	0:44.46[9] (0:10.77)	0:33.69[9] (0:10.95)	0:22.74[8] (0:11.11)	0:11.63[7] (0:11.63)
Average Speed [km/h]	49.8	67.0	66.2	65.0	61.8
Top Speed [km/h]	66.5	68.3	67.4	66.4	64.2
Avg. Dist. to Rail [m]	3.1	1.3	1.2	1.9	3.2
Avg. Stride Freq. [Hz]	2.3	2.4	2.5	2.4	2.4
Avg. Stride Length [m]	5.8	7.5	7.5	7.3	7.3





Report Created: Sat 28 June 2025 14:16:31 GMT+10 (Note: Timing is based on positional data)

Ranking at each section and finish

:--.- No data available at this section



Horse/Jockey Name	RATTLE AND BANG/Sheridan Clarke
Finish Rank	6
Fastest Section Time (Section)	0:10.88 (L800)
Top Speed [km/h] (Section)	67.8 (Overall)
Race State	Finished



Race 4: Sportsbet Same Race Multi Handicap - 1000m

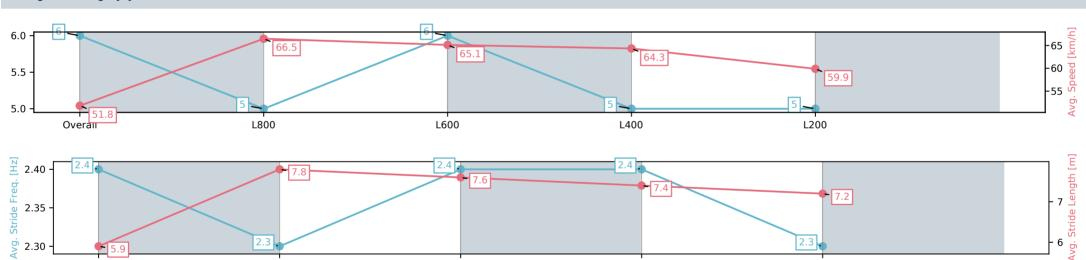
28 June 2025 - 1:19PM

L200

Track Rating: Soft 6, Weather: Overcast, Rail Position: True



Section	Overall	L800	L600	L400	L200
Section Times	0:59.09[6] (0:13.90)	0:45.19[5] (0:10.88)	0:34.31[6] (0:11.12)	0:23.19[5] (0:11.21)	0:11.98[5] (0:11.98)
Average Speed [km/h]	51.8	66.5	65.1	64.3	59.9
Top Speed [km/h]	67.8	67.8	65.9	65.3	63.2
Avg. Dist. to Rail [m]	5.9	2.2	1.1	1.4	3.7
Avg. Stride Freq. [Hz]	2.4	2.3	2.4	2.4	2.3
Avg. Stride Length [m]	5.9	7.8	7.6	7.4	7.2



L400

L600



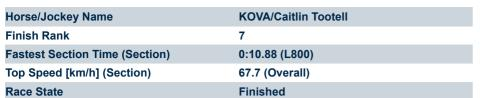
L800

] Ranking at each section and finish

Overall

:--.- No data available at this section








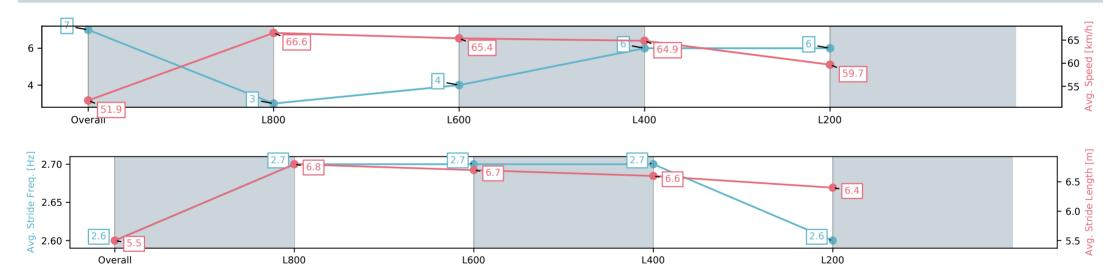
Race 4: Sportsbet Same Race Multi Handicap - 1000m

28 June 2025 - 1:19PM





Section	Overall	L800	L600	L400	L200
Section Times	0:59.13[7] (0:13.85)	0:45.28[3] (0:10.88)	0:34.40[4] (0:11.21)	0:23.19[6] (0:11.18)	0:12.01[6] (0:12.01)
Average Speed [km/h]	51.9	66.6	65.4	64.9	59.7
Top Speed [km/h]	66.5	67.7	66.3	66.3	62.8
Avg. Dist. to Rail [m]	6.9	3.5	3.0	4.6	7.2
Avg. Stride Freq. [Hz]	2.6	2.7	2.7	2.7	2.6
Avg. Stride Length [m]	5.5	6.8	6.7	6.6	6.4





Ranking at each section and finish

No data available at this section

No data available NA



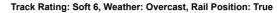
Page 8/10

Horse/Jockey Name	THE GOV/Felicity Atkinson		
Finish Rank	8		
Fastest Section Time (Section)	0:10.85 (L800)		
Top Speed [km/h] (Section)	67.8 (Overall)		
Race State	Finished		



Race 4: Sportsbet Same Race Multi Handicap - 1000m

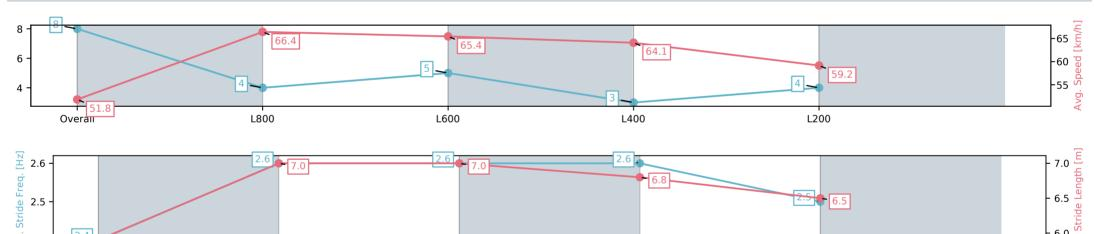
28 June 2025 - 1:19PM



L200



Section	Overall	L800	L600	L400	L200
Section Times	0:59.14[8] (0:13.88)	0:45.26[4] (0:10.85)	0:34.41[5] (0:11.04)	0:23.37[3] (0:11.26)	0:12.11[4] (0:12.11)
Average Speed [km/h]	51.8	66.4	65.4	64.1	59.2
Top Speed [km/h]	66.6	67.8	66.6	65.7	62.4
Avg. Dist. to Rail [m]	4.1	0.7	0.6	1.4	2.0
Avg. Stride Freq. [Hz]	2.4	2.6	2.6	2.6	2.5
Avg. Stride Length [m]	5.9	7.0	7.0	6.8	6.5



L400

L600



L800

] Ranking at each section and finish

:--.- No data available at this section

Overall

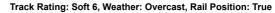


Horse/Jockey Name	GRAND HOST/Jessica Tzaferis		
Finish Rank	9		
Fastest Section Time (Section)	0:10.87 (L800)		
Top Speed [km/h] (Section)	70.6 (Overall)		
Race State	Finished		



Race 4: Sportsbet Same Race Multi Handicap - 1000m

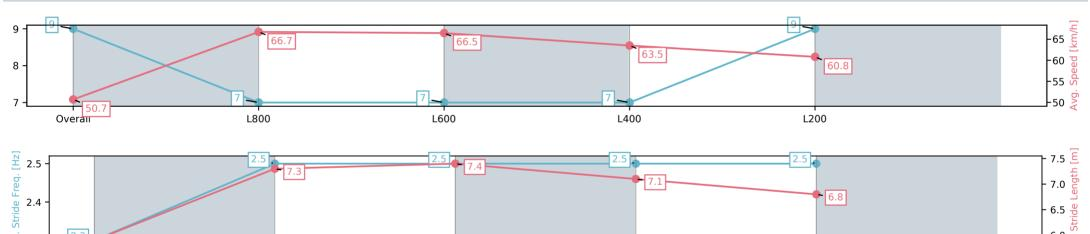
28 June 2025 - 1:19PM



L200



Section	Overall	L800	L600	L400	L200
Section Times	0:59.40[9] (0:14.20)	0:45.20[7] (0:10.87)	0:34.33[7] (0:11.09)	0:23.24[7] (0:11.46)	0:11.78[9] (0:11.78)
Average Speed [km/h]	50.7	66.7	66.5	63.5	60.8
Top Speed [km/h]	68.5	70.6	67.5	65.4	63.2
Avg. Dist. to Rail [m]	8.6	3.7	3.9	6.9	8.5
Avg. Stride Freq. [Hz]	2.3	2.5	2.5	2.5	2.5
Avg. Stride Length [m]	5.9	7.3	7.4	7.1	6.8



L400

L600



L800

Ranking at each section and finish

:--.- No data available at this section

Overall

