

Section

Morphettville-Professional-2025-06-21

Race 5: The Fotobase Group Handicap - 1200m

21 June 2025 - 1:53PM

Track Rating: Soft 6, Weather: Fine, Rail Position: +13m 1200m-W/Post, +8m Remainder.

Sectional 617 m

Overall

L1000

L800



L200

L600

L400

	eld Times						1:11.68 (0:14.09)	0:57.59 (0:10.77)	0:46.82 (0:11.20)	0:35.62 (0:11.48)	0:24.14 (0:11.83)	0:12.31 (0:12.31)		
Position	#	Horse/Jockey	Barrier	Top Speed [km/h]	Fastest Section	First 400m							Margin	Distance Travelled From Winner [m]
1	7	FAST BUBBLES	9	67.1	0:10.94	0:25.55	1:11.68	0:57.07 [8]	0:46.13 [9]	0:34.75 [10]	0:23.41 [10]	0:12.04 [3]	1:11.68	
		Jake Toeroek		1200-1000	1000-800		(0:14.61)	(0:10.94)	(0:11.38)	(0:11.34)	(0:11.37)	(0:12.04)		
2	9	PURFECT LINE	8	67.0	0:10.99	0:25.43	1:11.94	0:57.50 [6]	0:46.51 [7]	0:35.13 [8]	0:23.68 [8]	0:12.29 [4]	1.66L	+2
		Taylor Johnstone		1200-1000	1000-800		(0:14.44)	(0:10.99)	(0:11.38)	(0:11.45)	(0:11.39)	(0:12.28)		
3	4	SIGN FROM ABOVE	10	68.9	0:10.61	0:24.97	1:12.02	0:57.66 [5]	0:47.05 [3]	0:35.90 [2]	0:24.48 [1]	0:12.66 [1]	2.18L	+2
		Lachlan Neindorf		1200-1000	1000-800		(0:14.36)	(0:10.61)	(0:11.15)	(0:11.42)	(0:11.82)	(0:12.66)		
4	8	SHARENDIPITY	3	69.0	0:10.76	0:25.20	1:12.04	0:57.60 [7]	0:46.84 [6]	0:35.72 [5]	0:24.23 [5]	0:12.52 [2]	2.3L	+2
		Jason Holder		1200-1000	1000-800		(0:14.44)	(0:10.76)	(0:11.12)	(0:11.49)	(0:11.71)	(0:12.52)		
5	6	HIGH ON SUGAR	11	66.6	0:10.89	0:25.71	1:12.18	0:57.36 [11]	0:46.47 [10]	0:35.10 [11]	0:23.75 [11]	0:12.25 [11]	3.14L	+1
		Rochelle Milnes		1200-1000	1000-800		(0:14.82)	(0:10.89)	(0:11.37)	(0:11.35)	(0:11.50)	(0:12.25)		
6	5	TIZ TIME	4	67.9	0:10.78	0:25.43	1:12.23	0:57.58 [10]	0:46.80 [8]	0:35.54 [7]	0:24.19 [7]	0:12.56 [5]	3.44L	+0
		Manoel Nunes		1200-1000	1000-800		(0:14.65)	(0:10.78)	(0:11.26)	(0:11.35)	(0:11.63)	(0:12.56)		
7	13	IMPENDING DIAMOND	5	65.9	0:11.06	0:25.71	1:12.35	0:57.70 [9]	0:46.64 [11]	0:35.50 [9]	0:24.09 [9]	0:12.46 [10]	4.23L	+1
		Zoe Lloyd		1000-800	1000-800		(0:14.65)	(0:11.06)	(0:11.14)	(0:11.41)	(0:11.63)	(0:12.46)		
8	1	BIT OF A REBEL	7	67.7	0:10.83	0:25.13	1:12.42	0:58.12 [3]	0:47.29 [5]	0:35.96 [6]	0:24.40 [6]	0:12.67 [7]	4.65L	+3
		Felicity Atkinson		1200-1000	1000-800		(0:14.30)	(0:10.83)	(0:11.33)	(0:11.56)	(0:11.73)	(0:12.67)		
9	10	ALOHA BLUE	1	67.5	0:10.79	0:25.12	1:12.70	0:58.37 [4]	0:47.58 [4]	0:36.49 [4]	0:24.90 [4]	0:12.94 [8]	6.42L	+1
		Justin Potter		1200-1000	1000-800		(0:14.33)	(0:10.79)	(0:11.09)	(0:11.59)	(0:11.96)	(0:12.94)		
10	17	STRETFORD END	6	67.7	0:10.81	0:24.95	1:12.99	0:58.85 [2]	0:48.04 [2]	0:36.82 [3]	0:25.27 [3]	0:13.27 [6]	8.21L	+1
		Sairyn Fawke		1200-1000	1000-800		(0:14.14)	(0:10.81)	(0:11.22)	(0:11.55)	(0:12.00)	(0:13.27)		

Scratched: Noble Style (#3), Endless Forevers (#11), Suggestive Miss (#12), Shuttle Run (#14), Valentina Charm (#15), Sutadamu (#16)

Report Created: Sat 21 June 2025 14:43:59 GMT+10 (Note: Timing is based on positional data)

[] Position in running at each section and finish

-:--.- No data available at this section **NA** No data available

Background shading for fastest section

Saddle cloth number

DNF Did not finishDNT Did not track





Morphettville-Professional-2025-06-21

Race 5: The Fotobase Group Handicap - 1200m

21 June 2025 - 1:53PM

Track Rating: Soft 6, Weather: Fine, Rail Position: +13m 1200m-W/Post, +8m Remainder.

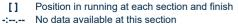
Sectional 617 m



Section Field Time	es						Overall 1:11.68	L1000 0:57.59	L800 0:46.82	L600 0:35.62	L400 0:24.14	L200 0:12.31		
Position	#	Horse/Jockey	Barrier	Top Speed [km/h]	Fastest Section	First 400m	(0:14.09)	(0:10.77)	(0:11.20)	(0:11.48)	(0:11.83)	(0:12.31)	Margin	Distance Travelled From Winner [m]
11	2	GRINZINGER MOON	2	67.5	0:10.76	0:24.85	1:13.73	0:59.64 [1]	0:48.88 [1]	0:37.67 [1]	0:26.16 [2]	0:13.93 [9]	12.86L	+0
		Margaret Collett		1200-1000	1000-800		(0:14.09)	(0:10.76)	(0:11.21)	(0:11.51)	(0:12.23)	(0:13.93)		

Scratched: Noble Style (#3), Endless Forevers (#11), Suggestive Miss (#12), Shuttle Run (#14), Valentina Charm (#15), Sutadamu (#16)

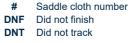
Report Created: Sat 21 June 2025 14:43:59 GMT+10 (Note: Timing is based on positional data)



No data available atNo data available

No data available

Background shading for fastest section





Horse/Jockey Name **FAST BUBBLES/Jake Toeroek**

Finished

Finish Rank 1

Fastest Section Time (Section)

Top Speed [km/h] (Section)

Race State





Morphettville-Professional-2025-06-21

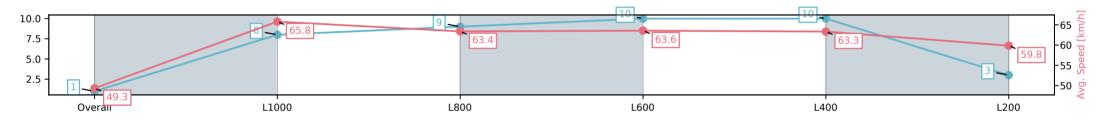
Race 5: The Fotobase Group Handicap - 1200m

21 June 2025 - 1:53PM



Track Rating: Soft 6, Weather: Fine, Rail Position: +13m 1200m-W/ Post, +8m Remainder. Sectional 617 m

Section	Overall	L1000	L800	L600	L400	L200
Section Times	1:11.68[1] (0:14.61)	0:57.07[8] (0:10.94)	0:46.13[9] (0:11.38)	0:34.75[10] (0:11.34)	0:23.41[10] (0:11.37)	0:12.04[3] (0:12.04)
Average Speed [km/h]	49.3	65.8	63.4	63.6	63.3	59.8
Top Speed [km/h]	65.0	67.1	64.6	64.8	64.5	62.8
Avg. Dist. to Rail [m]	7.1	2.5	0.8	0.3	1.5	2.6
Avg. Stride Freq. [Hz]	2.3	2.5	2.4	2.4	2.4	2.4
Avg. Stride Length [m]	6.1	7.4	7.3	7.3	7.2	6.9







Ranking at each section and finish

No data available at this section

No data available NA



Horse/Jockey Name **PURFECT LINE/Taylor Johnstone**

Finished

Finish Rank 2

Top Speed [km/h] (Section)

Race State





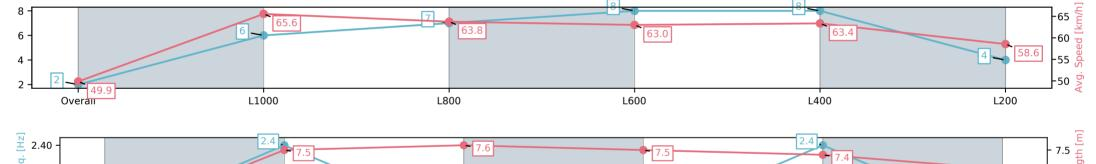
Morphettville-Professional-2025-06-21 Race 5: The Fotobase Group Handicap - 1200m



21 June 2025 - 1:53PM

Track Rating: Soft 6, Weather: Fine, Rail Position: +13m 1200m-W/ Post, +8m Remainder. Sectional 617 m

Section	Overall	L1000	L800	L600	L400	L200
Section Times	1:11.94[2] (0:14.44)	0:57.50[6] (0:10.99)	0:46.51[7] (0:11.38)	0:35.13[8] (0:11.45)	0:23.68[8] (0:11.39)	0:12.29[4] (0:12.28)
Average Speed [km/h]	49.9	65.6	63.8	63.0	63.4	58.6
Top Speed [km/h]	63.7	67.0	64.9	64.8	64.9	62.3
Avg. Dist. to Rail [m]	6.5	4.2	1.9	0.4	4.3	7.4
Avg. Stride Freq. [Hz]	2.3	2.4	2.3	2.3	2.4	2.3
Avg. Stride Length [m]	6.0	7.5	7.6	7.5	7.4	7.1







Ranking at each section and finish

No data available at this section

No data available NA



Horse/Jockey Name SIGN FROM ABOVE/Lachlan Neindorf

Finish Rank 3

Top Speed [km/h] (Section)

Race State

Fastest Section Time (Section) 0:10.61 (L1000)

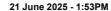
68.9 (Overall)

Finished



Morphettville-Professional-2025-06-21

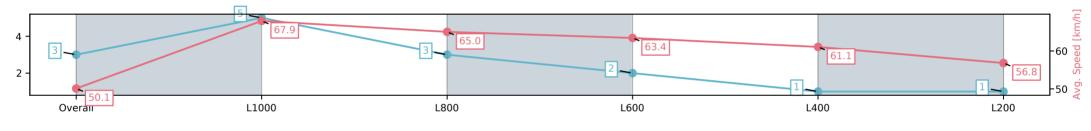
Race 5: The Fotobase Group Handicap - 1200m

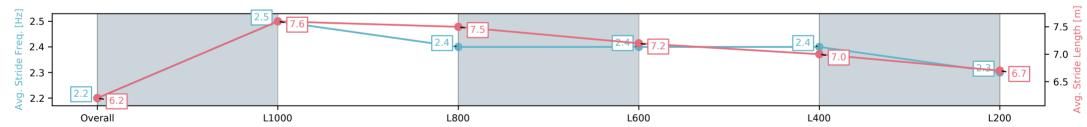


Track Rating: Soft 6, Weather: Fine, Rail Position: +13m 1200m-W/ Post, +8m Remainder. Sectional 617 m



Section	Overall	L1000	L800	L600	L400	L200
Section Times	1:12.02[3] (0:14.36)	0:57.66[5] (0:10.61)	0:47.05[3] (0:11.15)	0:35.90[2] (0:11.42)	0:24.48[1] (0:11.82)	0:12.66[1] (0:12.66)
Average Speed [km/h]	50.1	67.9	65.0	63.4	61.1	56.8
Top Speed [km/h]	67.6	68.9	67.5	64.9	62.9	59.2
Avg. Dist. to Rail [m]	7.9	4.1	1.8	1.3	3.5	5.1
Avg. Stride Freq. [Hz]	2.2	2.5	2.4	2.4	2.4	2.3
Avg. Stride Length [m]	6.2	7.6	7.5	7.2	7.0	6.7







[] Ranking at each section and finish

:--.- No data available at this section



Horse/Jockey Name SHARENDIPITY/Jason Holder

69.0 (Overall)

Finished

Finish Rank 4 **Fastest Section Time (Section)** 0:10.76 (L1000)

Top Speed [km/h] (Section)

Race State



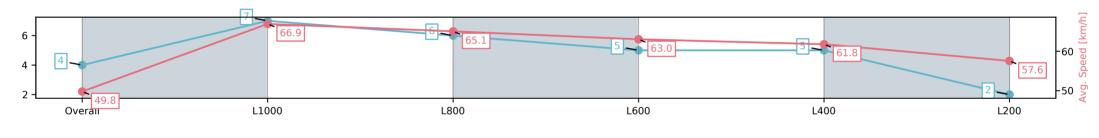
Morphettville-Professional-2025-06-21 Race 5: The Fotobase Group Handicap - 1200m

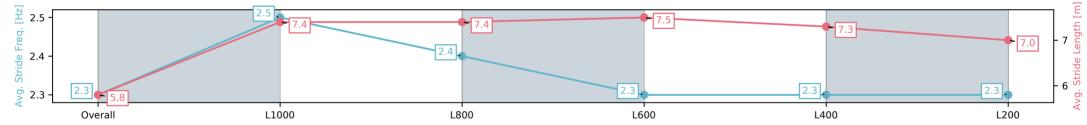


21 June 2025 - 1:53PM

Track Rating: Soft 6, Weather: Fine, Rail Position: +13m 1200m-W/ Post, +8m Remainder. Sectional 617 m

Section	Overall	L1000	L800	L600	L400	L200
Section Times	1:12.04[4] (0:14.44)	0:57.60[7] (0:10.76)	0:46.84[6] (0:11.12)	0:35.72[5] (0:11.49)	0:24.23[5] (0:11.71)	0:12.52[2] (0:12.52)
Average Speed [km/h]	49.8	66.9	65.1	63.0	61.8	57.6
Top Speed [km/h]	66.5	69.0	66.5	63.9	62.7	60.7
Avg. Dist. to Rail [m]	1.3	0.4	0.9	1.6	5.2	7.0
Avg. Stride Freq. [Hz]	2.3	2.5	2.4	2.3	2.3	2.3
Avg. Stride Length [m]	5.8	7.4	7.4	7.5	7.3	7.0







Ranking at each section and finish

No data available at this section

No data available NA



Horse/Jockey Name **HIGH ON SUGAR/Rochelle Milnes Finish Rank** 5 **Fastest Section Time (Section)** 0:10.89 (L1000)

66.6 (Overall)



Morphettville-Professional-2025-06-21

Race 5: The Fotobase Group Handicap - 1200m

L400



21 June 2025 - 1:53PM

Track Rating: Soft 6, Weather: Fine, Rail Position: +13m 1200m-W/

Race State	Finished			Post, +8m Remain	der. Sectional 617 m
Section	Overall	L1000	L800	L600	L400

2.2

L800

Section	Overall	L1000	L800	L600	L400	L200
Section Times	1:12.18[5] (0:14.82)	0:57.36[11] (0:10.89)	0:46.47[10] (0:11.37)	0:35.10[11] (0:11.35)	0:23.75[11] (0:11.50)	0:12.25[11] (0:12.25)
Average Speed [km/h]	48.7	66.0	63.7	63.4	62.9	58.7
Top Speed [km/h]	66.6	66.6	65.8	63.8	63.5	62.4
Avg. Dist. to Rail [m]	7.8	3.6	1.5	0.5	5.0	8.5
Avg. Stride Freq. [Hz]	2.2	2.3	2.2	2.3	2.3	2.3
Avg. Stride Length [m]	6.2	7.9	7.8	7.8	7.6	7.3



L600



L1000

Ranking at each section and finish

Overall

No data available at this section

Top Speed [km/h] (Section)

No data available NA



L200

Horse/Jockey Name TIZ TIME/Manoel Nunes Finish Rank 6 Fastest Section Time (Section) 0:10.78 (L1000)

67.9 (Overall)

Finished



Morphettville-Professional-2025-06-21

Race 5: The Fotobase Group Handicap - 1200m

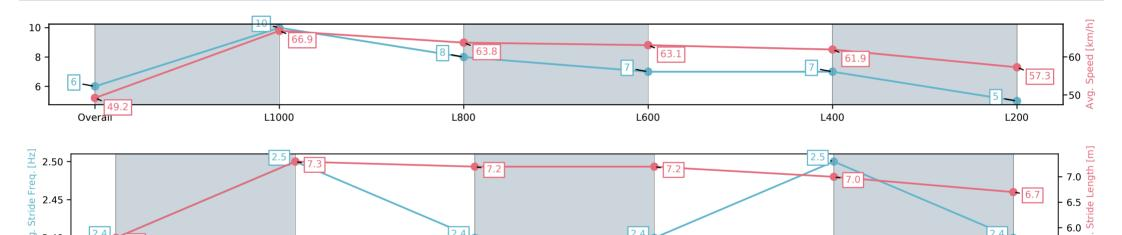
L400



21 June 2025 - 1:53PM

Track Rating: Soft 6, Weather: Fine, Rail Position: +13m 1200m-W/ Post, +8m Remainder. Sectional 617 m

Section	Overall	L1000	L800	L600	L400	L200
Section Times	1:12.23[6] (0:14.65)	0:57.58[10] (0:10.78)	0:46.80[8] (0:11.26)	0:35.54[7] (0:11.35)	0:24.19[7] (0:11.63)	0:12.56[5] (0:12.56)
Average Speed [km/h]	49.2	66.9	63.8	63.1	61.9	57.3
Top Speed [km/h]	66.1	67.9	65.0	65.0	63.1	60.7
Avg. Dist. to Rail [m]	2.4	1.4	0.6	1.2	1.9	3.3
Avg. Stride Freq. [Hz]	2.4	2.5	2.4	2.4	2.5	2.4
Avg. Stride Length [m]	5.8	7.3	7.2	7.2	7.0	6.7



L600

L800



L1000

Ranking at each section and finish

Overall

:--.- No data available at this section

Top Speed [km/h] (Section)

Race State

NA No data available



L200

Horse/Jockey Name IMPENDING DIAMOND/Zoe Lloyd

Finish Rank 7

Top Speed [km/h] (Section)

Race State









Morphettville-Professional-2025-06-21

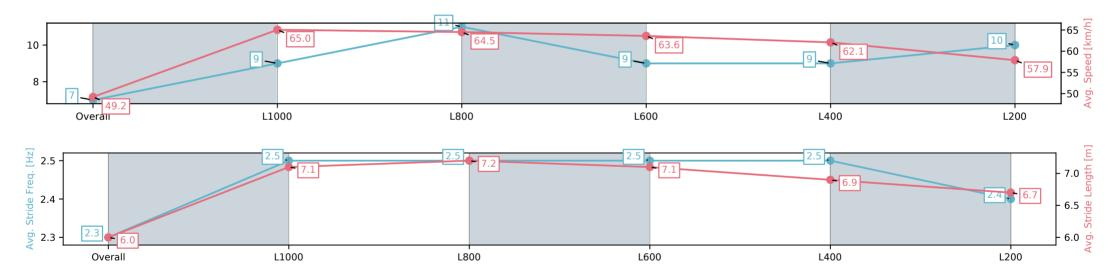
Race 5: The Fotobase Group Handicap - 1200m

21 June 2025 - 1:53PM

Track Rating: Soft 6, Weather: Fine, Rail Position: +13m 1200m-W/ Post, +8m Remainder. Sectional 617 m



Section	Overall	L1000	L800	L600	L400	L200
Section Times	1:12.35[7] (0:14.65)	0:57.70[9] (0:11.06)	0:46.64[11] (0:11.14)	0:35.50[9] (0:11.41)	0:24.09[9] (0:11.63)	0:12.46[10] (0:12.46)
Average Speed [km/h]	49.2	65.0	64.5	63.6	62.1	57.9
Top Speed [km/h]	64.4	65.5	65.9	64.3	63.3	60.5
Avg. Dist. to Rail [m]	3.5	0.9	0.5	1.4	2.4	0.5
Avg. Stride Freq. [Hz]	2.3	2.5	2.5	2.5	2.5	2.4
Avg. Stride Length [m]	6.0	7.1	7.2	7.1	6.9	6.7





[] Ranking at each section and finish

:--.- No data available at this section



Horse/Jockey Name BIT OF A REBEL/Felicity Atkinson Finish Rank 8

0:10.83 (L1000)

67.7 (Overall)

Finished



Morphettville-Professional-2025-06-21

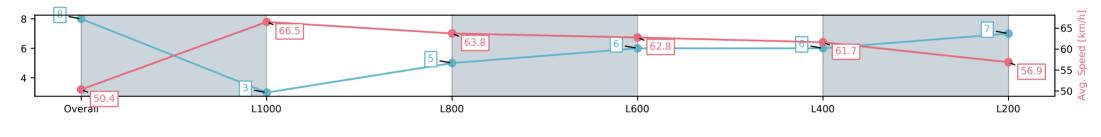
Race 5: The Fotobase Group Handicap - 1200m

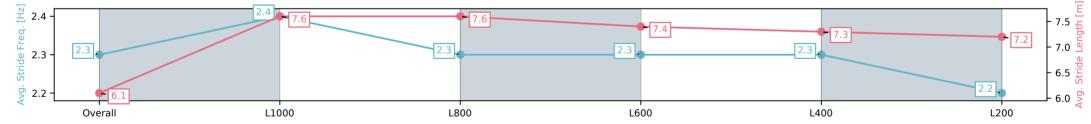


21 June 2025 - 1:53PM

Track Rating: Soft 6, Weather: Fine, Rail Position: +13m 1200m-W/ Post, +8m Remainder. Sectional 617 m

Section	Overall	L1000	L800	L600	L400	L200
Section Times	1:12.42[8] (0:14.30)	0:58.12[3] (0:10.83)	0:47.29[5] (0:11.33)	0:35.96[6] (0:11.56)	0:24.40[6] (0:11.73)	0:12.67[7] (0:12.67)
Average Speed [km/h]	50.4	66.5	63.8	62.8	61.7	56.9
Top Speed [km/h]	65.7	67.7	65.0	64.0	62.4	60.2
Avg. Dist. to Rail [m]	5.0	2.3	1.3	1.4	4.3	6.2
Avg. Stride Freq. [Hz]	2.3	2.4	2.3	2.3	2.3	2.2
Avg. Stride Length [m]	6.1	7.6	7.6	7.4	7.3	7.2







[] Ranking at each section and finish

:--.- No data available at this section

Fastest Section Time (Section)

Top Speed [km/h] (Section)

Race State



Horse/Jockey Name ALOHA BLUE/Justin Potter Finish Rank 9 Fastest Section Time (Section) 0:10.79 (L1000) Top Speed [km/h] (Section) 67.5 (Overall)

Finished



Morphettville-Professional-2025-06-21

Race 5: The Fotobase Group Handicap - 1200m



21 June 2025 - 1:53PM

Track Rating: Soft 6, Weather: Fine, Rail Position: +13m 1200m-W/ Post, +8m Remainder. Sectional 617 m

Section	Overall	L1000	L800	L600	L400	L200
Section Times	1:12.70[9] (0:14.33)	0:58.37[4] (0:10.79)	0:47.58[4] (0:11.09)	0:36.49[4] (0:11.59)	0:24.90[4] (0:11.96)	0:12.94[8] (0:12.94)
Average Speed [km/h]	50.3	66.8	64.8	62.2	60.1	55.7
Top Speed [km/h]	66.7	67.5	66.7	63.9	61.1	59.0
Avg. Dist. to Rail [m]	0.8	0.2	0.5	0.1	0.4	0.6
Avg. Stride Freq. [Hz]	2.4	2.6	2.5	2.5	2.5	2.4
Avg. Stride Length [m]	5.9	7.2	7.0	6.9	6.6	6.3







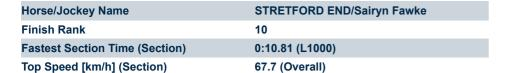
Ranking at each section and finish

:--.- No data available at this section

NA No data available

Race State





Finished



Morphettville-Professional-2025-06-21

Race 5: The Fotobase Group Handicap - 1200m

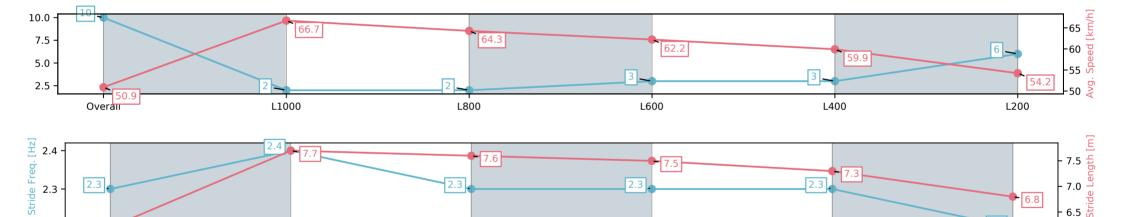
L400



21 June 2025 - 1:53PM

Track Rating: Soft 6, Weather: Fine, Rail Position: +13m 1200m-W/ Post, +8m Remainder. Sectional 617 m

Section	Overall	L1000	L800	L600	L400	L200
Section Times	1:12.99[10] (0:14.14)	0:58.85[2] (0:10.81)	0:48.04[2] (0:11.22)	0:36.82[3] (0:11.55)	0:25.27[3] (0:12.00)	0:13.27[6] (0:13.27)
Average Speed [km/h]	50.9	66.7	64.3	62.2	59.9	54.2
Top Speed [km/h]	66.8	67.7	65.7	63.5	61.0	57.9
Avg. Dist. to Rail [m]	4.4	1.1	0.6	0.4	0.9	1.0
Avg. Stride Freq. [Hz]	2.3	2.4	2.3	2.3	2.3	2.2
Avg. Stride Length [m]	6.2	7.7	7.6	7.5	7.3	6.8



L600

L800



L1000

Ranking at each section and finish

No data available at this section

Overall

NA No data available

2.3

2.2

Race State



6.8

L200

Horse/Jockey Name GRINZINGER MOON/Margaret Collett Finish Rank 11

67.5 (Overall)

Finished





Morphettville-Professional-2025-06-21

Race 5: The Fotobase Group Handicap - 1200m

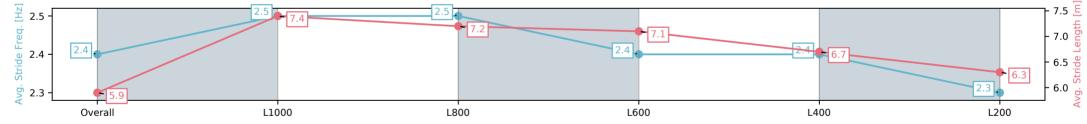


21 June 2025 - 1:53PM

Track Rating: Soft 6, Weather: Fine, Rail Position: +13m 1200m-W/ Post, +8m Remainder. Sectional 617 m

Section	Overall	L1000	L800	L600	L400	L200
Section Times	1:13.73[11] (0:14.09)	0:59.64[1] (0:10.76)	0:48.88[1] (0:11.21)	0:37.67[1] (0:11.51)	0:26.16[2] (0:12.23)	0:13.93[9] (0:13.93)
Average Speed [km/h]	51.1	66.9	64.3	62.3	58.8	51.7
Top Speed [km/h]	66.4	67.5	65.6	65.0	60.4	55.8
Avg. Dist. to Rail [m]	1.3	0.3	0.5	0.8	1.3	1.1
Avg. Stride Freq. [Hz]	2.4	2.5	2.5	2.4	2.4	2.3
Avg. Stride Length [m]	5.9	7.4	7.2	7.1	6.7	6.3







[] Ranking at each section and finish

:--.- No data available at this section

Fastest Section Time (Section)

Top Speed [km/h] (Section)

Race State

