## Morphettville Parks-Professional-2025-06-07

Race 1: Festival Hire Maiden Plate - 1250m

07 June 2025 - 11:32AM

Track Rating: Soft 6, Weather: Overcast, Rail Position: +8m 1000m to WP, + 5m remainder.

Sectional 610m



RACINGSA

Section Field Time	es						Overall 1:18.79 (0:16.72)	L1000 1:02.07 (0:11.87)	L800 0:50.20 (0:12.68)	L600 0:37.52 (0:12.87)	L400 0:24.65 (0:12.39)	L200 0:12.26 (0:12.26)		
Position	#	Horse/Jockey	Barrier	Top Speed [km/h]	Fastest Section	First 400m							Margin	Distance Travelled From Winner [m]
1	7	MYSTIC WONDER	2	65.5	0:11.95	0:26.03	1:18.79	1:01.70 [6]	0:49.75 [7]	0:37.24 [5]	0:24.44 [4]	0:12.26 [1]	1:18.79	
		Taylor Johnstone		1400-1200	1000-800		(0:17.09)	(0:11.95)	(0:12.51)	(0:12.80)	(0:12.18)	(0:12.26)		
2	1	ARAMOSO	5	64.8	0:11.84	0:25.67	1:19.59	1:02.69 [3]	0:50.85 [3]	0:38.18 [3]	0:25.36 [3]	0:13.01 [2]	5.0L	-2
		Jake Toeroek		1400-1200	1000-800		(0:16.90)	(0:11.84)	(0:12.67)	(0:12.82)	(0:12.35)	(0:13.01)		
3	8	NADEGE	3	65.6	0:11.95	0:25.59	1:19.81	1:03.08 [2]	0:51.13 [2]	0:38.49 [2]	0:25.67 [1]	0:13.18 [3]	6.4L	-3
		Anna Jordsjo		1400-1200	1000-800		(0:16.73)	(0:11.95)	(0:12.64)	(0:12.82)	(0:12.49)	(0:13.18)		
4	5	CHARMING DEXTER	9	64.8	0:11.78	0:26.26	1:19.82	1:02.27 [10]	0:50.49 [9]	0:38.01 [9]	0:25.19 [9]	0:12.73 [8]	6.4L	+4
		Manoel Nunes		1400-1200	1000-800		(0:17.55)	(0:11.78)	(0:12.48)	(0:12.82)	(0:12.46)	(0:12.73)	1	
5	6	YOUBEEFORTY	6	65.3	0:11.96	0:25.81	1:19.92	1:02.94 [4]	0:50.98 [4]	0:38.28 [6]	0:25.49 [7]	0:12.99 [6]	7.1L	+3
		Rochelle Milnes		1400-1200	1000-800		(0:16.98)	(0:11.96)	(0:12.70)	(0:12.79)	(0:12.50)	(0:12.99)		
6	9	SECTORS	10	65.7	0:11.87	0:25.53	1:20.02	1:03.30 [1]	0:51.43 [1]	0:38.75 [1]	0:25.85 [2]	0:13.27 [4]	7.7L	+1
		Lachlan Neindorf		1400-1200	1000-800		(0:16.72)	(0:11.87)	(0:12.68)	(0:12.90)	(0:12.57)	(0:13.27)		
7	2	ELNALAD	7	63.8	0:11.90	0:26.22	1:20.23	1:02.78 [9]	0:50.88 [10]	0:38.36 [10]	0:25.63 [8]	0:13.13 [9]	9.0L	-3
		Felicity Atkinson		1400-1200	1000-800		(0:17.45)	(0:11.90)	(0:12.52)	(0:12.73)	(0:12.50)	(0:13.13)		
8	4	ALL TOO TRUE	8	65.3	0:11.79	0:26.12	1:20.30	1:03.02 [8]	0:51.23 [8]	0:38.66 [7]	0:25.89 [6]	0:13.38 [5]	9.4L	+5
		Todd Pannell		1400-1200	1000-800		(0:17.28)	(0:11.79)	(0:12.56)	(0:12.77)	(0:12.51)	(0:13.38)		
9	10	STRAZZ	1	65.1	0:11.92	0:25.90	1:20.35	1:03.28 [5]	0:51.36 [6]	0:38.84 [4]	0:25.95 [5]	0:13.30 [7]	9.7L	-5
		Caitlin Tootell		1400-1200	1000-800		(0:17.07)	(0:11.92)	(0:12.52)	(0:12.89)	(0:12.65)	(0:13.30)		
10	3	GINGERBREAD BOY	4	64.9	0:11.87	0:25.98	1:20.73	1:03.63 [7]	0:51.76 [5]	0:39.00 [8]	0:26.10 [10]	0:13.44 [10]	12.1L	+6
		Andrew Stead		1400-1200	1000-800		(0:17.10)	(0:11.87)	(0:12.76)	(0:12.90)	(0:12.66)	(0:13.44)		

Report Created: Sat 07 June 2025 12:21:58 GMT+10 (Note: Timing is based on positional data)

#

[] Position in running at each section and finish

-:--- No data available at this section

NA No data available

Background shading for fastest section

DNF Did not finish

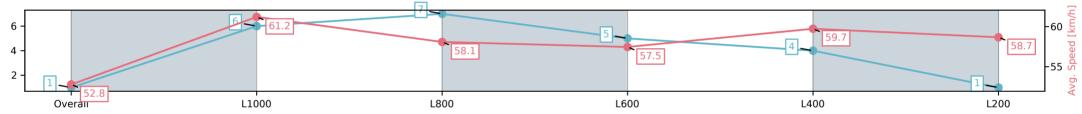
DNT Did not track

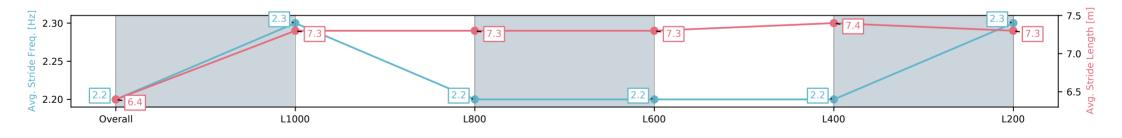
Saddle cloth number



Page 1/11

Horse/Jockey Name	MYSTIC WOND	ER/Taylor Johnstone				
Finish Rank	1		See and the second seco	Race 1: Festival Hire Maiden Plate - 1250m 07 June 2025 - 11:32AM		
Fastest Section Time (Section)	0:11.95 (L800)		The second			Morphettville
Top Speed [km/h] (Section)	65.5 (Overall) RACINGSA Tra		RACINGSA	Track Rating: Soft 6, Weather: (	Overcast, Rail Position: +8m 1000m	Morphettyme
Race State			to WP, + 5m rema	to WP, + 5m remainder. Sectional 610m		
Section	Overall	L1000	L800	L600	L400	L200
Section Times	1:18.79[1] (0:17.09)	1:01.70[6] (0:11.95)	0:49.75[7] (0:12.51)	0:37.24[5] (0:12.80)	0:24.44[4] (0:12.18)	0:12.26[1] (0:12.26)
Average Speed [km/h]	52.8	61.2	58.1	57.5	59.7	58.7
Top Speed [km/h]	65.5	65.5	60.7	58.7	61.6	61.6
Avg. Dist. to Rail [m]	2.1	3.4	3.5	3.9	4.1	5.2
Avg. Stride Freq. [Hz]	2.2	2.3	2.2	2.2	2.2	2.3
Avg. Stride Length [m]	6.4	7.3	7.3	7.3	7.4	7.3





Report Created: Sat 07 June 2025 12:22:00 GMT+10 (Note: Timing is based on positional data)

[] Ranking at each section and finish

-:--- No data available at this section



Horse/Jockey Name	ARAMOSO/Jake T	oeroek		Morphettville Parks-	Professional-2025-06-07	
Finish Rank	2		See and the second seco	Race 1: Festival Hi	re Maiden Plate - 1250m	
Fastest Section Time (Section)	0:11.84 (L800)		m S	07 June 2	2025 - 11:32AM	Mauriattailla
Top Speed [km/h] (Section)	64.8 (Overall)		RACINGSA	Track Rating: Soft 6. Weather:	Overcast. Rail Position: +8m 1000m	Morphettville
Race State	Finished			to WP, + 5m rema	Overcast, Rail Position: +8m 1000m ainder. Sectional 610m	
Section	Overall	L1000	L800	L600	L400	L200
Section Times	1:19.59[2] (0:16.90)	1:02.69[3] (0:11.84)	0:50.85[3] (0:12.67)	0:38.18[3] (0:12.82)	0:25.36[3] (0:12.35)	0:13.01[2] (0:13.01)
Average Speed [km/h]	53.2	61.2	57.4	57.5	58.9	55.4
Top Speed [km/h]	64.8	64.8	59.4	58.7	59.8	59.0
Avg. Dist. to Rail [m]	2.7	1.5	3.1	4.5	4.7	5.7
Avg. Stride Freq. [Hz]	2.3	2.3	2.3	2.3	2.3	2.3
Avg. Stride Length [m]	6.3	7.2	7.0	7.0	7.1	6.7
3.0 - 2.5 - 2.0 - 2 - 2 - 2 - 2 - 2 - 2 - 2 - 2 - 2 -	3 61.2	3	4	57.5	3	-60.0 For the second se
Overall	L1000	L800		L600	L400	L200
2.3 U	2.3	2.3	.0	2.3	2.3	- 7.0 [m] - 7.0 - 7.0 - 6.5 - 6.5 - 6.5 - 6.5
Overall	L1000	L800		L600	L400	L200

Report Created: Sat 07 June 2025 12:22:01 GMT+10 (Note: Timing is based on positional data)

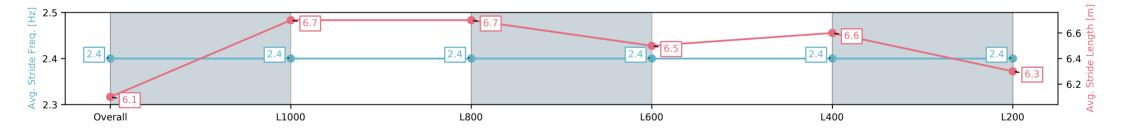
[] Ranking at each section and finish

-:--- No data available at this section



Horse/Jockey Name	NADEGE/Anna J	ordsjo	Morphettville Parks-Professional-2025-06-07				
Finish Rank	3		See and the second seco	Race 1: Festival Hire Maiden Plate - 1250m			
Fastest Section Time (Section)	0:11.95 (L800)		m S	07 June 2025 - 11:32AM		Mounhotteille	
Top Speed [km/h] (Section)	65.6 (Overall)		RACINGSA	Track Rating: Soft 6, Weather: C	overcast, Rail Position: +8m 1000m	Morphettville	
Race State	Finished			to WP, + 5m remainder. Sectional 610m			
Section	Overall	L1000	L800	L600	L400	L200	
Section Times	1:19.81[3] (0:16.73)	1:03.08[2] (0:11.95)	0:51.13[2] (0:12.64)	0:38.49[2] (0:12.82)	0:25.67[1] (0:12.49)	0:13.18[3] (0:13.18)	
Average Speed [km/h]	53.9	61.1	57.4	56.8	58.0	54.7	
Top Speed [km/h]	65.6	65.1	58.7	57.8	58.8	58.1	
Avg. Dist. to Rail [m]	2.8	3.0	2.7	2.5	2.0	2.3	
Avg. Stride Freq. [Hz]	2.4	2.4	2.4	2.4	2.4	2.4	
Avg. Stride Length [m]	6.1	6.7	6.7	6.5	6.6	6.3	
3 -	61.1					-60.0 K	





Report Created: Sat 07 June 2025 12:22:02 GMT+10 (Note: Timing is based on positional data)

[] Ranking at each section and finish

-:--- No data available at this section



Horse/Jockey Name	CHARMING DEXT	ER/Manoel Nunes		Morphettville Parks	-Professional-2025-06-07	
Finish Rank	4		See and the second seco	Race 1: Festival H	lire Maiden Plate - 1250m	
Fastest Section Time (Section)	0:11.78 (L800)		m S	07 June	2025 - 11:32AM	
op Speed [km/h] (Section)	64.8 (Overall)		RACINGSA		: Overcast, Rail Position: +8m 1000m	Morphettville
ace State	Finished			to WP, + 5m ren	nainder. Sectional 610m	
Section	Overall	L1000	L800	L600	L400	L200
Section Times	1:19.82[4] (0:17.55)	1:02.27[10] (0:11.78)	0:50.49[9] (0:12.48)	0:38.01[9] (0:12.82)	0:25.19[9] (0:12.46)	0:12.73[8] (0:12.73)
Average Speed [km/h]	51.8	62.4	58.3	57.4	58.6	56.6
Top Speed [km/h]	63.9	64.8	59.5	58.8	60.1	59.4
Avg. Dist. to Rail [m]	6.6	4.1	3.5	4.0	6.9	8.1
Avg. Stride Freq. [Hz]	2.4	2.6	2.5	2.4	2.5	2.5
Avg. Stride Length [m]	5.8	6.6	6.6	6.6	6.5	6.2
	[10]					
10 -	62.4	9-	[	9	9	
8-					<b>152 G</b>	-60
6 -		58.3		57.4	58.6	56.6 -55
4						
4 51.8 Overall	L1000	L800		L600	L400	L200
2.6 - 2.5 -	2.6	<b>-</b> 6.6		6.6		- 6.50
					6.5	- 6.50
2.5 -		2.5			2.5	- 6.25
						- 6.00
2.4				2.4		
2.4 - 2.4 5.8	1 1000			1600	1400	5.7

L600

L800

Report Created: Sat 07 June 2025 12:22:03 GMT+10 (Note: Timing is based on positional data)

L1000

[] Ranking at each section and finish

Overall

-:--- No data available at this section

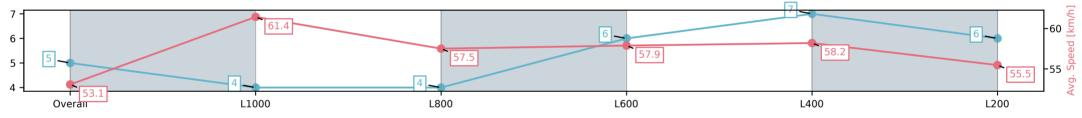
NA No data available

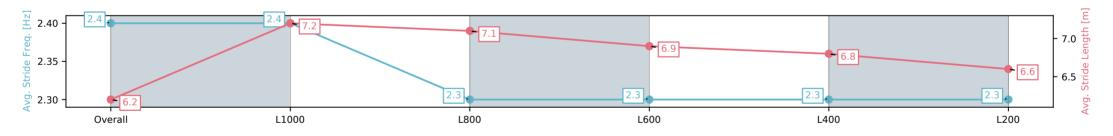


L200

L400

Horse/Jockey Name YOUBEEFORTY/Rochelle Milnes			Morphettville Parks-Professional-2025-06-07					
Finish Rank	5		Sec.	Race 1: Festival Hire Maiden Plate - 1250m				
Fastest Section Time (Section)	07 June 2025 - 11:32AM		025 - 11:32AM	Morphettville				
Top Speed [km/h] (Section)			RACINGSA	Track Rating: Soft 6. Weather: Overcast, Rail Position: +8m 1000m		Morphettylie		
Race State								
Section	Overall	L1000	L800	L600	L400	L200		
Section Times	1:19.92[5] (0:16.98)	1:02.94[4] (0:11.96)	0:50.98[4] (0:12.70)	0:38.28[6] (0:12.79)	0:25.49[7] (0:12.50)	0:12.99[6] (0:12.99)		
Average Speed [km/h]	53.1	61.4	57.5	57.9	58.2	55.5		
Top Speed [km/h]	65.3	65.2	59.1	58.7	59.0	57.6		
Avg. Dist. to Rail [m]	4.9	4.4	5.4	5.0	4.6	5.1		
Avg. Stride Freq. [Hz]	2.4	2.4	2.3	2.3	2.3	2.3		
Avg. Stride Length [m]	6.2	7.2	7.1	6.9	6.8	6.6		





Report Created: Sat 07 June 2025 12:22:04 GMT+10 (Note: Timing is based on positional data)

[] Ranking at each section and finish

-:--- No data available at this section



Horse/Jockey Name	SECTORS/Lachlan	Neindorf		Morphettville Parks	Professional-2025-06-07	
Finish Rank	6		ALL	Race 1: Festival Hi	re Maiden Plate - 1250m	
Fastest Section Time (Section)	0:11.87 (L800)		The So	07 June 2	2025 - 11:32AM	
Top Speed [km/h] (Section)	65.7 (Overall)		RACINGSA		Overcast, Rail Position: +8m 1000m	Morphettville
Race State	Finished			to WP, + 5m rem	ainder. Sectional 610m	
Section	Overall	L1000	L800	L600	L400	L200
Section Times	1:20.02[6] (0:16.72)	1:03.30[1] (0:11.87)	0:51.43[1] (0:12.68)	0:38.75[1] (0:12.90)	0:25.85[2] (0:12.57)	0:13.27[4] (0:13.27)
Average Speed [km/h]	53.9	61.9	57.3	57.1	57.8	54.4
Top Speed [km/h]	65.7	65.2	58.5	59.0	59.1	56.9
Avg. Dist. to Rail [m]	7.4	3.9	3.7	4.2	3.8	4.4
Avg. Stride Freq. [Hz]	2.4	2.5	2.4	2.4	2.5	2.4
Avg. Stride Length [m]	6.2	6.9	6.7	6.6	6.5	6.3
6 4 2 Overall	61.9 1 L1000	57.3 1 L800	1	57.1 L600	2 57.8 L400	62.5 [4 60.0 ] 57.5 ed 55.0 e 55.0 e
AG Stride Fred. [14]	2.5	2.4		6.6	6.5	6.3 - 6.25 W
Overall	L1000	L800		L600	L400	L200

Report Created: Sat 07 June 2025 12:22:05 GMT+10 (Note: Timing is based on positional data)

- [] Ranking at each section and finish
- -:--- No data available at this section
- NA No data available



Horse/Jockey Name	ELNALAD/Felicity	Atkinson		Morphettville Parks	Professional-2025-06-07	
Finish Rank	7			Race 1: Festival Hi	re Maiden Plate - 1250m	
Fastest Section Time (Section)	0:11.90 (L800)		The second		2025 - 11:32AM	
Top Speed [km/h] (Section)	63.8 (Overall)		RACINGSA	Track Rating: Soft 6, Weather: Overcast, Rail Position: +8m 1000m		Morphettville
Race State	Finished			to WP, + 5m rem	ainder. Sectional 610m	
Section	Overall	L1000	L800	L600	L400	L200
Section Times	1:20.23[7] (0:17.45)	1:02.78[9] (0:11.90)	0:50.88[10] (0:12.52)	0:38.36[10] (0:12.73)	0:25.63[8] (0:12.50)	0:13.13[9] (0:13.13)
Average Speed [km/h]	51.6	61.2	58.0	57.4	58.1	54.8
Top Speed [km/h]	63.7	63.8	60.2	58.5	58.7	57.1
Avg. Dist. to Rail [m]	5.3	2.5	2.9	3.0	3.7	4.5
Avg. Stride Freq. [Hz]	2.4	2.5	2.3	2.3	2.3	2.3
Avg. Stride Length [m]	6.1	7.0	6.8	6.6	6.8	6.6
		[10]	[]	0		
10 -	61.2					-60
9-	3	58.0		57.4	58.1	3
8-			1	57.4		54.8 -5!
Overall	L1000	L800		L600	L400	L200
N						
± 2.5 -	2.5 7.0		1			- 7.
2.5 - 2.4 - 2.4				6.6	0.8	6.6 - 6.
بن 2.3 - <u>6.1</u>		2.3		2.3	2.3	2.3
Overall	L1000	L800		L600	L400	L200

Report Created: Sat 07 June 2025 12:22:05 GMT+10 (Note: Timing is based on positional data)

[] Ranking at each section and finish

-:--- No data available at this section

NA No data available



Horse/Jockey Name	ALL TOO TRUE/To	dd Pannell		Morphettville Park	s-Professional-2025-06-07	
Finish Rank	8		STORE OF THE STORE	Race 1: Festival I	Hire Maiden Plate - 1250m	
Fastest Section Time (Section)	0:11.79 (L800)		m	07 Jun	e 2025 - 11:32AM	Maurilaatteilla
Fop Speed [km/h] (Section)	65.3 (Overall)		RACINGSA	Track Rating: Soft 6, Weathe	r: Overcast, Rail Position: +8m 1000m	Morphettville
Race State	Finished			to WP, + 5m re	mainder. Sectional 610m	
Section	Overall	L1000	L800	L600	L400	L200
Section Times	1:20.30[8] (0:17.28)	1:03.02[8] (0:11.79)	0:51.23[8] (0:12.56)	0:38.66[7] (0:12.77)	0:25.89[6] (0:12.51)	0:13.38[5] (0:13.38)
Average Speed [km/h]	52.2	62.9	58.4	58.6	58.5	53.7
Top Speed [km/h]	64.7	65.3	59.8	59.7	59.7	57.9
Avg. Dist. to Rail [m]	6.2	6.1	7.7	7.1	6.5	7.6
Avg. Stride Freq. [Hz]	2.3	2.4	2.4	2.4	2.4	2.4
Avg. Stride Length [m]	6.1	7.1	6.9	6.9	6.6	6.3
8 -	<u> </u>	8-				
7 -	62.9		7	]		-60
6 -		58.4	]	58.6	6 58.5	-55
5-						5 53.7
Overall	L1000	L800		L600	L400	L200
2.40 - 2.35 -	2.4 7.1	2.4		2.4	2.4	2.4 - 7.0 - 6.5
Leed		6.	9	6.9		
e 2.35 -					6.6	- 6.5
str.						6.3
<u>9</u> 2.30 - 2.3 6.1						6.
Overall	11000			1600	1400	1200

L600

L800

Report Created: Sat 07 June 2025 12:22:06 GMT+10 (Note: Timing is based on positional data)

L1000

[] Ranking at each section and finish

Overall

-:--- No data available at this section

NA No data available



L400

L200

Horse/Jockey Name	STRAZZ/Caitlin Too	otell		Morphettville Parks-	Professional-2025-06-07	
Finish Rank	9		A A A A A A A A A A A A A A A A A A A	Race 1: Festival Hi	re Maiden Plate - 1250m	
Fastest Section Time (Section)	0:11.92 (L800)		The second	07 June 2	2025 - 11:32AM	Morrele ette ille
Top Speed [km/h] (Section)	65.1 (Overall)		RACINGSA	Track Rating: Soft 6, Weather:	Overcast, Rail Position: +8m 1000m	Morphettville
Race State	Finished			to WP, + 5m rema	Overcast, Rail Position: +8m 1000m ainder. Sectional 610m	
Section	Overall	L1000	L800	L600	L400	L200
Section Times	1:20.35[9] (0:17.07)	1:03.28[5] (0:11.92)	0:51.36[6] (0:12.52)	0:38.84[4] (0:12.89)	0:25.95[5] (0:12.65)	0:13.30[7] (0:13.30)
Average Speed [km/h]	52.7	60.6	57.9	56.9	57.3	54.1
Top Speed [km/h]	65.1	64.3	61.4	57.8	58.3	57.0
Avg. Dist. to Rail [m]	1.3	1.0	2.4	3.1	1.9	2.3
Avg. Stride Freq. [Hz]	2.4	2.5	2.4	2.4	2.4	2.4
Avg. Stride Length [m]	6.0	6.7	6.7	6.6	6.7	6.4
8 6 4 - Overall	60.6 5 L1000	6 57.9 L800	4	56.9 L600	57.3 L400	-60.0 -57.5 page -55.0 g -52.5 by L200
2.45 - 2.40 - 2.4 Overall	2.5 6.7 L1000	2.4 L800	5.7 E	6.6 2.4 L600	2.4 L400	6.75 E 6.75 E 6.50 F 6.

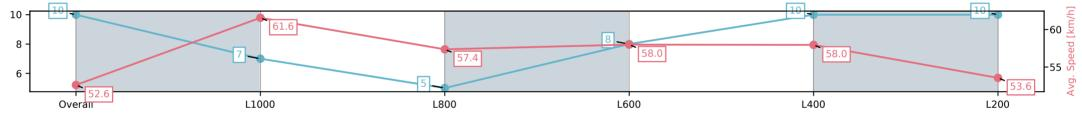
Report Created: Sat 07 June 2025 12:22:07 GMT+10 (Note: Timing is based on positional data)

[] Ranking at each section and finish

-:--- No data available at this section



Horse/Jockey Name	GINGERBRE	AD BOY/Andrew Stead				
Finish Rank	10			Race 1: Festival Hire Maiden Plate - 1250m 07 June 2025 - 11:32AM Track Rating: Soft 6, Weather: Overcast, Rail Position: +8m 1000m to WP, + 5m remainder. Sectional 610m		
Fastest Section Time (Section) Top Speed [km/h] (Section)	0:11.87 (L800) 64.9 (Overall)	•	RACINGSA			Morphettville
Race State	Finished					
Section	Overall	L1000	L800	L600	L400	L200
Section Times	1:20.73[10] (0:17.10)	1:03.63[7] (0:11.87)	0:51.76[5] (0:12.76)	0:39.00[8] (0:12.90)	0:26.10[10] (0:12.66)	0:13.44[10] (0:13.44)
Average Speed [km/h]	52.6	61.6	57.4	58.0	58.0	53.6
Top Speed [km/h]	64.9	64.9	58.4	59.2	59.0	56.4
Avg. Dist. to Rail [m]	1.7	3.4	6.0	7.1	9.0	10.4
Avg. Stride Freq. [Hz]	2.4	2.4	2.3	2.3	2.4	2.3
Avg. Stride Length [m]	6.1	7.2	7.0	6.8	6.7	6.5
					[10]	10





Report Created: Sat 07 June 2025 12:22:08 GMT+10 (Note: Timing is based on positional data)

[] Ranking at each section and finish

-:--- No data available at this section

