Morphettville-Professional-2025-05-31

Race 6: Celebrating Michael Ferraro 70th Birthday Handicap - 1050m

31 May 2025 - 2:30PM



Track Rating: Soft 6, Weather: Fine, Rail Position: +10m 1200m-W/Post, +8m remainder



Section Field Times		es						Overall 1:02.04 (0:05.48)	L1000 0:56.56 (0:10.81)	L800 0:45.75 (0:10.90)	L600 0:34.85 (0:11.24)	L400 0:23.61 (0:11.41)	L200 0:12.20 (0:12.20)		
P	osition	#	Horse/Jockey	Barrier	Top Speed [km/h]	Fastest Section	First 400m							Margin	Distance Travelled From Winner [m]
	1	7	SIR NOW	1	67.7	0:10.86	0:24.65	1:02.04	0:56.49 [4]	0:45.50 [4]	0:34.64 [3]	0:23.41 [2]	0:12.16 [3]	1:02.04	
			Margaret Collett		1200-1000	800-600		(0:05.55)	(0:10.99)	(0:10.86)	(0:11.23)	(0:11.25)	(0:12.16)		
	1	11	DEEPFLOAT DIVA	6	68.0	0:10.85	0:24.95	1:02.04	0:56.31 [9]	0:45.25 [7]	0:34.40 [7]	0:23.18 [7]	0:12.01 [4]	1:02.04	
_			Jake Toeroek		1000-800	800-600		(0:05.73)	(0:11.06)	(0:10.85)	(0:11.22)	(0:11.17)	(0:12.01)		
	3	10	CHEERSTOTHAT	2	67.7	0:10.98	0:24.84	1:02.04	0:56.44 [6]	0:45.39 [6]	0:34.41 [6]	0:23.22 [6]	0:12.18 [2]	0.02L	+2
			Connor Murtagh		1000-800	800-600		(0:05.60)	(0:11.05)	(0:10.98)	(0:11.19)	(0:11.04)	(0:12.18)		
	4	8	WINNING REVOLUTION	12	68.5	0:10.89	0:25.07	1:02.09	0:56.51 [5]	0:45.23 [9]	0:34.34 [9]	0:23.20 [9]	0:11.95 [9]	0.32L	+8
			Taylor Johnstone		1000-800	800-600		(0:05.57)	(0:11.28)	(0:10.89)	(0:11.14)	(0:11.25)	(0:11.95)		
	5	6	MAGIC MAX	10	68.0	0:10.90	0:24.82	1:02.19	0:56.68 [2]	0:45.56 [5]	0:34.66 [5]	0:23.38 [5]	0:12.11 [7]	0.96L	+6
			Sheridan Clarke		1200-1000	800-600		(0:05.51)	(0:11.12)	(0:10.90)	(0:11.28)	(0:11.27)	(0:12.11)		
	6	12	THE GOV	7	68.4	0:10.76	0:25.15	1:02.21	0:56.41 [11]	0:45.11 [11]	0:34.35 [11]	0:23.26 [10]	0:12.12 [8]	1.09L	+0
			Caitlin Tootell		1200-1000	800-600		(0:05.80)	(0:11.30)	(0:10.76)	(0:11.09)	(0:11.14)	(0:12.12)		
	7	1	CALL TO GLORY	4	69.4	0:10.77	0:24.47	1:02.24	0:56.72 [3]	0:45.95 [1]	0:35.05 [1]	0:23.81 [1]	0:12.40 [1]	1.28L	+4
			Jordyn Weatherley		1200-1000	1000-800		(0:05.52)	(0:10.77)	(0:10.90)	(0:11.24)	(0:11.41)	(0:12.40)		
	8	13	HELLO WORLD	9	68.0	0:10.98	0:25.11	1:02.31	0:56.62 [8]	0:45.44 [10]	0:34.46 [10]	0:23.24 [11]	0:12.16 [10]	1.71L	+4
			Rochelle Milnes		1200-1000	800-600		(0:05.69)	(0:11.18)	(0:10.98)	(0:11.22)	(0:11.08)	(0:12.16)		
	9	9	VINTAGE STAR	5	69.6	0:10.85	0:24.75	1:02.57	0:57.10 [1]	0:46.09 [2]	0:35.24 [2]	0:23.88 [3]	0:12.53 [5]	3.33L	+10
			Manoel Nunes		1000-800	800-600		(0:05.47)	(0:11.01)	(0:10.85)	(0:11.36)	(0:11.35)	(0:12.53)		
	10	3	SPARRING	3	68.1	0:10.83	0:24.99	1:02.88	0:57.15 [10]	0:46.06 [8]	0:35.23 [8]	0:24.15 [4]	0:12.82 [6]	5.3L	+0
			Jason Holder		1200-1000	800-600		(0:05.73)	(0:11.09)	(0:10.83)	(0:11.08)	(0:11.33)	(0:12.82)		

Scratched: Port Albert (#2)

Report Created: Sat 31 May 2025 15:17:11 GMT+10 (Note: Timing is based on positional data)

#

[] Position in running at each section and finish

-:--- No data available at this section

NA No data available

Background shading for fastest section

DNF Did not finish **DNT** Did not track

Saddle cloth number



Page 1/14

Morphettville-Professional-2025-05-31

Race 6: Celebrating Michael Ferraro 70th Birthday Handicap - 1050m

31 May 2025 - 2:30PM

Track Rating: Soft 6, Weather: Fine, Rail Position: +10m 1200m-W/Post, +8m remainder

Overall

1:02.04

(0:05.48)

1:02.90

(0:05.85)

1:04.53

(0:05.65)

First

400m

0:25.25

0:24.71

L1000

0:56.56

(0:10.81)

0:57.05 [12]

(0:11.27)

0:58.88 [7]

(0:10.85)

Report Created: Sat 31 May 2025 15:17:11 GMT+10 (Note: Timing is based on positional data)

#

[] Position in running at each section and finish

-:--- No data available at this section

NA No data available

Background shading for fastest section

DNF Did not finish

Saddle cloth number



Barrier

8

11

Top Speed

[km/h]

68.6

1000-800

70.4

1200-1000

Fastest

Section

0:10.84

800-600

0:10.85

1000-800



L800

0:45.75

(0:10.90)

0:45.78 [12]

(0:10.84)

0:48.03 [3]

(0:10.90)

	Margin	Distance Travelled From Winner [m]		
0:12.42 [11]	5.42L	+3		

15.6L

+11

L200

0:12.20

(0:12.20)

(0:12.42)

0:13.71 [12]

(0:13.71)



Horse/Jockev

5 LA DEFENSE

ROSALIA

Alan Lai

Todd Pannell

Section

Field Times

Position

11

12

#

4

Scratched: Port Albert (#2)



L400 0:23.61

(0:11.41)

0:23.75 [12]

(0:11.33)

0:25.65 [8]

(0:11.94)

L600

0:34.85

(0:11.24)

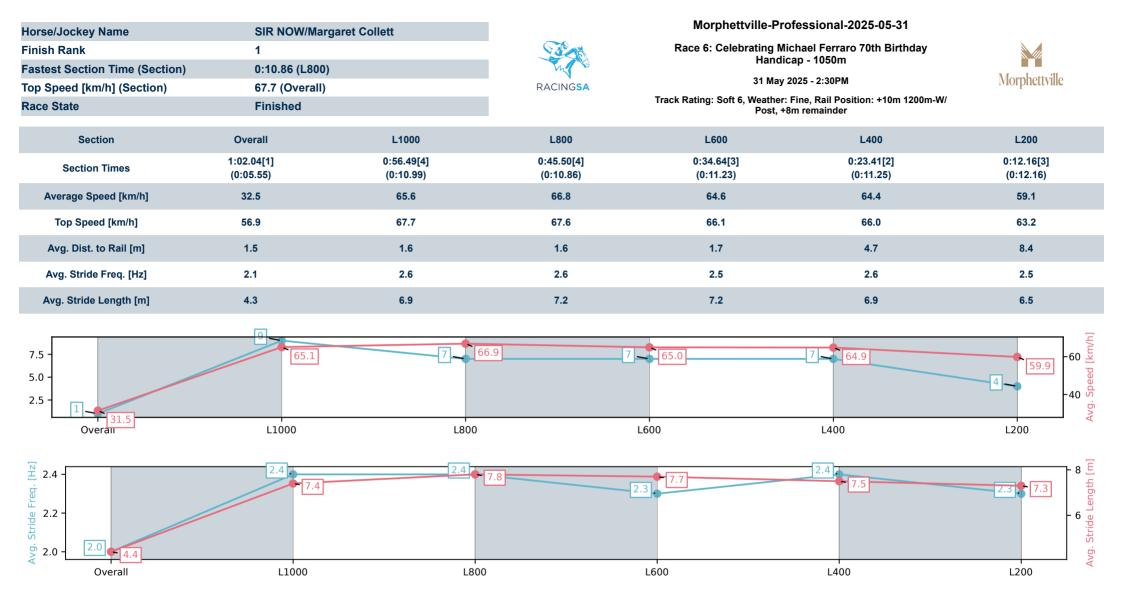
0:34.94 [12]

(0:11.19)

0:37.13 [3]

(0:11.48)



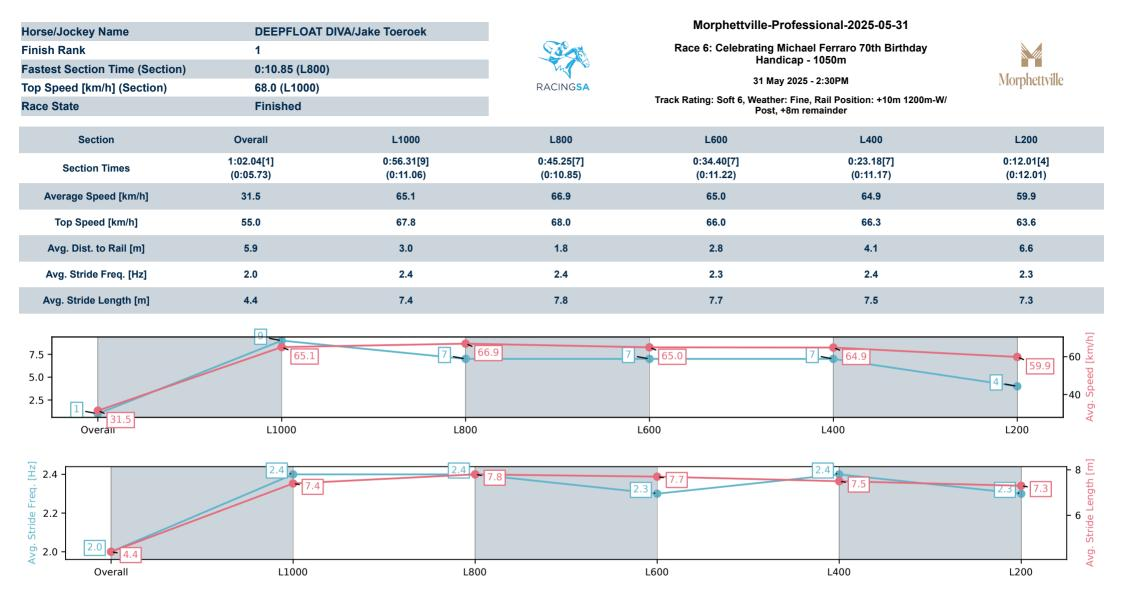


Report Created: Sat 31 May 2025 15:17:13 GMT+10 (Note: Timing is based on positional data)

[] Ranking at each section and finish

-:--- No data available at this section

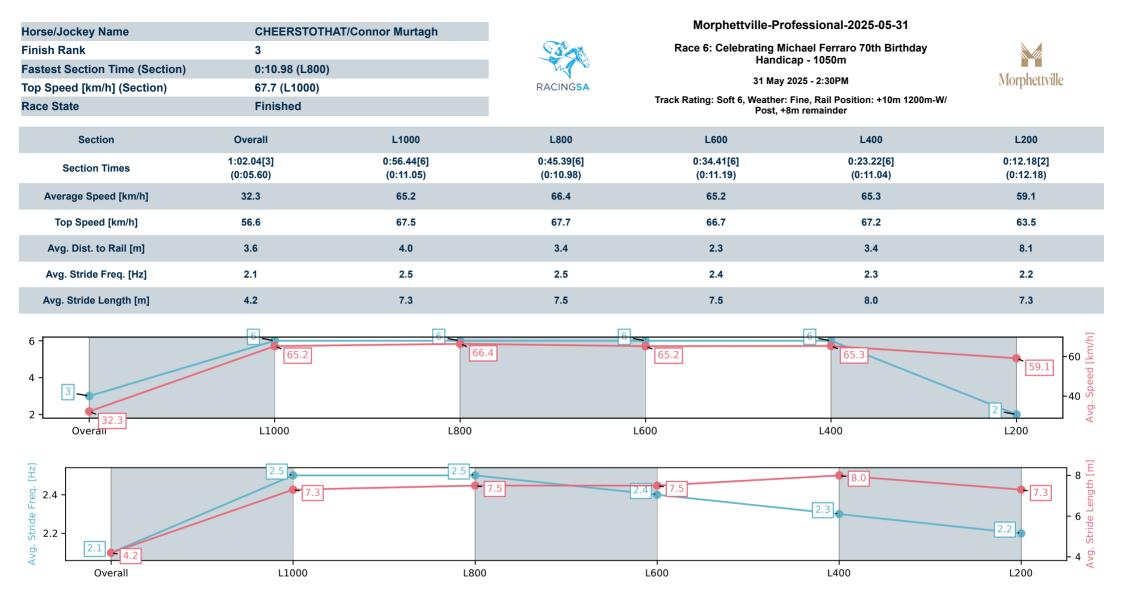




Report Created: Sat 31 May 2025 15:17:14 GMT+10 (Note: Timing is based on positional data)

- [] Ranking at each section and finish
- -:--- No data available at this section
- NA No data available



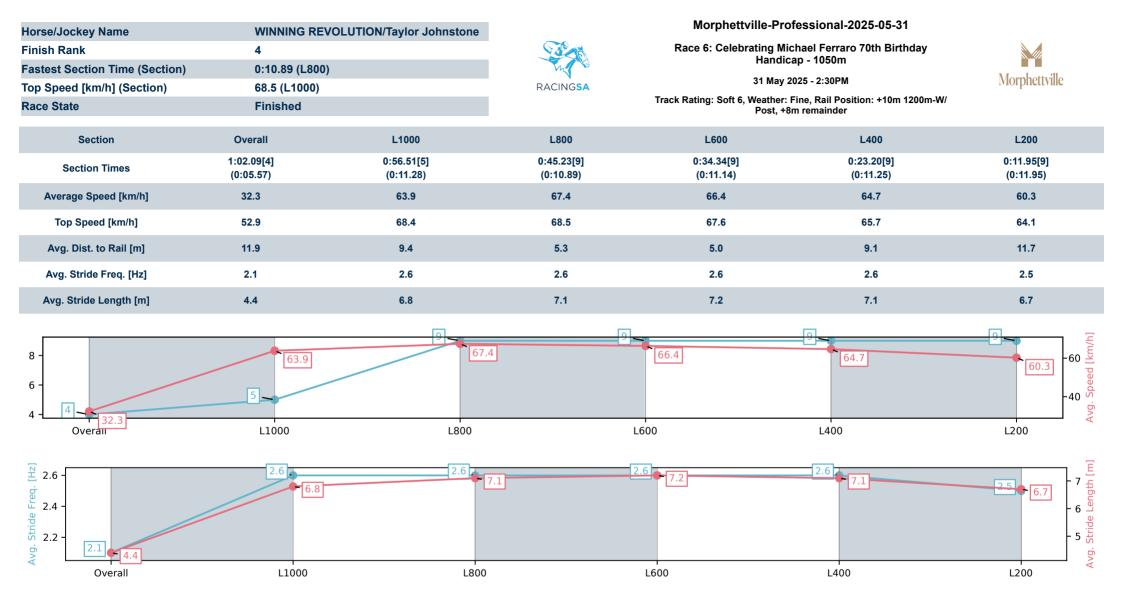


Report Created: Sat 31 May 2025 15:17:15 GMT+10 (Note: Timing is based on positional data)

[] Ranking at each section and finish

-:--- No data available at this section





Report Created: Sat 31 May 2025 15:17:15 GMT+10 (Note: Timing is based on positional data)

[] Ranking at each section and finish

-:--- No data available at this section



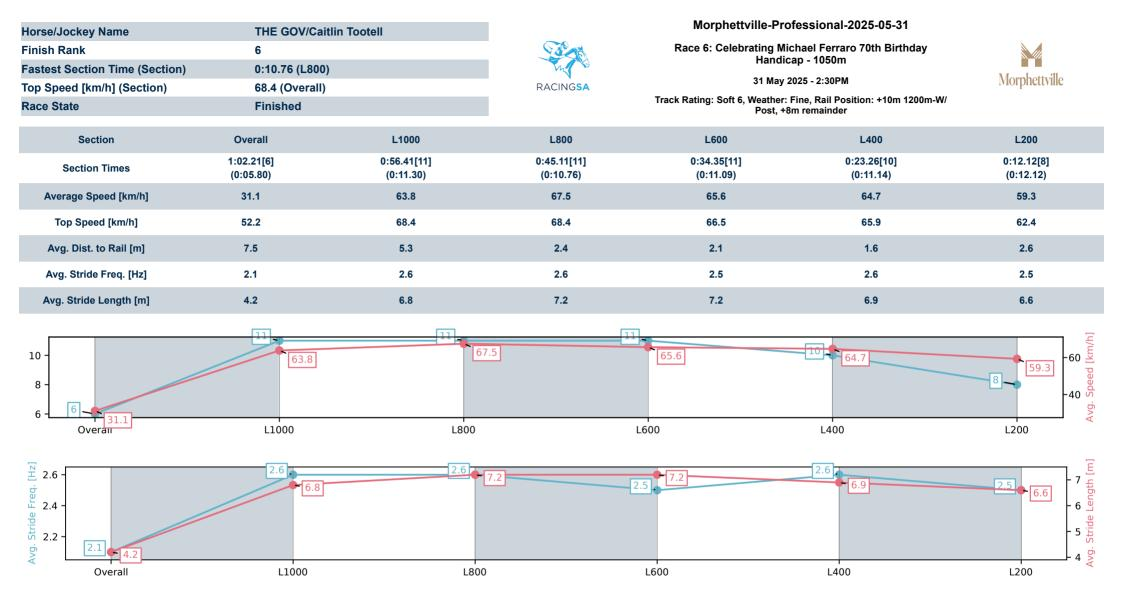
Horse/Jockey Name	MAGIC MAX/Sheri	dan Clarke	Morphettville-Professional-2025-05-31					
Finish Rank	5			Race 6: Celebrating Michael Ferraro 70th Birthday				
Fastest Section Time (Section)	0:10.90 (L800)		The second se		ap - 1050m			
Top Speed [km/h] (Section)	68.0 (Overall)		RACINGSA		025 - 2:30PM	Morphettville		
Race State	Finished			Track Rating: Soft 6, Weather: Post, +8				
Section	Overall	L1000	L800	L600	L400	L200		
Section Times	1:02.19[5] (0:05.51)	0:56.68[2] (0:11.12)	0:45.56[5] (0:10.90)	0:34.66[5] (0:11.28)	0:23.38[5] (0:11.27)	0:12.11[7] (0:12.11)		
Average Speed [km/h]	32.8	64.8	67.2	65.3	64.5	59.5		
Top Speed [km/h]	53.6	68.0	67.5	66.8	65.3	62.5		
Avg. Dist. to Rail [m]	9.9	7.9	4.7	4.4	9.2	13.7		
Avg. Stride Freq. [Hz]	2.2	2.6	2.6	2.5	2.5	2.5		
Avg. Stride Length [m]	4.2	7.0	7.3	7.3	7.2	6.7		
	64.8	5	5	65.3	5 64.5	7 59.5 -40 VA		
Overall	L1000	L800		L600	L400	L200		
2.4 - 2.2 - 2.2 4.2	2.6	2.6 7	.3	2.5	2.5	- 7 - 7 - 6 - 7 - 6 - 6 - 5 - 5 - 5 - 5 - 5 - 5 - 7 - 6 - 7 - 7 - 7 - 7 - 7 - 7 - 7 - 7 - 7 - 7		
Overall	L1000	L800		L600	L400	L200		

Report Created: Sat 31 May 2025 15:17:16 GMT+10 (Note: Timing is based on positional data)

[] Ranking at each section and finish

-:--- No data available at this section

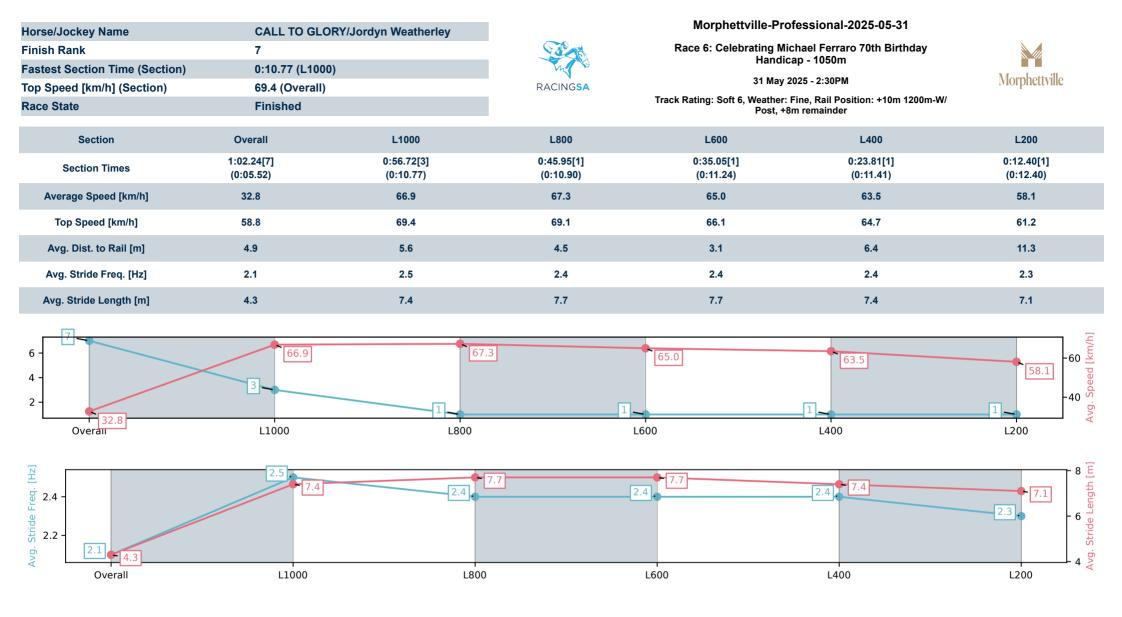




Report Created: Sat 31 May 2025 15:17:17 GMT+10 (Note: Timing is based on positional data)

- [] Ranking at each section and finish
- -:--.- No data available at this section
- NA No data available





Report Created: Sat 31 May 2025 15:17:18 GMT+10 (Note: Timing is based on positional data)

[] Ranking at each section and finish

-:--- No data available at this section



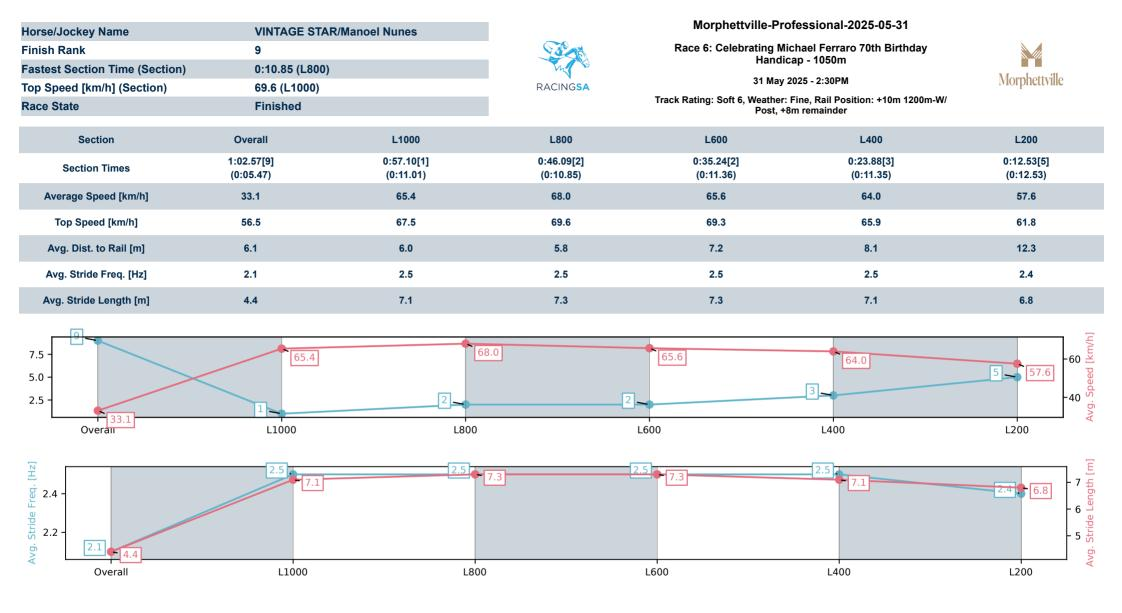
Horse/Jockey Name	HELLO WORLD/R	ochelle Milnes	Morphettville-Professional-2025-05-31				
Finish Rank	8		C C C C C C C C C C C C C C C C C C C	Race 6: Celebrating Michael Ferraro 70th Birthday Handicap - 1050m			
Fastest Section Time (Section)	0:10.98 (L800)		The				
Top Speed [km/h] (Section)	68.0 (Overall)		RACINGSA	31 May 2025 - 2:30PM		Morphettville	
Race State	Finished			Track Rating: Soft 6, Weather: I Post, +8			
Section	Overall	L1000	L800	L600	L400	L200	
Section Times	1:02.31[8] (0:05.69)	0:56.62[8] (0:11.18)	0:45.44[10] (0:10.98)	0:34.46[10] (0:11.22)	0:23.24[11] (0:11.08)	0:12.16[10] (0:12.16)	
Average Speed [km/h]	31.7	64.4	66.8	65.2	65.2	59.2	
Top Speed [km/h]	55.3	68.0	67.6	66.1	66.0	64.5	
Avg. Dist. to Rail [m]	9.2	7.2	4.6	2.9	4.9	8.2	
Avg. Stride Freq. [Hz]	2.1	2.3	2.3	2.3	2.3	2.2	
Avg. Stride Length [m]	4.2	7.7	8.0	7.9	7.7	7.3	
	64.4 10 66.		8	10 _ 65.2	65.2	-40 Specific terms of the second seco	
Overail	L1000	L800		L600	L400	L200	
2.3 - 2.2 - 2.1 - 2.1 - 4.2	2.3	2.3	3.0	2.3 7.9	2.3	2.2. 6 [w] 4 %	
Overall	L1000	L800		L600	L400	L200	

Report Created: Sat 31 May 2025 15:17:19 GMT+10 (Note: Timing is based on positional data)

[] Ranking at each section and finish

-:--- No data available at this section



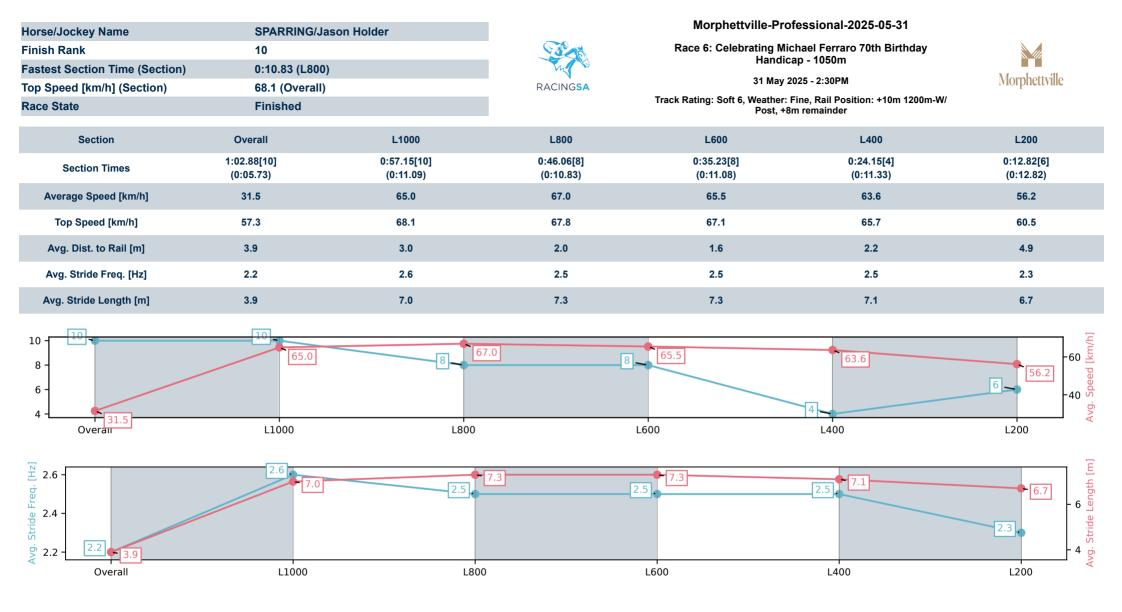


Report Created: Sat 31 May 2025 15:17:20 GMT+10 (Note: Timing is based on positional data)

[] Ranking at each section and finish

-:--- No data available at this section





Report Created: Sat 31 May 2025 15:17:21 GMT+10 (Note: Timing is based on positional data)

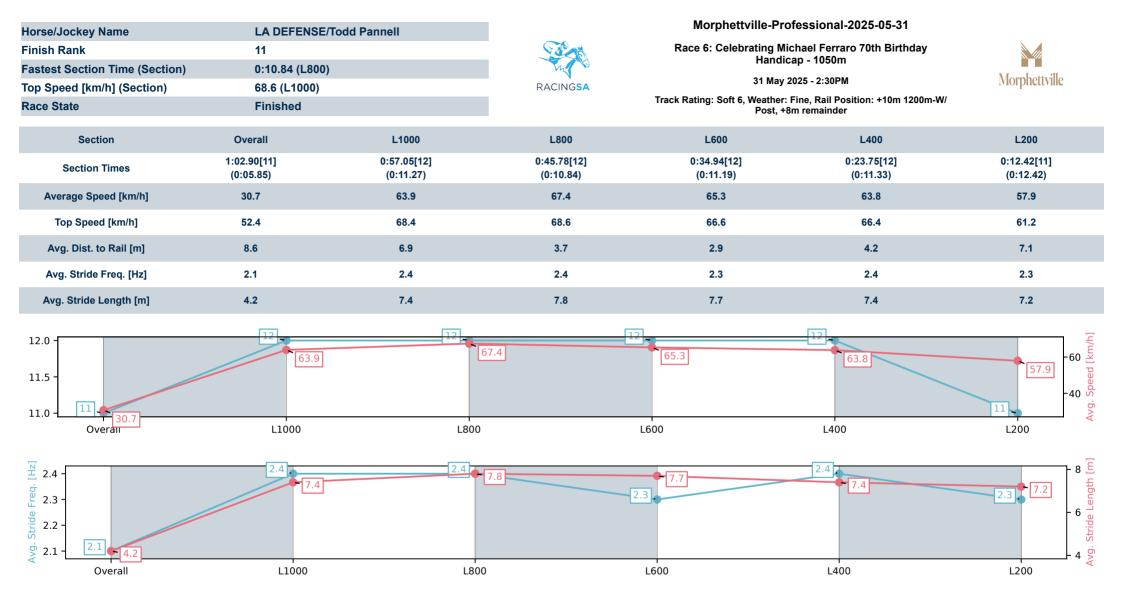
[] Ranking at each section and finish

-:--- No data available at this section

NA No data available



Page 12/14



Report Created: Sat 31 May 2025 15:17:21 GMT+10 (Note: Timing is based on positional data)

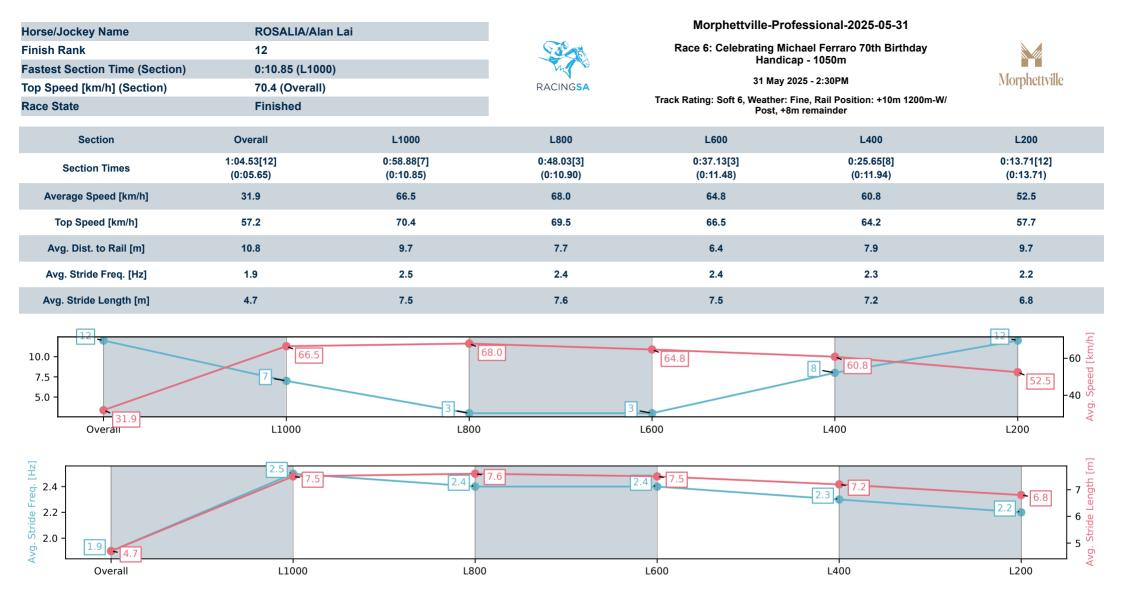
[] Ranking at each section and finish

-:--- No data available at this section

NA No data available



Page 13/14



Report Created: Sat 31 May 2025 15:17:22 GMT+10 (Note: Timing is based on positional data)

[] Ranking at each section and finish

-:--.- No data available at this section

NA No data available



Page 14/14