

17 May 2025 - 1:58PM

Track Rating: Good 4, Weather: Overcast, Rail Position: +5m Entire; Sectional 606m



Section Field Time	s						Overall 1:24.53 (0:13.82)	L1200 1:10.71 (0:11.09)	L1000 0:59.62 (0:11.83)	L800 0:47.79 (0:12.05)	L600 0:35.74 (0:11.92)	L400 0:23.82 (0:11.55)	
Position	#	Horse/Jockey	Barrier	Top Speed [km/h]	Fastest Section	First 400m							Distance Travelled From Winner [m]
1	6	SYNCHRO	10	68.3	0:11.09	0:24.91	1:24.53	1:10.71 [1]	0:59.62 [1]	0:47.79 [1]	0:35.74 [1]	0:23.83 [1]	
		Ben Price		1400-1200	1200-1000		(0:13.82)	(0:11.09)	(0:11.83)	(0:12.05)	(0:11.91)	(0:11.55)	
2	4	STARTS NOW	2	65.5	0:11.36	0:25.60	1:24.93	1:10.69 [7]	0:59.33 [6]	0:47.47 [7]	0:35.30 [7]	0:23.82 [6]	+4
		Jake Toeroek		600-400	1200-1000		(0:14.24)	(0:11.36)	(0:11.86)	(0:12.17)	(0:11.48)	(0:11.38)	
3	7	KATIM'S CLUB	8	67.3	0:10.99	0:25.01	1:25.12	1:11.10 [3]	1:00.11 [2]	0:48.26 [2]	0:36.21 [2]	0:24.38 [2]	+3
		Lachlan Neindorf		1400-1200	1200-1000		(0:14.02)	(0:10.99)	(0:11.85)	(0:12.05)	(0:11.83)	(0:11.95)	
4	8	DUO PERNA	9	65.1	0:11.31	0:25.73	1:25.24	1:10.82 [10]	0:59.51 [10]	0:47.70 [8]	0:35.57 [8]	0:23.99 [8]	+4
		Teagan Voorham		1400-1200	1200-1000		(0:14.42)	(0:11.31)	(0:11.81)	(0:12.13)	(0:11.57)	(0:11.73)	
5	2	FOLLOWING SEA	1	65.4	0:11.25	0:25.66	1:25.27	1:10.86 [9]	0:59.61 [8]	0:47.91 [6]	0:35.90 [5]	0:24.23 [4]	-2
		Jason Holder		1400-1200	1200-1000		(0:14.41)	(0:11.25)	(0:11.70)	(0:12.01)	(0:11.67)	(0:11.79)	
6	1	CHEVAL CHIC	7	64.9	0:11.45	0:25.64	1:25.42	1:11.23 [6]	0:59.78 [7]	0:47.87 [9]	0:35.71 [9]	0:24.11 [9]	+9
		Taylor Johnstone		800-600	1200-1000		(0:14.19)	(0:11.45)	(0:11.91)	(0:12.16)	(0:11.60)	(0:11.62)	
7	9	MY MATE COBBER	6	65.0	0:11.32	0:25.80	1:25.44	1:10.96 [11]	0:59.64 [11]	0:47.70 [11]	0:35.56 [11]	0:23.82 [11]	+4
		Caitlin Tootell		1400-1200	1200-1000		(0:14.48)	(0:11.32)	(0:11.94)	(0:12.14)	(0:11.74)	(0:11.57)	
8	5	MELLIFLUENT	5	66.4	0:11.18	0:25.28	1:25.45	1:11.34 [5]	1:00.16 [4]	0:48.33 [4]	0:36.14 [4]	0:24.37 [5]	+2
		Emily Finnegan		1400-1200	1200-1000		(0:14.11)	(0:11.18)	(0:11.83)	(0:12.19)	(0:11.77)	(0:11.84)	
9	10	MY CRACKLING	3	65.5	0:11.26	0:25.19	1:25.59	1:11.66 [2]	1:00.40 [3]	0:48.54 [3]	0:36.46 [3]	0:24.63 [3]	+0
		Felicity Atkinson		1400-1200	1200-1000		(0:13.93)	(0:11.26)	(0:11.86)	(0:12.08)	(0:11.83)	(0:11.81)	
10	11	BLUE SPECIAL	11	64.4	0:11.47	0:25.71	1:25.90	1:11.66 [8]	1:00.19 [9]	0:48.19 [10]	0:36.03 [10]	0:24.43 [10]	+9
		Jessica Tzaferis		800-600	1200-1000		(0:14.24)	(0:11.47)	(0:12.00)	(0:12.16)	(0:11.60)	(0:11.80)	

Report Created: Sat 17 May 2025 14:45:59 GMT+10 (Note: Timing is based on positional data)

[] Position in running at each section and finish

RACINGSA

-:--.- No data available at this section NA No data available

No data available
Background shading for fastest section

DNF Did not finishDNT Did not track

Saddle cloth number





Race 5: Dominant Handicap - 1400m

17 May 2025 - 1:58PM

Track Rating: Good 4, Weather: Overcast, Rail Position: +5m Entire; Sectional 606m



Section Field Time	es						Overall 1:24.53 (0:13.82)	L1200 1:10.71 (0:11.09)	L1000 0:59.62 (0:11.83)	L800 0:47.79 (0:12.05)	L600 0:35.74 (0:11.92)	L400 0:23.82 (0:11.55)	
Position	#	Horse/Jockey	Barrier	Top Speed [km/h]	Fastest Section	First 400m							Distance Travelled From Winner [m]
11	3	JAPANESE EMPEROR	4	64.7	0:11.33	0:25.43	1:26.57	1:12.47 [4]	1:01.14 [5]	0:49.22 [5]	0:37.05 [6]	0:25.36 [7]	+6
		Jacob Opperman		1400-1200	1200-1000		(0:14.10)	(0:11.33)	(0:11.92)	(0:12.17)	(0:11.69)	(0:12.22)	

Report Created: Sat 17 May 2025 14:45:59 GMT+10 (Note: Timing is based on positional data)

[] Position in running at each section and finish
-:--- No data available at this section

NA No data available

Background shading for fastest section

Saddle cloth number

DNF Did not finish

DNT Did not track





17 May 2025 - 1:58PM

Track Rating: Good 4, Weather: Overcast, Rail Position: +5m Entire; Sectional 606m



Section Field Times

RACINGSA

L200

0:12.28

							(0.12.20)				
Position	#	Horse/Jockey	Barrier	Top Speed [km/h]	Fastest Section	First 400m		Margin			Distance Travelled From Winner [m]
1	6	SYNCHRO	10	68.3	0:11.09	0:24.91	0:12.28 [1]	1:24.53			
		Ben Price		1400-1200	1200-1000		(0:12.28)				
2	4	STARTS NOW	2	65.5	0:11.36	0:25.60	0:12.44 [2]	2.53L			+4
		Jake Toeroek		600-400	1200-1000		(0:12.44)				
3	7	KATIM'S CLUB	8	67.3	0:10.99	0:25.01	0:12.43 [3]	3.69L			+3
		Lachlan Neindorf		1400-1200	1200-1000		(0:12.43)				
4	8	DUO PERNA	9	65.1	0:11.31	0:25.73	0:12.26 [8]	4.48L			+4
		Teagan Voorham		1400-1200	1200-1000		(0:12.26)				
5	2	FOLLOWING SEA	1	65.4	0:11.25	0:25.66	0:12.44 [5]	4.67L			-2
		Jason Holder		1400-1200	1200-1000		(0:12.44)				
6	1	CHEVAL CHIC	7	64.9	0:11.45	0:25.64	0:12.49 [7]	5.59L			+9
		Taylor Johnstone		800-600	1200-1000		(0:12.49)				
7	9	MY MATE COBBER	6	65.0	0:11.32	0:25.80	0:12.24 [9]	5.72L			+4
		Caitlin Tootell		1400-1200	1200-1000		(0:12.24)				
8	5	MELLIFLUENT	5	66.4	0:11.18	0:25.28	0:12.53 [6]	5.77L			+2
		Emily Finnegan		1400-1200	1200-1000		(0:12.53)				
9	10	MY CRACKLING	3	65.5	0:11.26	0:25.19	0:12.82 [4]	6.63L			+0
		Felicity Atkinson		1400-1200	1200-1000		(0:12.82)				
10	11	BLUE SPECIAL	11	64.4	0:11.47	0:25.71	0:12.63 [10]	8.55L			+9
		Jessica Tzaferis		800-600	1200-1000		(0:12.63)				

Report Created: Sat 17 May 2025 14:45:59 GMT+10 (Note: Timing is based on positional data)

[] Position in running at each section and finish ----- No data available at this section

Saddle cloth number

DNF Did not finish

DNT Did not track

NA No data available

Background shading for fastest section



Page 3/15



Race 5: Dominant Handicap - 1400m

17 May 2025 - 1:58PM

Track Rating: Good 4, Weather: Overcast, Rail Position: +5m Entire; Sectional 606m



 Section
 L200

 Field Times
 0:12.28

 (0:12.28)
 (0:12.28)

Position	#	Horse/Jockey	Barrier	Top Speed [km/h]	Fastest Section	First 400m		Margin			Distance Travelled From Winner [m]
11	3	JAPANESE EMPEROR	4	64.7	0:11.33	0:25.43	0:13.14 [11]	12.77L			+6
		Jacob Opperman		1400-1200	1200-1000		(0:13.14)				



[] Position in running at each section and finish
-:--- No data available at this section

NA No data available

Background shading for fastest section

Saddle cloth numberDNF Did not finish

DNF Did not finish **DNT** Did not track



Horse/Jockey Name SYNCHRO/Ben Price Finish Rank 1 Fastest Section Time (Section) 0:11.09 (L1200) Top Speed [km/h] (Section) 68.3 (Overall)

Finished



Morphettville Parks-Professional-2025-05-17

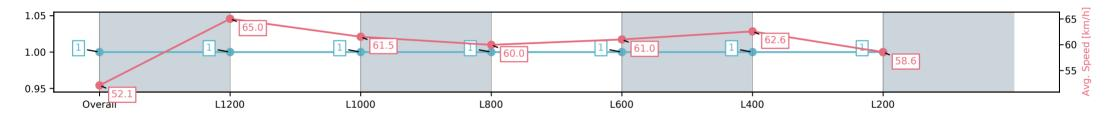
Race 5: Dominant Handicap - 1400m

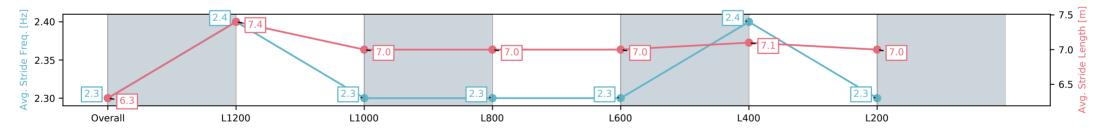
17 May 2025 - 1:58PM



Track Rating: Good 4, Weather: Overcast, Rail Position: +5m Entire; Sectional 606m

Section	Overall	L1200	L1000	L800	L600	L400	L200
Section Times	1:24.53[1] (0:13.82)	1:10.71[1] (0:11.09)	0:59.62[1] (0:11.83)	0:47.79[1] (0:12.05)	0:35.74[1] (0:11.91)	0:23.83[1] (0:11.55)	0:12.28[1] (0:12.28)
Average Speed [km/h]	52.1	65.0	61.5	60.0	61.0	62.6	58.6
Top Speed [km/h]	65.3	68.3	64.4	60.4	62.3	63.0	62.2
Avg. Dist. to Rail [m]	8.8	2.6	2.1	1.6	1.6	1.7	3.2
Avg. Stride Freq. [Hz]	2.3	2.4	2.3	2.3	2.3	2.4	2.3
Avg. Stride Length [m]	6.3	7.4	7.0	7.0	7.0	7.1	7.0







[] Ranking at each section and finish

:--.- No data available at this section

NA No data available

Race State



Horse/Jockey Name STARTS NOW/Jake Toeroek Finish Rank 2 Fastest Section Time (Section) 0:11.36 (L1200)

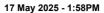
65.5 (L600)

Finished



Morphettville Parks-Professional-2025-05-17

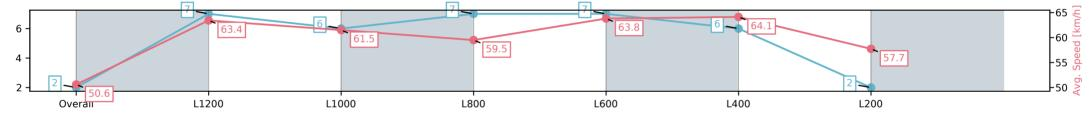
Race 5: Dominant Handicap - 1400m

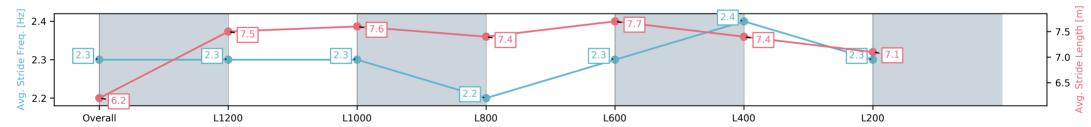




Track Rating: Good 4, Weather: Overcast, Rail Position: +5m Entire; Sectional 606m

Section	Overall	L1200	L1000	L800	L600	L400	L200
Section Times	1:24.93[2] (0:14.24)	1:10.69[7] (0:11.36)	0:59.33[6] (0:11.86)	0:47.47[7] (0:12.17)	0:35.30[7] (0:11.48)	0:23.82[6] (0:11.38)	0:12.44[2] (0:12.44)
Average Speed [km/h]	50.6	63.4	61.5	59.5	63.8	64.1	57.7
Top Speed [km/h]	63.3	64.6	62.5	61.4	65.3	65.5	62.4
Avg. Dist. to Rail [m]	3.5	2.8	2.6	2.1	3.3	5.7	5.8
Avg. Stride Freq. [Hz]	2.3	2.3	2.3	2.2	2.3	2.4	2.3
Avg. Stride Length [m]	6.2	7.5	7.6	7.4	7.7	7.4	7.1





Report Created: Sat 17 May 2025 14:46:02 GMT+10 (Note: Timing is based on positional data)

] Ranking at each section and finish

:--.- No data available at this section

Top Speed [km/h] (Section)

Race State



Horse/Jockey Name KATIM'S CLUB/Lachlan Neindorf

Finished

Finish Rank 3

Race State

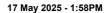
Fastest Section Time (Section) 0:10.99 (L1200)

Top Speed [km/h] (Section) 67.3 (Overall)



Morphettville Parks-Professional-2025-05-17

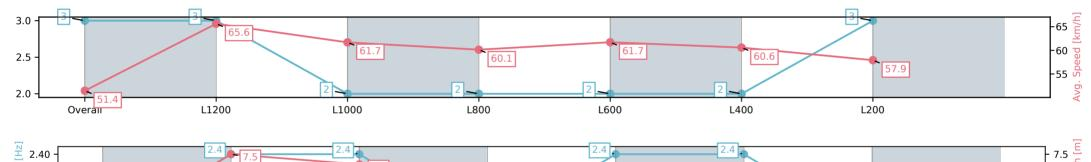
Race 5: Dominant Handicap - 1400m

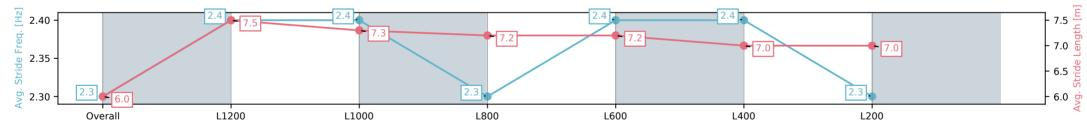




Track Rating: Good 4, Weather: Overcast, Rail Position: +5m Entire; Sectional 606m

Section	Overall	L1200	L1000	L800	L600	L400	L200
Section Times	1:25.12[3] (0:14.02)	1:11.10[3] (0:10.99)	1:00.11[2] (0:11.85)	0:48.26[2] (0:12.05)	0:36.21[2] (0:11.83)	0:24.38[2] (0:11.95)	0:12.43[3] (0:12.43)
Average Speed [km/h]	51.4	65.6	61.7	60.1	61.7	60.6	57.9
Top Speed [km/h]	66.3	67.3	64.1	61.8	62.5	62.5	60.7
Avg. Dist. to Rail [m]	8.6	6.1	2.7	2.2	2.6	2.8	2.9
Avg. Stride Freq. [Hz]	2.3	2.4	2.4	2.3	2.4	2.4	2.3
Avg. Stride Length [m]	6.0	7.5	7.3	7.2	7.2	7.0	7.0





Report Created: Sat 17 May 2025 14:46:03 GMT+10 (Note: Timing is based on positional data)

] Ranking at each section and finish

:--.- No data available at this section



Horse/Jockey Name **DUO PERNA/Teagan Voorham** Finish Rank

Finished

4

Race State


Fastest Section Time (Section) 0:11.31 (L1200)

Top Speed [km/h] (Section) 65.1 (Overall)



Morphettville Parks-Professional-2025-05-17

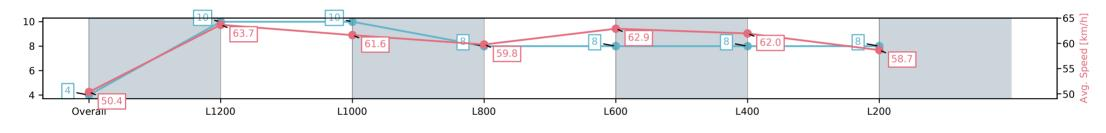
Race 5: Dominant Handicap - 1400m

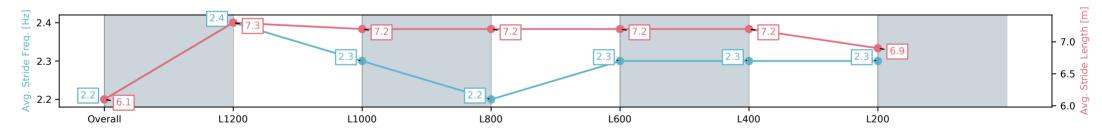




Track Rating: Good 4, Weather: Overcast, Rail Position: +5m Entire; Sectional 606m

Section	Overall	L1200	L1000	L800	L600	L400	L200
Section Times	1:25.24[4] (0:14.42)	1:10.82[10] (0:11.31)	0:59.51[10] (0:11.81)	0:47.70[8] (0:12.13)	0:35.57[8] (0:11.57)	0:23.99[8] (0:11.73)	0:12.26[8] (0:12.26)
Average Speed [km/h]	50.4	63.7	61.6	59.8	62.9	62.0	58.7
Top Speed [km/h]	64.2	65.1	62.6	60.6	63.7	62.9	61.5
Avg. Dist. to Rail [m]	6.2	2.0	2.2	1.8	2.5	4.4	7.0
Avg. Stride Freq. [Hz]	2.2	2.4	2.3	2.2	2.3	2.3	2.3
Avg. Stride Length [m]	6.1	7.3	7.2	7.2	7.2	7.2	6.9





Report Created: Sat 17 May 2025 14:46:04 GMT+10 (Note: Timing is based on positional data)

Ranking at each section and finish

No data available at this section

No data available NA



Horse/Jockey Name **FOLLOWING SEA/Jason Holder** Finish Rank 5

0:11.25 (L1200)

65.4 (Overall)

Finished



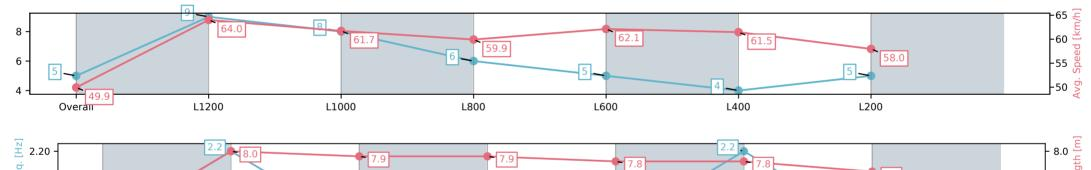
Morphettville Parks-Professional-2025-05-17 Race 5: Dominant Handicap - 1400m

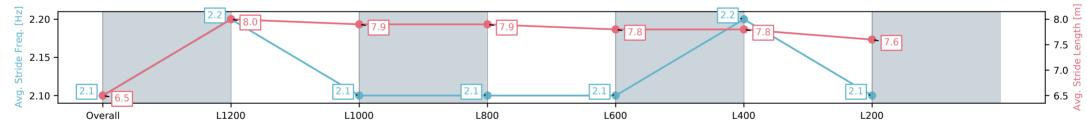


17 May 2025 - 1:58PM

Track Rating: Good 4, Weather: Overcast, Rail Position: +5m Entire; Sectional 606m

Section	Overall	L1200	L1000	L800	L600	L400	L200
Section Times	1:25.27[5] (0:14.41)	1:10.86[9] (0:11.25)	0:59.61[8] (0:11.70)	0:47.91[6] (0:12.01)	0:35.90[5] (0:11.67)	0:24.23[4] (0:11.79)	0:12.44[5] (0:12.44)
Average Speed [km/h]	49.9	64.0	61.7	59.9	62.1	61.5	58.0
Top Speed [km/h]	63.5	65.4	62.6	61.0	62.6	62.5	59.9
Avg. Dist. to Rail [m]	1.6	1.3	0.7	0.3	1.2	4.5	5.6
Avg. Stride Freq. [Hz]	2.1	2.2	2.1	2.1	2.1	2.2	2.1
Avg. Stride Length [m]	6.5	8.0	7.9	7.9	7.8	7.8	7.6







Ranking at each section and finish

No data available at this section

Fastest Section Time (Section)

Top Speed [km/h] (Section)

Race State



Horse/Jockey Name **CHEVAL CHIC/Taylor Johnstone** Finish Rank 6

0:11.45 (L1200)

64.9 (L800)

Finished



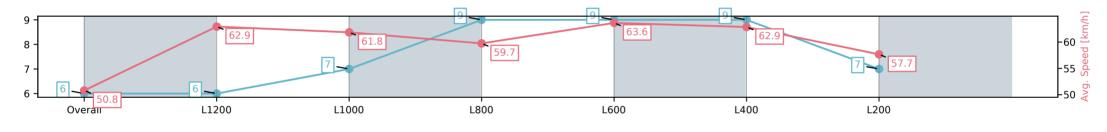
Morphettville Parks-Professional-2025-05-17 Race 5: Dominant Handicap - 1400m

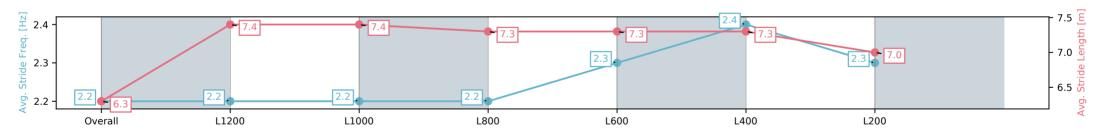


17 May 2025 - 1:58PM

Track Rating: Good 4, Weather: Overcast, Rail Position: +5m Entire; Sectional 606m

Section	Overall	L1200	L1000	L800	L600	L400	L200
Section Times	1:25.42[6] (0:14.19)	1:11.23[6] (0:11.45)	0:59.78[7] (0:11.91)	0:47.87[9] (0:12.16)	0:35.71[9] (0:11.60)	0:24.11[9] (0:11.62)	0:12.49[7] (0:12.49)
Average Speed [km/h]	50.8	62.9	61.8	59.7	63.6	62.9	57.7
Top Speed [km/h]	63.6	64.2	62.2	60.9	64.9	64.6	61.5
Avg. Dist. to Rail [m]	7.6	4.1	4.2	3.8	4.5	6.5	8.1
Avg. Stride Freq. [Hz]	2.2	2.2	2.2	2.2	2.3	2.4	2.3
Avg. Stride Length [m]	6.3	7.4	7.4	7.3	7.3	7.3	7.0





Report Created: Sat 17 May 2025 14:46:06 GMT+10 (Note: Timing is based on positional data)

Ranking at each section and finish

No data available at this section

Fastest Section Time (Section)

Top Speed [km/h] (Section)

Race State

No data available NA



Horse/Jockey Name MY MATE COBBER/Caitlin Tootell

Finish Rank 7

Fastest Section Time (Section) 0:11.32 (L1200)

Top Speed [km/h] (Section) 65.0 (Overall)
Race State Finished



Morphettville Parks-Professional-2025-05-17

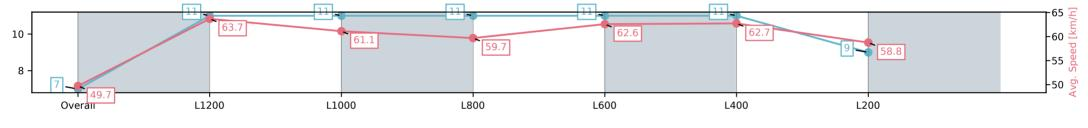
Race 5: Dominant Handicap - 1400m

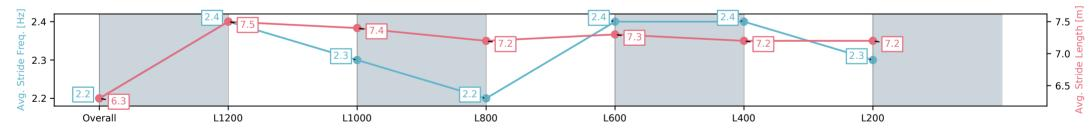




Track Rating: Good 4, Weather: Overcast, Rail Position: +5m Entire; Sectional 606m

Section	Overall	L1200	L1000	L800	L600	L400	L200
Section Times	1:25.44[7] (0:14.48)	1:10.96[11] (0:11.32)	0:59.64[11] (0:11.94)	0:47.70[11] (0:12.14)	0:35.56[11] (0:11.74)	0:23.82[11] (0:11.57)	0:12.24[9] (0:12.24)
Average Speed [km/h]	49.7	63.7	61.1	59.7	62.6	62.7	58.8
Top Speed [km/h]	62.8	65.0	62.2	62.2	64.0	64.4	62.2
Avg. Dist. to Rail [m]	5.4	2.7	2.5	2.6	3.4	3.3	4.2
Avg. Stride Freq. [Hz]	2.2	2.4	2.3	2.2	2.4	2.4	2.3
Avg. Stride Length [m]	6.3	7.5	7.4	7.2	7.3	7.2	7.2





Report Created: Sat 17 May 2025 14:46:07 GMT+10 (Note: Timing is based on positional data)

[] Ranking at each section and finish

:--.- No data available at this section



Horse/Jockey Name **MELLIFLUENT/Emily Finnegan** Finish Rank 8

Top Speed [km/h] (Section)

Race State





Finished



Morphettville Parks-Professional-2025-05-17

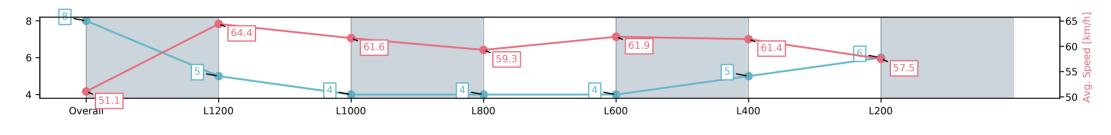
Race 5: Dominant Handicap - 1400m

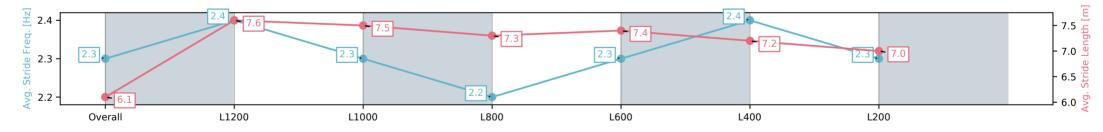




Track Rating: Good 4, Weather: Overcast, Rail Position: +5m Entire; Sectional 606m

Section	Overall	L1200	L1000	L800	L600	L400	L200
Section Times	1:25.45[8] (0:14.11)	1:11.34[5] (0:11.18)	1:00.16[4] (0:11.83)	0:48.33[4] (0:12.19)	0:36.14[4] (0:11.77)	0:24.37[5] (0:11.84)	0:12.53[6] (0:12.53)
Average Speed [km/h]	51.1	64.4	61.6	59.3	61.9	61.4	57.5
Top Speed [km/h]	64.2	66.4	62.6	60.5	62.7	62.9	60.6
Avg. Dist. to Rail [m]	5.6	3.6	2.0	1.5	2.4	4.9	6.8
Avg. Stride Freq. [Hz]	2.3	2.4	2.3	2.2	2.3	2.4	2.3
Avg. Stride Length [m]	6.1	7.6	7.5	7.3	7.4	7.2	7.0





Report Created: Sat 17 May 2025 14:46:08 GMT+10 (Note: Timing is based on positional data)

Ranking at each section and finish

No data available at this section



Horse/Jockey Name MY CRACKLING/Felicity Atkinson

Finished

Finish Rank 9

Race State


Fastest Section Time (Section) 0:11.26 (L1200)

Top Speed [km/h] (Section) 65.5 (Overall)



Morphettville Parks-Professional-2025-05-17

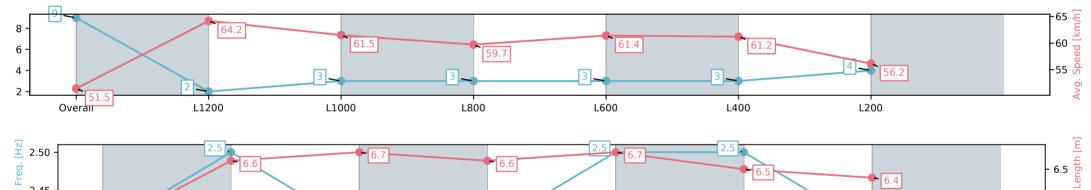
Race 5: Dominant Handicap - 1400m

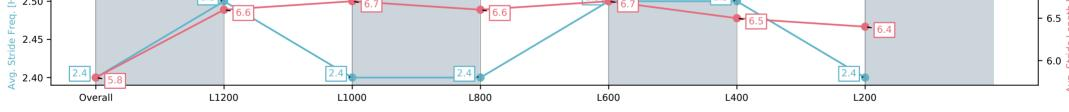




Track Rating: Good 4, Weather: Overcast, Rail Position: +5m Entire; Sectional 606m

Section	Overall	L1200	L1000	L800	L600	L400	L200
Section Times	1:25.59[9] (0:13.93)	1:11.66[2] (0:11.26)	1:00.40[3] (0:11.86)	0:48.54[3] (0:12.08)	0:36.46[3] (0:11.83)	0:24.63[3] (0:11.81)	0:12.82[4] (0:12.82)
Average Speed [km/h]	51.5	64.2	61.5	59.7	61.4	61.2	56.2
Top Speed [km/h]	65.5	65.5	62.9	60.6	61.8	61.9	58.8
Avg. Dist. to Rail [m]	5.0	2.5	2.1	1.6	1.6	1.9	2.0
Avg. Stride Freq. [Hz]	2.4	2.5	2.4	2.4	2.5	2.5	2.4
Avg. Stride Length [m]	5.8	6.6	6.7	6.6	6.7	6.5	6.4







[] Ranking at each section and finish

:--.- No data available at this section



Horse/Jockey Name BLUE SPECIAL/Jessica Tzaferis

Finished

Finish Rank 10

Fastest Section Time (Section) 0:11

Top Speed [km/h] (Section) 64.4 (L800)

Race State





Morphettville Parks-Professional-2025-05-17

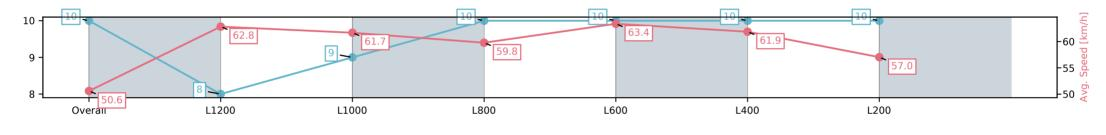
Race 5: Dominant Handicap - 1400m

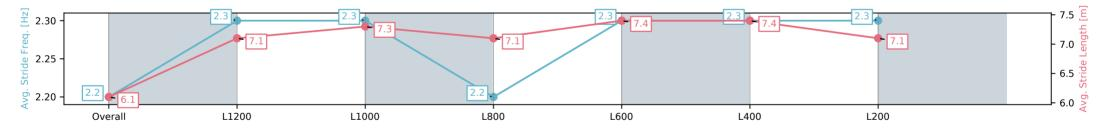
17 May 2025 - 1:58PM



Track Rating: Good 4, Weather: Overcast, Rail Position: +5m Entire; Sectional 606m

Section	Overall	L1200	L1000	L800	L600	L400	L200
Section Times	1:25.90[10] (0:14.24)	1:11.66[8] (0:11.47)	1:00.19[9] (0:12.00)	0:48.19[10] (0:12.16)	0:36.03[10] (0:11.60)	0:24.43[10] (0:11.80)	0:12.63[10] (0:12.63)
Average Speed [km/h]	50.6	62.8	61.7	59.8	63.4	61.9	57.0
Top Speed [km/h]	61.5	64.2	62.3	61.7	64.4	63.5	60.9
Avg. Dist. to Rail [m]	10.4	5.1	4.8	3.8	4.3	7.0	10.2
Avg. Stride Freq. [Hz]	2.2	2.3	2.3	2.2	2.3	2.3	2.3
Avg. Stride Length [m]	6.1	7.1	7.3	7.1	7.4	7.4	7.1





Report Created: Sat 17 May 2025 14:46:10 GMT+10 (Note: Timing is based on positional data)

Ranking at each section and finish

:--.- No data available at this section



Horse/Jockey Name JAPANESE EMPEROR/Jacob Opperman

Finished

Finish Rank 11

Race State


Fastest Section Time (Section) 0:11.33 (L1200)

Top Speed [km/h] (Section) 64.7 (Overall)



Morphettville Parks-Professional-2025-05-17

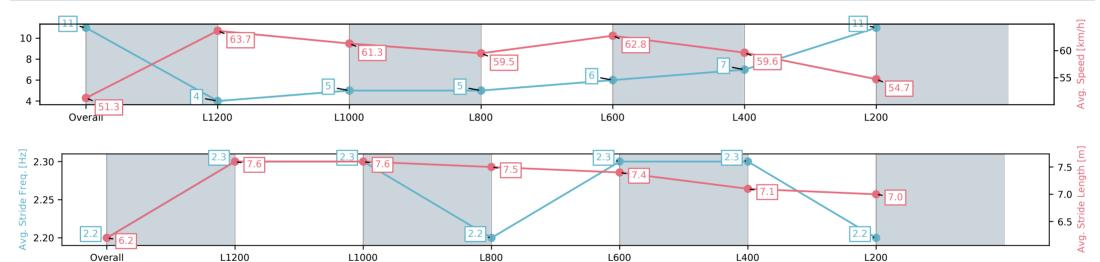
Race 5: Dominant Handicap - 1400m





Track Rating: Good 4, Weather: Overcast, Rail Position: +5m Entire; Sectional 606m

Section	Overall	L1200	L1000	L800	L600	L400	L200
Section Times	1:26.57[11] (0:14.10)	1:12.47[4] (0:11.33)	1:01.14[5] (0:11.92)	0:49.22[5] (0:12.17)	0:37.05[6] (0:11.69)	0:25.36[7] (0:12.22)	0:13.14[11] (0:13.14)
Average Speed [km/h]	51.3	63.7	61.3	59.5	62.8	59.6	54.7
Top Speed [km/h]	62.9	64.7	62.5	61.6	64.2	61.5	58.1
Avg. Dist. to Rail [m]	5.2	3.5	3.2	2.6	3.4	5.8	8.6
Avg. Stride Freq. [Hz]	2.2	2.3	2.3	2.2	2.3	2.3	2.2
Avg. Stride Length [m]	6.2	7.6	7.6	7.5	7.4	7.1	7.0





Ranking at each section and finish

:--.- No data available at this section

