### **Morphettville Parks-Professional-2025-05-17**



17 May 2025 - 11:38AM

Track Rating: Good 4, Weather: Overcast, Rail Position: +5m Entire; Sectional 606m



Section Field Time	es						Overall 0:57.47 (0:13.70)	L800 0:43.77 (0:10.46)	L600 0:33.30 (0:10.75)	L400 0:22.55 (0:10.92)	L200 0:11.64 (0:11.64)		
Position	#	Horse/Jockey	Barrier	Top Speed [km/h]	Fastest Section	First 400m						Margin	Distance Travelled From Winner [m]
1	10	ESHA	3	70.4	0:10.49	0:24.19	0:57.47	0:43.77 [1]	0:33.28 [2]	0:22.56 [1]	0:11.64 [1]	0:57.47	
		Jessica Tzaferis		1000-800	800-600		(0:13.70)	(0:10.49)	(0:10.72)	(0:10.92)	(0:11.64)		
2	9	CHISHOLM	6	70.7	0:10.49	0:24.19	0:58.00	0:44.30 [2]	0:33.81 [3]	0:22.91 [4]	0:11.83 [3]	3.44L	+1
		Lachlan Neindorf		1000-800	800-600		(0:13.70)	(0:10.49)	(0:10.90)	(0:11.08)	(0:11.83)		
3	6	SECTORS	2	70.3	0:10.40	0:24.56	0:58.17	0:44.01 [7]	0:33.61 [6]	0:22.96 [5]	0:11.79 [5]	4.56L	-3
		Taylor Johnstone		1000-800	800-600		(0:14.16)	(0:10.40)	(0:10.65)	(0:11.17)	(0:11.79)		
4	2	CALADAN	7	70.2	0:10.40	0:24.16	0:58.30	0:44.54 [3]	0:34.14 [1]	0:23.33 [2]	0:12.15 [2]	5.41L	+1
		Jake Toeroek		1000-800	800-600		(0:13.76)	(0:10.40)	(0:10.81)	(0:11.18)	(0:12.15)		
5	1	ARAMOSO	1	70.8	0:10.33	0:24.25	0:58.38	0:44.46 [5]	0:34.13 [4]	0:23.37 [3]	0:12.11 [4]	5.96L	+0
		Connor Murtagh		1000-800	800-600		(0:13.92)	(0:10.33)	(0:10.76)	(0:11.26)	(0:12.11)		
6	4	INVINCIBLE ALICE	5	70.1	0:10.59	0:24.67	0:58.97	0:44.89 [6]	0:34.30 [7]	0:23.23 [7]	0:11.80 [7]	9.82L	+6
		Jason Holder		1000-800	800-600		(0:14.08)	(0:10.59)	(0:11.07)	(0:11.43)	(0:11.80)		
7	11	ONE MORE SONG	4	69.5	0:10.56	0:24.33	0:59.20	0:45.43 [4]	0:34.87 [5]	0:23.82 [6]	0:12.19 [6]	11.33L	+4
		Felicity Atkinson		1000-800	800-600		(0:13.77)	(0:10.56)	(0:11.05)	(0:11.63)	(0:12.19)		

Scratched: Rich Lady (#3), Mystic Wonder (#5), Stars Are Aligning (#7), Vegapine Belle (#8)

Report Created: Sat 17 May 2025 12:26:59 GMT+10 (Note: Timing is based on positional data)

[] Position in running at each section and finish ----- No data available at this section

RACINGSA

NA No data available

Background shading for fastest section

# Saddle cloth number

DNF Did not finish

**DNT** Did not track



# Horse/Jockey Name ESHA/Jessica Tzaferis Finish Rank 1 Fastest Section Time (Section) 0:10.49 (L800) Top Speed [km/h] (Section) 70.4 (Overall)

**Finished** 



### Morphettville Parks-Professional-2025-05-17

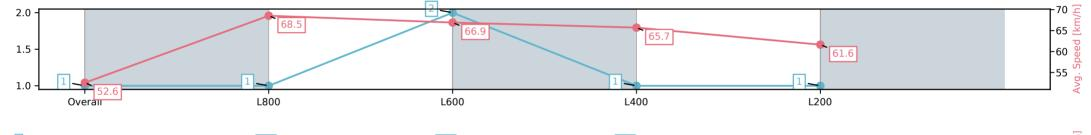
### Race 1: Festival Hire Maiden Plate - 1000m

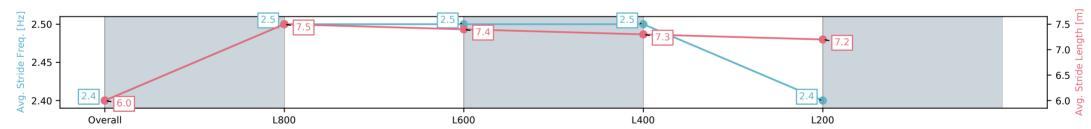


17 May 2025 - 11:38AM

### Track Rating: Good 4, Weather: Overcast, Rail Position: +5m Entire; Sectional 606m

Section	Overall	L800	L600	L400	L200
Section Times	0:57.47[1] (0:13.70)	0:43.77[1] (0:10.49)	0:33.28[2] (0:10.72)	0:22.56[1] (0:10.92)	0:11.64[1] (0:11.64)
Average Speed [km/h]	52.6	68.5	66.9	65.7	61.6
Top Speed [km/h]	69.6	70.4	68.6	66.5	64.8
Avg. Dist. to Rail [m]	2.9	0.7	0.6	1.2	1.4
Avg. Stride Freq. [Hz]	2.4	2.5	2.5	2.5	2.4
Avg. Stride Length [m]	6.0	7.5	7.4	7.3	7.2





Report Created: Sat 17 May 2025 12:27:00 GMT+10 (Note: Timing is based on positional data)

[] Ranking at each section and finish

:--.- No data available at this section

NA No data available



# Horse/Jockey Name CHISHOLM/Lachlan Neindorf Finish Rank 2 Fastest Section Time (Section) 0:10.49 (L800) Top Speed [km/h] (Section) 70.7 (Overall)

**Finished** 



### Morphettville Parks-Professional-2025-05-17

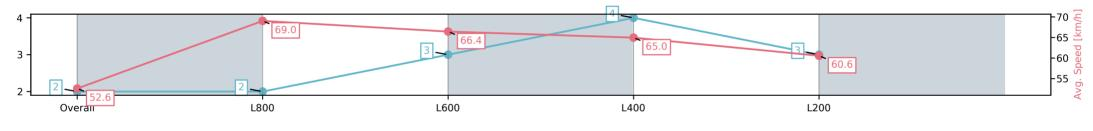
### Race 1: Festival Hire Maiden Plate - 1000m



17 May 2025 - 11:38AM

### Track Rating: Good 4, Weather: Overcast, Rail Position: +5m Entire; Sectional 606m

Section	Overall	L800	L600	L400	L200
Section Times	0:58.00[2] (0:13.70)	0:44.30[2] (0:10.49)	0:33.81[3] (0:10.90)	0:22.91[4] (0:11.08)	0:11.83[3] (0:11.83)
Average Speed [km/h]	52.6	69.0	66.4	65.0	60.6
Top Speed [km/h]	70.7	70.7	67.3	65.8	64.0
Avg. Dist. to Rail [m]	5.8	2.5	1.0	0.7	1.8
Avg. Stride Freq. [Hz]	2.4	2.6	2.5	2.5	2.4
Avg. Stride Length [m]	5.8	7.4	7.1	7.0	6.8





Report Created: Sat 17 May 2025 12:27:01 GMT+10 (Note: Timing is based on positional data)

Ranking at each section and finish

-:--.- No data available at this section

NA No data available



# Horse/Jockey Name SECTORS/Taylor Johnstone Finish Rank 3 Fastest Section Time (Section) 0:10.40 (L800) Top Speed [km/h] (Section) 70.3 (Overall)

**Finished** 



### Morphettville Parks-Professional-2025-05-17

### Race 1: Festival Hire Maiden Plate - 1000m



17 May 2025 - 11:38AM

### Track Rating: Good 4, Weather: Overcast, Rail Position: +5m Entire; Sectional 606m

Section	Overall	L800	L600	L400	L200
Section Times	0:58.17[3] (0:14.16)	0:44.01[7] (0:10.40)	0:33.61[6] (0:10.65)	0:22.96[5] (0:11.17)	0:11.79[5] (0:11.79)
Average Speed [km/h]	50.9	69.2	66.8	64.7	60.8
Top Speed [km/h]	69.5	70.3	67.9	65.7	62.9
Avg. Dist. to Rail [m]	3.3	0.9	1.6	3.4	6.6
Avg. Stride Freq. [Hz]	2.3	2.5	2.5	2.5	2.5
Avg. Stride Length [m]	6.0	7.6	7.4	7.0	6.8





Report Created: Sat 17 May 2025 12:27:02 GMT+10 (Note: Timing is based on positional data)

[] Ranking at each section and finish

:--.- No data available at this section

NA No data available



# Horse/Jockey Name CALADAN/Jake Toeroek Finish Rank 4 Fastest Section Time (Section) 0:10.40 (L800) Top Speed [km/h] (Section) 70.2 (Overall)

**Finished** 



### Morphettville Parks-Professional-2025-05-17

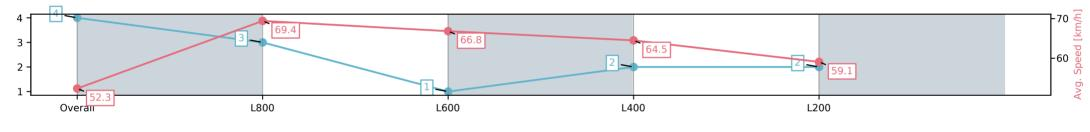
### Race 1: Festival Hire Maiden Plate - 1000m

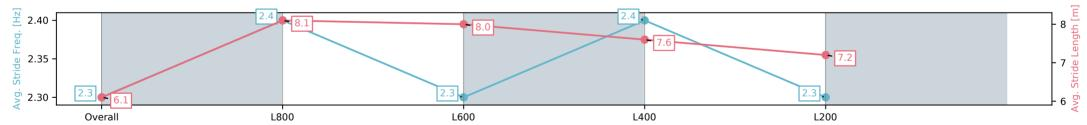


17 May 2025 - 11:38AM

### Track Rating: Good 4, Weather: Overcast, Rail Position: +5m Entire; Sectional 606m

Section	Overall	L800	L600	L400	L200
Section Times	0:58.30[4] (0:13.76)	0:44.54[3] (0:10.40)	0:34.14[1] (0:10.81)	0:23.33[2] (0:11.18)	0:12.15[2] (0:12.15)
Average Speed [km/h]	52.3	69.4	66.8	64.5	59.1
Top Speed [km/h]	69.1	70.2	68.1	66.7	62.4
Avg. Dist. to Rail [m]	5.7	1.9	0.9	2.3	4.2
Avg. Stride Freq. [Hz]	2.3	2.4	2.3	2.4	2.3
Avg. Stride Length [m]	6.1	8.1	8.0	7.6	7.2







[] Ranking at each section and finish

:--.- No data available at this section

NA No data available



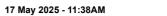
# Horse/Jockey Name ARAMOSO/Connor Murtagh Finish Rank 5 Fastest Section Time (Section) 0:10.33 (L800) Top Speed [km/h] (Section) 70.8 (Overall)

**Finished** 



### Morphettville Parks-Professional-2025-05-17

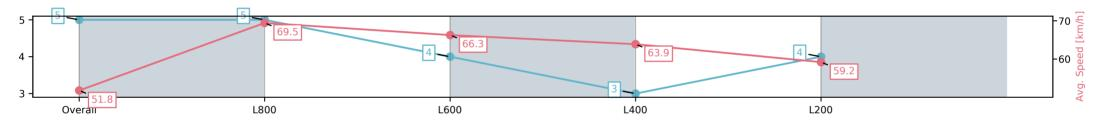
### Race 1: Festival Hire Maiden Plate - 1000m





Track Rating: Good 4, Weather: Overcast, Rail Position: +5m Entire; Sectional 606m

Section	Overall	L800	L600	L400	L200
Section Times	0:58.38[5] (0:13.92)	0:44.46[5] (0:10.33)	0:34.13[4] (0:10.76)	0:23.37[3] (0:11.26)	0:12.11[4] (0:12.11)
Average Speed [km/h]	51.8	69.5	66.3	63.9	59.2
Top Speed [km/h]	69.9	70.8	69.5	65.3	62.2
Avg. Dist. to Rail [m]	1.4	1.0	1.3	1.3	2.9
Avg. Stride Freq. [Hz]	2.4	2.4	2.4	2.4	2.3
Avg. Stride Length [m]	6.0	7.9	7.7	7.4	7.1





Report Created: Sat 17 May 2025 12:27:03 GMT+10 (Note: Timing is based on positional data)

] Ranking at each section and finish

:--.- No data available at this section

NA No data available



# Horse/Jockey Name INVINCIBLE ALICE/Jason Holder Finish Rank 6 Fastest Section Time (Section) 0:10.59 (L800) Top Speed [km/h] (Section) 70.1 (Overall)

**Finished** 



### Morphettville Parks-Professional-2025-05-17

### Race 1: Festival Hire Maiden Plate - 1000m



17 May 2025 - 11:38AM

### Track Rating: Good 4, Weather: Overcast, Rail Position: +5m Entire; Sectional 606m

Section	Overall	L800	L600	L400	L200
Section Times	0:58.97[6] (0:14.08)	0:44.89[6] (0:10.59)	0:34.30[7] (0:11.07)	0:23.23[7] (0:11.43)	0:11.80[7] (0:11.80)
Average Speed [km/h]	51.1	68.8	66.4	63.2	60.8
Top Speed [km/h]	68.7	70.1	68.0	66.6	63.0
Avg. Dist. to Rail [m]	4.6	4.4	3.2	2.5	2.0
Avg. Stride Freq. [Hz]	2.5	2.6	2.5	2.5	2.5
Avg. Stride Length [m]	5.7	7.2	7.0	6.8	6.7





Report Created: Sat 17 May 2025 12:27:04 GMT+10 (Note: Timing is based on positional data)

] Ranking at each section and finish

:--.- No data available at this section

NA No data available



### Horse/Jockey Name ONE MORE SONG/Felicity Atkinson Finish Rank 7 Fastest Section Time (Section) 0:10.56 (L800)

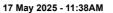
69.5 (Overall)

**Finished** 



### Morphettville Parks-Professional-2025-05-17

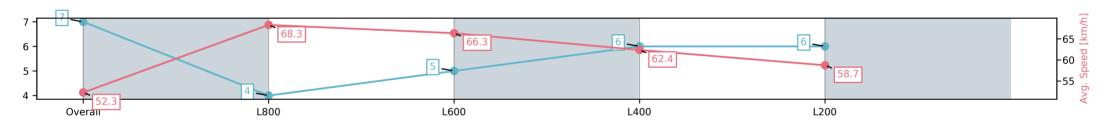
### Race 1: Festival Hire Maiden Plate - 1000m

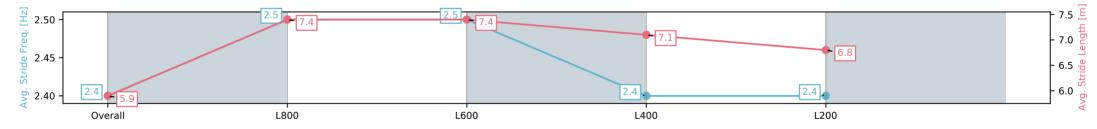




### Track Rating: Good 4, Weather: Overcast, Rail Position: +5m Entire; Sectional 606m

Section	Overall	L800	L600	L400	L200
Section Times	0:59.20[7] (0:13.77)	0:45.43[4] (0:10.56)	0:34.87[5] (0:11.05)	0:23.82[6] (0:11.63)	0:12.19[6] (0:12.19)
Average Speed [km/h]	52.3	68.3	66.3	62.4	58.7
Top Speed [km/h]	69.5	69.4	68.1	64.8	60.5
Avg. Dist. to Rail [m]	4.5	1.1	2.7	5.5	6.0
Avg. Stride Freq. [Hz]	2.4	2.5	2.5	2.4	2.4
Avg. Stride Length [m]	5.9	7.4	7.4	7.1	6.8





Report Created: Sat 17 May 2025 12:27:05 GMT+10 (Note: Timing is based on positional data)

Ranking at each section and finish

-:--.- No data available at this section

Top Speed [km/h] (Section)

**Race State** 

NA No data available

