

Morphettville SA

Race 9: Grand Syndicates Handicap - 1200m

26 April 2025 - 4:52PM

Track Rating: Good 4, Weather: Fine, Rail Position: True



Section Field Time	es						Overall 1:10.04 (0:14.20)	L1000 0:55.84 (0:10.75)	L800 0:45.09 (0:11.04)	L600 0:34.04 (0:11.04)	L400 0:23.01 (0:11.17)	L200 0:11.84 (0:11.84)		
Position	#	Horse/Jockey	Barrier	Top Speed [km/h]	Fastest Section	First 400m							Margin	Distance Travelled From Winner [m]
1	12	BEAUTY RISING	8	67.8	0:10.75	0:24.95	1:10.04	0:55.84 [1]	0:45.09 [1]	0:34.05 [1]	0:23.01 [1]	0:11.84 [1]	1:10.04	
		Thomas Stockdale		1200-1000	1000-800		(0:14.20)	(0:10.75)	(0:11.04)	(0:11.04)	(0:11.17)	(0:11.84)		
2	13	STAR SIRIUS	1	67.5	0:10.84	0:25.39	1:10.36	0:55.81 [5]	0:44.97 [6]	0:34.08 [5]	0:23.17 [3]	0:11.97 [2]	1.99L	-2
		Jake Toeroek		1200-1000	1000-800		(0:14.55)	(0:10.84)	(0:10.89)	(0:10.91)	(0:11.20)	(0:11.97)		
3	11	DOBBINAIR	12	69.3	0:10.67	0:25.57	1:10.41	0:55.50 [12]	0:44.83 [8]	0:33.91 [8]	0:22.85 [8]	0:11.73 [8]	2.36L	+3
		Connor Murtagh		1200-1000	1000-800		(0:14.91)	(0:10.67)	(0:10.92)	(0:11.06)	(0:11.12)	(0:11.73)		
4	8	CLASSY KENNY	6	67.4	0:10.91	0:25.62	1:10.56	0:55.85 [9]	0:44.94 [9]	0:33.91 [9]	0:22.95 [9]	0:11.85 [9]	3.28L	+3
		Blaike McDougall		800-600	1000-800		(0:14.71)	(0:10.91)	(0:11.03)	(0:10.96)	(0:11.10)	(0:11.85)		
5	7	THE MANSMAN	4	67.2	0:10.90	0:25.56	1:10.67	0:56.07 [6]	0:45.10 [7]	0:34.20 [7]	0:23.21 [7]	0:12.00 [7]	3.98L	+0
		Lachlan Neindorf		1000-800	800-600		(0:14.60)	(0:10.97)	(0:10.90)	(0:10.99)	(0:11.21)	(0:12.00)		
6	6	SACHEM	13	67.9	0:10.85	0:26.07	1:10.70	0:55.48 [13]	0:44.63 [13]	0:33.69 [13]	0:22.77 [11]	0:11.74 [11]	4.2L	+5
		Taylor Johnstone		800-600	1000-800		(0:15.22)	(0:10.85)	(0:10.94)	(0:10.92)	(0:11.03)	(0:11.74)		
7	17	SECOND FIX	10	67.9	0:10.90	0:25.78	1:10.77	0:55.89 [10]	0:44.99 [11]	0:33.97 [11]	0:22.94 [10]	0:11.98 [10]	4.62L	+5
		Jamie Mott		600-400	1000-800		(0:14.88)	(0:10.90)	(0:11.02)	(0:11.03)	(0:10.96)	(0:11.98)		
8	4	WILLYBEAFACTOR	5	67.4	0:10.86	0:25.11	1:10.84	0:56.59 [2]	0:45.73 [2]	0:34.83 [2]	0:23.75 [2]	0:12.33 [3]	5.11L	-2
		Stacey Metcalfe		1200-1000	1000-800		(0:14.25)	(0:10.86)	(0:10.90)	(0:11.08)	(0:11.42)	(0:12.33)		
9	2	PLATINUM WOLF	2	67.6	0:10.93	0:25.36	1:10.90	0:56.47 [4]	0:45.54 [5]	0:34.61 [6]	0:23.52 [6]	0:12.24 [6]	5.48L	+0
		Manoel Nunes		1200-1000	1000-800		(0:14.43)	(0:10.93)	(0:10.93)	(0:11.09)	(0:11.28)	(0:12.24)		
10	3	TAPINFORPAR	9	66.5	0:10.96	0:25.86	1:10.95	0:56.05 [11]	0:45.09 [12]	0:34.03 [12]	0:23.00 [13]	0:11.85 [12]	5.82L	+2
		Jacob Opperman		1000-800	1000-800		(0:14.90)	(0:10.96)	(0:11.06)	(0:11.03)	(0:11.15)	(0:11.85)		

Scratched: Chesteray (#1), Albertville (#9), Eroica (#14), Vallencourt (#15), Cork Harbour (#18), I Tell Ya What (#19)

Report Created: Sat 26 April 2025 17:35:04 GMT+10 (Note: Timing is based on positional data)

Position in running at each section and finish

-:--- No data available at this section No data available NA

Background shading for fastest section

Saddle cloth number **DNF** Did not finish

DNT Did not track





Morphettville SA

Race 9: Grand Syndicates Handicap - 1200m

26 April 2025 - 4:52PM

Track Rating: Good 4, Weather: Fine, Rail Position: True



Section Field Time	es						Overall 1:10.04 (0:14.20)	L1000 0:55.84 (0:10.75)	L800 0:45.09 (0:11.04)	L600 0:34.04 (0:11.04)	L400 0:23.01 (0:11.17)	L200 0:11.84 (0:11.84)		
Position	#	Horse/Jockey	Barrier	Top Speed [km/h]	Fastest Section	First 400m							Margin	Distance Travelled From Winner [m]
11	10	BIG OPTION	3	67.1	0:10.92	0:25.27	1:10.97	0:56.62 [3]	0:45.70 [3]	0:34.73 [3]	0:23.75 [5]	0:12.40 [4]	5.95L	-1
		Kayla Crowther		1200-1000	1000-800		(0:14.35)	(0:10.92)	(0:10.97)	(0:10.98)	(0:11.35)	(0:12.40)		
12	5	RICHE D'AMOUR	11	68.8	0:10.66	0:25.28	1:11.03	0:56.40 [7]	0:45.74 [4]	0:34.79 [4]	0:23.81 [4]	0:12.37 [5]	6.29L	+2
		Todd Pannell		1200-1000	1000-800		(0:14.63)	(0:10.66)	(0:10.95)	(0:10.98)	(0:11.44)	(0:12.37)		
13	16	POLITICAL PROMISE	7	66.6	0:10.98	0:25.65	1:11.56	0:56.89 [8]	0:45.91 [10]	0:34.84 [10]	0:23.62 [12]	0:12.13 [13]	9.69L	+3
		Justin Potter		1000-800	1000-800		(0:14.67)	(0:10.98)	(0:11.07)	(0:11.22)	(0:11.49)	(0:12.13)		

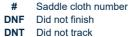
Scratched: Chesteray (#1), Albertville (#9), Eroica (#14), Vallencourt (#15), Cork Harbour (#18), I Tell Ya What (#19)

Report Created: Sat 26 April 2025 17:35:04 GMT+10 (Note: Timing is based on positional data)

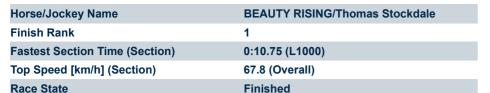
[] Position in running at each section and finish
-:--- No data available at this section

NA No data available

Background shading for fastest section









Race 9: Grand Syndicates Handicap - 1200m





Track Rating: Good 4, Weather: Fine, Rail Position: True

Section	Overall	L1000	L800	L600	L400	L200
Section Times	1:10.04[1] (0:14.20)	0:55.84[1] (0:10.75)	0:45.09[1] (0:11.04)	0:34.05[1] (0:11.04)	0:23.01[1] (0:11.17)	0:11.84[1] (0:11.84)
Average Speed [km/h]	50.6	67.0	65.8	65.6	64.5	60.9
Top Speed [km/h]	66.2	67.8	66.4	66.4	65.0	63.7
Avg. Dist. to Rail [m]	7.9	5.0	2.7	1.1	3.9	6.6
Avg. Stride Freq. [Hz]	2.4	2.5	2.4	2.4	2.5	2.4
Avg. Stride Length [m]	6.0	6.9	7.0	7.0	7.0	6.7



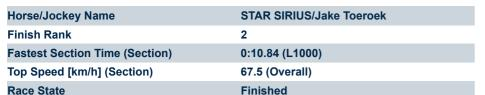


Report Created: Sat 26 April 2025 17:35:05 GMT+10 (Note: Timing is based on positional data)

Ranking at each section and finish

:--.- No data available at this section







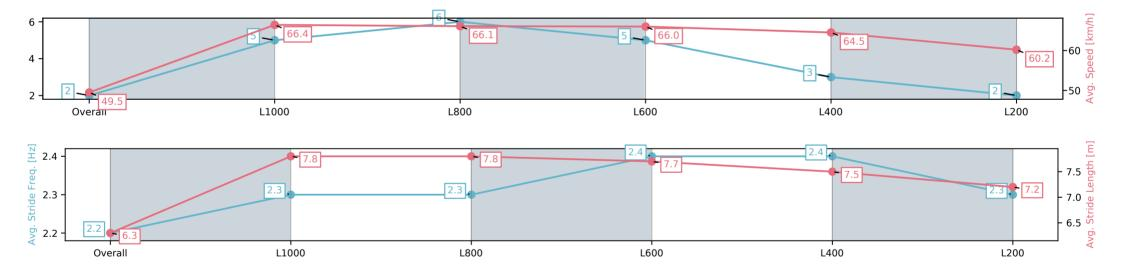
Race 9: Grand Syndicates Handicap - 1200m



26 April 2025 - 4:52PM

Track Rating: Good 4, Weather: Fine, Rail Position: True

Section	Overall	L1000	L800	L600	L400	L200
Section Times	1:10.36[2] (0:14.55)	0:55.81[5] (0:10.84)	0:44.97[6] (0:10.89)	0:34.08[5] (0:10.91)	0:23.17[3] (0:11.20)	0:11.97[2] (0:11.97)
Average Speed [km/h]	49.5	66.4	66.1	66.0	64.5	60.2
Top Speed [km/h]	65.3	67.5	66.6	66.9	65.6	63.4
Avg. Dist. to Rail [m]	1.0	0.7	0.5	0.7	3.6	6.2
Avg. Stride Freq. [Hz]	2.2	2.3	2.3	2.4	2.4	2.3
Avg. Stride Length [m]	6.3	7.8	7.8	7.7	7.5	7.2

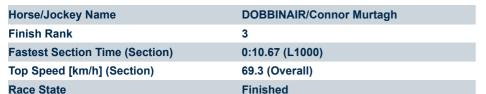




Ranking at each section and finish

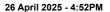
:--.- No data available at this section







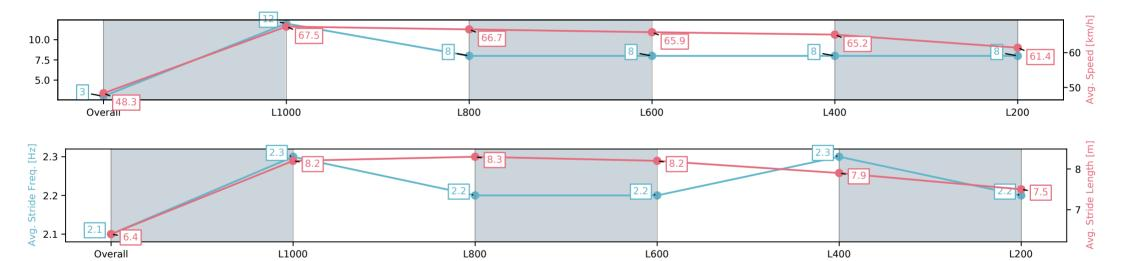
Race 9: Grand Syndicates Handicap - 1200m





Track Rating: Good 4, Weather: Fine, Rail Position: True

Section	Overall	L1000	L800	L600	L400	L200
Section Times	1:10.41[3] (0:14.91)	0:55.50[12] (0:10.67)	0:44.83[8] (0:10.92)	0:33.91[8] (0:11.06)	0:22.85[8] (0:11.12)	0:11.73[8] (0:11.73)
Average Speed [km/h]	48.3	67.5	66.7	65.9	65.2	61.4
Top Speed [km/h]	65.5	69.3	68.9	66.7	66.1	64.3
Avg. Dist. to Rail [m]	10.0	6.1	3.7	2.4	6.3	9.2
Avg. Stride Freq. [Hz]	2.1	2.3	2.2	2.2	2.3	2.2
Avg. Stride Length [m]	6.4	8.2	8.3	8.2	7.9	7.5

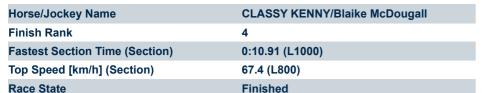




] Ranking at each section and finish

:--.- No data available at this section







Race 9: Grand Syndicates Handicap - 1200m



26 April 2025 - 4:52PM

Track Rating: Good 4, Weather: Fine, Rail Position: True

Section	Overall	L1000	L800	L600	L400	L200
Section Times	1:10.56[4] (0:14.71)	0:55.85[9] (0:10.91)	0:44.94[9] (0:11.03)	0:33.91[9] (0:10.96)	0:22.95[9] (0:11.10)	0:11.85[9] (0:11.85)
Average Speed [km/h]	49.0	65.9	66.2	66.3	65.2	60.8
Top Speed [km/h]	64.6	67.0	67.2	67.4	66.1	63.8
Avg. Dist. to Rail [m]	7.1	5.3	3.9	1.9	7.1	12.0
Avg. Stride Freq. [Hz]	2.2	2.4	2.4	2.4	2.4	2.4
Avg. Stride Length [m]	6.2	7.5	7.6	7.6	7.4	7.0







Ranking at each section and finish

:--.- No data available at this section



Horse/Jockey Name	THE MANSMAN/Lachlan Neindorf
Finish Rank	5
Fastest Section Time (Section)	0:10.90 (L800)
Top Speed [km/h] (Section)	67.2 (L1000)
Race State	Finished



Race 9: Grand Syndicates Handicap - 1200m

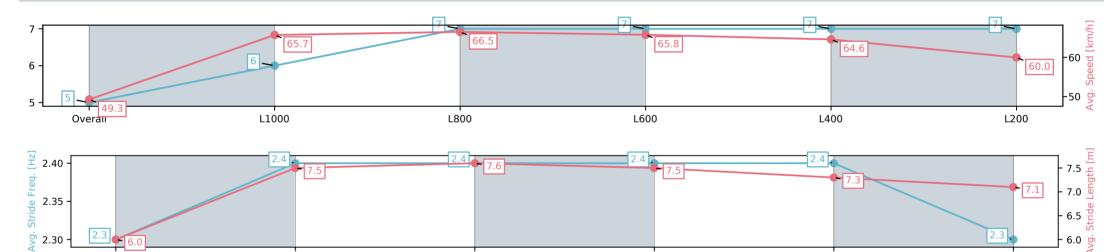
26 April 2025 - 4:52PM

Track Rating: Good 4, Weather: Fine, Rail Position: True

L400



Section	Overall	L1000	L800	L600	L400	L200
Section Times	1:10.67[5] (0:14.60)	0:56.07[6] (0:10.97)	0:45.10[7] (0:10.90)	0:34.20[7] (0:10.99)	0:23.21[7] (0:11.21)	0:12.00[7] (0:12.00)
Average Speed [km/h]	49.3	65.7	66.5	65.8	64.6	60.0
Top Speed [km/h]	64.6	66.6	67.2	66.6	66.0	62.7
Avg. Dist. to Rail [m]	4.3	3.2	2.2	0.8	4.0	6.8
Avg. Stride Freq. [Hz]	2.3	2.4	2.4	2.4	2.4	2.3
Avg. Stride Length [m]	6.0	7.5	7.6	7.5	7.3	7.1



L600

L800



L1000

Ranking at each section and finish

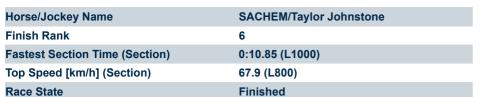
Overall

:--.- No data available at this section

NA No data available



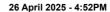
L200





Race 9: Grand Syndicates Handicap - 1200m

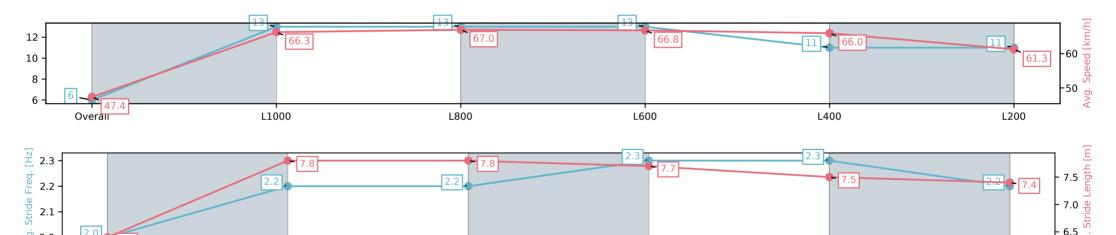
L400





Track Rating: Good 4, Weather: Fine, Rail Position: True

Section	Overall	L1000	L800	L600	L400	L200
Section Times	1:10.70[6] (0:15.22)	0:55.48[13] (0:10.85)	0:44.63[13] (0:10.94)	0:33.69[13] (0:10.92)	0:22.77[11] (0:11.03)	0:11.74[11] (0:11.74)
Average Speed [km/h]	47.4	66.3	67.0	66.8	66.0	61.3
Top Speed [km/h]	64.0	67.2	67.6	67.9	67.7	64.3
Avg. Dist. to Rail [m]	10.6	5.6	4.3	2.9	8.7	13.5
Avg. Stride Freq. [Hz]	2.0	2.2	2.2	2.3	2.3	2.2
Avg. Stride Length [m]	6.4	7.8	7.8	7.7	7.5	7.4



L600

L800



L1000

Ranking at each section and finish

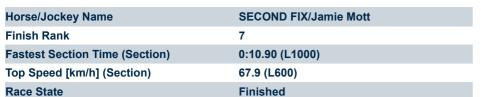
:--.- No data available at this section

Overall

NA No data available



L200





Race 9: Grand Syndicates Handicap - 1200m

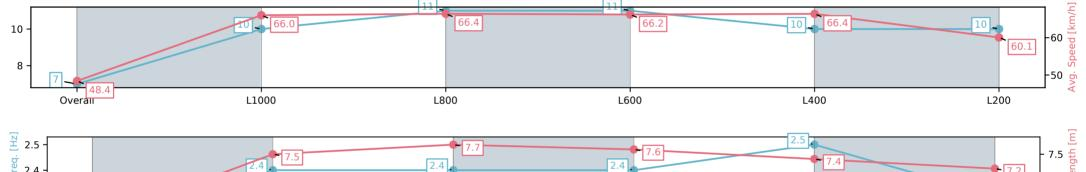
Morr

Morphettville

26 April 2025 - 4:52PM

Track Rating: Good 4, Weather: Fine, Rail Position: True

Section	Overall	L1000	L800	L600	L400	L200
Section Times	1:10.77[7] (0:14.88)	0:55.89[10] (0:10.90)	0:44.99[11] (0:11.02)	0:33.97[11] (0:11.03)	0:22.94[10] (0:10.96)	0:11.98[10] (0:11.98)
Average Speed [km/h]	48.4	66.0	66.4	66.2	66.4	60.1
Top Speed [km/h]	65.5	67.4	67.4	66.6	67.9	63.2
Avg. Dist. to Rail [m]	8.7	5.6	4.8	2.7	9.2	13.9
Avg. Stride Freq. [Hz]	2.2	2.4	2.4	2.4	2.5	2.3
Avg. Stride Length [m]	6.1	7.5	7.7	7.6	7.4	7.2



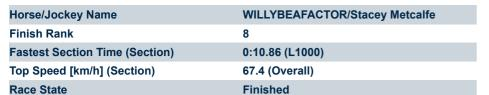




Ranking at each section and finish

:--.- No data available at this section








Race 9: Grand Syndicates Handicap - 1200m

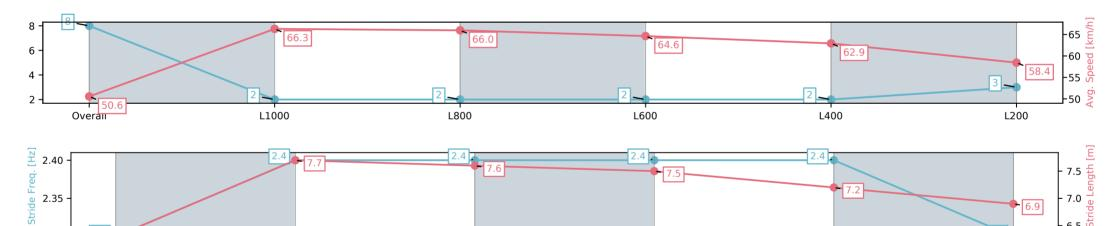
L400





Track Rating: Good 4, Weather: Fine, Rail Position: True

Section	Overall	L1000	L800	L600	L400	L200
Section Times	1:10.84[8] (0:14.25)	0:56.59[2] (0:10.86)	0:45.73[2] (0:10.90)	0:34.83[2] (0:11.08)	0:23.75[2] (0:11.42)	0:12.33[3] (0:12.33)
Average Speed [km/h]	50.6	66.3	66.0	64.6	62.9	58.4
Top Speed [km/h]	66.1	67.4	66.4	65.6	64.1	61.4
Avg. Dist. to Rail [m]	5.3	2.5	0.7	1.1	1.5	4.7
Avg. Stride Freq. [Hz]	2.3	2.4	2.4	2.4	2.4	2.3
Avg. Stride Length [m]	6.3	7.7	7.6	7.5	7.2	6.9



L600

L800



L1000

] Ranking at each section and finish

Overall

:--.- No data available at this section

NA No data available

2.30



L200

Page 10/15

Horse/Jockey Name	PLATINUM WOLF/Manoel Nunes
Finish Rank	9
Fastest Section Time (Section)	0:10.93 (L1000)
Top Speed [km/h] (Section)	67.6 (Overall)
Paca Stata	Finished



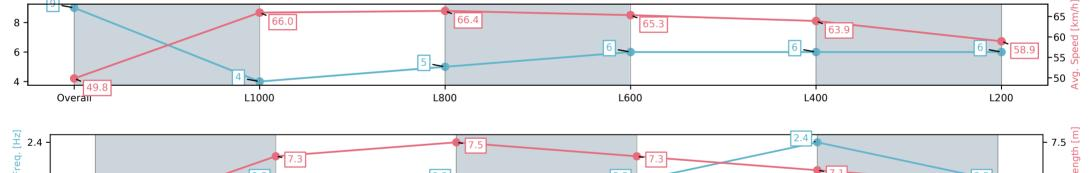
Race 9: Grand Syndicates Handicap - 1200m

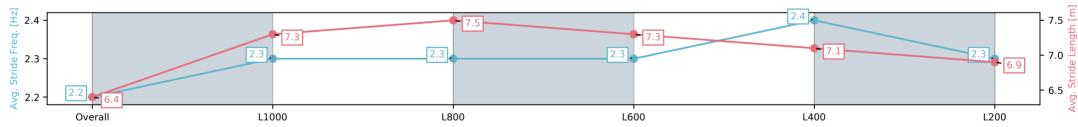


26 April 2025 - 4:52PM

Track Rating: Good 4, Weather: Fine, Rail Position: True

Section	Overall	L1000	L800	L600	L400	L200
Section Times	1:10.90[9] (0:14.43)	0:56.47[4] (0:10.93)	0:45.54[5] (0:10.93)	0:34.61[6] (0:11.09)	0:23.52[6] (0:11.28)	0:12.24[6] (0:12.24)
Average Speed [km/h]	49.8	66.0	66.4	65.3	63.9	58.9
Top Speed [km/h]	67.6	66.8	67.0	66.0	65.2	61.6
Avg. Dist. to Rail [m]	3.4	2.9	2.4	1.4	3.2	6.5
Avg. Stride Freq. [Hz]	2.2	2.3	2.3	2.3	2.4	2.3
Avg. Stride Length [m]	6.4	7.3	7.5	7.3	7.1	6.9



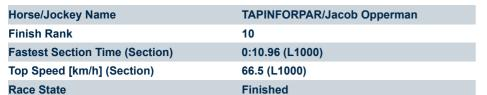




Ranking at each section and finish

:--.- No data available at this section







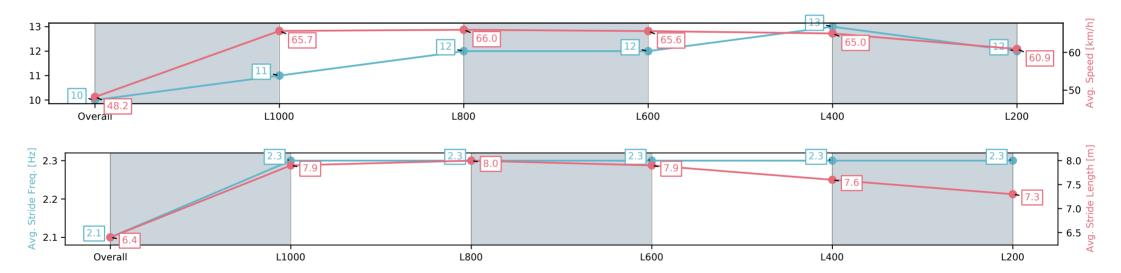
Race 9: Grand Syndicates Handicap - 1200m

26 April 2025 - 4:52PM



Track Rating: Good 4, Weather: Fine, Rail Position: True

Section	Overall	L1000	L800	L600	L400	L200
Section Times	1:10.95[10] (0:14.90)	0:56.05[11] (0:10.96)	0:45.09[12] (0:11.06)	0:34.03[12] (0:11.03)	0:23.00[13] (0:11.15)	0:11.85[12] (0:11.85)
Average Speed [km/h]	48.2	65.7	66.0	65.6	65.0	60.9
Top Speed [km/h]	63.9	66.4	66.5	66.0	65.9	64.0
Avg. Dist. to Rail [m]	7.0	4.8	3.3	1.4	7.1	11.8
Avg. Stride Freq. [Hz]	2.1	2.3	2.3	2.3	2.3	2.3
Avg. Stride Length [m]	6.4	7.9	8.0	7.9	7.6	7.3





Ranking at each section and finish

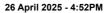
:--.- No data available at this section



Horse/Jockey Name	BIG OPTION/Kayla Crowther
Finish Rank	11
Fastest Section Time (Section)	0:10.92 (L1000)
Top Speed [km/h] (Section)	67.1 (Overall)
Race State	Finished



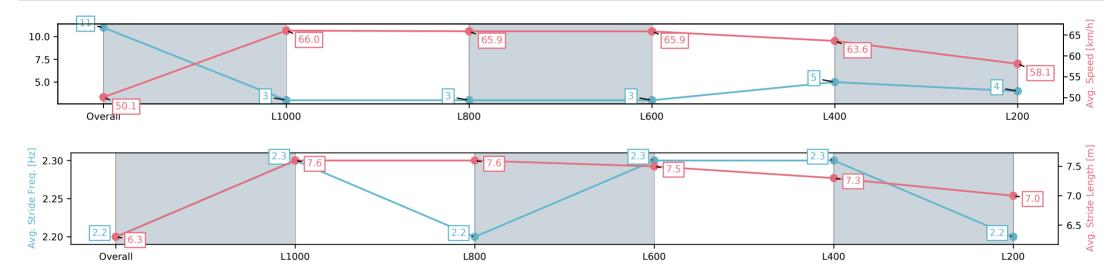
Race 9: Grand Syndicates Handicap - 1200m





Track Rating: Good 4, Weather: Fine, Rail Position: True

Section	Overall	L1000	L800	L600	L400	L200
Section Times	1:10.97[11] (0:14.35)	0:56.62[3] (0:10.92)	0:45.70[3] (0:10.97)	0:34.73[3] (0:10.98)	0:23.75[5] (0:11.35)	0:12.40[4] (0:12.40)
Average Speed [km/h]	50.1	66.0	65.9	65.9	63.6	58.1
Top Speed [km/h]	64.9	67.1	67.1	66.0	65.9	61.2
Avg. Dist. to Rail [m]	3.6	2.4	1.4	0.7	4.6	7.9
Avg. Stride Freq. [Hz]	2.2	2.3	2.2	2.3	2.3	2.2
Avg. Stride Length [m]	6.3	7.6	7.6	7.5	7.3	7.0





Ranking at each section and finish

:--.- No data available at this section



Horse/Jockey Name	RICHE D'AMOUR/Todd Pannell
Finish Rank	12
Fastest Section Time (Section)	0:10.66 (L1000)
Top Speed [km/h] (Section)	68.8 (Overall)
Race State	Finished



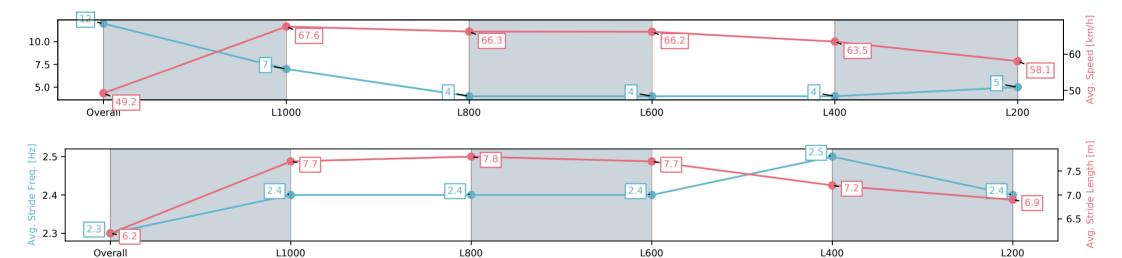
Race 9: Grand Syndicates Handicap - 1200m

26 April 2025 - 4:52PM



Track Rating: Good 4, Weather: Fine, Rail Position: True

Section	Overall	L1000	L800	L600	L400	L200
Section Times	1:11.03[12] (0:14.63)	0:56.40[7] (0:10.66)	0:45.74[4] (0:10.95)	0:34.79[4] (0:10.98)	0:23.81[4] (0:11.44)	0:12.37[5] (0:12.37)
Average Speed [km/h]	49.2	67.6	66.3	66.2	63.5	58.1
Top Speed [km/h]	65.7	68.8	67.3	67.4	66.8	61.8
Avg. Dist. to Rail [m]	8.9	4.3	2.5	2.1	6.5	10.2
Avg. Stride Freq. [Hz]	2.3	2.4	2.4	2.4	2.5	2.4
Avg. Stride Length [m]	6.2	7.7	7.8	7.7	7.2	6.9





[] Ranking at each section and finish

:--.- No data available at this section



Horse/Jockey Name	POLITICAL PROMISE/Justin Potter
Finish Rank	13
Fastest Section Time (Section)	0:10.98 (L1000)
Top Speed [km/h] (Section)	66.6 (L1000)
Race State	Finished



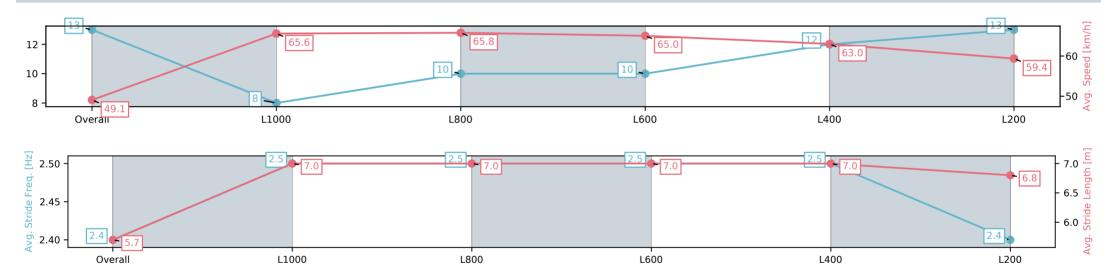
Race 9: Grand Syndicates Handicap - 1200m



26 April 2025 - 4:52PM

Track Rating: Good 4, Weather: Fine, Rail Position: True

Section	Overall	L1000	L800	L600	L400	L200
Section Times	1:11.56[13] (0:14.67)	0:56.89[8] (0:10.98)	0:45.91[10] (0:11.07)	0:34.84[10] (0:11.22)	0:23.62[12] (0:11.49)	0:12.13[13] (0:12.13)
Average Speed [km/h]	49.1	65.6	65.8	65.0	63.0	59.4
Top Speed [km/h]	64.7	66.1	66.6	65.7	64.3	62.3
Avg. Dist. to Rail [m]	6.2	3.7	3.3	2.5	5.8	8.6
Avg. Stride Freq. [Hz]	2.4	2.5	2.5	2.5	2.5	2.4
Avg. Stride Length [m]	5.7	7.0	7.0	7.0	7.0	6.8





Ranking at each section and finish

:--.- No data available at this section

