

**Morphettville SA** 

Race 3: Sportsbet John Hawkes Stakes (Formerly D C McKay Stakes) - 1100m

26 April 2025 - 1:15PM

## Track Rating: Good 4, Weather: Overcast, Rail Position: True



| Section<br>Field Time | es |                  |         |                     |                    |               | Overall<br>1:03.81<br>(0:08.67) | L1000<br>0:55.14<br>(0:10.70) | L800<br>0:44.44<br>(0:10.78) | L600<br>0:33.66<br>(0:11.13) | L400<br>0:22.53<br>(0:10.98) | L200<br>0:11.56<br>(0:11.56) |         |  |
|-----------------------|----|------------------|---------|---------------------|--------------------|---------------|---------------------------------|-------------------------------|------------------------------|------------------------------|------------------------------|------------------------------|---------|--|
| Position              | #  | Horse/Jockey     | Barrier | Top Speed<br>[km/h] | Fastest<br>Section | First<br>400m |                                 |                               |                              |                              |                              |                              | Margin  | Distance<br>Travelled From<br>Winner [m] |
| 1                     | 6  | WATCHME WIN      | 1       | 68.7                | 0:10.68            | 0:24.92       | 1:03.81                         | 0:54.96 [6]                   | 0:44.28 [4]                  | 0:33.44 [4]                  | 0:22.42 [3]                  | 0:11.56 [1]                  | 1:03.81 |  |
|                       |    | Jason Holder     |         | 1200-1000           | 1000-800           |               | (0:08.85)                       | (0:10.68)                     | (0:10.84)                    | (0:11.02)                    | (0:10.86)                    | (0:11.56)                    |         |  |
| 2                     | 4  | VOLCANIC EXPRESS | 8       | 69.1                | 0:10.73            | 0:25.62       | 1:04.02                         | 0:54.71 [9]                   | 0:43.85 [8]                  | 0:33.02 [8]                  | 0:22.14 [8]                  | 0:11.41 [5]                  | 1.31L   | +1                                       |
|                       |    | Justin Potter    |         | 600-400             | 400-200            |               | (0:09.31)                       | (0:10.86)                     | (0:10.83)                    | (0:10.88)                    | (0:10.73)                    | (0:11.41)                    |         |  |
| 3                     | 2  | PRESS DOWN       | 6       | 68.5                | 0:10.62            | 0:24.87       | 1:04.15                         | 0:55.32 [5]                   | 0:44.70 [2]                  | 0:34.01 [1]                  | 0:22.88 [2]                  | 0:11.76 [2]                  | 2.16L   | +1                                       |
|                       |    | Rochelle Milnes  |         | 1200-1000           | 1000-800           |               | (0:08.83)                       | (0:10.62)                     | (0:10.69)                    | (0:11.13)                    | (0:11.12)                    | (0:11.76)                    |         |  |
| 4                     | 7  | MANOLO BLING     | 5       | 68.6                | 0:10.61            | 0:24.78       | 1:04.25                         | 0:55.50 [2]                   | 0:44.89 [1]                  | 0:34.08 [2]                  | 0:22.98 [1]                  | 0:11.76 [3]                  | 2.8L    | -2                                       |
|                       |    | Ben Melham       |         | 1200-1000           | 1000-800           |               | (0:08.75)                       | (0:10.61)                     | (0:10.81)                    | (0:11.10)                    | (0:11.22)                    | (0:11.76)                    | 1       |  |
| 5                     | 5  | KARACASU         | 3       | 69.0                | 0:10.75            | 0:24.84       | 1:04.30                         | 0:55.52 [3]                   | 0:44.77 [3]                  | 0:33.96 [3]                  | 0:22.87 [4]                  | 0:11.79 [4]                  | 3.15L   | +1                                       |
|                       |    | Zac Spain        |         | 1200-1000           | 1000-800           |               | (0:08.78)                       | (0:10.75)                     | (0:10.81)                    | (0:11.09)                    | (0:11.08)                    | (0:11.79)                    |         |  |
| 6                     | 1  | GHALIB           | 4       | 68.1                | 0:10.81            | 0:25.02       | 1:04.34                         | 0:55.68 [1]                   | 0:44.70 [5]                  | 0:33.89 [5]                  | 0:22.86 [6]                  | 0:11.72 [6]                  | 3.4L    | +1                                       |
|                       |    | Manoel Nunes     |         | 1000-800            | 800-600            |               | (0:08.66)                       | (0:10.98)                     | (0:10.81)                    | (0:11.03)                    | (0:11.14)                    | (0:11.72)                    | 1       |  |
| 7                     | 11 | COOL MAGNUM      | 9       | 67.2                | 0:10.78            | 0:25.40       | 1:04.46                         | 0:55.67 [4]                   | 0:44.66 [6]                  | 0:33.88 [6]                  | 0:22.98 [5]                  | 0:11.75 [7]                  | 4.14L   | +3                                       |
|                       |    | Emily Finnegan   |         | 1200-1000           | 800-600            |               | (0:08.79)                       | (0:11.01)                     | (0:10.78)                    | (0:10.90)                    | (0:11.23)                    | (0:11.75)                    |         |  |
| 8                     | 3  | SANS DOUTE       | 7       | 68.2                | 0:10.82            | 0:25.75       | 1:04.55                         | 0:55.33 [8]                   | 0:44.28 [9]                  | 0:33.46 [9]                  | 0:22.54 [10]                 | 0:11.72 [9]                  | 4.71L   | +1                                       |
|                       |    | Blake Shinn      |         | 600-400             | 800-600            |               | (0:09.22)                       | (0:11.05)                     | (0:10.82)                    | (0:10.92)                    | (0:10.82)                    | (0:11.72)                    |         |  |
| 9                     | 8  | VALIDATED        | 10      | 69.4                | 0:10.71            | 0:25.89       | 1:04.60                         | 0:55.26 [10]                  | 0:44.18 [10]                 | 0:33.31 [10]                 | 0:22.60 [9]                  | 0:11.81 [8]                  | 5.02L   | +2                                       |
|                       |    | Kayla Crowther   |         | 600-400             | 600-400            |               | (0:09.34)                       | (0:11.08)                     | (0:10.87)                    | (0:10.71)                    | (0:10.79)                    | (0:11.81)                    |         |  |
| 10                    | 10 | LA DEFENSE       | 2       | 67.9                | 0:10.76            | 0:25.26       | 1:04.90                         | 0:55.87 [7]                   | 0:45.06 [7]                  | 0:34.30 [7]                  | 0:23.14 [7]                  | 0:12.04 [10]                 | 6.95L   | -2                                       |
|                       |    | Ben Price        |         | 1000-800            | 800-600            |               | (0:09.03)                       | (0:10.81)                     | (0:10.76)                    | (0:11.16)                    | (0:11.10)                    | (0:12.04)                    |         |  |

## Scratched: Honor Galore (#9)

Report Created: Sat 26 April 2025 14:23:21 GMT+10 (Note: Timing is based on positional data)

#

- [] Position in running at each section and finish
- -:--.- No data available at this section
- NA No data available
  - Background shading for fastest section

**DNF** Did not finish **DNT** Did not track

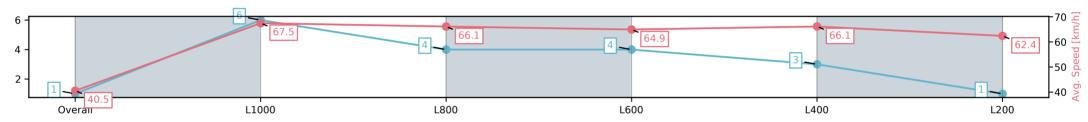
Saddle cloth number

data processed by



**IPLESDATA** 

| Horse/Jockey Name WATCHME WIN/Jason Holder |  | Morphettville SA - Professional |                         |  |                         |                         |  |
|--|--|---------------------------------|-------------------------|--|-------------------------|-------------------------|--|
| Finish Rank                                | 1<br>0:10.68 (L1000)<br>68.7 (Overall)<br>Finished |                                 | RACINGSA                | Race 3: Sportsbet John Hawkes Stakes (Formerly D C |                         |                         |  |
| Fastest Section Time (Section)             |  |                                 |                         | McKay Sta  | akes) - 1100m           | Morphettville           |  |
| Top Speed [km/h] (Section)                 |  |                                 |                         | 26 April 2   | 025 - 1:15PM            | Morphettyme             |  |
| Race State                                 |  |                                 |                         |  |                         |                         |  |
| Section                                    | Overall  | L1000                           | L800                    | L600   | L400                    | L200                    |  |
| Section Times                              | 1:03.81[1]<br>(0:08.85)                            | 0:54.96[6]<br>(0:10.68)         | 0:44.28[4]<br>(0:10.84) | 0:33.44[4]<br>(0:11.02)                            | 0:22.42[3]<br>(0:10.86) | 0:11.56[1]<br>(0:11.56) |  |
| Average Speed [km/h]                       | 40.5   | 67.5                            | 66.1                    | 64.9   | 66.1                    | 62.4                    |  |
| Top Speed [km/h]                           | 63.9   | 68.7                            | 67.6                    | 65.6   | 67.6                    | 65.2                    |  |
| Avg. Dist. to Rail [m]                     | 2.5  | 0.3                             | 0.9                     | 1.3  | 1.6                     | 5.5                     |  |
| Avg. Stride Freq. [Hz]                     | 2.2  | 2.4                             | 2.3                     | 2.3  | 2.4                     | 2.3                     |  |
| Avg. Stride Length [m]                     | 5.2  | 7.7                             | 7.8                     | 7.8  | 7.6                     | 7.4                     |  |
|  |  |                                 |                         |  |                         |                         |  |





Report Created: Sat 26 April 2025 14:23:22 GMT+10 (Note: Timing is based on positional data)

[] Ranking at each section and finish

-:--- No data available at this section

NA No data available



| Horse/Jockey Name                             | VOLCANIC EXPRE          | SS/Justin Potter        |                         | Morphettville             | e SA - Professional                 |                         |  |
|---|-------------------------|-------------------------|-------------------------|---------------------------|-------------------------------------|-------------------------|--|
| Finish Rank                                   | 2                       |                         | Sec.                    | Race 3: Sportsbet John    | Hawkes Stakes (Formerly D C         |                         |  |
| Fastest Section Time (Section)                | 0:10.73 (L400)          |                         | m                       | McKay S                   | Stakes) - 1100m                     | Manula attaille         |  |
| Fop Speed [km/h] (Section)                    | 69.1 (L600)             |                         | RACINGSA                | 26 Apri                   | l 2025 - 1:15PM                     | Morphettville           |  |
| Race State                                    | Finished                |                         |                         | Track Rating: Good 4, Wea | ther: Overcast, Rail Position: True |                         |  |
| Section                                       | Overall                 | L1000                   | L800                    | L600                      | L400                                | L200                    |  |
| Section Times                                 | 1:04.02[2]<br>(0:09.31) | 0:54.71[9]<br>(0:10.86) | 0:43.85[8]<br>(0:10.83) | 0:33.02[8]<br>(0:10.88)   | 0:22.14[8]<br>(0:10.73)             | 0:11.41[5]<br>(0:11.41) |  |
| Average Speed [km/h]                          | 38.8                    | 66.2                    | 66.4                    | 65.8                      | 67.3                                | 63.0                    |  |
| Top Speed [km/h]                              | 62.4                    | 67.4                    | 67.5                    | 66.6                      | 69.1                                | 67.1                    |  |
| Avg. Dist. to Rail [m]                        | 7.2                     | 0.9                     | 0.5                     | 0.8                       | 1.9                                 | 3.9                     |  |
| Avg. Stride Freq. [Hz]                        | 2.0                     | 2.3                     | 2.3                     | 2.3                       | 2.4                                 | 2.3                     |  |
| Avg. Stride Length [m]                        | 5.4                     | 7.6                     | 7.6                     | 7.5                       | 7.5                                 | 7.4                     |  |
|   |                         |                         |                         |                           |                                     | 7                       |  |
| 8 - 6 - 4 - 2 - 2 - 2 - 2 - 2 - 2 - 2 - 2 - 2 | 66.2                    | 66.4                    |                         | 65.8                      | 8 67.3                              | 63.0 -60<br>-50<br>-40  |  |
| Overaii                                       | L1000                   | L800                    |                         | L600                      | L400                                | L200                    |  |
| 2.4   | 2.3                     | 2.3                     |                         | 2.3                       | 2.4 7.5                             | 2.3                     |  |
| 2.0 - 2.0 5.4                                 | 11000                   | 1800                    |                         | 1600                      | 1400                                | 1200                    |  |

. L600

L800

Report Created: Sat 26 April 2025 14:23:23 GMT+10 (Note: Timing is based on positional data)

L1000

[] Ranking at each section and finish

Overall

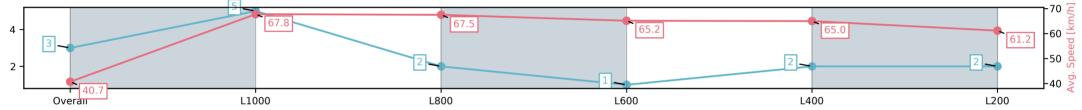
- -:--.-- No data available at this section
- NA No data available

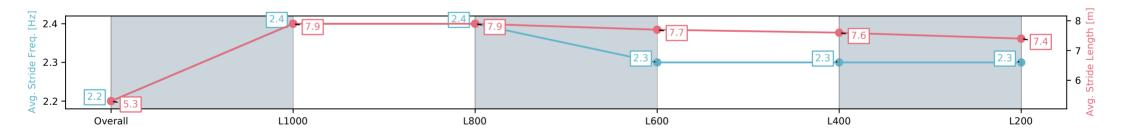


L200

. L400

| Horse/Jockey Name              | PRESS DOW               | N/Rochelle Milnes                       | Morphettville SA - Professional |  |                                    |                         |
|--------------------------------|-------------------------|---|---------------------------------|--|------------------------------------|-------------------------|
| Finish Rank                    | 3                       |   | Sign                            | Race 3: Sportsbet John Hawkes Stakes (Formerly D C |                                    |                         |
| Fastest Section Time (Section) | 0:10.62 (L100           | 0)                                      | m to                            | McKay St   | akes) - 1100m                      | Morrahottavillo         |
| Top Speed [km/h] (Section)     | 68.5 (Overall)          | RACING <b>SA 26 April 2025 - 1:15PM</b> |                                 | 2025 - 1:15PM                                      | Morphettville                      |                         |
| Race State                     | Finished                |   |                                 | Track Rating: Good 4, Weath                        | ner: Overcast, Rail Position: True |                         |
| Section                        | Overall                 | L1000                                   | L800                            | L600   | L400                               | L200                    |
| Section Times                  | 1:04.15[3]<br>(0:08.83) | 0:55.32[5]<br>(0:10.62)                 | 0:44.70[2]<br>(0:10.69)         | 0:34.01[1]<br>(0:11.13)                            | 0:22.88[2]<br>(0:11.12)            | 0:11.76[2]<br>(0:11.76) |
| Average Speed [km/h]           | 40.7                    | 67.8                                    | 67.5                            | 65.2   | 65.0                               | 61.2                    |
| Top Speed [km/h]               | 64.9                    | 68.5                                    | 68.5                            | 66.4   | 66.0                               | 65.3                    |
| Avg. Dist. to Rail [m]         | 3.9                     | 1.6                                     | 0.5                             | 1.5  | 4.2                                | 9.0                     |
| Avg. Stride Freq. [Hz]         | 2.2                     | 2.4                                     | 2.4                             | 2.3  | 2.3                                | 2.3                     |
| Avg. Stride Length [m]         | 5.3                     | 7.9                                     | 7.9                             | 7.7  | 7.6                                | 7.4                     |
|                                | 5                       | 1                                       |                                 |  |                                    |                         |
| 4 -                            | 67.8                    | 67.                                     | 5                               | 65.2   | 65.0                               |                         |





Report Created: Sat 26 April 2025 14:23:24 GMT+10 (Note: Timing is based on positional data)

[] Ranking at each section and finish

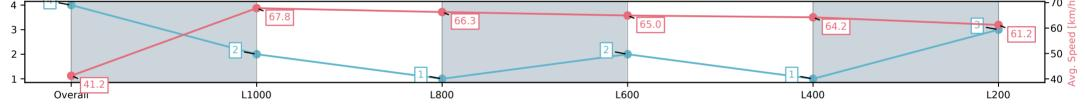
-:--.-- No data available at this section

NA No data available





| Horse/Jockey Name                       | MANOLO BLING            | G/Ben Melham            | Morphettville SA - Professional |                             |                                    |  |
|---|-------------------------|-------------------------|---------------------------------|-----------------------------|------------------------------------|--|
| Finish Rank                             | 4                       |                         | Sec.                            |                             | Hawkes Stakes (Formerly D C        |  |
| Fastest Section Time (Section)          | 0:10.61 (L1000)         |                         | m                               | McKay St                    | akes) - 1100m                      | Mounhottuillo                            |
| Top Speed [km/h] (Section)              | 68.6 (Overall)          |                         | RACINGSA                        | 26 April 2025 - 1:15PM      |                                    | Morphettville                            |
| Race State                              | Finished                |                         |                                 | Track Rating: Good 4, Weatl | ner: Overcast, Rail Position: True |  |
| Section                                 | Overall                 | L1000                   | L800                            | L600                        | L400                               | L200                                     |
| Section Times                           | 1:04.25[4]<br>(0:08.75) | 0:55.50[2]<br>(0:10.61) | 0:44.89[1]<br>(0:10.81)         | 0:34.08[2]<br>(0:11.10)     | 0:22.98[1]<br>(0:11.22)            | 0:11.76[3]<br>(0:11.76)                  |
| Average Speed [km/h]                    | 41.2                    | 67.8                    | 66.3                            | 65.0                        | 64.2                               | 61.2                                     |
| Top Speed [km/h]                        | 64.5                    | 68.6                    | 68.2                            | 65.7                        | 66.1                               | 65.3                                     |
| Avg. Dist. to Rail [m]                  | 5.3                     | 1.1                     | 0.6                             | 0.4                         | 3.1                                | 7.0                                      |
| Avg. Stride Freq. [Hz]                  | 2.3                     | 2.5                     | 2.5                             | 2.5                         | 2.5                                | 2.5                                      |
| Avg. Stride Length [m]                  | 5.0                     | 7.5                     | 7.4                             | 7.3                         | 7.0                                | 6.8                                      |
| 4 - 4 - 4 - 4 - 4 - 4 - 4 - 4 - 4 - 4 - | 67.8                    | 66.                     | 3                               | 65.0                        | 64.2                               | -70 <sup>2</sup><br>61 2 60 <sup>2</sup> |





Report Created: Sat 26 April 2025 14:23:24 GMT+10 (Note: Timing is based on positional data)

- [] Ranking at each section and finish
- -:--.-- No data available at this section
- NA No data available





| Horse/Jockey Name                 | KARACASU/Zac S          | pain                    |   | Morphettville                                   | e SA - Professional                 |                          |  |
|-----------------------------------|-------------------------|-------------------------|---|---|-------------------------------------|--------------------------|--|
| Finish Rank                       | 5                       |                         |   | Race 3: Sportsbet John                          | Hawkes Stakes (Formerly D C         |                          |  |
| Fastest Section Time (Section)    | 0:10.75 (L1000)         |                         | The second se | McKay Stakes) - 1100m<br>26 April 2025 - 1:15PM |                                     | Morphettville            |  |
| Top Speed [km/h] (Section)        | 69.0 (Overall)          |                         | RACINGSA  |   |                                     |                          |  |
| Race State                        | Finished                |                         |   | Track Rating: Good 4, Wea                       | ther: Overcast, Rail Position: True |                          |  |
| Section                           | Overall                 | L1000                   | L800  | L600  | L400                                | L200                     |  |
| Section Times                     | 1:04.30[5]<br>(0:08.78) | 0:55.52[3]<br>(0:10.75) | 0:44.77[3]<br>(0:10.81)   | 0:33.96[3]<br>(0:11.09)                         | 0:22.87[4]<br>(0:11.08)             | 0:11.79[4]<br>(0:11.79)  |  |
| Average Speed [km/h]              | 40.9                    | 67.0                    | 66.7  | 65.3  | 65.2                                | 61.1                     |  |
| Top Speed [km/h]                  | 64.2                    | 69.0                    | 68.9  | 66.6  | 66.1                                | 65.0                     |  |
| Avg. Dist. to Rail [m]            | 2.9                     | 0.2                     | 0.3   | 1.3   | 4.1                                 | 8.9                      |  |
| Avg. Stride Freq. [Hz]            | 2.1                     | 2.3                     | 2.3   | 2.3   | 2.3                                 | 2.3                      |  |
| Avg. Stride Length [m]            | 5.5                     | 7.9                     | 7.9   | 7.7   | 7.6                                 | 7.4                      |  |
|                                   | 67.0                    | <u>66.7</u>             | 3   | 65.3  | 4                                   | 4 61.1 -60<br>-50<br>-40 |  |
| Overail                           | L1000                   | L800                    |   | L600  | L400                                | L200                     |  |
| 2.3 -<br>2.2 -<br>2.1 - 2.1 - 5.5 | 2.3 7.9                 | 2.3 - 7.                | 9   | 2.3 7.7   | 2.3                                 | 2.3 • 7.4 - 7<br>- 6     |  |
| Overall                           | L1000                   | L800                    |   | L600  | L400                                | L200                     |  |

Report Created: Sat 26 April 2025 14:23:25 GMT+10 (Note: Timing is based on positional data)

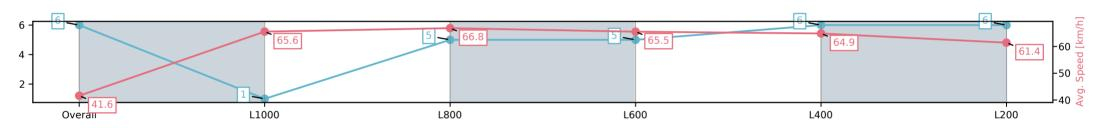
[] Ranking at each section and finish

-:--- No data available at this section

NA No data available



| Horse/Jockey Name              | GHALIB/Man              | oel Nunes               | Morphettville SA - Professional |  |                         |                         |  |
|--------------------------------|-------------------------|-------------------------|---------------------------------|--|-------------------------|-------------------------|--|
| Finish Rank                    | 6                       |                         |                                 | Race 3: Sportsbet John Hawkes Stakes (Formerly D C |                         |                         |  |
| Fastest Section Time (Section) | 0:10.81 (L800           | ))                      | m s                             | McKay Sta  | Morphettville           |                         |  |
| Top Speed [km/h] (Section)     | 68.1 (L1000)            |                         | RACINGSA                        | 26 April 2025 - 1:15PM                             |                         | Morphettylie            |  |
| Race State                     | Finished                |                         |                                 | Track Rating: Good 4, Weath                        |                         |                         |  |
| Section                        | Overall                 | L1000                   | L800                            | L600   | L400                    | L200                    |  |
| Section Times                  | 1:04.34[6]<br>(0:08.66) | 0:55.68[1]<br>(0:10.98) | 0:44.70[5]<br>(0:10.81)         | 0:33.89[5]<br>(0:11.03)                            | 0:22.86[6]<br>(0:11.14) | 0:11.72[6]<br>(0:11.72) |  |
| Average Speed [km/h]           | 41.6                    | 65.6                    | 66.8                            | 65.5   | 64.9                    | 61.4                    |  |
| Top Speed [km/h]               | 63.9                    | 66.7                    | 68.1                            | 66.3   | 66.2                    | 63.8                    |  |
| Avg. Dist. to Rail [m]         | 4.6                     | 2.4                     | 1.2                             | 0.8  | 4.4                     | 10.3                    |  |
| Avg. Stride Freq. [Hz]         | 2.2                     | 2.4                     | 2.4                             | 2.4  | 2.4                     | 2.4                     |  |
| Avg. Stride Length [m]         | 5.2                     | 7.6                     | 7.8                             | 7.6  | 7.4                     | 7.0                     |  |





Report Created: Sat 26 April 2025 14:23:26 GMT+10 (Note: Timing is based on positional data)

[] Ranking at each section and finish

No data available at this section -:----

NA No data available





| Horse/Jockey Name              | COOL MAGN  | UM/Emily Finnegan   | Morphettville SA - Professional |   |                         |                         |
|--------------------------------|--|---|---------------------------------|---|-------------------------|-------------------------|
| Finish Rank                    | 7 Race 3: Sportsbet John Hawkes Stakes (Formerly D C |   |                                 |   |                         |                         |
| Fastest Section Time (Section) | 0:10.78 (L800  | )   | m. so                           | McKay Stakes) - 1100m   RACINGSA 26 April 2025 - 1:15PM |                         |                         |
| Top Speed [km/h] (Section)     | 67.2 (Overall)                                       |   | RACINGSA                        |   |                         | Morphettville           |
| Race State                     | Finished   | Finished Track Rating: Good 4, Weather: Overcast, Rail Position: True |                                 |   |                         |                         |
| Section                        | Overall  | L1000   | L800                            | L600  | L400                    | L200                    |
| Section Times                  | 1:04.46[7]<br>(0:08.79)                              | 0:55.67[4]<br>(0:11.01)   | 0:44.66[6]<br>(0:10.78)         | 0:33.88[6]<br>(0:10.90)                                 | 0:22.98[5]<br>(0:11.23) | 0:11.75[7]<br>(0:11.75) |
| Average Speed [km/h]           | 41.0   | 65.5  | 66.9                            | 66.8  | 64.3                    | 61.6                    |
| Top Speed [km/h]               | 60.5   | 67.2  | 67.0                            | 67.1  | 65.6                    | 64.3                    |
| Avg. Dist. to Rail [m]         | 8.7  | 3.1   | 0.8                             | 2.0   | 6.2                     | 11.6                    |
| Avg. Stride Freq. [Hz]         | 2.1  | 2.4   | 2.4                             | 2.4   | 2.4                     | 2.4                     |
| Avg. Stride Length [m]         | 5.5  | 7.6   | 7.6                             | 7.6   | 7.1                     | 6.9                     |
|                                |  |   |                                 |   |                         |                         |





Report Created: Sat 26 April 2025 14:23:26 GMT+10 (Note: Timing is based on positional data)

[] Ranking at each section and finish

No data available at this section -:----

NA No data available





| Horse/Jockey Name SANS DOUTE/Blake Shinn |                         | Morphettville SA - Professional |                         |                             |                                   |                         |  |
|--|-------------------------|---------------------------------|-------------------------|-----------------------------|-----------------------------------|-------------------------|--|
| Finish Rank                              | 8                       | 8                               |                         |                             | awkes Stakes (Formerly D C        |                         |  |
| Fastest Section Time (Section)           | 0:10.82 (L800)          |                                 | me to                   | McKay Sta                   | akes) - 1100m                     |                         |  |
| Top Speed [km/h] (Section)               | 68.2 (L600)             |                                 | RACINGSA                | 26 April 2025 - 1:15PM      |                                   | Morphettville           |  |
| Race State                               | Finished                |                                 |                         | Track Rating: Good 4, Weath | er: Overcast, Rail Position: True |                         |  |
| Section                                  | Overall                 | L1000                           | L800                    | L600                        | L400                              | L200                    |  |
| Section Times                            | 1:04.55[8]<br>(0:09.22) | 0:55.33[8]<br>(0:11.05)         | 0:44.28[9]<br>(0:10.82) | 0:33.46[9]<br>(0:10.92)     | 0:22.54[10]<br>(0:10.82)          | 0:11.72[9]<br>(0:11.72) |  |
| Average Speed [km/h]                     | 39.1                    | 65.1                            | 66.7                    | 66.3                        | 67.1                              | 61.3                    |  |
| Top Speed [km/h]                         | 60.5                    | 66.8                            | 67.4                    | 67.7                        | 68.2                              | 65.3                    |  |
| Avg. Dist. to Rail [m]                   | 7.4                     | 1.5                             | 0.3                     | 1.4                         | 6.3                               | 12.1                    |  |
| Avg. Stride Freq. [Hz]                   | 2.2                     | 2.4                             | 2.4                     | 2.4                         | 2.5                               | 2.4                     |  |
| Avg. Stride Length [m]                   | 5.0                     | 7.5                             | 7.7                     | 7.7                         | 7.5                               | 7.2                     |  |
|  |                         |                                 |                         |                             | [10]                              |                         |  |





Report Created: Sat 26 April 2025 14:23:27 GMT+10 (Note: Timing is based on positional data)

[] Ranking at each section and finish

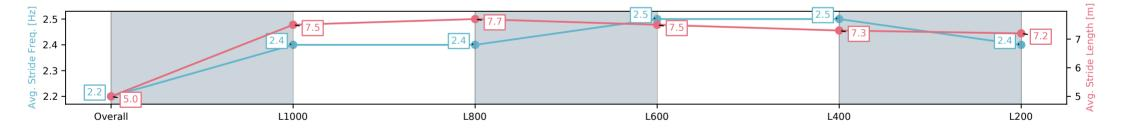
-:--- No data available at this section

NA No data available



| Horse/Jockey Name              | VALIDATED/Kayl          | a Crowther               | Morphettville SA - Professional |                             |                                   |                         |  |
|--------------------------------|-------------------------|--------------------------|---------------------------------|-----------------------------|-----------------------------------|-------------------------|--|
| Finish Rank                    | 9                       |                          |                                 |                             | awkes Stakes (Formerly D C        |                         |  |
| Fastest Section Time (Section) | 0:10.71 (L600)          |                          | The So                          | McKay Sta                   | akes) - 1100m                     | Morphettville           |  |
| Top Speed [km/h] (Section)     | 69.4 (L600)             |                          | RACINGSA                        | 26 April 2025 - 1:15PM      |                                   | worphettville           |  |
| Race State                     | Finished                |                          |                                 | Track Rating: Good 4, Weath | er: Overcast, Rail Position: True |                         |  |
| Section                        | Overall                 | L1000                    | L800                            | L600                        | L400                              | L200                    |  |
| Section Times                  | 1:04.60[9]<br>(0:09.34) | 0:55.26[10]<br>(0:11.08) | 0:44.18[10]<br>(0:10.87)        | 0:33.31[10]<br>(0:10.71)    | 0:22.60[9]<br>(0:10.79)           | 0:11.81[8]<br>(0:11.81) |  |
| Average Speed [km/h]           | 38.6                    | 65.0                     | 66.3                            | 67.9                        | 67.2                              | 61.0                    |  |
| Top Speed [km/h]               | 61.6                    | 66.2                     | 67.5                            | 69.3                        | 69.4                              | 65.0                    |  |
| Avg. Dist. to Rail [m]         | 8.5                     | 1.4                      | 0.6                             | 1.7                         | 7.8                               | 13.6                    |  |
| Avg. Stride Freq. [Hz]         | 2.2                     | 2.4                      | 2.4                             | 2.5                         | 2.5                               | 2.4                     |  |
| Avg. Stride Length [m]         | 5.0                     | 7.5                      | 7.7                             | 7.5                         | 7.3                               | 7.2                     |  |
| 10                             | [10]                    | [10]                     |                                 | 0                           |                                   |                         |  |





Report Created: Sat 26 April 2025 14:23:28 GMT+10 (Note: Timing is based on positional data)

- [] Ranking at each section and finish
- -:--.-- No data available at this section
- NA No data available



Page 10/11

| Horse/Jockey Name                          | LA DEFENSE/Ben           | Price                   |                         | Morphettville             | e SA - Professional                 |  |
|--|--------------------------|-------------------------|-------------------------|---------------------------|-------------------------------------|--|
| Finish Rank                                | 10                       |                         |                         | Race 3: Sportsbet John    | Hawkes Stakes (Formerly D C         |  |
| Fastest Section Time (Section)             | 0:10.76 (L800)           |                         | The                     | McKay S                   | Stakes) - 1100m                     |  |
| Top Speed [km/h] (Section)                 | 67.9 (L1000)             |                         | RACINGSA                | 26 Apri                   | l 2025 - 1:15PM                     | Morphettville                                  |
| Race State                                 | Finished                 |                         |                         | Track Rating: Good 4, Wea | ther: Overcast, Rail Position: True |  |
| Section                                    | Overall                  | L1000                   | L800                    | L600                      | L400                                | L200   |
| Section Times                              | 1:04.90[10]<br>(0:09.03) | 0:55.87[7]<br>(0:10.81) | 0:45.06[7]<br>(0:10.76) | 0:34.30[7]<br>(0:11.16)   | 0:23.14[7]<br>(0:11.10)             | 0:12.04[10]<br>(0:12.04)                       |
| Average Speed [km/h]                       | 39.7                     | 66.8                    | 66.8                    | 64.7                      | 64.9                                | 59.7   |
| Top Speed [km/h]                           | 62.7                     | 67.9                    | 67.9                    | 66.5                      | 66.5                                | 62.7   |
| Avg. Dist. to Rail [m]                     | 3.6                      | 1.3                     | 0.5                     | 0.4                       | 0.7                                 | 3.5  |
| Avg. Stride Freq. [Hz]                     | 2.1                      | 2.3                     | 2.3                     | 2.3                       | 2.4                                 | 2.2  |
| Avg. Stride Length [m]                     | 5.2                      | 7.6                     | 7.7                     | 7.7                       | 7.3                                 | 7.2  |
| 10<br>9<br>8<br>7<br>Overall               | 66.8<br>7<br>L1000       | 7 <u> </u>              | 8                       | 64.7<br>7<br>L600         | 7<br>L400                           | -60 pead<br>59.7<br>-50 gS<br>-40 pead<br>L200 |
| 2.4 -<br>2.3 -<br>2.2 -<br>2.1 - 2.1 - 5.2 | 2.3                      | 2.3                     | 7.7                     | 2.3                       | 2.4                                 | 7 7 1<br>2.2<br>403. Stride Length [m]         |
| Overall                                    | L1000                    | L800                    |                         | L600                      | L400                                | L200   |

- [] Ranking at each section and finish
- -:--- No data available at this section
- NA No data available

