

Section

# **Morphettville Parks SA**

## Race 4: Sportsbet Dequetteville Stakes - 1000m

05 April 2025 - 2:09PM

Track Rating: Good 4, Weather: Overcast, Rail Position: +3m 1000m-W/Post, True
Remainder. Sectional 604m

Overall

L800

L600

L400

L200



Field Time	S						0:58.92 (0:13.95)	0:44.97 (0:10.51)	0:34.46 (0:11.31)	0:23.14 (0:11.32)	0:11.82 (0:11.82)		
Position	#	Horse/Jockey	Barrier	Top Speed [km/h]	Fastest Section	First 400m						Margin	Distance Travelled From Winner [m]
1	7	BLUE HOTEL	7	70.2	0:10.70	0:24.97	0:58.92	0:44.65 [9]	0:33.95 [8]	0:22.69 [6]	0:11.48 [4]	0:58.92	
		Todd Pannell		1000-800	800-600		(0:14.27)	(0:10.70)	(0:11.26)	(0:11.21)	(0:11.48)		
2	8	BOA VISTA	3	69.1	0:10.69	0:24.70	0:59.18	0:45.17 [3]	0:34.48 [4]	0:23.17 [4]	0:11.82 [3]	1.63L	+1
		Manoel Nunes		1000-800	800-600		(0:14.01)	(0:10.69)	(0:11.31)	(0:11.35)	(0:11.82)		
3	3	SISSTAINABLE	4	68.5	0:10.80	0:24.90	0:59.24	0:45.14 [6]	0:34.34 [7]	0:23.06 [5]	0:11.78 [5]	2.01L	+2
		Kayla Crowther		1000-800	800-600		(0:14.10)	(0:10.80)	(0:11.28)	(0:11.28)	(0:11.78)		
4	2	FROTHY MACAW	10	68.1	0:10.95	0:25.05	0:59.29	0:45.19 [5]	0:34.24 [9]	0:22.89 [9]	0:11.57 [8]	0.0L	+6
		Jacob Opperman		1000-800	800-600		(0:14.10)	(0:10.95)	(0:11.35)	(0:11.32)	(0:11.56)		
5	4	ARTISTIC ANGEL	6	70.8	0:10.47	0:24.46	0:59.34	0:45.35 [2]	0:34.88 [1]	0:23.54 [2]	0:12.24 [1]	2.61L	+0
		Jake Toeroek		1000-800	800-600		(0:13.99)	(0:10.47)	(0:11.34)	(0:11.30)	(0:12.24)		
6	12	DAMELLI	8	71.3	0:10.56	0:25.13	0:59.36	0:44.79 [10]	0:34.23 [10]	0:22.86 [10]	0:11.57 [9]	2.73L	+4
		Justin Potter		1000-800	800-600		(0:14.56)	(0:10.56)	(0:11.37)	(0:11.28)	(0:11.56)		
7	6	FIABESCA	9	70.9	0:10.43	0:24.56	0:59.43	0:45.29 [8]	0:34.86 [3]	0:23.48 [3]	0:11.95 [6]	3.15L	+4
		Rochelle Milnes		1000-800	800-600		(0:14.14)	(0:10.43)	(0:11.38)	(0:11.53)	(0:11.95)		
8	10	SKJALDMO	2	70.3	0:10.55	0:24.50	0:59.46	0:45.51 [1]	0:34.96 [2]	0:23.69 [1]	0:12.29 [2]	3.33L	-2
		Connor Murtagh		1000-800	800-600		(0:13.95)	(0:10.55)	(0:11.27)	(0:11.40)	(0:12.28)		
9	1	BUBION	5	69.1	0:10.70	0:24.83	0:59.48	0:45.35 [7]	0:34.65 [6]	0:23.24 [7]	0:11.89 [7]	3.49L	+6
		Jessica Tzaferis		1000-800	800-600		(0:14.13)	(0:10.70)	(0:11.41)	(0:11.35)	(0:11.89)		
10	9	CYNANE	1	68.9	0:10.73	0:24.82	1:00.05	0:45.96 [4]	0:35.23 [5]	0:23.75 [8]	0:12.00 [10]	7.07L	-2
		Callan Murray		1000-800	800-600		(0:14.09)	(0:10.73)	(0:11.48)	(0:11.75)	(0:12.00)		

Scratched: Kisses Forever (#5), Zou Doll (#11)

Report Created: Sat 05 April 2025 14:56:58 GMT+11 (Note: Timing is based on positional data)

[] Position in running at each section and finish

-:--.- No data available at this section NA No data available

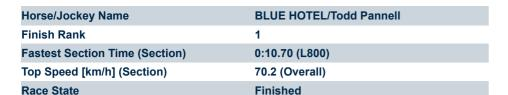
Background shading for fastest section

# Saddle cloth number

DNF Did not finish

**DNT** Did not track







#### Race 4: Sportsbet Dequetteville Stakes - 1000m

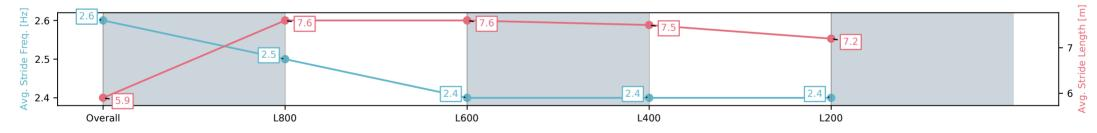
05 April 2025 - 2:09PM



Track Rating: Good 4, Weather: Overcast, Rail Position: +3m 1000m-W/Post, True Remainder. Sectional 604m

Section	Overall	L800	L600	L400	L200
Section Times	0:58.92[1] (0:14.27)	0:44.65[9] (0:10.70)	0:33.95[8] (0:11.26)	0:22.69[6] (0:11.21)	0:11.48[4] (0:11.48)
Average Speed [km/h]	50.6	67.5	65.2	64.8	62.1
Top Speed [km/h]	70.2	70.2	66.7	65.3	64.9
Avg. Dist. to Rail [m]	7.7	2.6	3.2	5.0	6.9
Avg. Stride Freq. [Hz]	2.6	2.5	2.4	2.4	2.4
Avg. Stride Length [m]	5.9	7.6	7.6	7.5	7.2



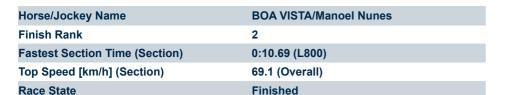


Report Created: Sat 05 April 2025 14:56:59 GMT+11 (Note: Timing is based on positional data)

Ranking at each section and finish

:--.- No data available at this section







#### Race 4: Sportsbet Dequetteville Stakes - 1000m

05 April 2025 - 2:09PM



Track Rating: Good 4, Weather: Overcast, Rail Position: +3m 1000m-W/Post, True Remainder. Sectional 604m

Section	Overall	L800	L600	L400	L200
Section Times	0:59.18[2] (0:14.01)	0:45.17[3] (0:10.69)	0:34.48[4] (0:11.31)	0:23.17[4] (0:11.35)	0:11.82[3] (0:11.82)
Average Speed [km/h]	51.4	67.7	65.1	64.2	60.3
Top Speed [km/h]	69.1	69.1	66.5	65.3	62.9
Avg. Dist. to Rail [m]	6.6	3.1	3.6	7.0	7.0
Avg. Stride Freq. [Hz]	2.6	2.5	2.5	2.5	2.5
Avg. Stride Length [m]	6.0	7.4	7.2	7.1	6.7



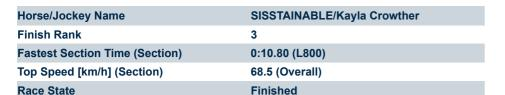


Report Created: Sat 05 April 2025 14:57:00 GMT+11 (Note: Timing is based on positional data)

Ranking at each section and finish

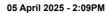
:--.- No data available at this section







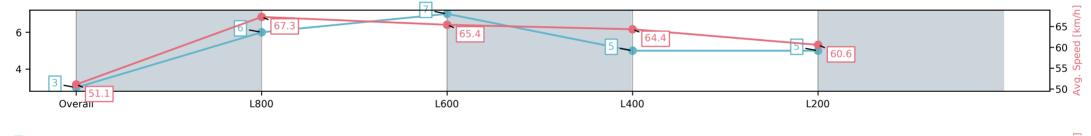
#### Race 4: Sportsbet Dequetteville Stakes - 1000m

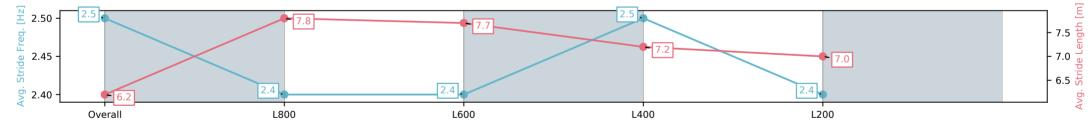




Track Rating: Good 4, Weather: Overcast, Rail Position: +3m 1000m-W/Post, True Remainder. Sectional 604m

Section	Overall	L800	L600	L400	L200
Section Times	0:59.24[3] (0:14.10)	0:45.14[6] (0:10.80)	0:34.34[7] (0:11.28)	0:23.06[5] (0:11.28)	0:11.78[5] (0:11.78)
Average Speed [km/h]	51.1	67.3	65.4	64.4	60.6
Top Speed [km/h]	67.9	68.5	66.7	64.9	63.6
Avg. Dist. to Rail [m]	7.1	4.2	4.0	6.0	7.7
Avg. Stride Freq. [Hz]	2.5	2.4	2.4	2.5	2.4
Avg. Stride Length [m]	6.2	7.8	7.7	7.2	7.0



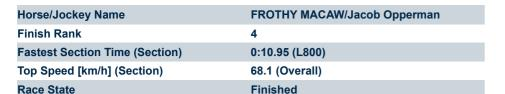


Report Created: Sat 05 April 2025 14:57:01 GMT+11 (Note: Timing is based on positional data)

Ranking at each section and finish

:--.- No data available at this section







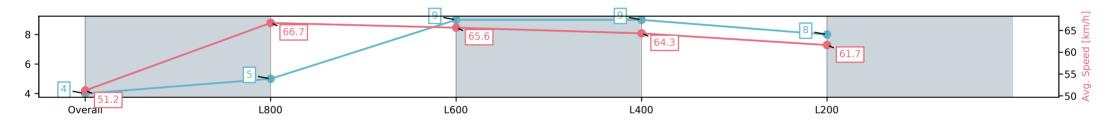
#### Race 4: Sportsbet Dequetteville Stakes - 1000m

05 April 2025 - 2:09PM



Track Rating: Good 4, Weather: Overcast, Rail Position: +3m 1000m-W/Post, True Remainder. Sectional 604m

Section	Overall	L800	L600	L400	L200
Section Times	0:59.29[4] (0:14.10)	0:45.19[5] (0:10.95)	0:34.24[9] (0:11.35)	0:22.89[9] (0:11.32)	0:11.57[8] (0:11.56)
Average Speed [km/h]	51.2	66.7	65.6	64.3	61.7
Top Speed [km/h]	68.1	67.8	66.6	64.7	64.3
Avg. Dist. to Rail [m]	11.0	6.4	5.7	8.0	11.1
Avg. Stride Freq. [Hz]	2.6	2.5	2.5	2.5	2.5
Avg. Stride Length [m]	5.8	7.3	7.3	7.1	6.8



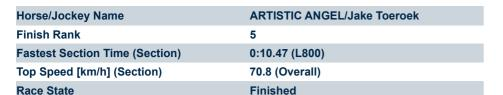


Report Created: Sat 05 April 2025 14:57:01 GMT+11 (Note: Timing is based on positional data)

] Ranking at each section and finish

:--.- No data available at this section







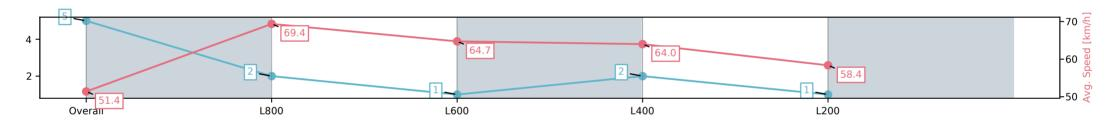
## Race 4: Sportsbet Dequetteville Stakes - 1000m

05 April 2025 - 2:09PM



Track Rating: Good 4, Weather: Overcast, Rail Position: +3m 1000m-W/Post, True Remainder. Sectional 604m

Section	Overall	L800	L600	L400	L200
Section Times	0:59.34[5] (0:13.99)	0:45.35[2] (0:10.47)	0:34.88[1] (0:11.34)	0:23.54[2] (0:11.30)	0:12.24[1] (0:12.24)
Average Speed [km/h]	51.4	69.4	64.7	64.0	58.4
Top Speed [km/h]	70.5	70.8	66.6	64.8	62.3
Avg. Dist. to Rail [m]	9.3	4.3	3.2	3.2	4.0
Avg. Stride Freq. [Hz]	2.5	2.5	2.4	2.4	2.3
Avg. Stride Length [m]	5.9	7.2	7.1	7.1	6.7



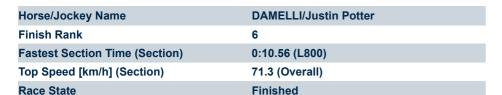


Report Created: Sat 05 April 2025 14:57:02 GMT+11 (Note: Timing is based on positional data)

Ranking at each section and finish

:--.- No data available at this section







#### Race 4: Sportsbet Dequetteville Stakes - 1000m

05 April 2025 - 2:09PM



Track Rating: Good 4, Weather: Overcast, Rail Position: +3m 1000m-W/Post, True Remainder. Sectional 604m

Section	Overall	L800	L600	L400	L200
Section Times	0:59.36[6] (0:14.56)	0:44.79[10] (0:10.56)	0:34.23[10] (0:11.37)	0:22.86[10] (0:11.28)	0:11.57[9] (0:11.56)
Average Speed [km/h]	49.5	68.5	65.5	64.5	61.8
Top Speed [km/h]	70.8	71.3	66.6	65.1	64.1
Avg. Dist. to Rail [m]	8.0	2.4	5.4	7.9	6.7
Avg. Stride Freq. [Hz]	2.5	2.6	2.5	2.5	2.5
Avg. Stride Length [m]	5.8	7.2	7.2	7.0	6.9



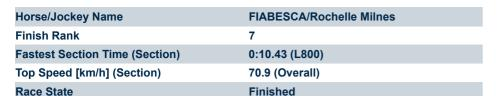


Report Created: Sat 05 April 2025 14:57:02 GMT+11 (Note: Timing is based on positional data)

Ranking at each section and finish

:--.- No data available at this section







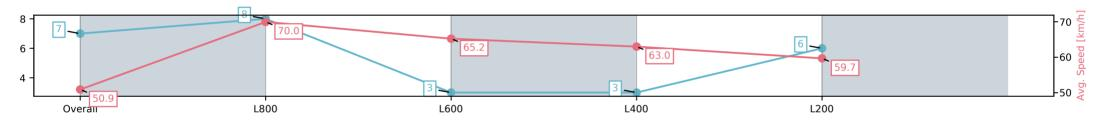
#### Race 4: Sportsbet Dequetteville Stakes - 1000m

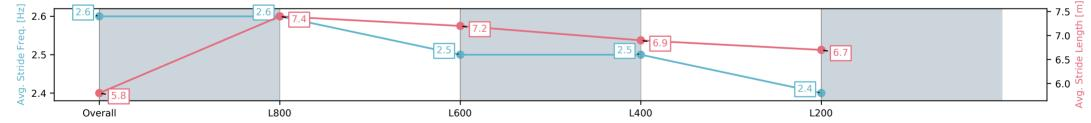
05 April 2025 - 2:09PM



Track Rating: Good 4, Weather: Overcast, Rail Position: +3m 1000m-W/Post, True Remainder. Sectional 604m

Section	Overall	L800	L600	L400	L200
Section Times	0:59.43[7] (0:14.14)	0:45.29[8] (0:10.43)	0:34.86[3] (0:11.38)	0:23.48[3] (0:11.53)	0:11.95[6] (0:11.95)
Average Speed [km/h]	50.9	70.0	65.2	63.0	59.7
Top Speed [km/h]	69.8	70.9	67.1	63.7	62.2
Avg. Dist. to Rail [m]	9.7	5.6	5.0	6.3	7.4
Avg. Stride Freq. [Hz]	2.6	2.6	2.5	2.5	2.4
Avg. Stride Length [m]	5.8	7.4	7.2	6.9	6.7



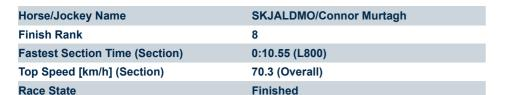


Report Created: Sat 05 April 2025 14:57:03 GMT+11 (Note: Timing is based on positional data)

Ranking at each section and finish

:--.- No data available at this section







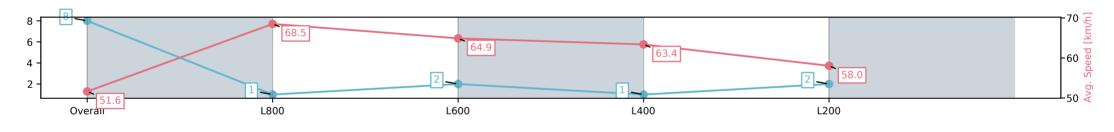
#### Race 4: Sportsbet Dequetteville Stakes - 1000m

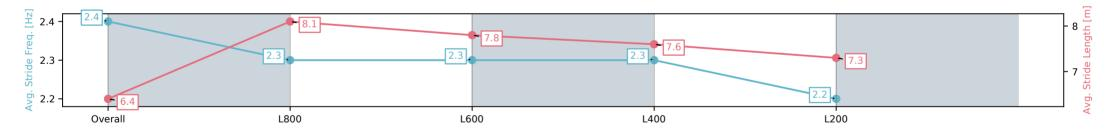
05 April 2025 - 2:09PM



Track Rating: Good 4, Weather: Overcast, Rail Position: +3m 1000m-W/Post, True Remainder. Sectional 604m

Section	Overall	L800	L600	L400	L200
Section Times	0:59.46[8] (0:13.95)	0:45.51[1] (0:10.55)	0:34.96[2] (0:11.27)	0:23.69[1] (0:11.40)	0:12.29[2] (0:12.28)
Average Speed [km/h]	51.6	68.5	64.9	63.4	58.0
Top Speed [km/h]	70.3	69.9	66.6	65.4	61.4
Avg. Dist. to Rail [m]	5.3	2.4	2.4	2.3	2.1
Avg. Stride Freq. [Hz]	2.4	2.3	2.3	2.3	2.2
Avg. Stride Length [m]	6.4	8.1	7.8	7.6	7.3



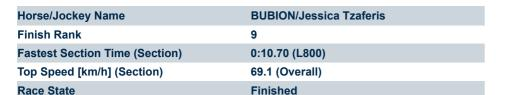




Ranking at each section and finish

:--.- No data available at this section







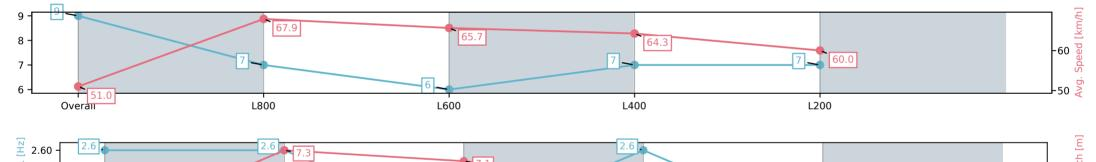
#### Race 4: Sportsbet Dequetteville Stakes - 1000m

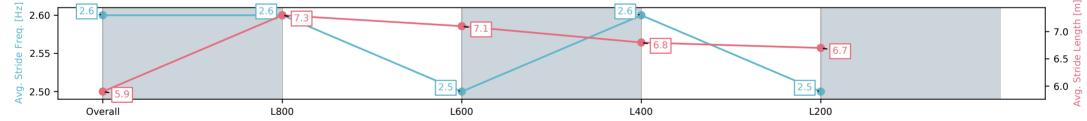
05 April 2025 - 2:09PM



Track Rating: Good 4, Weather: Overcast, Rail Position: +3m 1000m-W/Post, True Remainder. Sectional 604m

Section	Overall	L800	L600	L400	L200
Section Times	0:59.48[9] (0:14.13)	0:45.35[7] (0:10.70)	0:34.65[6] (0:11.41)	0:23.24[7] (0:11.35)	0:11.89[7] (0:11.89)
Average Speed [km/h]	51.0	67.9	65.7	64.3	60.0
Top Speed [km/h]	68.9	69.1	68.1	64.8	63.0
Avg. Dist. to Rail [m]	7.3	4.3	6.5	9.0	10.9
Avg. Stride Freq. [Hz]	2.6	2.6	2.5	2.6	2.5
Avg. Stride Length [m]	5.9	7.3	7.1	6.8	6.7



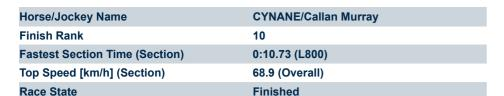


Report Created: Sat 05 April 2025 14:57:04 GMT+11 (Note: Timing is based on positional data)

Ranking at each section and finish

:--.- No data available at this section







## Race 4: Sportsbet Dequetteville Stakes - 1000m

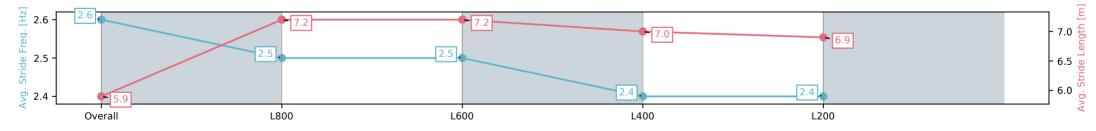
05 April 2025 - 2:09PM



Track Rating: Good 4, Weather: Overcast, Rail Position: +3m 1000m-W/Post, True Remainder. Sectional 604m

Section	Overall	L800	L600	L400	L200
Section Times	1:00.05[10] (0:14.09)	0:45.96[4] (0:10.73)	0:35.23[5] (0:11.48)	0:23.75[8] (0:11.75)	0:12.00[10] (0:12.00)
Average Speed [km/h]	51.1	67.4	63.5	61.6	59.4
Top Speed [km/h]	68.9	68.8	64.8	63.0	61.2
Avg. Dist. to Rail [m]	2.7	2.1	2.0	3.0	3.3
Avg. Stride Freq. [Hz]	2.6	2.5	2.5	2.4	2.4
Avg. Stride Length [m]	5.9	7.2	7.2	7.0	6.9







Ranking at each section and finish

:--.- No data available at this section

