RACINGSA

Morphettville Parks SA

Race 1: SkyCity Handicap (Heat 6 of the Festival State Sprint Series) - 1250m

05 April 2025 - 12:22PM



Track Rating: Good 4, Weather: Overcast, Rail Position: +3m 1000m-W/Post, True

Remainder. Sectional 604m

Section Field Time	es						Overall 1:13.20 (0:16.00)	L1000 0:57.20 (0:11.19)	L800 0:46.01 (0:11.38)	L600 0:34.63 (0:11.44)	L400 0:23.18 (0:11.41)	L200 0:11.77 (0:11.77)		
Position	#	Horse/Jockey	Barrier	Top Speed [km/h]	Fastest Section	First 400m							Margin	Distance Travelled From Winner [m]
1	2	LET'S GET DOWN	4	65.8	0:11.18	0:24.85	1:13.20	0:56.77 [3]	0:45.52 [3]	0:34.31 [3]	0:22.89 [3]	0:11.71 [3]	1:13.20	
		Lachlan Neindorf		1400-1200	400-200		(0:16.43)	(0:11.25)	(0:11.21)	(0:11.42)	(0:11.18)	(0:11.71)		
2	7	THREE RINGS	8	68.2	0:11.24	0:24.60	1:13.40	0:57.20 [2]	0:45.96 [2]	0:34.66 [2]	0:23.23 [2]	0:11.94 [2]	1.49L	+3
		Rochelle Milnes		1400-1200	1000-800		(0:16.20)	(0:11.24)	(0:11.30)	(0:11.43)	(0:11.28)	(0:11.94)		
3	3	DUAL PRESSURE	7	66.3	0:11.16	0:25.02	1:13.50	0:56.94 [4]	0:45.68 [4]	0:34.50 [4]	0:23.07 [4]	0:11.91 [4]	1.66L	+5
		Jake Toeroek		1400-1200	400-200		(0:16.56)	(0:11.26)	(0:11.18)	(0:11.43)	(0:11.16)	(0:11.91)		
4	10	CORK HARBOUR	9	68.5	0:11.19	0:24.34	1:13.50	0:57.50 [1]	0:46.31 [1]	0:34.93 [1]	0:23.49 [1]	0:12.08 [1]	1.71L	+1
		Felicity Atkinson		1400-1200	1000-800		(0:16.00)	(0:11.19)	(0:11.38)	(0:11.44)	(0:11.41)	(0:12.08)		
5	5	MAGNETIC EDGE	5	66.0	0:11.15	0:25.86	1:13.90	0:56.54 [9]	0:45.22 [9]	0:34.07 [9]	0:22.92 [9]	0:11.74 [8]	4.21L	+3
		Will Price		1000-800	800-600		(0:17.36)	(0:11.32)	(0:11.15)	(0:11.15)	(0:11.18)	(0:11.74)		
6	4	DELIGHTFUL SHECKY	1	66.0	0:11.12	0:25.24	1:13.90	0:57.18 [5]	0:45.90 [5]	0:34.78 [5]	0:23.41 [5]	0:12.14 [5]	4.64L	+3
		Todd Pannell		800-600	800-600		(0:16.72)	(0:11.28)	(0:11.12)	(0:11.37)	(0:11.27)	(0:12.14)		
7	1	HOPON HARRY	2	65.8	0:11.17	0:25.38	1:14.00	0:57.11 [6]	0:45.78 [6]	0:34.61 [6]	0:23.18 [7]	0:11.92 [6]	4.7L	+7
		Alan Lai		1400-1200	800-600		(0:16.89)	(0:11.33)	(0:11.17)	(0:11.43)	(0:11.26)	(0:11.92)		
8	6	AIGUILETTE	6	65.7	0:11.11	0:25.56	1:14.20	0:57.05 [7]	0:45.85 [7]	0:34.74 [7]	0:23.42 [6]	0:12.10 [7]	6.37L	+1
		Manoel Nunes		1400-1200	800-600		(0:17.15)	(0:11.20)	(0:11.11)	(0:11.32)	(0:11.32)	(0:12.10)		
9	8	ALCANNABIE	3	66.7	0:11.08	0:25.70	1:14.40	0:57.24 [8]	0:45.84 [8]	0:34.76 [8]	0:23.49 [8]	0:12.16 [9]	7.19L	+7
		Ben Price		1200-1000	800-600		(0:17.16)	(0:11.40)	(0:11.08)	(0:11.27)	(0:11.33)	(0:12.16)		

Scratched: Dancing Storm (#9)

Report Created: Sat 05 April 2025 13:16:57 GMT+11 (Note: Timing is based on positional data)

[] Position in running at each section and finish

-:--.- No data available at this section

NA No data available

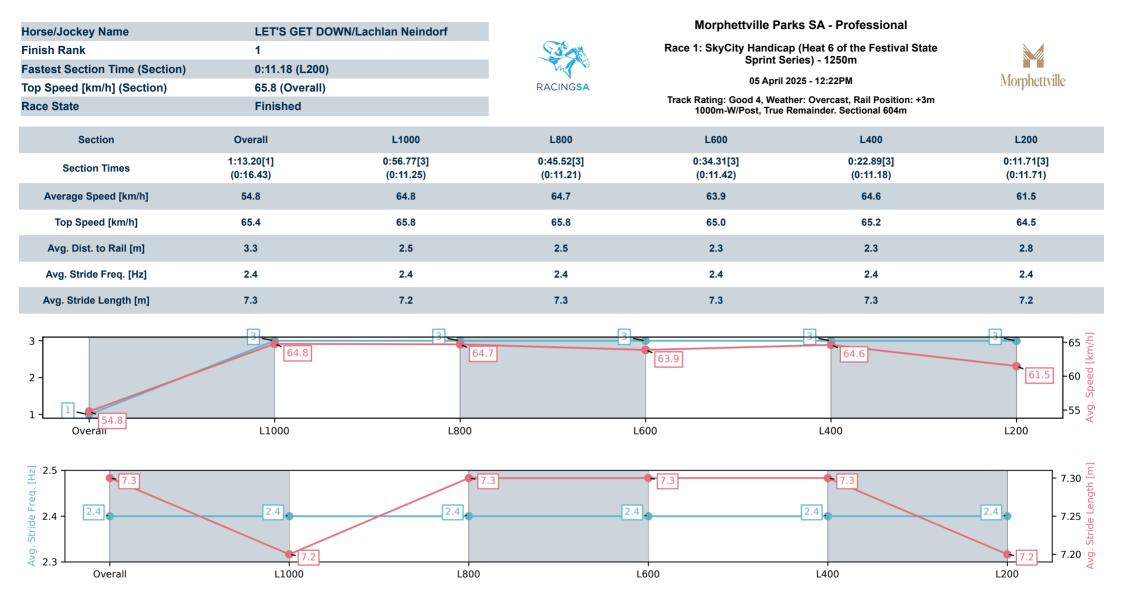
Background shading for fastest section

Saddle cloth numberDNF Did not finishDNT Did not track

data processed by



IPLESDATA



Report Created: Sat 05 April 2025 13:16:58 GMT+11 (Note: Timing is based on positional data)

[] Ranking at each section and finish

-:--- No data available at this section

NA No data available



Page 2/10

Horse/Jockey Name	THREE RINGS/Roo	helle Milnes	Morphettville Parks SA - Professional					
Finish Rank	2		C C C C C C C C C C C C C C C C C C C	Race 1: SkyCity Handicap (Heat 6 of the Festival State				
Fastest Section Time (Section)	0:11.24 (L800)		The second second		eries) - 1250m			
Top Speed [km/h] (Section)	68.2 (Overall)		RACINGSA	05 April 2025 - 12:22PM		Morphettville		
Race State	Finished			Track Rating: Good 4, Weat 1000m-W/Post, True	her: Overcast, Rail Position: +3m Remainder. Sectional 604m			
Section	Overall	L1000	L800	L600	L400	L200		
Section Times	1:13.40[2] (0:16.20)	0:57.20[2] (0:11.24)	0:45.96[2] (0:11.30)	0:34.66[2] (0:11.43)	0:23.23[2] (0:11.28)	0:11.94[2] (0:11.94)		
Average Speed [km/h]	55.7	65.2	64.2	64.1	64.4	60.3		
Top Speed [km/h]	68.2	66.1	64.9	65.5	65.1	64.3		
Avg. Dist. to Rail [m]	5.9	3.4	3.3	3.1	3.9	4.4		
Avg. Stride Freq. [Hz]	2.5	2.4	2.3	2.4	2.5	2.4		
Avg. Stride Length [m]	7.0	7.4	7.6	7.5	7.2	6.8		
2.1 - 2.0 - 2 - 2 - 2 - 2 - 2 - 2 - 2 - 2 - 2 -	2	2	2	2 64.1	2	-65 [4/w] -60 255 60.3		
Overaii	L1000	L800		L600	L400	L200		
2.5 - 2.5 -	2.4	2.3		2.4	2.5	2.4 6.8 6.75 6.8 6.75		
Overall L1000				L600	L400	L200		

Report Created: Sat 05 April 2025 13:16:59 GMT+11 (Note: Timing is based on positional data)

[] Ranking at each section and finish

-:--- No data available at this section

NA No data available



Page 3/10

Horse/Jockey Name	DUAL PRESSURE/Jake Toeroek		Morphettville Parks SA - Professional				
Finish Rank	3			Race 1: SkyCity Handica	p (Heat 6 of the Festival State eries) - 1250m		
Fastest Section Time (Section)	0:11.16 (L200)		m s		2025 - 12:22PM	Mounhottrillo	
Top Speed [km/h] (Section)	66.3 (Overall)		RACINGSA		Morphettville		
Race State	Finished			1000m-W/Post, True F	her: Overcast, Rail Position: +3m Remainder. Sectional 604m		
Section	Overall	L1000	L800	L600	L400	L200	
Section Times	1:13.50[3] (0:16.56)	0:56.94[4] (0:11.26)	0:45.68[4] (0:11.18)	0:34.50[4] (0:11.43)	0:23.07[4] (0:11.16)	0:11.91[4] (0:11.91)	
Average Speed [km/h]	54.4	65.1	65.0	64.4	65.2	60.5	
Top Speed [km/h]	65.8	66.3	66.2	65.8	65.7	64.5	
Avg. Dist. to Rail [m]	5.1	3.3	3.4	4.2 4.8		5.6	
Avg. Stride Freq. [Hz]	2.4	2.4	2.3	2.4	2.4	2.4	
Avg. Stride Length [m]	7.2	7.6	7.4	7.5	7.4	7.0	
4.0 -	4	4	4				
	65.1	65.0	0	64.4	65.2		
3.5 -							
3.0 - 3 - 54.4						-55 နို	
Overall	L1000	L800		L600	L400	L200	
₹ 2 40 - 2.4	2.4		2	2.4	2.4	2.4 - 7.6 ^E	
2.40 - 2.4 2.35 - 7.2	7.0			7.5		2.4 - 7.6 E	
u 2.35 -			4		7.4		
		2.3				- 7.2 - 7.2	
2.30	L1000	L800		L600	L400	7.0 7.0 5	
Overall	LIUUU	L800		LUUU	L400	L200	

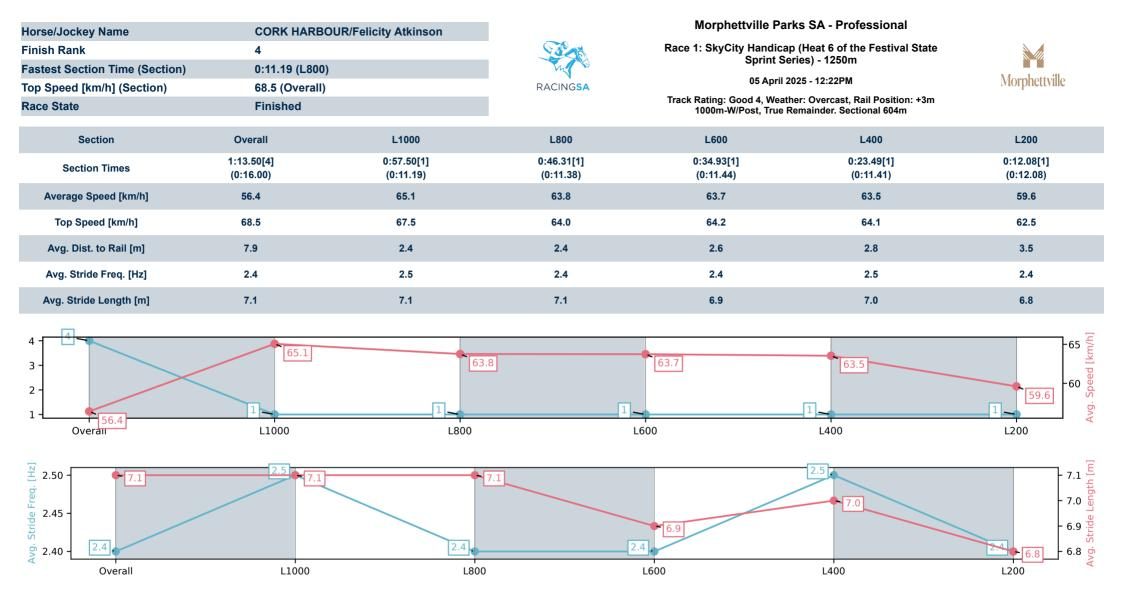
Report Created: Sat 05 April 2025 13:17:00 GMT+11 (Note: Timing is based on positional data)

[] Ranking at each section and finish

-:--- No data available at this section

NA No data available



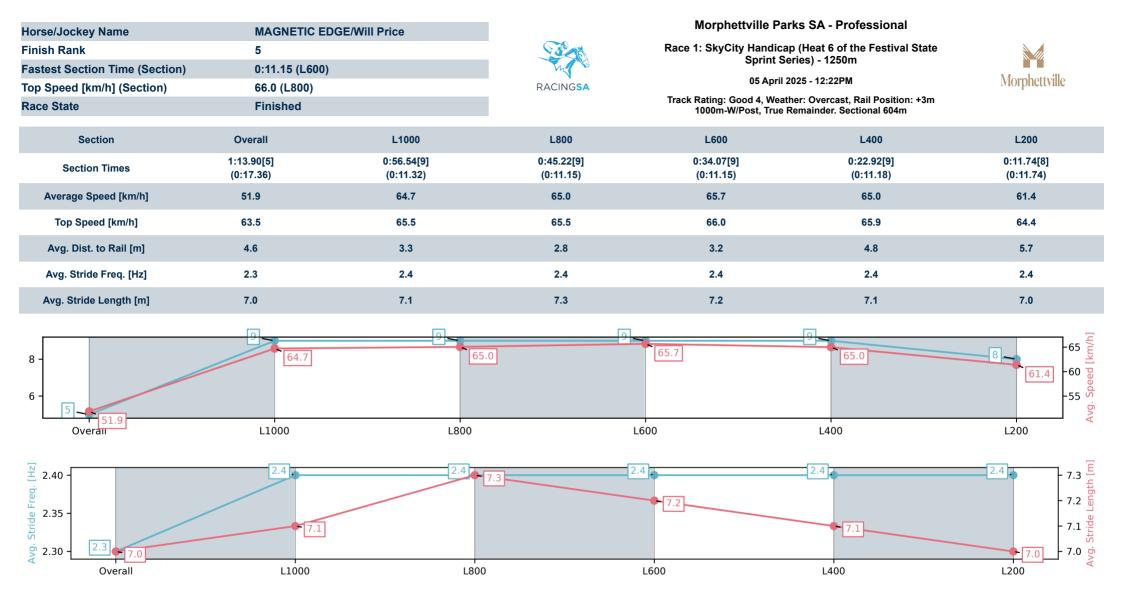


Report Created: Sat 05 April 2025 13:17:01 GMT+11 (Note: Timing is based on positional data)

- [] Ranking at each section and finish
- -:--.- No data available at this section
- NA No data available



Page 5/10



Report Created: Sat 05 April 2025 13:17:01 GMT+11 (Note: Timing is based on positional data)

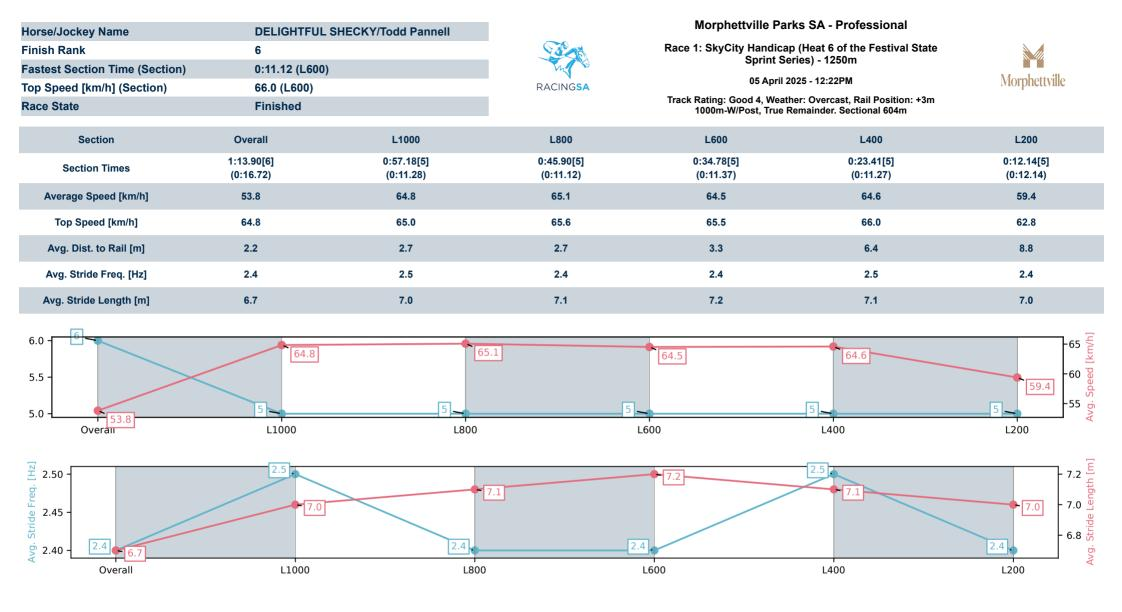
[] Ranking at each section and finish

-:--- No data available at this section

NA No data available



Page 6/10

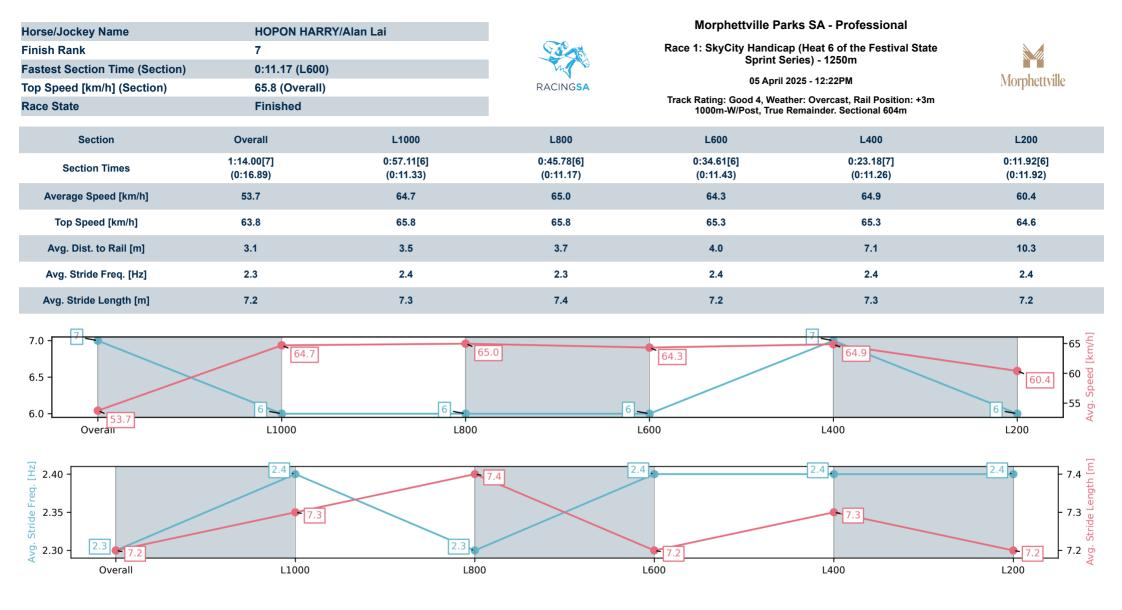


Report Created: Sat 05 April 2025 13:17:02 GMT+11 (Note: Timing is based on positional data)

- [] Ranking at each section and finish
- -:--. No data available at this section
- NA No data available



Page 7/10



Report Created: Sat 05 April 2025 13:17:03 GMT+11 (Note: Timing is based on positional data)

[] Ranking at each section and finish

-:--- No data available at this section

NA No data available



Page 8/10

Horse/Jockey Name	oel Nunes	Morphettville Parks SA - Professional					
Finish Rank	8			Race 1: SkyCity Handicap (Heat 6 of the Festival State Sprint Series) - 1250m			
Fastest Section Time (Section)	0:11.11 (L600)		m	-	Mounhatteilla		
Top Speed [km/h] (Section)	65.7 (Overall)		RACINGSA	05 April 2025 - 12:22PM		Morphettville	
Race State	Finished			Irack Rating: Good 4, Weat 1000m-W/Post, True I	her: Overcast, Rail Position: +3m Remainder. Sectional 604m		
Section	Overall	L1000	L800	L600	L400	L200	
Section Times	1:14.20[8] (0:17.15)	0:57.05[7] (0:11.20)	0:45.85[7] (0:11.11)	0:34.74[7] (0:11.32)	0:23.42[6] (0:11.32)	0:12.10[7] (0:12.10)	
Average Speed [km/h]	52.5	65.2	65.2	64.5	64.0	59.4	
Top Speed [km/h]	64.9	65.7	65.4	65.0	64.9	63.1	
Avg. Dist. to Rail [m]	2.6	2.5	2.5	2.6	2.6	4.1	
Avg. Stride Freq. [Hz]	2.3	2.5	2.5	2.5	2.4	2.3	
Avg. Stride Length [m]	7.0	7.1	7.0	7.1	7.1	6.9	
8 7 6 Overall	65.2 7 L1000	7 - 65.2 L800		64.5 L600	64.0 6 L400	65 [l/w] paads 59.4 -55 of L200	
2.5 - 7.0 2.4 - 7.0 2.3 - 2.3 - 0 Overall	2.5 7.1 L1000	2.5 7.0 L800	2	L600	2.4 L400	- 7.1 - 7.1 - 7.0 - 7.0 - 7.0 - 7.1	

Report Created: Sat 05 April 2025 13:17:04 GMT+11 (Note: Timing is based on positional data)

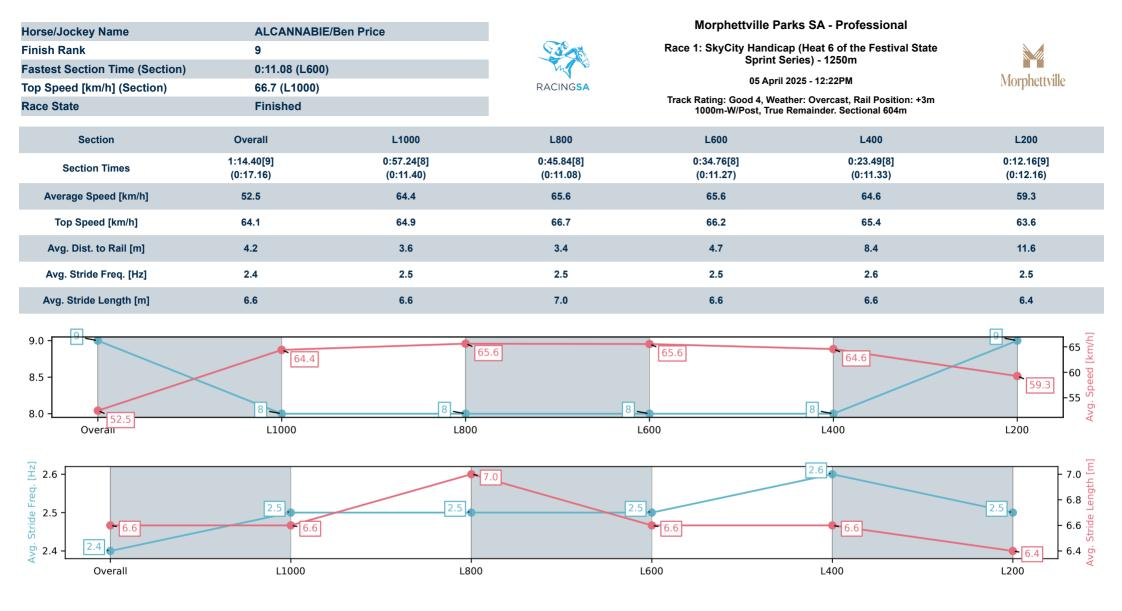
[] Ranking at each section and finish

-:--- No data available at this section

NA No data available



Page 9/10



Report Created: Sat 05 April 2025 13:17:05 GMT+11 (Note: Timing is based on positional data)

[] Ranking at each section and finish

-:--- No data available at this section

NA No data available



Page 10/10