

Morphettville SA

Race 4: Sportsbet Adelaide Racing Carnival Apr 26-May 10 Handicap (Heat 5 of Festival State Sprint Series) - 1100m

29 March 2025 - 2:14PM



Track Rating: Good 4, Weather: Fine, Rail Position: +6m Entire; Sectional 608m

| Section Field Tim | es | | | | | | Overall 1:03.10 (0:08.18) | L1000 0:54.92 (0:10.63) | L800 0:44.28 (0:10.44) | L600 0:33.85 (0:10.84) | L400 0:23.01 (0:11.20) | L200 0:11.81 (0:11.81) | | |
|----------------------|----|-------------------|---------|---------------------|--------------------|---------------|---------------------------------|-------------------------------|------------------------------|------------------------------|------------------------------|------------------------------|---------|--|
| Position | # | Horse/Jockey | Barrier | Top Speed [km/h] | Fastest Section | First 400m | | | | | | | Margin | Distance Travelled From Winner [m] |
| 1 | 2 | WATCHME WIN | 1 | 70.2 | 0:10.44 | 0:24.24 | 1:03.10 | 0:54.67 [3] | 0:44.05 [3] | 0:33.61 [3] | 0:22.80 [3] | 0:11.77 [2] | 1:03.10 | |
| | | Taylor Johnstone | | 1000-800 | 800-600 | | (0:08.43) | (0:10.62) | (0:10.44) | (0:10.81) | (0:11.03) | (0:11.77) | | |
| 2 | 7 | ZANTHRON | 2 | 70.7 | 0:10.43 | 0:23.89 | 1:03.30 | 0:55.12 [1] | 0:44.49 [1] | 0:34.06 [1] | 0:23.21 [1] | 0:12.02 [1] | 1.31L | +2 |
| | | Felicity Atkinson | | 1000-800 | 800-600 | | (0:08.18) | (0:10.63) | (0:10.43) | (0:10.85) | (0:11.19) | (0:12.02) | | |
| 3 | 11 | HAJRA | 10 | 70.0 | 0:10.64 | 0:24.71 | 1:03.40 | 0:54.97 [4] | 0:44.03 [6] | 0:33.39 [7] | 0:22.49 [7] | 0:11.60 [5] | 1.97L | +8 |
| | | Kayla Crowther | | 1000-800 | 800-600 | | (0:08.43) | (0:10.94) | (0:10.64) | (0:10.90) | (0:10.89) | (0:11.60) | | |
| 4 | 9 | SUPER ALANA | 5 | 69.3 | 0:10.46 | 0:24.34 | 1:03.46 | 0:54.86 [8] | 0:44.27 [4] | 0:33.81 [4] | 0:23.05 [4] | 0:11.95 [4] | 2.29L | +1 |
| | | Jake Toeroek | 1 | 1000-800 | 800-600 | | (0:08.60) | (0:10.59) | (0:10.46) | (0:10.76) | (0:11.10) | (0:11.95) | - | |
| 5 | 10 | EROICA | 6 | 68.8 | 0:10.68 | 0:24.97 | 1:03.57 | 0:54.91 [10] | 0:43.92 [10] | 0:33.17 [10] | 0:22.23 [10] | 0:11.55 [8] | 3.02L | +6 |
| | | Celine Gaudray | | 1000-800 | 400-200 | | (0:08.66) | (0:10.99) | (0:10.75) | (0:10.94) | (0:10.68) | (0:11.55) | | |
| 6 | 6 | OVERSTRIKE | 8 | 71.7 | 0:10.37 | 0:23.94 | 1:03.61 | 0:55.21 [2] | 0:44.73 [2] | 0:34.36 [2] | 0:23.42 [2] | 0:12.20 [3] | 3.28L | +5 |
| | | Todd Pannell | | 1000-800 | 800-600 | | (0:08.40) | (0:10.48) | (0:10.37) | (0:10.94) | (0:11.22) | (0:12.20) | 1 | |
| 7 | 3 | ASIF | 4 | 70.2 | 0:10.46 | 0:24.59 | 1:03.67 | 0:55.12 [6] | 0:44.26 [7] | 0:33.80 [6] | 0:22.92 [6] | 0:11.84 [6] | 3.69L | +1 |
| | | Manoel Nunes | | 1000-800 | 800-600 | | (0:08.55) | (0:10.86) | (0:10.46) | (0:10.88) | (0:11.08) | (0:11.84) | | |
| 8 | 1 | THE GREAT BABY | 9 | 69.4 | 0:10.56 | 0:24.51 | 1:03.87 | 0:55.21 [9] | 0:44.58 [5] | 0:34.02 [5] | 0:23.16 [5] | 0:12.02 [7] | 4.95L | +2 |
| | | Margaret Collett | | 1200-1000 | 800-600 | | (0:08.66) | (0:10.63) | (0:10.56) | (0:10.86) | (0:11.14) | (0:12.02) | | |
| 9 | 12 | MISLUDI | 7 | 68.9 | 0:10.74 | 0:24.87 | 1:04.20 | 0:55.67 [5] | 0:44.69 [8] | 0:33.95 [8] | 0:23.11 [8] | 0:11.93 [9] | 7.08L | +4 |
| | | Lachlan Neindorf | | 1000-800 | 800-600 | | (0:08.53) | (0:10.98) | (0:10.74) | (0:10.84) | (0:11.18) | (0:11.93) | | |
| 10 | 4 | DIVINE GLORY | 11 | 69.5 | 0:10.74 | 0:25.08 | 1:04.29 | 0:55.43 [11] | 0:44.55 [11] | 0:33.81 [11] | 0:22.84 [11] | 0:11.71 [11] | 7.71L | +9 |
| | | Jacob Opperman | | 800-600 | 800-600 | | (0:08.86) | (0:10.88) | (0:10.74) | (0:10.97) | (0:11.13) | (0:11.71) | | |

Scratched: Lovero (#5)

Report Created: Sat 29 March 2025 14:57:57 GMT+11 (Note: Timing is based on positional data)

[] Position in running at each section and finish

-:--- No data available at this section

No data available NA

DNT Did not track

#

Background shading for fastest section

DNF Did not finish

Saddle cloth number

RIPLESDATA data processed by



Morphettville SA



Race 4: Sportsbet Adelaide Racing Carnival Apr 26-May 10 Handicap (Heat 5 of Festival State Sprint Series) - 1100m

29 March 2025 - 2:14PM



Track Rating: Good 4, Weather: Fine, Rail Position: +6m Entire; Sectional 608m

| Section Field Tin | | | | | | | Overall 1:03.10 (0:08.18) | L1000 0:54.92 (0:10.63) | L800 0:44.28 (0:10.44) | L600 0:33.85 (0:10.84) | L400 0:23.01 (0:11.20) | L200 0:11.81 (0:11.81) | | |
|----------------------|-----|--------------|---------|---------------------|--------------------|---------------|---------------------------------|-------------------------------|------------------------------|------------------------------|------------------------------|------------------------------|--------|--|
| Positior | า # | Horse/Jockey | Barrier | Top Speed [km/h] | Fastest Section | First 400m | | | | | | | Margin | Distance Travelled From Winner [m] |
| 11 | 8 | BUBBLE OVER | 3 | 67.9 | 0:10.75 | 0:24.87 | 1:04.30 | 0:55.71 [7] | 0:44.74 [9] | 0:33.99 [9] | 0:23.07 [9] | 0:11.82 [10] | 7.77L | +1 |
| | | Will Price | | 1000-800 | 800-600 | | (0:08.59) | (0:10.97) | (0:10.75) | (0:10.92) | (0:11.25) | (0:11.82) | | |

Scratched: Lovero (#5)

Report Created: Sat 29 March 2025 14:57:57 GMT+11 (Note: Timing is based on positional data)

#

[] Position in running at each section and finish

-:--.- No data available at this section

NA No data available

Background shading for fastest section

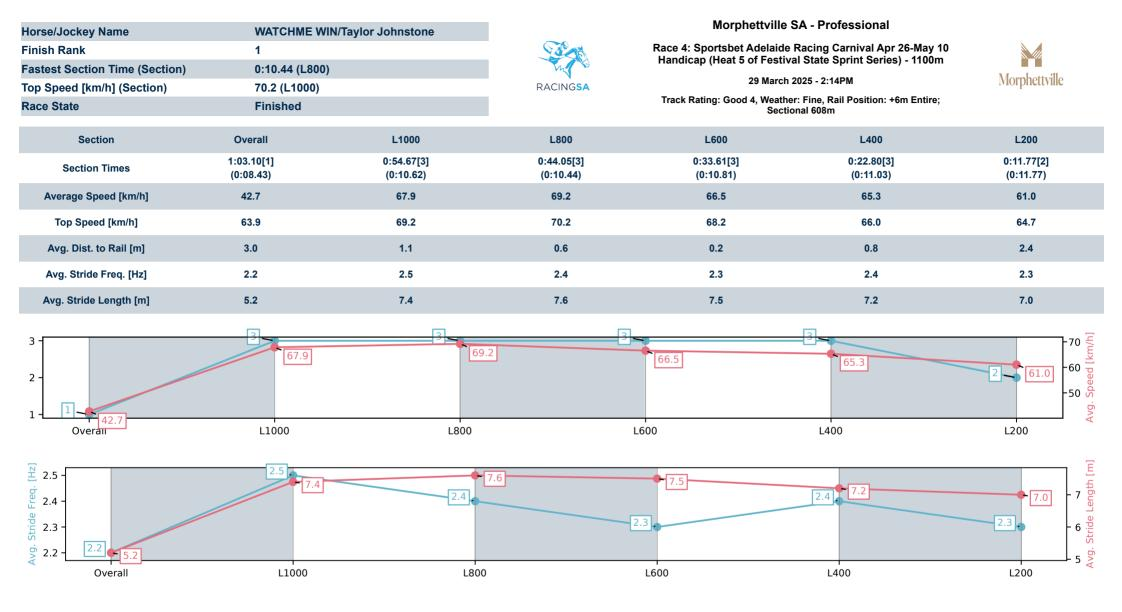
DNF Did not finish

Saddle cloth number

DNT Did not track

DNI Did not track



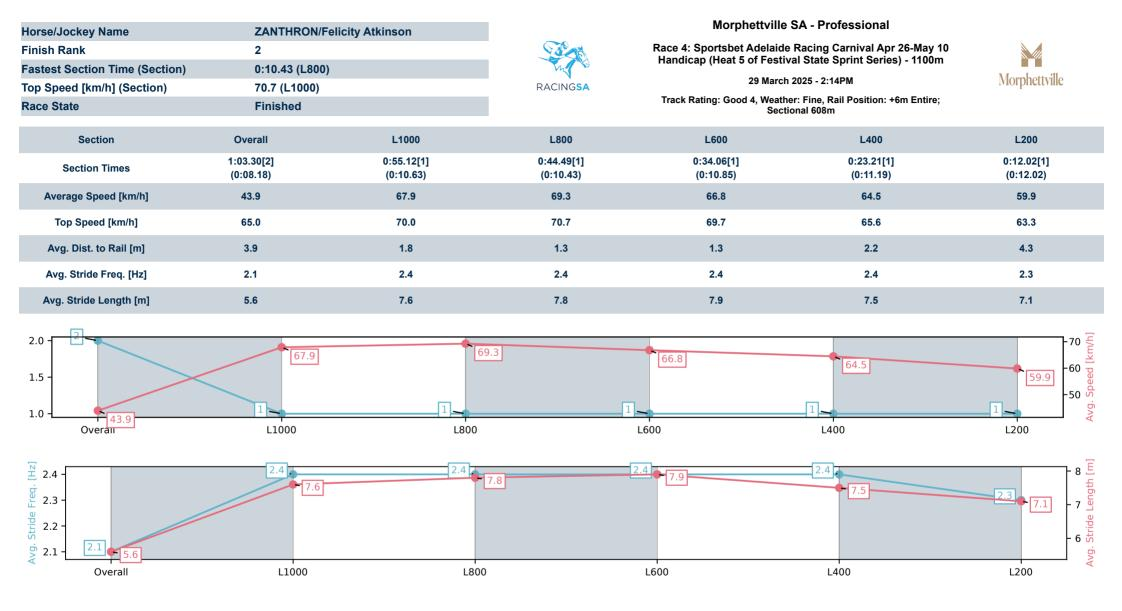


Report Created: Sat 29 March 2025 14:57:59 GMT+11 (Note: Timing is based on positional data)

[] Ranking at each section and finish

-:---- No data available at this section





Report Created: Sat 29 March 2025 14:58:00 GMT+11 (Note: Timing is based on positional data)

[] Ranking at each section and finish

-:--- No data available at this section

NA No data available



Page 4/13

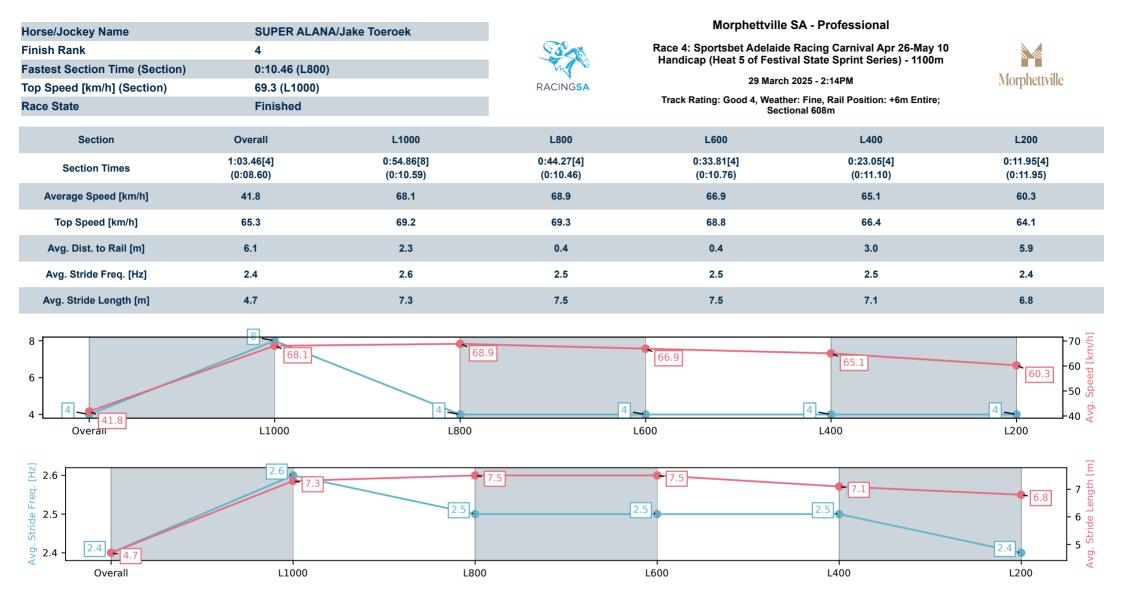
| Horse/Jockey Name | HAJRA/Kayla Crow | vther | | Morphettville | SA - Professional | |
|---|-------------------------|-------------------------|-------------------------|---|--------------------------------------|-------------------------------------|
| Finish Rank | 3 | | Ser al | Race 4: Sportsbet Adelaide Racing Carnival Apr 26-May 10 Handicap (Heat 5 of Festival State Sprint Series) - 1100m | | |
| Fastest Section Time (Section) | 0:10.64 (L800) | | May 0 | | 2025 - 2:14PM | Morphettville |
| Top Speed [km/h] (Section) | 70.0 (L1000) | | RACING <mark>SA</mark> | | er: Fine, Rail Position: +6m Entire; | |
| Race State | Finished | | | Section | onal 608m | |
| Section | Overall | L1000 | L800 | L600 | L400 | L200 |
| Section Times | 1:03.40[3] (0:08.43) | 0:54.97[4] (0:10.94) | 0:44.03[6] (0:10.64) | 0:33.39[7] (0:10.90) | 0:22.49[7] (0:10.89) | 0:11.60[5] (0:11.60) |
| Average Speed [km/h] | 42.8 | 65.9 | 68.7 | 67.1 | 66.6 | 62.1 |
| Top Speed [km/h] | 62.3 | 67.5 | 70.0 | 69.1 | 66.8 | 65.5 |
| Avg. Dist. to Rail [m] | 11.3 | 6.0 | 3.8 | 3.4 | 5.9 | 8.1 |
| Avg. Stride Freq. [Hz] | 2.2 | 2.4 | 2.4 | 2.4 | 2.5 | 2.4 |
| Avg. Stride Length [m] | 5.3 | 7.3 | 7.3 | 7.5 | 7.1 | 6.8 |
| | | | 7 | S | 7 | 70 5 |
| 6 - 4 - 3 | 65.9 | 6 68.1 | 7 | 67.1 | 66.6 | -70 [4] -60 [9] -50 So So For |
| Overall | L1000 | L800 | | L600 | L400 | L200 |
| Yei 2.5 2.4 - 2.3 - 2.3 - 2.2 5.3 | 2.4 | 2.4 | 7.3 | 2.4 | 2.5 | Avg. Stride Length [m] |
| Overall | L1000 | L800 | | L600 | L400 | L200 |

Report Created: Sat 29 March 2025 14:58:01 GMT+11 (Note: Timing is based on positional data)

[] Ranking at each section and finish

-:--- No data available at this section



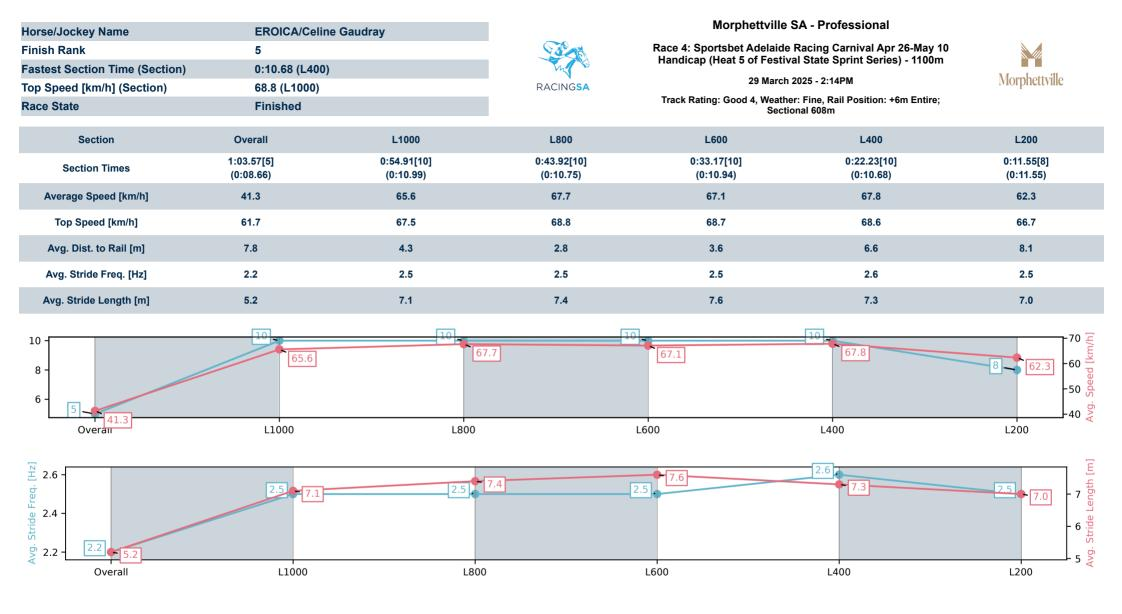


Report Created: Sat 29 March 2025 14:58:02 GMT+11 (Note: Timing is based on positional data)

[] Ranking at each section and finish

-:---- No data available at this section



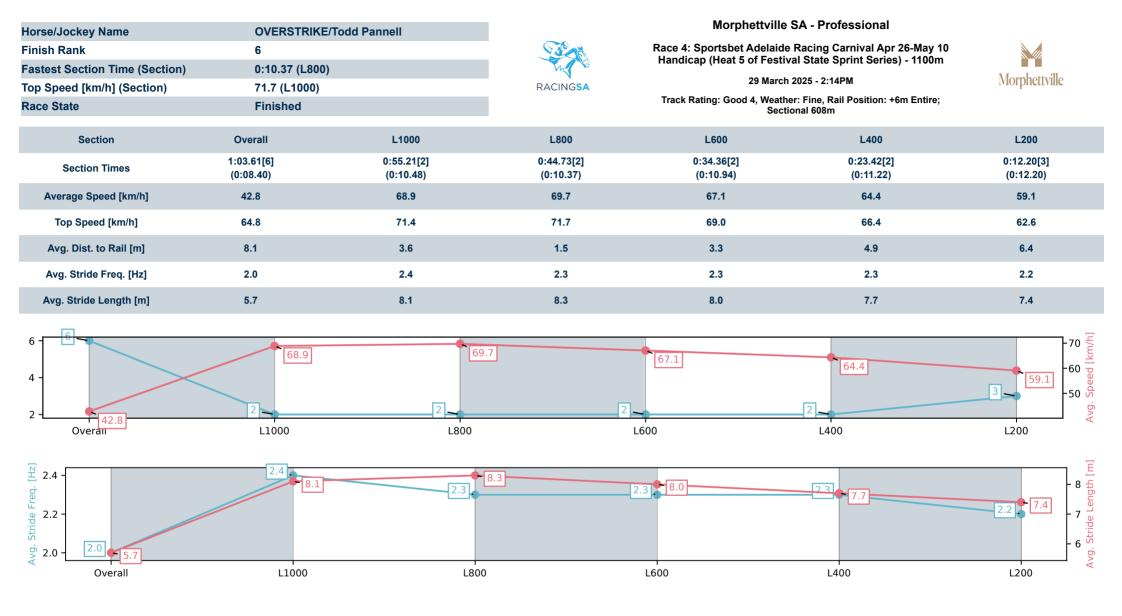


Report Created: Sat 29 March 2025 14:58:03 GMT+11 (Note: Timing is based on positional data)

[] Ranking at each section and finish

-:--- No data available at this section





Report Created: Sat 29 March 2025 14:58:04 GMT+11 (Note: Timing is based on positional data)

[] Ranking at each section and finish

-:---- No data available at this section



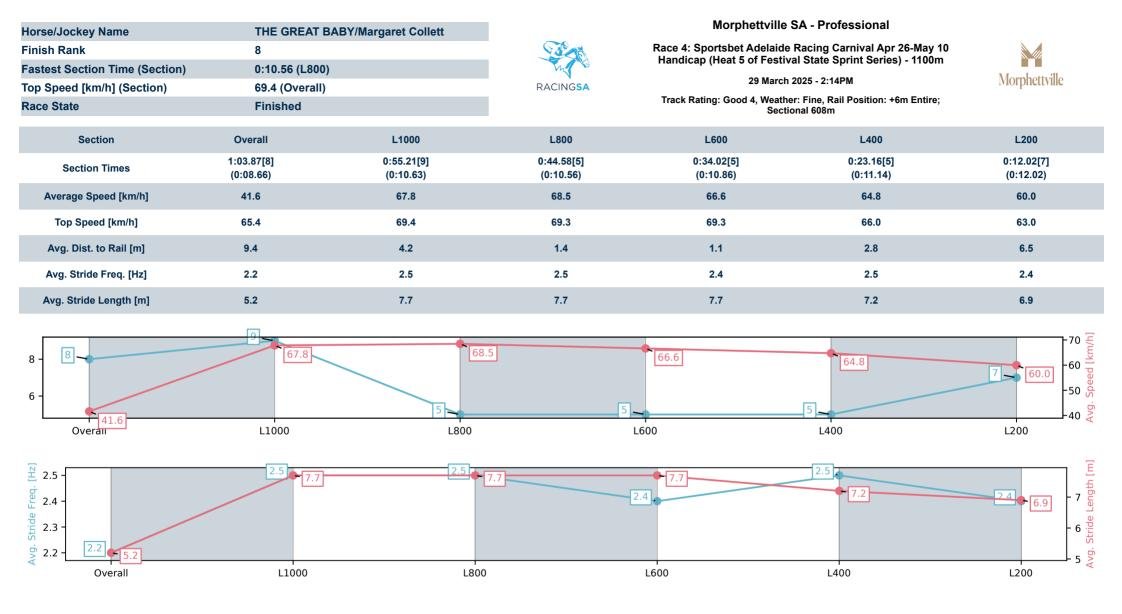
| Horse/Jockey Name | ASIF/Manoel Nunes | | | Morphettville | e SA - Professional | |
|--|-------------------------|-------------------------|-------------------------|---|--|--|
| Finish Rank | 7 | | | Race 4: Sportsbet Adelaid Handicap (Heat 5 of Fest | e Racing Carnival Apr 26-May 10 ival State Sprint Series) - 1100m | |
| Fastest Section Time (Section) | 0:10.46 (L800) | | The So | | h 2025 - 2:14PM | Morphettville |
| Top Speed [km/h] (Section) | 70.2 (L1000) | | RACING <mark>SA</mark> | | | worphettylic |
| Race State | Finished | | | Sec | her: Fine, Rail Position: +6m Entire; tional 608m | |
| Section | Overall | L1000 | L800 | L600 | L400 | L200 |
| Section Times | 1:03.67[7] (0:08.55) | 0:55.12[6] (0:10.86) | 0:44.26[7] (0:10.46) | 0:33.80[6] (0:10.88) | 0:22.92[6] (0:11.08) | 0:11.84[6] (0:11.84) |
| Average Speed [km/h] | 42.1 | 66.3 | 69.0 | 66.4 | 65.2 | 60.8 |
| Top Speed [km/h] | 62.5 | 68.4 | 70.2 | 68.4 | 66.0 | 64.3 |
| Avg. Dist. to Rail [m] | 5.3 | 2.1 | 0.6 | 0.8 | 3.1 | 4.1 |
| Avg. Stride Freq. [Hz] | 2.2 | 2.4 | 2.5 | 2.4 | 2.4 | 2.3 |
| Avg. Stride Length [m] | 5.2 | 7.5 | 7.8 | 7.7 | 7.5 | 7.4 |
| 7.0 - 7 6.5 - 6.0 - 42.1 Overall | 66.3 6 L1000 | 7 6 L800 | 9.0 | 66.4 L600 | 65.2 6 L400 | 60.8 60.8 60.8 50 50 50 50 50 50 50 50 50 50 50 50 50 5 |
| 2.5 - 2.4 - 2.3 - 2.2 - 2.2 - 2.2 - 2.2 - 0verall | 2.4, 7.5 L1000 | 2.5 L800 | - | 2.4 L600 | 2.4 L400 | 8 [E] 7.4 7 7 4 6 6 100 5 7 4 L200 |

Report Created: Sat 29 March 2025 14:58:04 GMT+11 (Note: Timing is based on positional data)

[] Ranking at each section and finish

-:--- No data available at this section





Report Created: Sat 29 March 2025 14:58:05 GMT+11 (Note: Timing is based on positional data)

[] Ranking at each section and finish

-:--- No data available at this section

NA No data available



Page 10/13

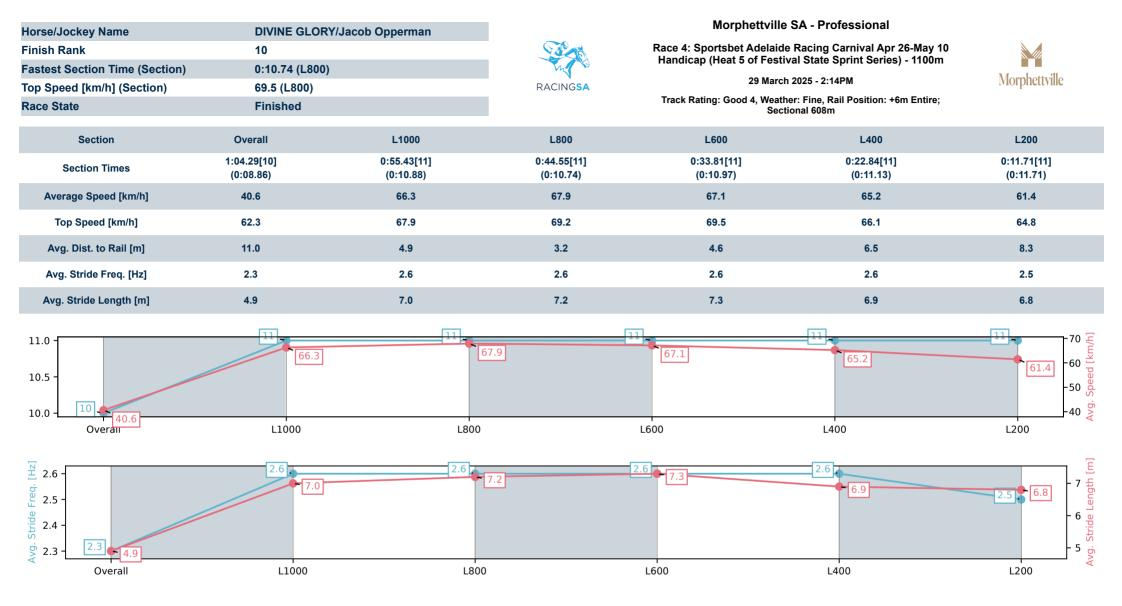
| Horse/Jockey Name MISLUDI/Lachlan Neindorf | | | | | | |
|---|-------------------------|-------------------------|-------------------------|--------------------------------------|---|----------------------------------|
| Finish Rank | 9 | | Sec. | Race 4: Sportsbet Adelaide | | |
| Fastest Section Time (Section) | 0:10.74 (L800) | | The S | | val State Sprint Series) - 1100m | Mounhottrillo |
| Top Speed [km/h] (Section) | 68.9 (L1000) | | RACINGSA | | 2025 - 2:14PM | Morphettville |
| Race State | Finished | | | Track Rating: Good 4, Weath Secti | er: Fine, Rail Position: +6m Entire; onal 608m | |
| Section | Overall | L1000 | L800 | L600 | L400 | L200 |
| Section Times | 1:04.20[9] (0:08.53) | 0:55.67[5] (0:10.98) | 0:44.69[8] (0:10.74) | 0:33.95[8] (0:10.84) | 0:23.11[8] (0:11.18) | 0:11.93[9] (0:11.93) |
| Average Speed [km/h] | 42.3 | 65.6 | 67.3 | 67.0 | 65.0 | 60.4 |
| Top Speed [km/h] | 61.4 | 67.3 | 68.9 | 68.5 | 66.8 | 63.8 |
| Avg. Dist. to Rail [m] | 7.3 | 2.8 | 0.8 | 1.9 | 8.5 | 11.4 |
| Avg. Stride Freq. [Hz] | 2.3 | 2.6 | 2.6 | 2.5 | 2.6 | 2.5 |
| Avg. Stride Length [m] | 5.0 | 7.2 | 7.1 | 7.3 | 6.8 | 6.8 |
| 8 6 - Overall | 65.6 5 L1000 | 8 67. L800 | 38 | 67.0 L600 | 8 65.0 L400 | 60.4 60.4 -50 Song 40 K |
| 2.5 - 2.3 - 2.3 - 2.3 - 5.0 - 2.3 - | 2.6 7.2 | 2.6 | 7.1 | 2.5 | 2.6 | Table Length [m] |
| Overall | L1000 | L800 | | L600 | L400 | L200 |

Report Created: Sat 29 March 2025 14:58:06 GMT+11 (Note: Timing is based on positional data)

[] Ranking at each section and finish

-:--- No data available at this section





Report Created: Sat 29 March 2025 14:58:07 GMT+11 (Note: Timing is based on positional data)

[] Ranking at each section and finish

-:---- No data available at this section



| Horse/Jockey Name | BUBBLE OVER/Wi | II Price | | Morphettville | | | |
|---|--------------------------|-------------------------|-------------------------|---|--|---|--|
| Finish Rank | 11 | | | Race 4: Sportsbet Adelaide Racing Carnival Apr 26-May 10 Handicap (Heat 5 of Festival State Sprint Series) - 1100m | | | |
| Fastest Section Time (Section) | 0:10.75 (L800) | | The second | | | Mounhottaille | |
| Top Speed [km/h] (Section) | 67.9 (L1000) | | RACINGSA | | 2025 - 2:14PM | Morphettville | |
| Race State | Finished | | | | er: Fine, Rail Position: +6m Entire; ional 608m | | |
| Section | Overall | L1000 | L800 | L600 | L400 | L200 | |
| Section Times | 1:04.30[11] (0:08.59) | 0:55.71[7] (0:10.97) | 0:44.74[9] (0:10.75) | 0:33.99[9] (0:10.92) | 0:23.07[9] (0:11.25) | 0:11.82[10] (0:11.82) | |
| Average Speed [km/h] | 41.6 | 65.6 | 67.1 | 66.3 | 64.1 | 61.0 | |
| Top Speed [km/h] | 60.2 | 67.8 | 67.9 | 67.4 | 65.0 | 63.0 | |
| Avg. Dist. to Rail [m] | 5.0 | 2.4 | 1.0 | 0.8 | 2.9 | 3.9 | |
| Avg. Stride Freq. [Hz] | 2.2 | 2.5 | 2.5 | 2.5 | 2.4 | 2.3 | |
| Avg. Stride Length [m] | 5.1 | 7.0 | 7.2 | 7.2 | 7.3 | 7.3 | |
| 10 - 11 8 - 41.6 Overall | 65.6 7 L1000 | 9 | .1 | 66.3 L600 | 9 64.1 9 L400 | 61.0 61.0 -50 G -50 G -5 | |
| 2.5 - 2.4 - 2.3 - 2.2 - 2.2 - 5.1 Overall | 2.5 7.0 L1000 | 2.5 L800 | 7.2 | 2.5 7.2 L600 | 2.4 L400 | 2.3 • 7 • 7 • 7 • 7 • 7 • 7 • 7 • 7 • 7 • | |

Report Created: Sat 29 March 2025 14:58:08 GMT+11 (Note: Timing is based on positional data)

[] Ranking at each section and finish

-:--- No data available at this section

