

Morphettville Parks SA Race 4: Sportsbet Fast Form Handicap - 1250m

22 March 2025 - 2:13PM

## Track Rating: Good 4, Weather: Fine, Rail Position: True



Section Field Time	es						Overall 1:13.47 (0:16.52)	L1000 0:56.95 (0:11.02)	L800 0:45.93 (0:11.10)	L600 0:34.83 (0:11.28)	L400 0:23.54 (0:11.42)	L200 0:12.12 (0:12.12)		
Position	#	Horse/Jockey	Barrier	Top Speed [km/h]	Fastest Section	First 400m							Margin	Distance Travelled From Winner [m]
1	3	AD ASTRA	4	66.2	0:11.02	0:24.75	1:13.47	0:56.95 [1]	0:45.93 [1]	0:34.83 [1]	0:23.54 [1]	0:12.11 [2]	1:13.47	
		Todd Pannell		1400-1200	1000-800		(0:16.52)	(0:11.02)	(0:11.10)	(0:11.28)	(0:11.43)	(0:12.11)		
2	7	TRIPOD TERROR	2	67.9	0:11.12	0:24.97	1:13.49	0:56.89 [2]	0:45.74 [3]	0:34.52 [3]	0:23.40 [2]	0:12.14 [1]	0.12L	+1
		Kayla Crowther		1000-800	600-400		(0:16.60)	(0:11.15)	(0:11.22)	(0:11.12)	(0:11.26)	(0:12.14)		
3	4	SNOOPY NOW	3	66.7	0:11.02	0:25.32	1:13.61	0:56.71 [5]	0:45.50 [5]	0:34.33 [6]	0:23.31 [5]	0:12.03 [4]	0.83L	+2
		Justin Potter		1000-800	600-400		(0:16.90)	(0:11.21)	(0:11.17)	(0:11.02)	(0:11.28)	(0:12.03)		
4	2	BOUNCING BEYOND	5	66.6	0:11.08	0:25.38	1:13.67	0:56.70 [6]	0:45.50 [6]	0:34.42 [5]	0:23.29 [6]	0:11.95 [6]	1.25L	+6
		Taylor Johnstone		1000-800	800-600		(0:16.97)	(0:11.20)	(0:11.08)	(0:11.13)	(0:11.34)	(0:11.95)		
5	1	DANCING STORM	8	67.1	0:11.02	0:25.01	1:13.73	0:57.04 [3]	0:46.02 [2]	0:34.86 [2]	0:23.63 [3]	0:12.26 [3]	1.58L	+5
		Matthew Chadwick		1400-1200	1000-800		(0:16.69)	(0:11.02)	(0:11.16)	(0:11.23)	(0:11.37)	(0:12.26)		
6	6	PRANCETHRULIFE	6	67.1	0:11.15	0:25.15	1:13.97	0:57.21 [4]	0:46.00 [4]	0:34.84 [4]	0:23.69 [4]	0:12.26 [5]	3.1L	+3
		Jacob Opperman		1400-1200	600-400		(0:16.76)	(0:11.21)	(0:11.16)	(0:11.15)	(0:11.43)	(0:12.26)		
7	5	STIRRUP CUP	7	66.7	0:10.98	0:25.63	1:14.17	0:57.08 [7]	0:45.75 [8]	0:34.77 [7]	0:23.53 [8]	0:12.14 [7]	4.32L	+8
		Teagan Voorham		1200-1000	800-600		(0:17.09)	(0:11.33)	(0:10.98)	(0:11.24)	(0:11.39)	(0:12.14)		
8	8	ARTICULATING	1	66.7	0:11.05	0:25.66	1:14.42	0:57.19 [8]	0:46.02 [7]	0:34.97 [8]	0:23.78 [7]	0:12.38 [8]	5.89L	+4
		Ben Price		1200-1000	800-600		(0:17.23)	(0:11.17)	(0:11.05)	(0:11.19)	(0:11.40)	(0:12.38)		

Scratched: Royal Scripture (#9), Round Two (#10)

Report Created: Sat 22 March 2025 15:01:51 GMT+11 (Note: Timing is based on positional data)

[] Position in running at each section and finish

-:--.- No data available at this section

NA No data available

Background shading for fastest section

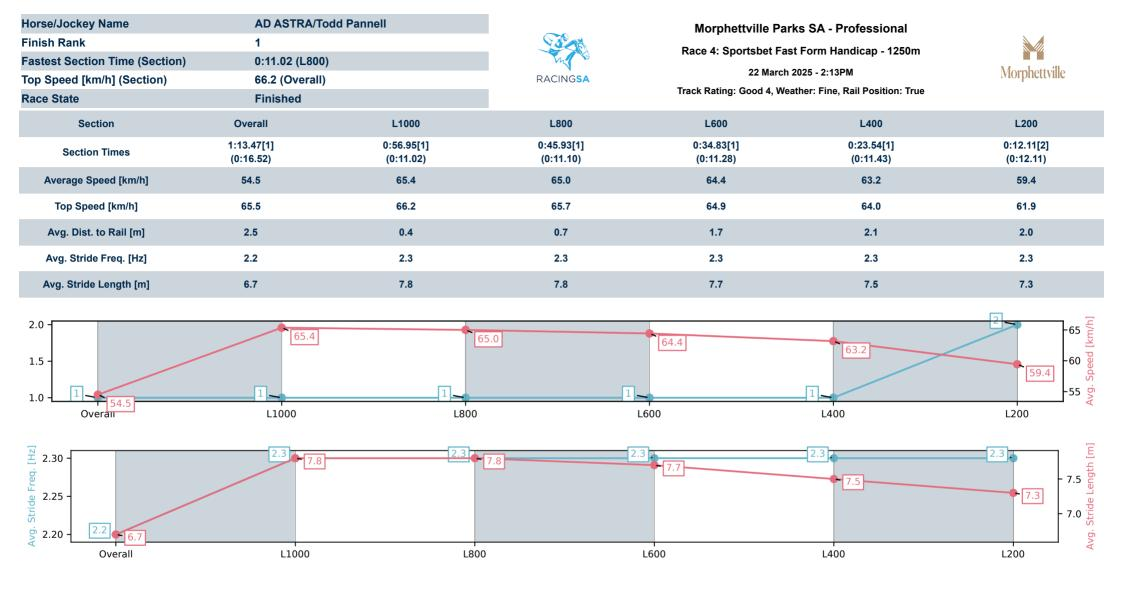
# Saddle cloth number DNF Did not finish

DNT Did not track

data processed by



**RIPLESDATA** 



- [] Ranking at each section and finish
- -:--- No data available at this section
- NA No data available



Horse/Jockey Name Finish Rank Fastest Section Time (Section) Top Speed [km/h] (Section) Race State	TRIPOD TERROR/Kayla Crowther   2   0:11.12 (L400)   67.9 (L800)   Finished		RACINGSA	Morphettville Parks SA - Professional Race 4: Sportsbet Fast Form Handicap - 1250m 22 March 2025 - 2:13PM Track Rating: Good 4, Weather: Fine, Rail Position: True		Morphettville	
Section	Overall	L1000	L800	L600	L400	L200	
Section Times	1:13.49[2] (0:16.60)	0:56.89[2] (0:11.15)	0:45.74[3] (0:11.22)	0:34.52[3] (0:11.12)	0:23.40[2] (0:11.26)	0:12.14[1] (0:12.14)	
Average Speed [km/h]	54.2	65.1	64.4	65.3	64.1	59.3	
Top Speed [km/h]	65.3	66.0	65.7	67.9	66.1	62.3	
Avg. Dist. to Rail [m]	2.3	1.9	1.4	1.6	1.1	1.8	
Avg. Stride Freq. [Hz]	2.4	2.6	2.5	2.6	2.6	2.5	
Avg. Stride Length [m]	6.2	7.0	6.9	7.0	7.0	6.8	
3 2 2 2 2 2 2 2 2 2 2 2 2 2 2 2 2 2 2 2	65.1 2 L1000	64.4 L800	3	65.3 L600	2 64.1 L400	-65 H -60 P -55 F L200	
2.6 - 2.5 - 2.4 - 2.4 - 6.2 Overall	2.6 7.0 L1000	2.5 L800	2	2.6 7.0 L600	2.6 7.0 L400	6.8 6.8 6.75 6.75 6.75 6.50 6.25 6.25 6.25	

Report Created: Sat 22 March 2025 15:01:53 GMT+11 (Note: Timing is based on positional data)

[] Ranking at each section and finish

-:--- No data available at this section



Horse/Jockey Name Finish Rank Fastest Section Time (Section) Top Speed [km/h] (Section) Race State	SNOOPY NOW/Justin Potter 3 0:11.02 (L400) 66.7 (L800)		RACINGSA	Morphettville Parks SA - Professional Race 4: Sportsbet Fast Form Handicap - 1250m 22 March 2025 - 2:13PM Track Rating: Good 4, Weather: Fine, Rail Position: True		Morphettville	
Section	Finished Overall	L1000	L800	L600	L400	L200	
Section Times	1:13.61[3] (0:16.90)	0:56.71[5] (0:11.21)	0:45.50[5] (0:11.17)	0:34.33[6] (0:11.02)	0:23.31[5] (0:11.28)	0:12.03[4] (0:12.03)	
Average Speed [km/h]	53.3	64.6	64.7	65.9	64.1	59.9	
Top Speed [km/h]	64.5	65.1	66.2	66.7	66.1	62.0	
Avg. Dist. to Rail [m]	3.3	1.4	1.1	1.4	3.4	3.9	
Avg. Stride Freq. [Hz]	2.3	2.3	2.3	2.4	2.4	2.4	
Avg. Stride Length [m]	6.2	7.3	7.3	7.2	7.1	7.0	
6 5 4 3 0veraii	64.6 L1000	5 64. L800	7	65.9 L600	5 64.1 L400	-65 George (Market 1999) -65 George (Market 1999) -55 George (Market 19	
2.40 - 2.35 - 2.30 - 2.3 - 2.30 - 2.3 - 0.2 - 0.	2.3 L1000	2.3 L800	7.3	2.4 7.2 L600	2.4 7.1 L400	2.4 7.0 - 6.5 L200	

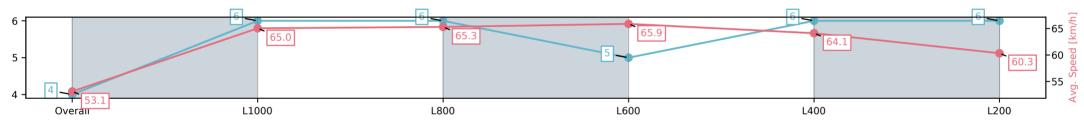
Report Created: Sat 22 March 2025 15:01:54 GMT+11 (Note: Timing is based on positional data)

[] Ranking at each section and finish

-:--- No data available at this section



Horse/Jockey Name	BOUNCING E	BEYOND/Taylor Johnstone		Morphettville Par			
Finish Rank	4			Race 4: Sportsbet Fas			
Fastest Section Time (Section)	0:11.08 (L600)		m	-	Manuala atta illa		
Top Speed [km/h] (Section)	66.6 (L800)		RACINGSA	22 March 2025 - 2:13PM Track Rating: Good 4, Weather: Fine, Rail Position: True		Morphettville	
Race State	Finished			Track Rating: Good 4, wea			
Section	Overall	L1000	L800	L600	L400	L200	
Section Times	1:13.67[4] (0:16.97)	0:56.70[6] (0:11.20)	0:45.50[6] (0:11.08)	0:34.42[5] (0:11.13)	0:23.29[6] (0:11.34)	0:11.95[6] (0:11.95)	
Average Speed [km/h]	53.1	65.0	65.3	65.9	64.1	60.3	
Top Speed [km/h]	65.4	66.1	66.0	66.6	65.2	64.1	
Avg. Dist. to Rail [m]	3.9	2.2	2.5	3.4	4.5	5.5	
Avg. Stride Freq. [Hz]	2.3	2.4	2.4	2.4	2.5	2.4	
Avg. Stride Length [m]	6.4	7.6	7.4	7.4	7.3	7.0	





Report Created: Sat 22 March 2025 15:01:55 GMT+11 (Note: Timing is based on positional data)

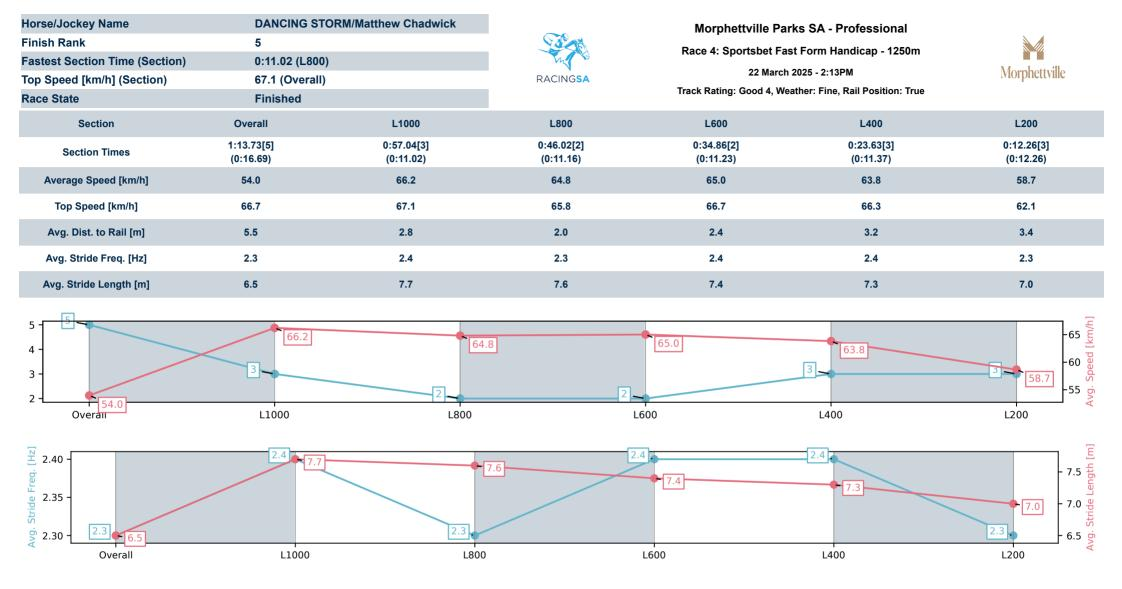
[] Ranking at each section and finish

-:--- No data available at this section

NA No data available



Page 5/9

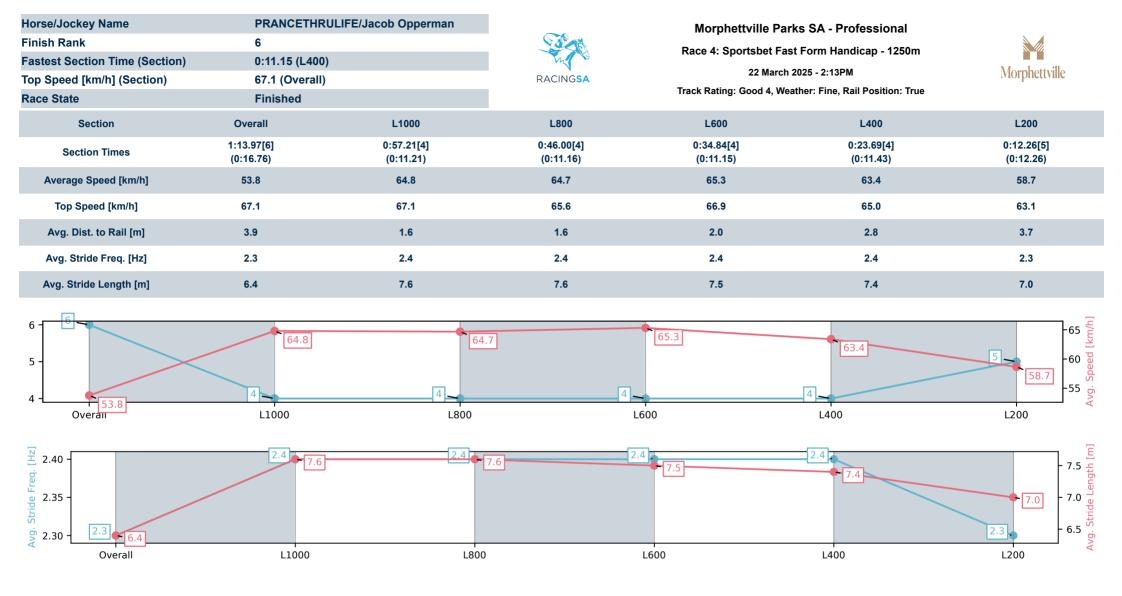


Report Created: Sat 22 March 2025 15:01:56 GMT+11 (Note: Timing is based on positional data)

[] Ranking at each section and finish

-:---- No data available at this section



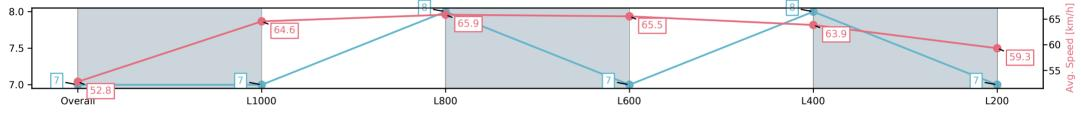


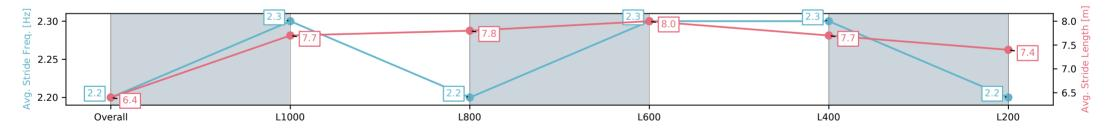
[] Ranking at each section and finish

-:--- No data available at this section



Horse/Jockey Name Finish Rank Fastest Section Time (Section) Top Speed [km/h] (Section) Race State	STIRRUP CUP/Teagan Voorham 7 0:10.98 (L600) 66.7 (L1000) Finished		RACINGSA	Morphettville Par Race 4: Sportsbet Fas 22 March Track Rating: Good 4, Wea	Morphettville	
Section	Overall	L1000	L800	L600	L400	L200
Section Times	1:14.17[7] (0:17.09)	0:57.08[7] (0:11.33)	0:45.75[8] (0:10.98)	0:34.77[7] (0:11.24)	0:23.53[8] (0:11.39)	0:12.14[7] (0:12.14)
Average Speed [km/h]	52.8	64.6	65.9	65.5	63.9	59.3
Top Speed [km/h]	64.8	65.5	66.7	65.9	65.8	62.5
Avg. Dist. to Rail [m]	5.6	3.0	2.9	3.9	5.8	7.8
Avg. Stride Freq. [Hz]	2.2	2.3	2.2	2.3	2.3	2.2
Avg. Stride Length [m]	6.4	7.7	7.8	8.0	7.7	7.4
8.0 -		8				cr 2





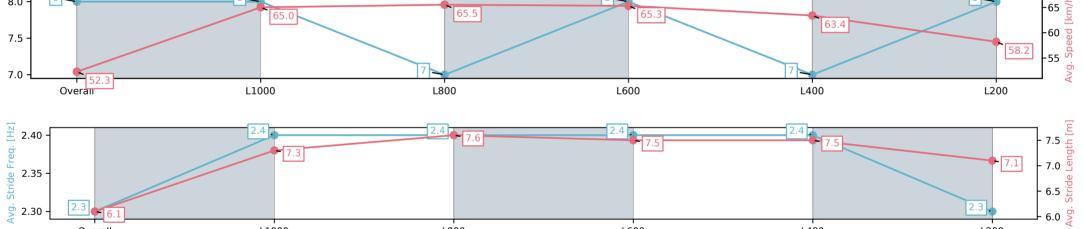
Report Created: Sat 22 March 2025 15:01:57 GMT+11 (Note: Timing is based on positional data)

[] Ranking at each section and finish

-:--- No data available at this section



Horse/Jockey Name Finish Rank Fastest Section Time (Section) Top Speed [km/h] (Section) Race State	ARTICULATING/Ben Price 8 0:11.05 (L600) 66.7 (L1000) Finished		RACINGSA	Morphettville Par Race 4: Sportsbet Fas 22 March Track Rating: Good 4, Wea	Morphettville	
Section	Overall	L1000	L800	L600	L400	L200
Section Times	1:14.42[8] (0:17.23)	0:57.19[8] (0:11.17)	0:46.02[7] (0:11.05)	0:34.97[8] (0:11.19)	0:23.78[7] (0:11.40)	0:12.38[8] (0:12.38)
Average Speed [km/h]	52.3	65.0	65.5	65.3	63.4	58.2
Top Speed [km/h]	66.2	66.1	66.7	66.3	65.1	62.1
Avg. Dist. to Rail [m]	2.2	1.8	2.3	2.6	2.7	3.9
Avg. Stride Freq. [Hz]	2.3	2.4	2.4	2.4	2.4	2.3
Avg. Stride Length [m]	6.1	7.3	7.6	7.5	7.5	7.1
8.0 -	8	6	5.5	65.3	63.4	-65 [4 -60 p



. L800

L600

Report Created: Sat 22 March 2025 15:01:58 GMT+11 (Note: Timing is based on positional data)

1.3

L1000

[] Ranking at each section and finish

Overall

No data available at this section -:--.--

NA No data available



L400

2.3

L200



Stride 6.5 6.0 ¥