

Morphettville Parks SA Race 9: SkyCity Handicap - 1550m

15 March 2025 - 6:19PM



Track Rating: Good 4, Weather: Fine, Rail Position: +9m 1000m-W/Post; +6m Remainder



Section Field Time	es						Overall 1:34.40 (0:12.57)	L1400 1:21.82 (0:11.32)	L1200 1:10.50 (0:11.64)	L1000 0:58.86 (0:11.89)	L800 0:46.98 (0:11.64)	L600 0:35.34 (0:11.60)	
Position	#	Horse/Jockey	Barrier	Top Speed [km/h]	Fastest Section	First 400m							Distance Travelled From Winner [m]
1	12	PACIFIC JEWEL	1	64.4	0:11.34	0:26.94	1:34.40	1:21.70 [4]	1:10.36 [5]	0:58.63 [3]	0:46.84 [3]	0:34.99 [3]	
		Taylor Johnstone		1400-1200	1400-1200		(0:12.70)	(0:11.34)	(0:11.73)	(0:11.79)	(0:11.85)	(0:11.57)	
2	11	BEAUTIFUL JEWEL	4	64.7	0:11.28	0:26.81	1:34.48	1:21.80 [2]	1:10.51 [2]	0:58.84 [2]	0:46.99 [2]	0:35.37 [2]	+0
		Ben Price		600-400	1400-1200		(0:12.68)	(0:11.28)	(0:11.67)	(0:11.85)	(0:11.62)	(0:11.54)	
3	1	THE GOLDEN FIST	7	65.5	0:11.27	0:27.23	1:34.48	1:21.51 [10]	1:09.99 [10]	0:58.25 [7]	0:46.34 [9]	0:34.45 [9]	-4
		Connor Murtagh		400-200	400-200		(0:12.97)	(0:11.52)	(0:11.74)	(0:11.91)	(0:11.89)	(0:11.52)	
4	4	LASTAR	10	65.4	0:11.21	0:26.68	1:34.77	1:22.09 [3]	1:10.88 [1]	0:59.24 [1]	0:47.35 [1]	0:35.72 [1]	-2
		Callan Murray		1400-1200	1400-1200		(0:12.68)	(0:11.21)	(0:11.64)	(0:11.89)	(0:11.63)	(0:11.64)	
5	6	GALPIN	2	64.7	0:11.36	0:27.16	1:34.78	1:21.85 [8]	1:10.49 [6]	0:58.66 [6]	0:46.78 [6]	0:34.96 [6]	+2
		Jacob Opperman		1400-1200	1400-1200		(0:12.93)	(0:11.36)	(0:11.83)	(0:11.88)	(0:11.82)	(0:11.75)	
6	2	WILLIAMSTOWN	9	64.3	0:11.51	0:27.36	1:35.04	1:22.08 [9]	1:10.57 [9]	0:58.78 [8]	0:46.96 [7]	0:35.09 [8]	+0
		Rochelle Milnes		1400-1200	1400-1200		(0:12.96)	(0:11.51)	(0:11.79)	(0:11.82)	(0:11.87)	(0:11.63)	
7	5	THE TANK	11	62.9	0:11.65	0:27.28	1:35.43	1:22.70 [5]	1:11.05 [7]	0:59.16 [9]	0:47.34 [8]	0:35.57 [7]	+8
		Jessica Tzaferis		1200-1000	1400-1200		(0:12.73)	(0:11.65)	(0:11.89)	(0:11.82)	(0:11.77)	(0:11.89)	
8	3	HIGH SOCIETY GIRL	6	64.3	0:11.41	0:26.90	1:36.04	1:23.47 [1]	1:12.06 [3]	1:00.09 [5]	0:48.28 [5]	0:36.37 [5]	+9
		Emily Finnegan		1400-1200	1400-1200		(0:12.56)	(0:11.41)	(0:11.97)	(0:11.81)	(0:11.91)	(0:11.96)	
9	7	НОТСН РОТСН	8	64.2	0:11.53	0:27.39	1:36.04	1:23.12 [7]	1:11.59 [8]	0:59.61 [10]	0:47.72 [10]	0:35.77 [10]	+4
		Kayla Crowther		1400-1200	1400-1200		(0:12.92)	(0:11.53)	(0:11.98)	(0:11.89)	(0:11.95)	(0:11.81)	
10	13	FLYING YANK	3	65.4	0:11.28	0:26.89	1:36.54	1:23.80 [6]	1:12.52 [4]	1:00.70 [4]	0:48.81 [4]	0:36.94 [4]	+3
		Felicity Atkinson		1400-1200	1400-1200		(0:12.74)	(0:11.28)	(0:11.82)	(0:11.89)	(0:11.87)	(0:11.85)	

Scratched: Mystical Wisdom (#8), Reciprocal (#9), Right Of Veto (#10), Qualis (#14)

Report Created: Sat 15 March 2025 19:05:07 GMT+11 (Note: Timing is based on positional data)

[] Position in running at each section and finish #

- -:--- No data available at this section
- No data available NA
 - Background shading for fastest section

DNF Did not finish DNT Did not track

Saddle cloth number

IPLESDATA data processed by





Morphettville Parks SA Race 9: SkyCity Handicap - 1550m 15 March 2025 - 6:19PM



Track Rating: Good 4, Weather: Fine, Rail Position: +9m 1000m-W/Post; +6m Remainder



	Section	es						L400 0:23.74 (0:11.52)	L200 0:12.22 (0:12.22)				
I	Position	#	Horse/Jockey	Barrier	Top Speed [km/h]	Fastest Section	First 400m			Margin		Trave	istance elled From nner [m]
	1	12	PACIFIC JEWEL	1	64.4	0:11.34	0:26.94	0:23.41 [3]	0:11.94 [3]	1:34.40			
			Taylor Johnstone		1400-1200	1400-1200		(0:11.47)	(0:11.94)				
	2	11	BEAUTIFUL JEWEL	4	64.7	0:11.28	0:26.81	0:23.83 [1]	0:12.31 [1]	0.47L			+0
_			Ben Price		600-400	1400-1200		(0:11.52)	(0:12.31)				
	3	1	THE GOLDEN FIST	7	65.5	0:11.27	0:27.23	0:22.93 [5]	0:11.66 [4]	0.48L			-4
			Connor Murtagh		400-200	400-200		(0:11.27)	(0:11.66)				
	4	4	LASTAR	10	65.4	0:11.21	0:26.68	0:24.08 [2]	0:12.39 [2]	2.33L			-2
			Callan Murray		1400-1200	1400-1200		(0:11.69)	(0:12.39)		-		
	5	6	GALPIN	2	64.7	0:11.36	0:27.16	0:23.21 [6]	0:11.63 [6]	2.38L			+2
			Jacob Opperman		1400-1200	1400-1200		(0:11.57)	(0:11.63)				
	6	2	WILLIAMSTOWN	9	64.3	0:11.51	0:27.36	0:23.46 [7]	0:11.90 [5]	4.04L			+0
			Rochelle Milnes		1400-1200	1400-1200		(0:11.56)	(0:11.90)				
	7	5	THE TANK	11	62.9	0:11.65	0:27.28	0:23.68 [9]	0:11.90 [7]	6.45L			+8
			Jessica Tzaferis		1200-1000	1400-1200		(0:11.78)	(0:11.90)				
	8	3	HIGH SOCIETY GIRL	6	64.3	0:11.41	0:26.90	0:24.41 [8]	0:12.40 [9]	10.28L			+9
			Emily Finnegan		1400-1200	1400-1200		(0:12.01)	(0:12.40)				
	9	7	НОТСН РОТСН	8	64.2	0:11.53	0:27.39	0:23.96 [10]	0:12.21 [10]	10.28L			+4
			Kayla Crowther		1400-1200	1400-1200		(0:11.75)	(0:12.21)				
	10	13	FLYING YANK	3	65.4	0:11.28	0:26.89	0:25.09 [4]	0:13.00 [8]	13.47L			+3
			Felicity Atkinson		1400-1200	1400-1200		(0:12.09)	(0:13.00)				

Scratched: Mystical Wisdom (#8), Reciprocal (#9), Right Of Veto (#10), Qualis (#14)

Report Created: Sat 15 March 2025 19:05:07 GMT+11 (Note: Timing is based on positional data)

#

[] Position in running at each section and finish

-:--- No data available at this section

No data available NA

Background shading for fastest section

DNF Did not finish DNT Did not track

Saddle cloth number

IPLESDATA data processed by

Page 2/12

Horse/Jockey Name	PACIF	IC JEWEL/Taylor John	stone	Morphettville Parks SA - Professional							
Finish Rank	1			Sec.	Race 9						
Fastest Section Time (Section)	0:11.34 (L1400)			my to			Morphettville				
Top Speed [km/h] (Section)	64.4 (L1400)			RACINGSA	Track Rating: Good 4	Morphettville					
Race State	Finished										
Section	Overall	L1400	L1200	L1000	L800	L600	L400	L200			
Section Times	1:34.40[1] (0:12.70)	1:21.70[4] (0:11.34)	1:10.36[5] (0:11.73)	0:58.63[3] (0:11.79)	0:46.84[3] (0:11.85)	0:34.99[3] (0:11.57)	0:23.41[3] (0:11.47)	0:11.94[3] (0:11.94)			
Average Speed [km/h]	42.5	63.6	63.6 61.4		61.0	63.0	63.1	59.8			
Top Speed [km/h]	62.1	64.4	62.6	61.6	62.1	63.8	64.1	61.5			
Avg. Dist. to Rail [m]	2.9	0.9	0.4	0.8	1.7	2.2	4.1	4.6			
Avg. Stride Freq. [Hz]	2.3	2.5	2.4	2.3	2.4	2.4	2.5	2.4			
Avg. Stride Length [m]	5.3	7.1	7.1	7.2	6.9	7.0	7.1	6.7			
4 - 2 - 1 42.5	63.6	5	3-	<u>51.1</u> 3	3	63.0	63.1	40. Speed [km/h]			
Overall 2.5	L1400	L1200	L1000	L800	6.9	7.0	2.5 7.1	L200			
2.4 - bits 2.3 - 2.3 - 5.3		2.4	2.3	2.4	2.	4		Avg. Stride Le			

L800

L600

L1000

L1200

Report Created: Sat 15 March 2025 19:05:09 GMT+11 (Note: Timing is based on positional data)

L1400

[] Ranking at each section and finish

Overall

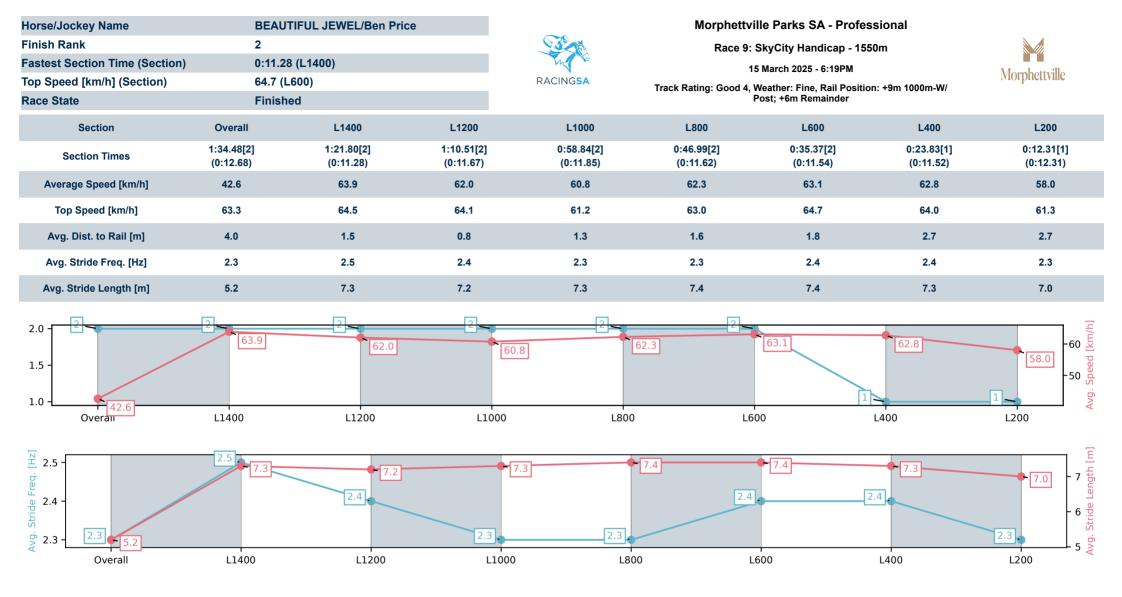
- -:--- No data available at this section
- NA No data available



. L400

Avg.

. L200



Report Created: Sat 15 March 2025 19:05:09 GMT+11 (Note: Timing is based on positional data)

- [] Ranking at each section and finish
- -:--- No data available at this section
- NA No data available



Horse/Jockey Name	THE G	OLDEN FIST/Connor Mur	tagh					
Finish Rank	3			Sec.	Race 9:			
Fastest Section Time (Section)	0:11.27	0:11.27 (L400)			1			
Top Speed [km/h] (Section)	65.5 (L	400)		RACINGSA		5 March 2025 - 6:19PM Weather: Fine, Rail Positio	Morphettville	
Race State	Finishe	ed			, , , , , , , , , , , , , , , , , , ,			
Section	Overall	L1400	L1200	L1000	L800	L600	L400	L200
Section Times	1:34.48[3] (0:12.97)	1:21.51[10] (0:11.52)	1:09.99[10] (0:11.74)	0:58.25[7] (0:11.91)	0:46.34[9] (0:11.89)	0:34.45[9] (0:11.52)	0:22.93[5] (0:11.27)	0:11.66[4] (0:11.66)
Average Speed [km/h]	41.6	62.6	61.5	60.5	60.7	62.8	64.1	60.8
Top Speed [km/h]	61.6	64.2	63.8	61.9	61.7	63.9	65.5	64.7
Avg. Dist. to Rail [m]	7.1	3.2	0.5	0.7	0.7	0.8	2.1	1.6
Avg. Stride Freq. [Hz]	2.2	2.3	2.2	2.2	2.2	2.3	2.4	2.3
Avg. Stride Length [m]	5.3	7.6	7.7	7.6	7.6	7.5	7.4	7.2
10 8 6 4 3 4 4 0 0 veraii	10 62.6 L1400	10 61.5 L1200	7 60 L1000	.5 9 6 L800	50.7 L6	62.8 5 00	64.1 L400	60.8 60.8 -50 odd -50
2.4 - 2.3 - 2.2 - 2.2 - 5.3 Overall	2.3 L1400	2.2 L1200	2.2 L1000	7.6 2.2 L800	7.6 2.3 0 L	7.5	2.4 7.4 L400	7.2 - 6 Stride L200

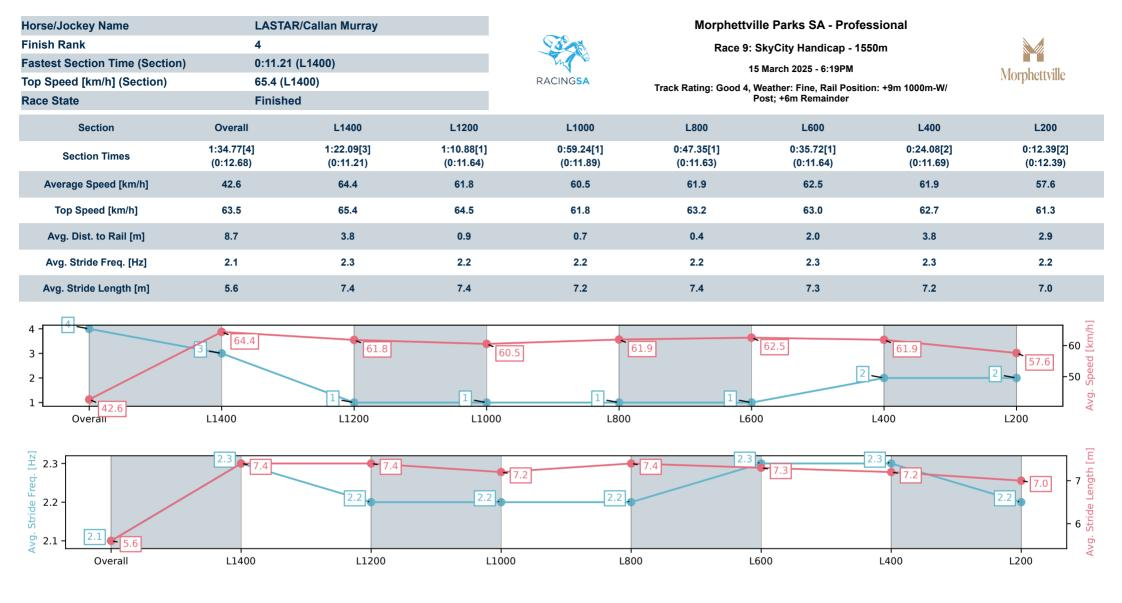
Report Created: Sat 15 March 2025 19:05:10 GMT+11 (Note: Timing is based on positional data)

[] Ranking at each section and finish

-:--- No data available at this section

NA No data available





Report Created: Sat 15 March 2025 19:05:11 GMT+11 (Note: Timing is based on positional data)

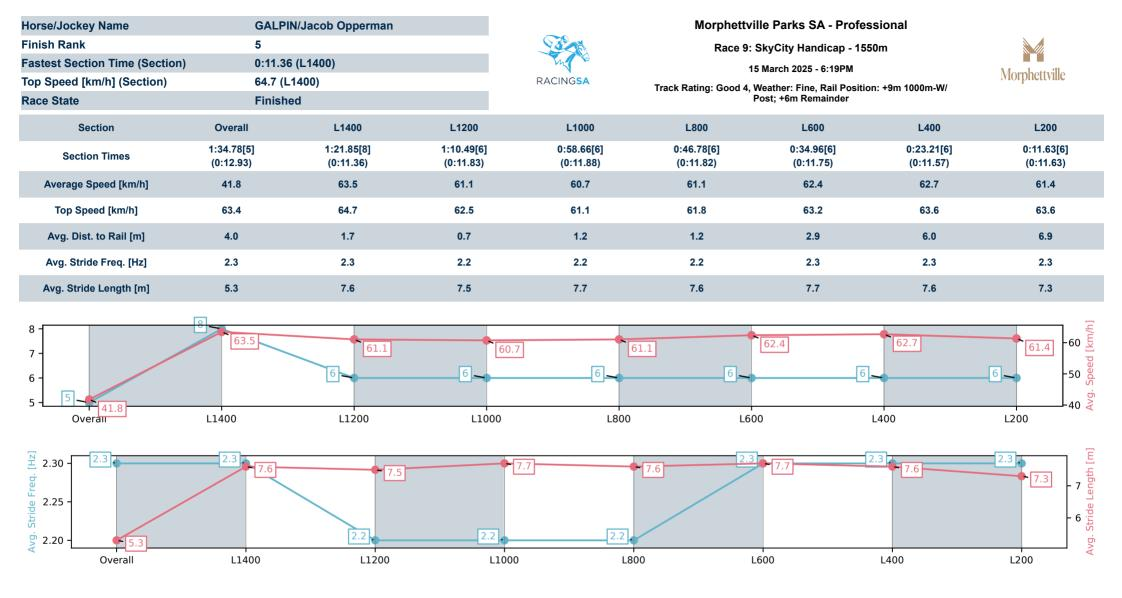
[] Ranking at each section and finish

-:--- No data available at this section

NA No data available



Page 6/12



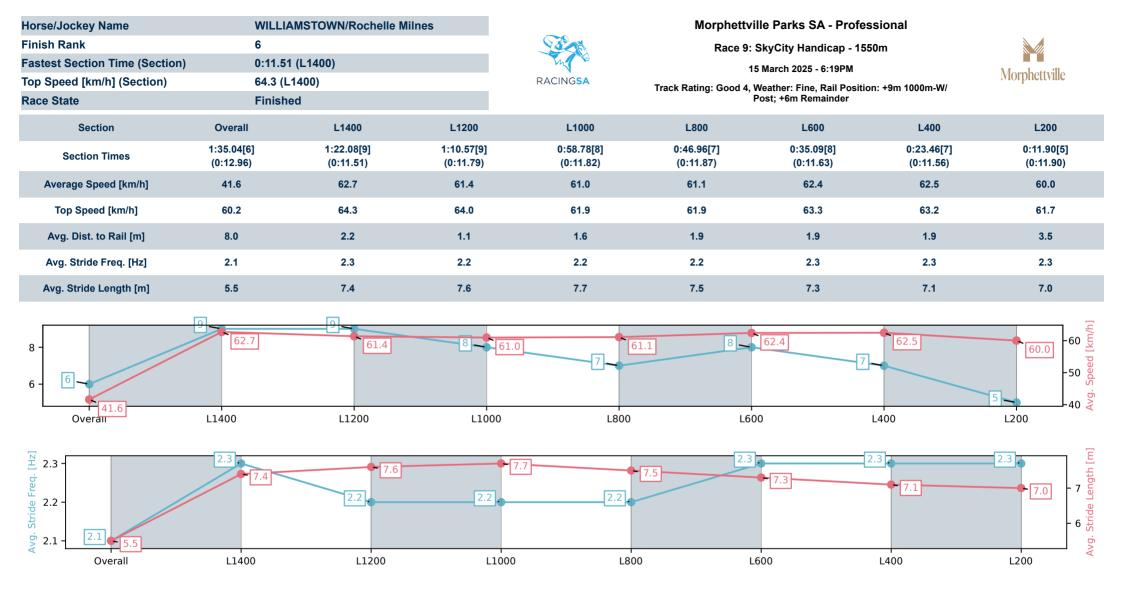
Report Created: Sat 15 March 2025 19:05:12 GMT+11 (Note: Timing is based on positional data)

[] Ranking at each section and finish

-:--- No data available at this section

NA No data available

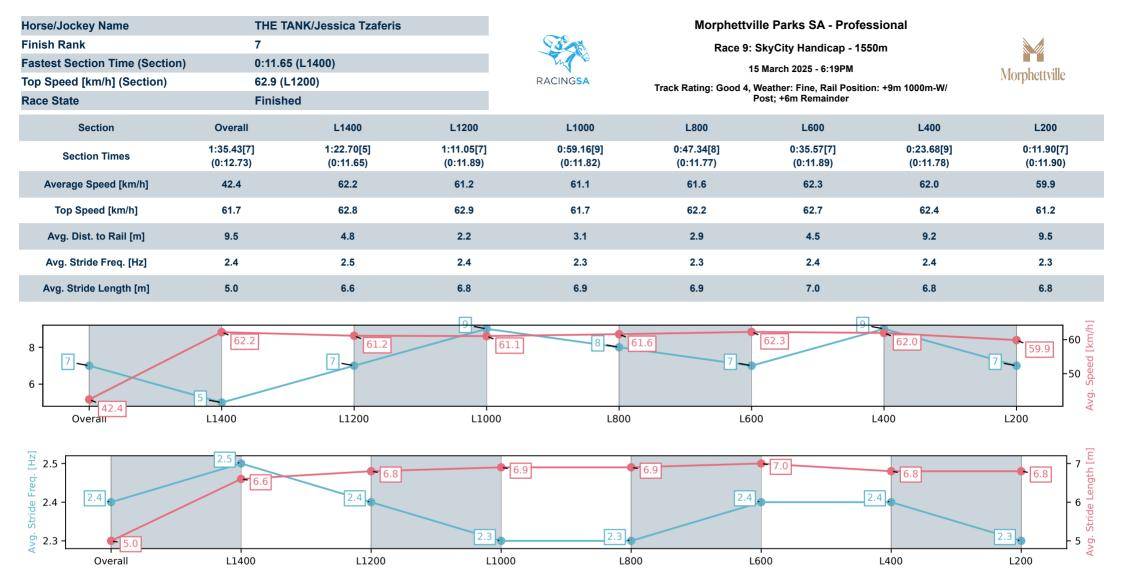




Report Created: Sat 15 March 2025 19:05:13 GMT+11 (Note: Timing is based on positional data)

- [] Ranking at each section and finish
- -:--- No data available at this section
- NA No data available



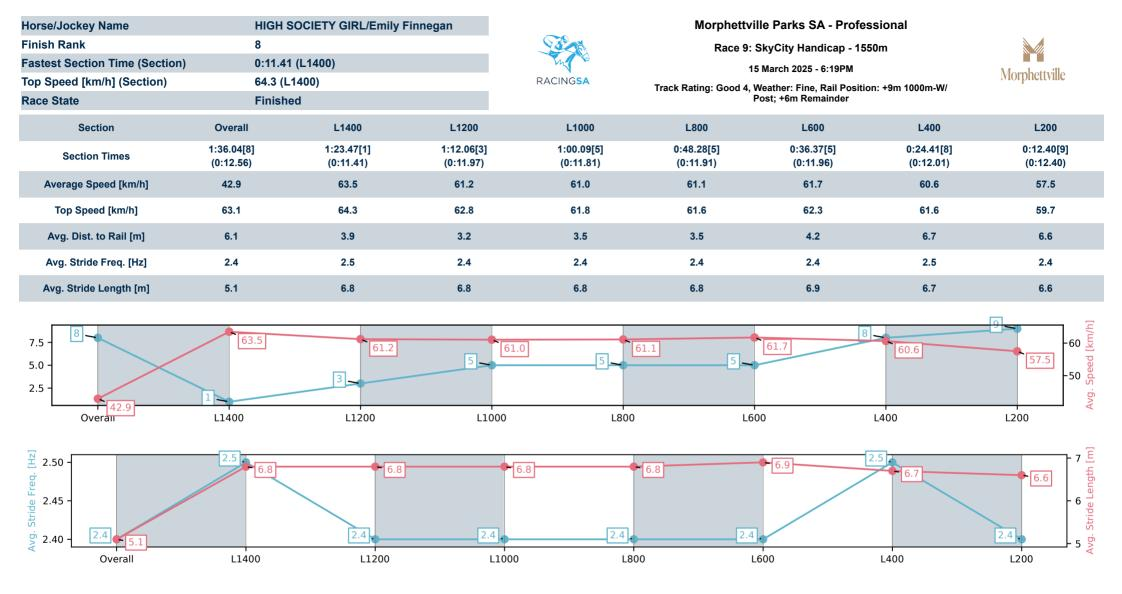


Report Created: Sat 15 March 2025 19:05:14 GMT+11 (Note: Timing is based on positional data)

- [] Ranking at each section and finish
- -:--- No data available at this section
- NA No data available



Page 9/12



Report Created: Sat 15 March 2025 19:05:15 GMT+11 (Note: Timing is based on positional data)

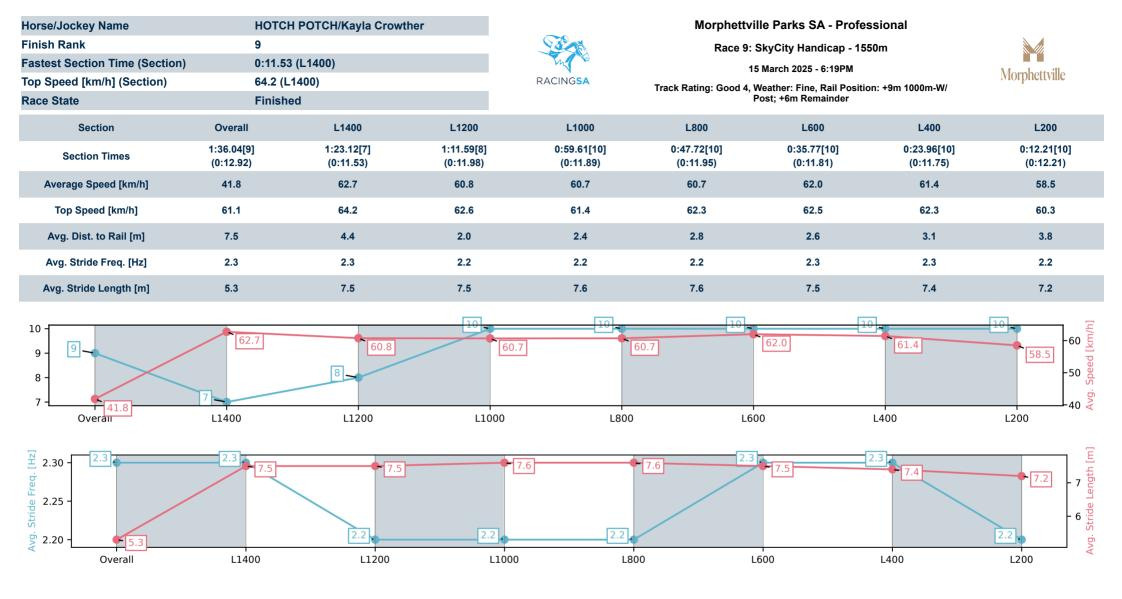
[] Ranking at each section and finish

-:--- No data available at this section

NA No data available



Page 10/12



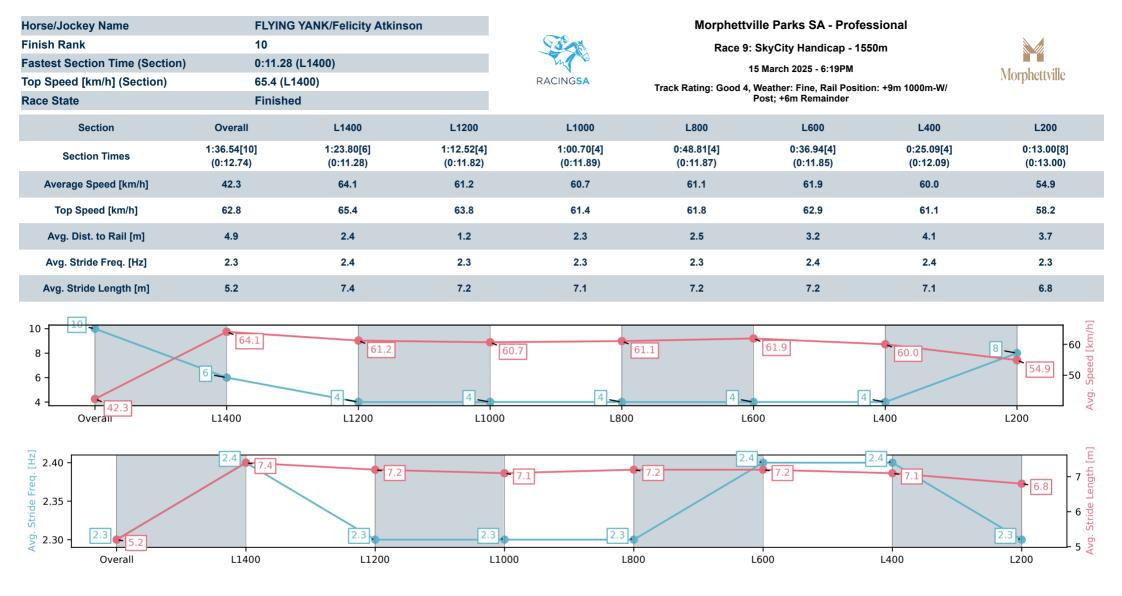
Report Created: Sat 15 March 2025 19:05:15 GMT+11 (Note: Timing is based on positional data)

[] Ranking at each section and finish

-:--- No data available at this section

NA No data available





Report Created: Sat 15 March 2025 19:05:16 GMT+11 (Note: Timing is based on positional data)

[] Ranking at each section and finish

-:--- No data available at this section

NA No data available



Page 12/12