

Morphettville Parks SA Race 3: Sportsbet Set A Deposit Limit Handicap - 1000m

15 March 2025 - 1:37PM



Track Rating: Good 4, Weather: Fine, Rail Position: +9m 1000m-W/Post; +6m Remainder



Section Field Time	es						Overall 0:58.89 (0:13.85)	L800 0:45.04 (0:10.61)	L600 0:34.43 (0:11.22)	L400 0:23.21 (0:11.34)	L200 0:11.88 (0:11.88)		
Position	#	Horse/Jockey	Barrier	Top Speed [km/h]	Fastest Section	First 400m						Margin	Distance Travelled From Winner [m]
1	5	TRULY ELSA	6	71.9	0:10.61	0:24.46	0:58.89	0:45.04 [1]	0:34.43 [1]	0:23.22 [1]	0:11.88 [1]	0:58.89	
		Matthew Chadwick		1000-800	800-600		(0:13.85)	(0:10.61)	(0:11.21)	(0:11.34)	(0:11.88)		
2	8	INNOCENT SIPS	2	70.1	0:10.54	0:24.62	0:58.94	0:44.86 [2]	0:34.32 [2]	0:22.94 [3]	0:11.66 [3]	0.32L	+4
		Rochelle Milnes		1000-800	800-600		(0:14.08)	(0:10.54)	(0:11.38)	(0:11.28)	(0:11.66)		
3	1	ZANTHRON	3	69.8	0:10.52	0:24.65	0:59.18	0:45.05 [3]	0:34.53 [3]	0:23.41 [2]	0:11.99 [2]	1.85L	+0
		Teagan Voorham		1000-800	800-600		(0:14.13)	(0:10.52)	(0:11.12)	(0:11.42)	(0:11.99)		
4	2	GEMINGA	1	71.9	0:10.56	0:24.93	0:59.39	0:45.02 [6]	0:34.46 [4]	0:23.27 [4]	0:11.89 [4]	3.15L	+2
		Todd Pannell		1000-800	800-600		(0:14.37)	(0:10.56)	(0:11.19)	(0:11.38)	(0:11.89)		
5	4	LEFT TURN CLYDE	5	68.3	0:10.70	0:24.93	0:59.66	0:45.43 [4]	0:34.73 [5]	0:23.47 [5]	0:12.04 [5]	4.8L	+2
		Jason Holder		1000-800	800-600		(0:14.23)	(0:10.70)	(0:11.26)	(0:11.43)	(0:12.04)		
6	7	HE'S PURRING	4	68.5	0:10.74	0:25.10	0:59.82	0:45.46 [5]	0:34.72 [6]	0:23.46 [6]	0:11.93 [6]	5.84L	-1
		Alice Lindsay		1000-800	800-600		(0:14.36)	(0:10.74)	(0:11.26)	(0:11.53)	(0:11.93)		

Scratched: Li'l Wonder (#3), Sharendipity (#6)

Report Created: Sat 15 March 2025 14:24:02 GMT+11 (Note: Timing is based on positional data)

#

[] Position in running at each section and finish

-:--- No data available at this section

No data available NA

Background shading for fastest section

DNF Did not finish


Saddle cloth number

DNT Did not track





Horse/Jockey Name	TRULY ELSA/Matthew	/ Chadwick		Mo	rphettville Parks SA - Professional	
Finish Rank	1			Race 3: Sp	oortsbet Set A Deposit Limit Handicap - 1000m	
Fastest Section Time (Section)	0:10.61 (L800)		m		15 March 2025 - 1:37PM	Morrahottuillo
Top Speed [km/h] (Section)	71.9 (Overall)		RACINGSA	Track Rating	: Good 4, Weather: Fine, Rail Position: +9m 1000m-W/	Morphettville
Race State	Finished			Post; +6m Remainder		
Section	Overall	L800		L600	L400	L200
Section Times	0:58.89[1] (0:13.85)	0:45.04[1] (0:10.61)):34.43[1] (0:11.21)	0:23.22[1] (0:11.34)	0:11.88[1] (0:11.88)
Average Speed [km/h]	52.0	68.1		65.0	63.7	60.1
Top Speed [km/h]	69.6	71.9		66.0	64.4	62.8
Avg. Dist. to Rail [m]	6.1	2.0		1.9	2.3	2.7
Avg. Stride Freq. [Hz]	2.4	2.4		2.4	2.4	2.3
Avg. Stride Length [m]	6.7	7.5		7.4	7.2	7.0





Report Created: Sat 15 March 2025 14:24:04 GMT+11 (Note: Timing is based on positional data)

[] Ranking at each section and finish

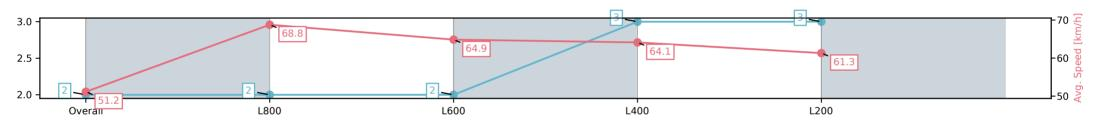
-:--- No data available at this section

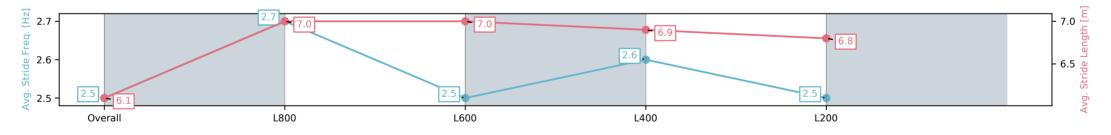
NA No data available



Page 2/7

Horse/Jockey Name	INNOCENT SIPS/Roch	elle Milnes		Mo	orphettville Parks SA - Professional		
Finish Rank	2			Race 3: Sportsbet Set A Deposit Limit Handicap - 1000m			
Fastest Section Time (Section)	0:10.54 (L800)		my so		15 March 2025 - 1:37PM	Morrahottarillo	
Top Speed [km/h] (Section)	70.1 (Overall)		RACINGSA	Track Rating	Morphettville		
Race State	Finished						
Section	Overall	L800		L600	L400	L200	
Section Times	0:58.94[2] (0:14.08)	0:44.86[2] (0:10.54)		0:34.32[2] (0:11.38)	0:22.94[3] (0:11.28)	0:11.66[3] (0:11.66)	
Average Speed [km/h]	51.2	68.8		64.9	64.1	61.3	
Top Speed [km/h]	69.2	70.1		65.5	64.8	63.9	
Avg. Dist. to Rail [m]	1.3	2.0		4.3	2.2	2.4	
Avg. Stride Freq. [Hz]	2.5	2.7		2.5	2.6	2.5	
Avg. Stride Length [m]	6.1	7.0		7.0	6.9	6.8	





Report Created: Sat 15 March 2025 14:24:04 GMT+11 (Note: Timing is based on positional data)

[] Ranking at each section and finish

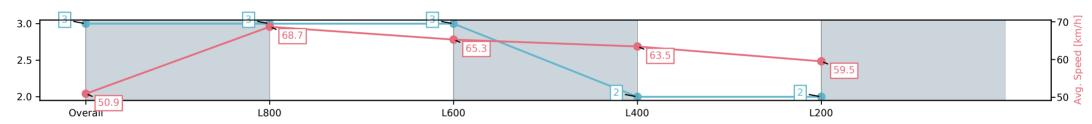
-:--- No data available at this section

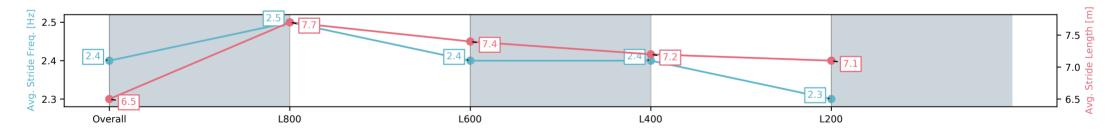
NA No data available





Horse/Jockey Name	ZANTHRON/Teagan \	/oorham		Мо	rphettville Parks SA - Professional	
Finish Rank	3			Race 3: Sp	oortsbet Set A Deposit Limit Handicap - 1000m	
Fastest Section Time (Section)	0:10.52 (L800)		m No		15 March 2025 - 1:37PM	
Top Speed [km/h] (Section)	69.8 (Overall)		RACINGSA	Track Rating	: Good 4, Weather: Fine, Rail Position: +9m 1000m-W/	Morphettville
Race State	Finished			-		
Section	Overall	L800	I	L600	L400	L200
Section Times	0:59.18[3] (0:14.13)	0:45.05[3] (0:10.52)		34.53[3] :11.12)	0:23.41[2] (0:11.42)	0:11.99[2] (0:11.99)
Average Speed [km/h]	50.9	68.7		65.3	63.5	59.5
Top Speed [km/h]	68.9	69.8		67.3	64.7	63.0
Avg. Dist. to Rail [m]	2.9	1.6		1.5	3.7	5.7
Avg. Stride Freq. [Hz]	2.4	2.5		2.4	2.4	2.3
Avg. Stride Length [m]	6.5	7.7		7.4	7.2	7.1





Report Created: Sat 15 March 2025 14:24:05 GMT+11 (Note: Timing is based on positional data)

- [] Ranking at each section and finish
- -:--.-- No data available at this section
- NA No data available



Horse/Jockey Name	GEMINGA/Todd Pannell			М	orphettville Parks SA - Professional	
Finish Rank	4			Race 3: S	Sportsbet Set A Deposit Limit Handicap - 1000m	
Fastest Section Time (Section)	0:10.56 (L800)		m		15 March 2025 - 1:37PM	Mounhottaille
Top Speed [km/h] (Section)	71.9 (Overall)		RACINGSA	Track Ratin	g: Good 4, Weather: Fine, Rail Position: +9m 1000m-W/	Morphettville
Race State	Finished					
Section	Overall	L800		L600	L400	L200
Section Times	0:59.39[4] (0:14.37)	0:45.02[6] (0:10.56)		0:34.46[4] (0:11.19)	0:23.27[4] (0:11.38)	0:11.89[4] (0:11.89)
Average Speed [km/h]	50.1	68.6		65.5	63.6	60.0
Top Speed [km/h]	68.1	71.9		66.9	64.5	63.0
Avg. Dist. to Rail [m]	1.6	1.7		2.8	3.7	4.7
Avg. Stride Freq. [Hz]	2.6	2.8		2.7	2.7	2.6
Avg. Stride Length [m]	5.9	6.7		6.7	6.5	6.5





Report Created: Sat 15 March 2025 14:24:06 GMT+11 (Note: Timing is based on positional data)

[] Ranking at each section and finish

-:--- No data available at this section

NA No data available





Horse/Jockey Name	LEFT TURN CLYDE/Ja	son Holder		Mo	rphettville Parks SA - Professional	
Finish Rank	5			Race 3: Sp	ortsbet Set A Deposit Limit Handicap - 1000m	
Fastest Section Time (Section)	0:10.70 (L800)		m		15 March 2025 - 1:37PM	Mounhottaille
Top Speed [km/h] (Section)	68.3 (Overall)		RACINGSA	Track Rating:	Good 4, Weather: Fine, Rail Position: +9m 1000m-W/	Morphettville
Race State	Finished		Post; +6m Remainder		Post; +6m Remainder	
Section	Overall	L800	L	L600	L400	L200
Section Times	0:59.66[5] (0:14.23)	0:45.43[4] (0:10.70)		4.73[5] :11.26)	0:23.47[5] (0:11.43)	0:12.04[5] (0:12.04)
Average Speed [km/h]	50.6	67.9		65.2	63.3	59.2
Top Speed [km/h]	67.0	68.3	(65.9	64.2	61.9
Avg. Dist. to Rail [m]	5.3	2.9		3.3	2.3	3.3
Avg. Stride Freq. [Hz]	2.5	2.7		2.6	2.6	2.5
Avg. Stride Length [m]	5.9	6.8		6.7	6.8	6.6





Report Created: Sat 15 March 2025 14:24:07 GMT+11 (Note: Timing is based on positional data)

[] Ranking at each section and finish

-:--- No data available at this section

NA No data available



Horse/Jockey Name	HE'S PURRING/Alice Li	indsay		Мс	orphettville Parks SA - Professional		
Finish Rank	6			Race 3: Sportsbet Set A Deposit Limit Handicap - 1000m 15 March 2025 - 1:37PM Track Rating: Good 4, Weather: Fine, Rail Position: +9m 1000m-W/			
Fastest Section Time (Section)	0:10.74 (L800)		m			Mombottuillo	
Top Speed [km/h] (Section)	68.5 (Overall)		RACING <mark>SA</mark>			Morphettville	
Race State	Finished						
Section	Overall	L800		L600	L400	L200	
Section Times	0:59.82[6] (0:14.36)	0:45.46[5] (0:10.74)		0:34.72[6] (0:11.26)	0:23.46[6] (0:11.53)	0:11.93[6] (0:11.93)	
Average Speed [km/h]	50.1	67.2		64.4	62.6	59.8	
Top Speed [km/h]	67.2	68.5		65.7	63.4	62.8	
Avg. Dist. to Rail [m]	4.4	2.1		1.2	1.0	2.7	
Avg. Stride Freq. [Hz]	2.5	2.6		2.6	2.5	2.4	
Avg. Stride Length [m]	6.1	6.7		6.9	6.9	6.7	





Report Created: Sat 15 March 2025 14:24:07 GMT+11 (Note: Timing is based on positional data)

[] Ranking at each section and finish

-:--- No data available at this section

NA No data available



Page 7/7