### Morphettville SA



### Race 3: Sportsbet Same Race Multi Handicap - 1200m

10 March 2025 - 1:40PM

Track Rating: Good 4, Weather: Fine, Rail Position: True



Section Field Time	es						Overall 1:09.97 (0:14.14)	L1000 0:55.83 (0:10.89)	L800 0:44.94 (0:11.04)	L600 0:33.91 (0:11.01)	L400 0:22.90 (0:11.07)	L200 0:11.83 (0:11.83)		
Position	#	Horse/Jockey	Barrier	Top Speed [km/h]	Fastest Section	First 400m							Margin	Distance Travelled From Winner [m]
1	1	DUAL PRESSURE	10	67.2	0:10.87	0:25.09	1:09.97	0:55.75 [2]	0:44.88 [2]	0:33.91 [1]	0:22.90 [1]	0:11.84 [1]	1:09.97	
		Jason Holder		1200-1000	1000-800		(0:14.22)	(0:10.87)	(0:10.97)	(0:11.01)	(0:11.06)	(0:11.84)		
2	5	SPIRIT OF CAMELOT	1	67.2	0:10.82	0:25.19	1:10.01	0:55.64 [3]	0:44.82 [3]	0:33.83 [3]	0:22.80 [2]	0:11.68 [2]	0.29L	-2
		Todd Pannell		1200-1000	1000-800		(0:14.37)	(0:10.82)	(0:10.99)	(0:11.03)	(0:11.12)	(0:11.68)		
3	3	THREE RINGS	4	67.8	0:10.86	0:25.49	1:10.03	0:55.46 [5]	0:44.54 [6]	0:33.54 [6]	0:22.68 [6]	0:11.62 [3]	0.39L	+3
		Alana Livesey		800-600	600-400		(0:14.56)	(0:10.92)	(0:11.00)	(0:10.86)	(0:11.06)	(0:11.62)		
4	2	YASUKE	9	67.8	0:10.73	0:25.30	1:10.29	0:55.72 [6]	0:44.99 [5]	0:34.03 [4]	0:23.05 [4]	0:11.87 [4]	2.07L	+2
		Rochelle Milnes		1200-1000	1000-800		(0:14.56)	(0:10.73)	(0:10.96)	(0:10.98)	(0:11.18)	(0:11.87)		
5	7	SUPER ALANA	3	67.4	0:10.89	0:25.02	1:10.30	0:56.17 [1]	0:45.28 [1]	0:34.22 [2]	0:23.07 [3]	0:11.87 [5]	2.18L	+1
		Blake Shinn		1200-1000	1000-800		(0:14.13)	(0:10.89)	(0:11.06)	(0:11.15)	(0:11.20)	(0:11.87)		
6	8	ROCKSTAR MEGGSY	5	69.6	0:10.87	0:25.59	1:10.32	0:55.60 [7]	0:44.73 [7]	0:33.70 [7]	0:22.65 [8]	0:11.64 [8]	2.29L	+6
		Taylor Johnstone		1200-1000	1000-800		(0:14.72)	(0:10.87)	(0:11.03)	(0:11.05)	(0:11.01)	(0:11.64)		
7	6	CLARENCE	2	67.0	0:10.89	0:25.27	1:10.35	0:55.97 [4]	0:45.08 [4]	0:34.02 [5]	0:23.01 [5]	0:11.84 [6]	2.49L	+1
		Kayla Crowther		1200-1000	1000-800		(0:14.38)	(0:10.89)	(0:11.06)	(0:11.01)	(0:11.17)	(0:11.84)		
8	10	CARARADA	6	68.0	0:10.82	0:25.89	1:10.47	0:55.60 [8]	0:44.58 [8]	0:33.72 [8]	0:22.90 [7]	0:11.87 [7]	3.24L	+1
		Felicity Atkinson		1000-800	600-400		(0:14.87)	(0:11.02)	(0:10.86)	(0:10.82)	(0:11.03)	(0:11.87)		
9	4	OAK PARK REBEL	8	68.5	0:10.97	0:25.92	1:10.81	0:55.86 [9]	0:44.89 [9]	0:33.92 [9]	0:22.90 [9]	0:11.70 [9]	5.45L	+4
		Harry Grace		1000-800	1000-800		(0:14.95)	(0:10.97)	(0:10.97)	(0:11.02)	(0:11.20)	(0:11.70)		
10	11	JILLADORA	7	69.5	0:10.52	0:26.99	1:11.88	0:55.61 [10]	0:44.89 [10]	0:34.37 [10]	0:23.61 [10]	0:12.42 [10]	12.35L	-3
		Connor Murtagh		1200-1000	800-600		(0:16.27)	(0:10.72)	(0:10.52)	(0:10.76)	(0:11.19)	(0:12.42)		

Scratched: Fine Future (#9), Press Express (#12)

Report Created: Mon 10 March 2025 14:37:44 GMT+11 (Note: Timing is based on positional data)

[] Position in running at each section and finish

-:--.- No data available at this section NA No data available

Background shading for fastest section

# Saddle cloth number

DNF Did not finishDNT Did not track



Page 1/11

### Horse/Jockey Name DUAL PRESSURE/Jason Holder Finish Rank 1 Fastest Section Time (Section) Top Speed [km/h] (Section) 67.2 (Overall)

Finished



### Morphettville SA - Professional

### Race 3: Sportsbet Same Race Multi Handicap - 1200m

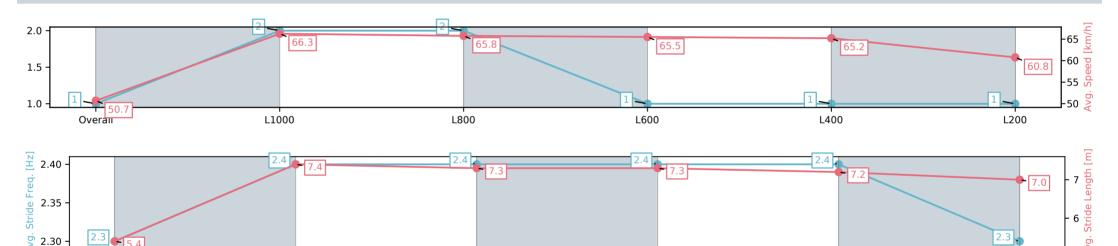


10 March 2025 - 1:40PM

L400

Track Rating: Good 4, Weather: Fine, Rail Position: True

Section	Overall	L1000	L800	L600	L400	L200
Section Times	1:09.97[1] (0:14.22)	0:55.75[2] (0:10.87)	0:44.88[2] (0:10.97)	0:33.91[1] (0:11.01)	0:22.90[1] (0:11.06)	0:11.84[1] (0:11.84)
Average Speed [km/h]	50.7	66.3	65.8	65.5	65.2	60.8
Top Speed [km/h]	66.0	67.2	66.6	66.2	65.9	63.8
Avg. Dist. to Rail [m]	6.1	1.5	1.1	0.2	1.3	2.1
Avg. Stride Freq. [Hz]	2.3	2.4	2.4	2.4	2.4	2.3
Avg. Stride Length [m]	5.4	7.4	7.3	7.3	7.2	7.0



L600

L800



L1000

Ranking at each section and finish

Overall

:--.- No data available at this section

NA No data available

**Race State** 



### Horse/Jockey Name SPIRIT OF CAMELOT/Todd Pannell Finish Rank 2 Fastest Section Time (Section) 0:10.82 (L1000) Top Speed [km/h] (Section) 67.2 (Overall)

Finished



### Morphettville SA - Professional

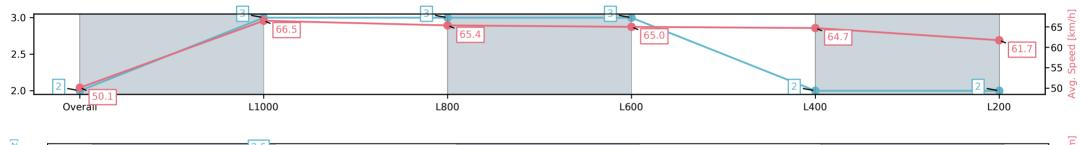
Race 3: Sportsbet Same Race Multi Handicap - 1200m



10 March 2025 - 1:40PM

Track Rating: Good 4, Weather: Fine, Rail Position: True

Section	Overall	L1000	L800	L600	L400	L200
Section Times	1:10.01[2] (0:14.37)	0:55.64[3] (0:10.82)	0:44.82[3] (0:10.99)	0:33.83[3] (0:11.03)	0:22.80[2] (0:11.12)	0:11.68[2] (0:11.68)
Average Speed [km/h]	50.1	66.5	65.4	65.0	64.7	61.7
Top Speed [km/h]	65.0	67.2	66.2	66.2	65.2	63.8
Avg. Dist. to Rail [m]	0.9	0.2	0.5	0.7	0.4	1.3
Avg. Stride Freq. [Hz]	2.3	2.5	2.4	2.4	2.4	2.4
Avg. Stride Length [m]	5.5	7.5	7.5	7.6	7.4	7.1





Report Created: Mon 10 March 2025 14:37:47 GMT+11 (Note: Timing is based on positional data)

Ranking at each section and finish

:--.- No data available at this section

NA No data available

**Race State** 



# Horse/Jockey Name THREE RINGS/Alana Livesey Finish Rank 3 Fastest Section Time (Section) Top Speed [km/h] (Section) Race State Finished



### Morphettville SA - Professional

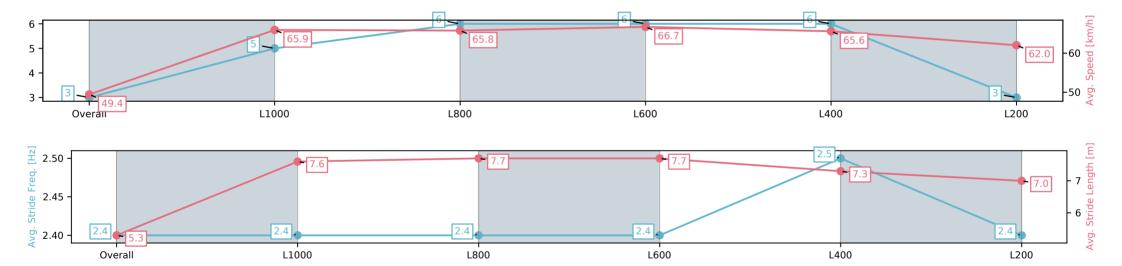
### Race 3: Sportsbet Same Race Multi Handicap - 1200m

10 March 2025 - 1:40PM



Track Rating: Good 4, Weather: Fine, Rail Position: True

Section	Overall	L1000	L800	L600	L400	L200
Section Times	1:10.03[3] (0:14.56)	0:55.46[5] (0:10.92)	0:44.54[6] (0:11.00)	0:33.54[6] (0:10.86)	0:22.68[6] (0:11.06)	0:11.62[3] (0:11.62)
Average Speed [km/h]	49.4	65.9	65.8	66.7	65.6	62.0
Top Speed [km/h]	64.2	67.2	66.7	67.8	67.0	64.7
Avg. Dist. to Rail [m]	3.3	1.7	1.5	1.3	6.0	6.6
Avg. Stride Freq. [Hz]	2.4	2.4	2.4	2.4	2.5	2.4
Avg. Stride Length [m]	5.3	7.6	7.7	7.7	7.3	7.0





] Ranking at each section and finish

:--.- No data available at this section

NA No data available



## Horse/Jockey Name YASUKE/Rochelle Milnes Finish Rank 4 Fastest Section Time (Section) Top Speed [km/h] (Section) 67.8 (Overall)

**Finished** 



### Morphettville SA - Professional

Race 3: Sportsbet Same Race Multi Handicap - 1200m

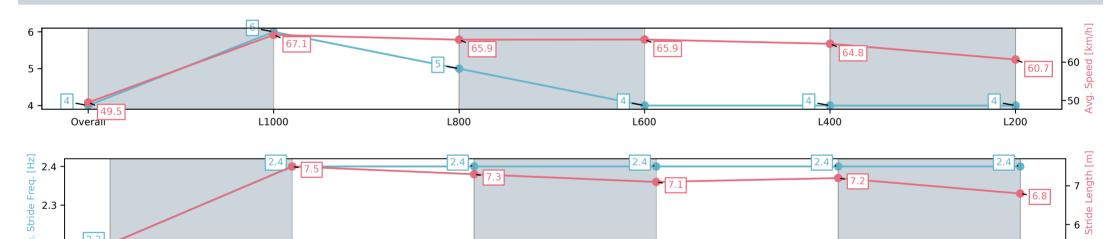
L400



10 March 2025 - 1:40PM

Track Rating: Good 4, Weather: Fine, Rail Position: True

rado diato	1 111101104					
Section	Overall	L1000	L800	L600	L400	L200
Section Times	1:10.29[4] (0:14.56)	0:55.72[6] (0:10.73)	0:44.99[5] (0:10.96)	0:34.03[4] (0:10.98)	0:23.05[4] (0:11.18)	0:11.87[4] (0:11.87)
Average Speed [km/h]	49.5	67.1	65.9	65.9	64.8	60.7
Top Speed [km/h]	66.3	67.8	66.8	66.1	65.8	63.6
Avg. Dist. to Rail [m]	6.4	2.8	1.7	0.8	4.9	5.3
Avg. Stride Freq. [Hz]	2.2	2.4	2.4	2.4	2.4	2.4
Avg. Stride Length [m]	5.5	7.5	7.3	7.1	7.2	6.8



L600

L800



L1000

Ranking at each section and finish

:--.- No data available at this section

Overall

NA No data available

**Race State** 



Horse/Jockey Name	SUPER ALANA/Blake Shinn
Finish Rank	5
Fastest Section Time (Section)	0:10.89 (L1000)
Top Speed [km/h] (Section)	67.4 (Overall)
Race State	Finished



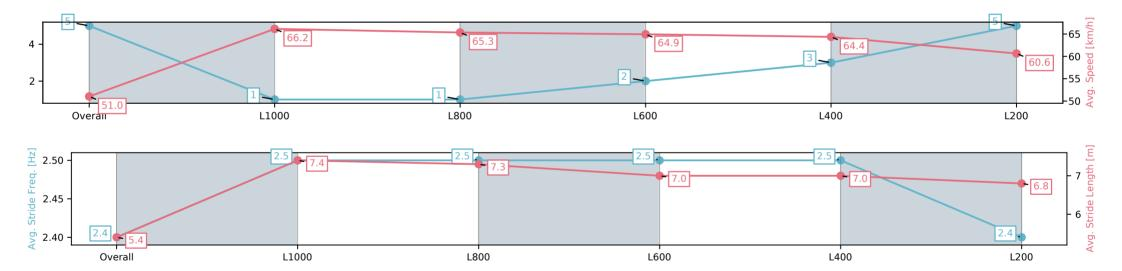
### Race 3: Sportsbet Same Race Multi Handicap - 1200m



10 March 2025 - 1:40PM

Track Rating: Good 4, Weather: Fine, Rail Position: True

Section	Overall	L1000	L800	L600	L400	L200
Section Times	1:10.30[5] (0:14.13)	0:56.17[1] (0:10.89)	0:45.28[1] (0:11.06)	0:34.22[2] (0:11.15)	0:23.07[3] (0:11.20)	0:11.87[5] (0:11.87)
Average Speed [km/h]	51.0	66.2	65.3	64.9	64.4	60.6
Top Speed [km/h]	67.4	67.4	65.9	65.5	66.2	63.9
Avg. Dist. to Rail [m]	2.8	0.7	0.8	1.3	1.1	1.7
Avg. Stride Freq. [Hz]	2.4	2.5	2.5	2.5	2.5	2.4
Avg. Stride Length [m]	5.4	7.4	7.3	7.0	7.0	6.8





] Ranking at each section and finish

:--.- No data available at this section

NA No data available



### Horse/Jockey Name ROCKSTAR MEGGSY/Taylor Johnstone Finish Rank 6 Fastest Section Time (Section) 0:10.87 (L1000)

69.6 (Overall)

Finished



### Morphettville SA - Professional

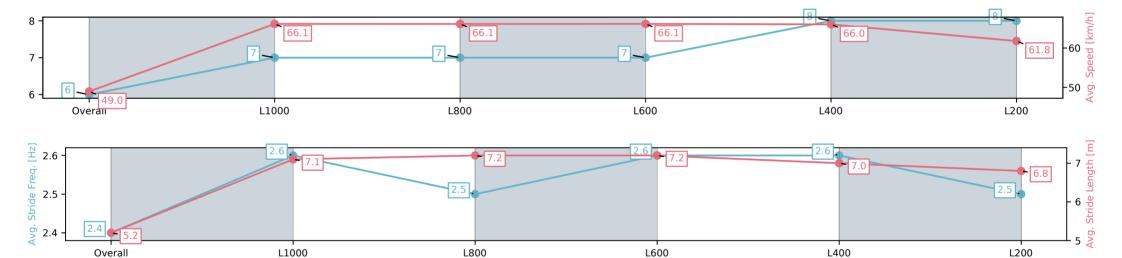
### Race 3: Sportsbet Same Race Multi Handicap - 1200m



10 March 2025 - 1:40PM

Track Rating: Good 4, Weather: Fine, Rail Position: True

Section	Overall	L1000	L800	L600	L400	L200
Section Times	1:10.32[6] (0:14.72)	0:55.60[7] (0:10.87)	0:44.73[7] (0:11.03)	0:33.70[7] (0:11.05)	0:22.65[8] (0:11.01)	0:11.64[8] (0:11.64)
Average Speed [km/h]	49.0	66.1	66.1	66.1	66.0	61.8
Top Speed [km/h]	62.7	69.6	68.7	66.6	66.5	64.4
Avg. Dist. to Rail [m]	4.4	2.3	2.8	3.1	6.6	7.9
Avg. Stride Freq. [Hz]	2.4	2.6	2.5	2.6	2.6	2.5
Avg. Stride Length [m]	5.2	7.1	7.2	7.2	7.0	6.8





Ranking at each section and finish

:--.- No data available at this section

Top Speed [km/h] (Section)

**Race State** 

NA No data available



Horse/Jockey Name	CLARENCE/Kayla Crowther
Finish Rank	7
Fastest Section Time (Section)	0:10.89 (L1000)
Top Speed [km/h] (Section)	67.0 (Overall)
Race State	Finished



### Race 3: Sportsbet Same Race Multi Handicap - 1200m

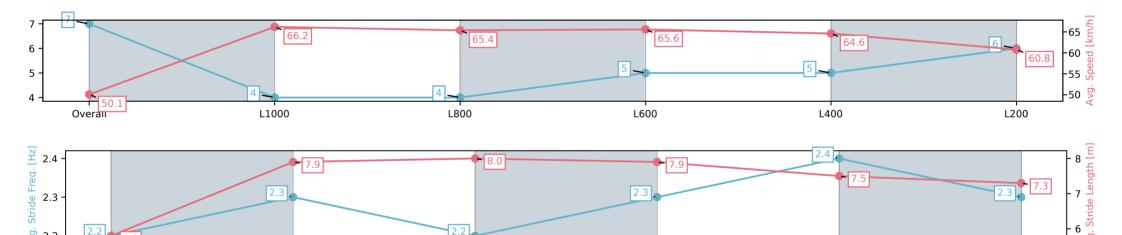


10 March 2025 - 1:40PM

L400

Track Rating: Good 4, Weather: Fine, Rail Position: True

Section	Overall	L1000	L800	L600	L400	L200
Section Times	1:10.35[7] (0:14.38)	0:55.97[4] (0:10.89)	0:45.08[4] (0:11.06)	0:34.02[5] (0:11.01)	0:23.01[5] (0:11.17)	0:11.84[6] (0:11.84)
Average Speed [km/h]	50.1	66.2	65.4	65.6	64.6	60.8
Top Speed [km/h]	64.3	67.0	66.2	65.9	66.0	62.5
Avg. Dist. to Rail [m]	2.5	1.8	1.5	0.7	2.4	3.3
Avg. Stride Freq. [Hz]	2.2	2.3	2.2	2.3	2.4	2.3
Avg. Stride Length [m]	5.8	7.9	8.0	7.9	7.5	7.3



L600

L800



L1000

Ranking at each section and finish

:--.- No data available at this section

Overall

NA No data available



Horse/Jockey Name	CARARADA/Felicity Atkinson
Finish Rank	8
Fastest Section Time (Section)	0:10.82 (L600)
Top Speed [km/h] (Section)	68.0 (L1000)
Race State	Finished



### Race 3: Sportsbet Same Race Multi Handicap - 1200m

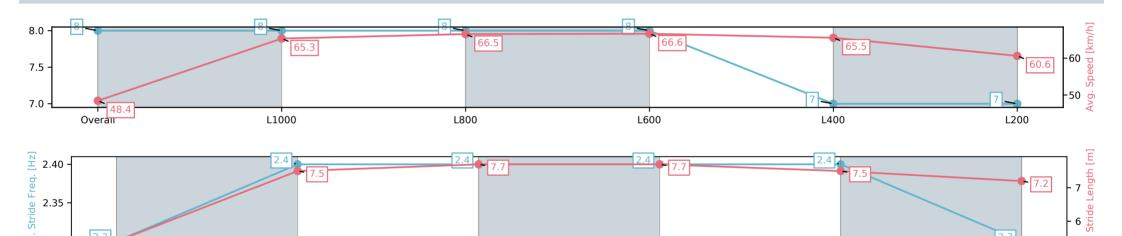


10 March 2025 - 1:40PM

L400

Track Rating: Good 4, Weather: Fine, Rail Position: True

Section	Overall	L1000	L800	L600	L400	L200
Section Times	1:10.47[8] (0:14.87)	0:55.60[8] (0:11.02)	0:44.58[8] (0:10.86)	0:33.72[8] (0:10.82)	0:22.90[7] (0:11.03)	0:11.87[7] (0:11.87)
Average Speed [km/h]	48.4	65.3	66.5	66.6	65.5	60.6
Top Speed [km/h]	63.7	67.7	68.0	67.3	67.1	63.6
Avg. Dist. to Rail [m]	4.5	2.0	1.1	0.4	3.3	4.7
Avg. Stride Freq. [Hz]	2.3	2.4	2.4	2.4	2.4	2.3
Avg. Stride Length [m]	5.4	7.5	7.7	7.7	7.5	7.2



L600

L800



L1000

Ranking at each section and finish

Overall

:--.- No data available at this section

NA No data available

2.30



## Horse/Jockey Name OAK PARK REBEL/Harry Grace Finish Rank 9 Fastest Section Time (Section) 0:10.97 (L1000) Top Speed [km/h] (Section) 68.5 (L1000)

**Finished** 



### Morphettville SA - Professional

Race 3: Sportsbet Same Race Multi Handicap - 1200m

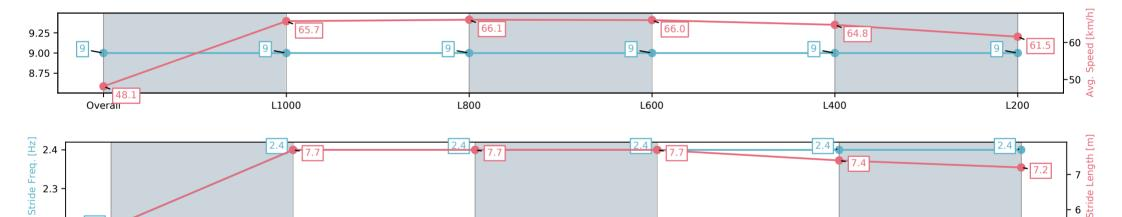
L400



10 March 2025 - 1:40PM

Track Rating: Good 4, Weather: Fine, Rail Position: True

Section	Overall	L1000	L800	L600	L400	L200
Section Times	1:10.81[9] (0:14.95)	0:55.86[9] (0:10.97)	0:44.89[9] (0:10.97)	0:33.92[9] (0:11.02)	0:22.90[9] (0:11.20)	0:11.70[9] (0:11.70)
Average Speed [km/h]	48.1	65.7	66.1	66.0	64.8	61.5
Top Speed [km/h]	61.4	68.0	68.5	67.1	66.2	64.0
Avg. Dist. to Rail [m]	5.7	2.7	2.3	2.3	6.9	9.7
Avg. Stride Freq. [Hz]	2.2	2.4	2.4	2.4	2.4	2.4
Avg. Stride Length [m]	5.5	7.7	7.7	7.7	7.4	7.2



L600

L800



L1000

[] Ranking at each section and finish

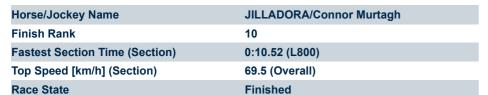
:--.- No data available at this section

Overall

NA No data available

Race State







### Race 3: Sportsbet Same Race Multi Handicap - 1200m

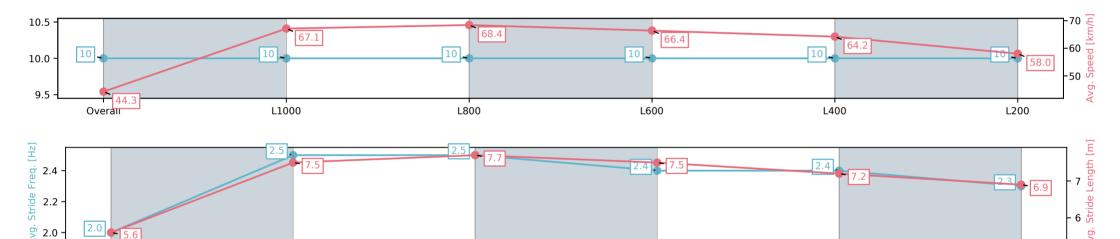
10 March 2025 - 1:40PM

L400



Track Rating: Good 4, Weather: Fine, Rail Position: True

Section	Overall	L1000	L800	L600	L400	L200
Section Times	1:11.88[10] (0:16.27)	0:55.61[10] (0:10.72)	0:44.89[10] (0:10.52)	0:34.37[10] (0:10.76)	0:23.61[10] (0:11.19)	0:12.42[10] (0:12.42)
Average Speed [km/h]	44.3	67.1	68.4	66.4	64.2	58.0
Top Speed [km/h]	61.2	69.5	69.5	68.5	66.4	61.3
Avg. Dist. to Rail [m]	4.1	1.5	0.8	1.3	1.1	5.0
Avg. Stride Freq. [Hz]	2.0	2.5	2.5	2.4	2.4	2.3
Avg. Stride Length [m]	5.6	7.5	7.7	7.5	7.2	6.9



L600

L800



L1000

Ranking at each section and finish

:--.- No data available at this section

Overall

NA No data available

