

Morphettville Parks SA

Race 6: SkyCity Handicap - 1400m

01 March 2025 - 3:23PM

Track Rating: Good 4, Weather: Fine, Rail Position: +6m Entire Sectional 608m



| Section Field Time | s | | | | | | Overall 1:23.92 (0:14.24) | L1200 1:09.68 (0:10.90) | L1000 0:58.77 (0:11.91) | L800 0:46.86 (0:11.65) | L600 0:35.21 (0:11.45) | L400 0:23.75 (0:11.57) | |
|-----------------------|----|-------------------|---------|---------------------|--------------------|---------------|---------------------------------|-------------------------------|-------------------------------|------------------------------|------------------------------|------------------------------|--|
| Position | # | Horse/Jockey | Barrier | Top Speed [km/h] | Fastest Section | First 400m | | | | | | | Distance Travelled From Winner [m] |
| 1 | 5 | DUBAI FOCUS | 3 | 69.7 | 0:10.90 | 0:25.14 | 1:23.92 | 1:09.68 [1] | 0:58.78 [1] | 0:46.86 [1] | 0:35.21 [1] | 0:23.76 [1] | |
| | | Jason Holder | | 1400-1200 | 1200-1000 | | (0:14.24) | (0:10.90) | (0:11.92) | (0:11.65) | (0:11.45) | (0:11.57) | |
| 2 | 1 | JUSTA STAR | 9 | 66.4 | 0:11.05 | 0:25.41 | 1:24.32 | 1:09.96 [2] | 0:58.91 [2] | 0:47.12 [2] | 0:35.47 [2] | 0:23.95 [3] | +2 |
| | | Taylor Johnstone | | 1400-1200 | 1200-1000 | | (0:14.36) | (0:11.05) | (0:11.79) | (0:11.65) | (0:11.52) | (0:11.60) | |
| 3 | 8 | BALISTIQUE | 1 | 66.7 | 0:10.98 | 0:25.51 | 1:24.45 | 1:09.92 [4] | 0:58.94 [3] | 0:47.13 [3] | 0:35.46 [4] | 0:24.09 [2] | -3 |
| | | Emily Finnegan | | 1400-1200 | 1200-1000 | | (0:14.53) | (0:10.98) | (0:11.81) | (0:11.67) | (0:11.37) | (0:11.65) | |
| 4 | 4 | DARKNCONFIDENTIAL | 8 | 66.0 | 0:11.13 | 0:25.78 | 1:24.49 | 1:09.84 [5] | 0:58.71 [6] | 0:46.85 [6] | 0:35.29 [6] | 0:23.79 [5] | +6 |
| | | Manoel Nunes | | 1400-1200 | 1200-1000 | | (0:14.65) | (0:11.13) | (0:11.86) | (0:11.56) | (0:11.50) | (0:11.54) | |
| 5 | 2 | FLAMING NAVY | 4 | 65.8 | 0:11.14 | 0:25.61 | 1:24.70 | 1:10.23 [3] | 0:59.09 [4] | 0:47.26 [4] | 0:35.52 [5] | 0:23.98 [6] | +1 |
| | | Ben Price | | 1400-1200 | 1200-1000 | | (0:14.47) | (0:11.14) | (0:11.83) | (0:11.74) | (0:11.54) | (0:11.66) | |
| 6 | 6 | FAST TEMPO | 2 | 65.5 | 0:11.14 | 0:25.85 | 1:24.74 | 1:10.03 [7] | 0:58.89 [7] | 0:47.08 [8] | 0:35.33 [9] | 0:23.87 [9] | +3 |
| | | Alana Livesey | | 1400-1200 | 1200-1000 | | (0:14.71) | (0:11.14) | (0:11.81) | (0:11.75) | (0:11.46) | (0:11.69) | |
| 7 | 9 | QUEENOFTHEAIR | 7 | 65.9 | 0:11.24 | 0:25.93 | 1:24.93 | 1:10.24 [6] | 0:59.00 [9] | 0:47.07 [10] | 0:35.63 [7] | 0:24.06 [8] | +7 |
| | | Rochelle Milnes | | 1000-800 | 1200-1000 | | (0:14.69) | (0:11.24) | (0:11.93) | (0:11.44) | (0:11.56) | (0:11.72) | |
| 8 | 7 | GOOD BLOKE | 6 | 65.5 | 0:11.12 | 0:26.08 | 1:25.00 | 1:10.04 [10] | 0:58.92 [10] | 0:47.14 [9] | 0:35.38 [10] | 0:23.84 [10] | -4 |
| | | Connor Murtagh | | 1400-1200 | 1200-1000 | | (0:14.96) | (0:11.12) | (0:11.78) | (0:11.76) | (0:11.54) | (0:11.54) | |
| 9 | 10 | FUTURE COMMAND | 5 | 66.4 | 0:10.95 | 0:25.71 | 1:25.17 | 1:10.41 [9] | 0:59.46 [5] | 0:47.56 [5] | 0:35.86 [8] | 0:24.43 [7] | -2 |
| | | Kayla Crowther | | 1400-1200 | 1200-1000 | | (0:14.76) | (0:10.95) | (0:11.90) | (0:11.70) | (0:11.43) | (0:11.73) | |
| 10 | 3 | ANGEL TORQUE | 10 | 65.7 | 0:11.16 | 0:25.89 | 1:25.39 | 1:10.66 [8] | 0:59.50 [8] | 0:47.75 [7] | 0:36.50 [3] | 0:24.92 [4] | +7 |
| | | Jacob Opperman | | 1000-800 | 1200-1000 | | (0:14.73) | (0:11.16) | (0:11.75) | (0:11.25) | (0:11.57) | (0:12.01) | |

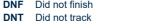
Report Created: Sat 01 March 2025 16:07:33 GMT+11 (Note: Timing is based on positional data)

Position in running at each section and finish No data available at this section

No data available NA

Background shading for fastest section

Saddle cloth number **DNF** Did not finish







Morphettville Parks SA

Race 6: SkyCity Handicap - 1400m

01 March 2025 - 3:23PM

Track Rating: Good 4, Weather: Fine, Rail Position: +6m Entire Sectional 608m



 Section
 L200

 Field Times
 0:12.17

 (0:12.17)
 (0:12.17)

| Position | # | Horse/Jockey | Barrier | Top Speed [km/h] | Fastest Section | First 400m | | Margin | | | Distance Travelled From Winner [m] |
|----------|----|-------------------|---------|---------------------|--------------------|---------------|--------------|---------|---|--|--|
| 1 | 5 | DUBAI FOCUS | 3 | 69.7 | 0:10.90 | 0:25.14 | 0:12.18 [1] | 1:23.92 | | | |
| | | Jason Holder | | 1400-1200 | 1200-1000 | | (0:12.18) | | | | |
| 2 | 1 | JUSTA STAR | 9 | 66.4 | 0:11.05 | 0:25.41 | 0:12.35 [2] | 2.53L | | | +2 |
| | | Taylor Johnstone | | 1400-1200 | 1200-1000 | | (0:12.35) | | | | |
| 3 | 8 | BALISTIQUE | 1 | 66.7 | 0:10.98 | 0:25.51 | 0:12.44 [3] | 3.31L | | | -3 |
| | | Emily Finnegan | | 1400-1200 | 1200-1000 | | (0:12.44) | | | | |
| 4 | 4 | DARKNCONFIDENTIAL | 8 | 66.0 | 0:11.13 | 0:25.78 | 0:12.25 [4] | 3.6L | | | +6 |
| | | Manoel Nunes | | 1400-1200 | 1200-1000 | | (0:12.25) | | | | |
| 5 | 2 | FLAMING NAVY | 4 | 65.8 | 0:11.14 | 0:25.61 | 0:12.32 [5] | 4.88L | | | +1 |
| | | Ben Price | | 1400-1200 | 1200-1000 | | (0:12.32) | | | | |
| 6 | 6 | FAST TEMPO | 2 | 65.5 | 0:11.14 | 0:25.85 | 0:12.18 [8] | 5.12L | : | | +3 |
| | | Alana Livesey | | 1400-1200 | 1200-1000 | | (0:12.18) | | | | |
| 7 | 9 | QUEENOFTHEAIR | 7 | 65.9 | 0:11.24 | 0:25.93 | 0:12.34 [9] | 6.31L | | | +7 |
| | | Rochelle Milnes | | 1000-800 | 1200-1000 | | (0:12.34) | | | | |
| 8 | 7 | GOOD BLOKE | 6 | 65.5 | 0:11.12 | 0:26.08 | 0:12.30 [10] | 6.78L | | | -4 |
| | | Connor Murtagh | | 1400-1200 | 1200-1000 | | (0:12.30) | | | | |
| 9 | 10 | FUTURE COMMAND | 5 | 66.4 | 0:10.95 | 0:25.71 | 0:12.70 [6] | 7.82L | | | -2 |
| | | Kayla Crowther | | 1400-1200 | 1200-1000 | | (0:12.70) | | | | |
| 10 | 3 | ANGEL TORQUE | 10 | 65.7 | 0:11.16 | 0:25.89 | 0:12.91 [7] | 9.21L | | | +7 |
| | | Jacob Opperman | | 1000-800 | 1200-1000 | | (0:12.91) | | | | |

Report Created: Sat 01 March 2025 16:07:33 GMT+11 (Note: Timing is based on positional data)

[] Position in running at each section and finish

-:--.- No data available at this section NA No data available

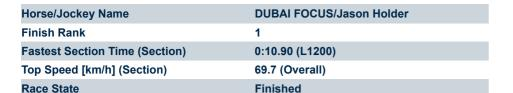
Background shading for fastest section

Saddle cloth number

DNF Did not finish

DNT Did not track







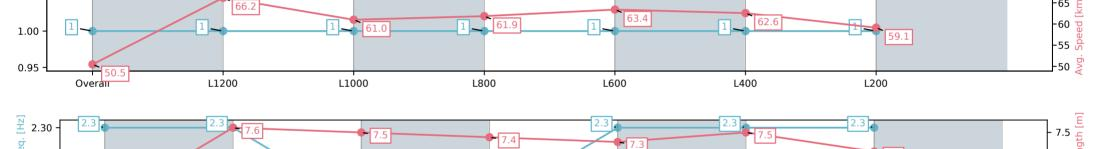
Race 6: SkyCity Handicap - 1400m

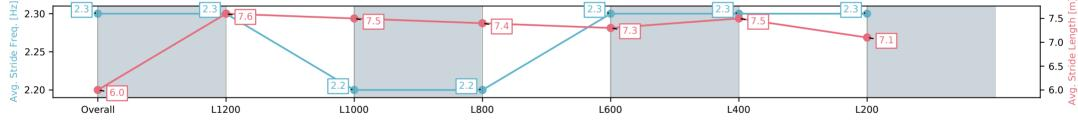
01 March 2025 - 3:23PM



Track Rating: Good 4, Weather: Fine, Rail Position: +6m Entire Sectional 608m

| Section | Overall | L1200 | L1000 | L800 | L600 | L400 | L200 |
|------------------------|-------------------------|-------------------------|-------------------------|-------------------------|-------------------------|-------------------------|-------------------------|
| Section Times | 1:23.92[1] (0:14.24) | 1:09.68[1] (0:10.90) | 0:58.78[1] (0:11.92) | 0:46.86[1] (0:11.65) | 0:35.21[1] (0:11.45) | 0:23.76[1] (0:11.57) | 0:12.18[1] (0:12.18) |
| Average Speed [km/h] | 50.5 | 66.2 | 61.0 | 61.9 | 63.4 | 62.6 | 59.1 |
| Top Speed [km/h] | 69.6 | 69.7 | 63.2 | 64.0 | 64.0 | 63.6 | 61.9 |
| Avg. Dist. to Rail [m] | 2.2 | 1.7 | 1.7 | 1.0 | 1.6 | 2.9 | 3.4 |
| Avg. Stride Freq. [Hz] | 2.3 | 2.3 | 2.2 | 2.2 | 2.3 | 2.3 | 2.3 |
| Avg. Stride Length [m] | 6.0 | 7.6 | 7.5 | 7.4 | 7.3 | 7.5 | 7.1 |





Report Created: Sat 01 March 2025 16:07:35 GMT+11 (Note: Timing is based on positional data)

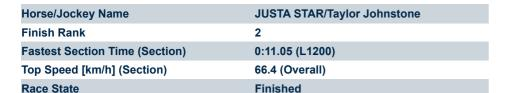
Ranking at each section and finish

:--.- No data available at this section

NA No data available

1.05







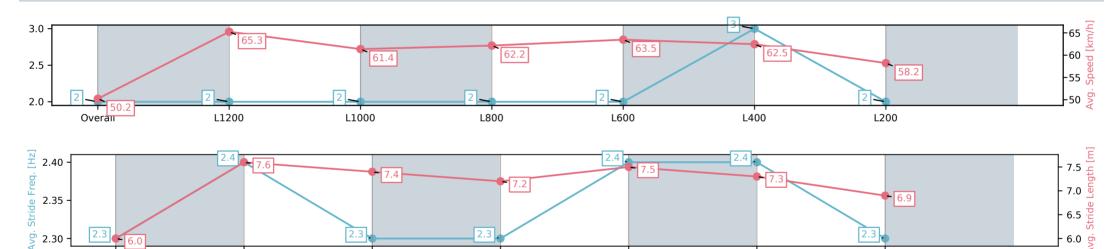
Race 6: SkyCity Handicap - 1400m

01 March 2025 - 3:23PM



Track Rating: Good 4, Weather: Fine, Rail Position: +6m Entire Sectional 608m

| Section | Overall | L1200 | L1000 | L800 | L600 | L400 | L200 |
|------------------------|-------------------------|-------------------------|-------------------------|-------------------------|-------------------------|-------------------------|-------------------------|
| Section Times | 1:24.32[2] (0:14.36) | 1:09.96[2] (0:11.05) | 0:58.91[2] (0:11.79) | 0:47.12[2] (0:11.65) | 0:35.47[2] (0:11.52) | 0:23.95[3] (0:11.60) | 0:12.35[2] (0:12.35) |
| Average Speed [km/h] | 50.2 | 65.3 | 61.4 | 62.2 | 63.5 | 62.5 | 58.2 |
| Top Speed [km/h] | 66.0 | 66.4 | 63.8 | 63.8 | 64.2 | 64.0 | 60.7 |
| Avg. Dist. to Rail [m] | 5.7 | 1.9 | 1.3 | 1.9 | 2.6 | 3.5 | 4.9 |
| Avg. Stride Freq. [Hz] | 2.3 | 2.4 | 2.3 | 2.3 | 2.4 | 2.4 | 2.3 |
| Avg. Stride Length [m] | 6.0 | 7.6 | 7.4 | 7.2 | 7.5 | 7.3 | 6.9 |



L800

L600

L400



L1200

L1000

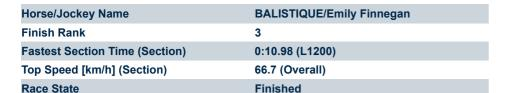
] Ranking at each section and finish

Overall

:--.- No data available at this section

NA No data available







Race 6: SkyCity Handicap - 1400m

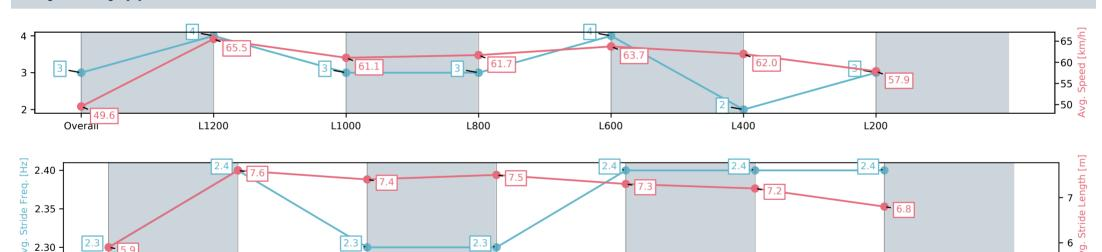
01 March 2025 - 3:23PM



Track Rating: Good 4, Weather: Fine, Rail Position: +6m Entire Sectional 608m

L400

| Section | Overall | L1200 | L1000 | L800 | L600 | L400 | L200 |
|------------------------|-------------------------|-------------------------|-------------------------|-------------------------|-------------------------|-------------------------|-------------------------|
| Section Times | 1:24.45[3] (0:14.53) | 1:09.92[4] (0:10.98) | 0:58.94[3] (0:11.81) | 0:47.13[3] (0:11.67) | 0:35.46[4] (0:11.37) | 0:24.09[2] (0:11.65) | 0:12.44[3] (0:12.44) |
| Average Speed [km/h] | 49.6 | 65.5 | 61.1 | 61.7 | 63.7 | 62.0 | 57.9 |
| Top Speed [km/h] | 65.0 | 66.7 | 63.0 | 62.5 | 64.4 | 63.0 | 60.2 |
| Avg. Dist. to Rail [m] | 1.4 | 0.7 | 0.3 | 0.2 | 1.1 | 1.8 | 3.0 |
| Avg. Stride Freq. [Hz] | 2.3 | 2.4 | 2.3 | 2.3 | 2.4 | 2.4 | 2.4 |
| Avg. Stride Length [m] | 5.9 | 7.6 | 7.4 | 7.5 | 7.3 | 7.2 | 6.8 |



L600

L800



L1200

L1000

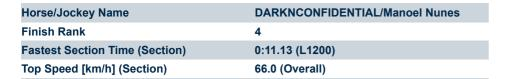
] Ranking at each section and finish

Overall

:--.- No data available at this section

NA No data available







Morphettville Parks SA - Professional

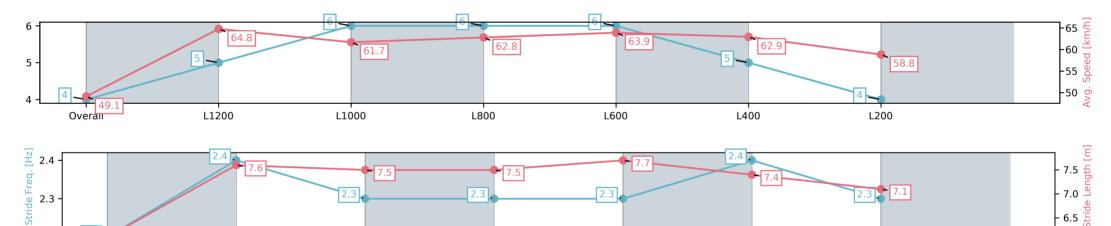
Race 6: SkyCity Handicap - 1400m

01 March 2025 - 3:23PM



Track Rating: Good 4, Weather: Fine, Rail Position: +6m Entire Sectional 608m

| Section | Overall | L1200 | L1000 | L800 | L600 | L400 | L200 |
|------------------------|-------------------------|-------------------------|-------------------------|-------------------------|-------------------------|-------------------------|-------------------------|
| Section Times | 1:24.49[4] (0:14.65) | 1:09.84[5] (0:11.13) | 0:58.71[6] (0:11.86) | 0:46.85[6] (0:11.56) | 0:35.29[6] (0:11.50) | 0:23.79[5] (0:11.54) | 0:12.25[4] (0:12.25) |
| Average Speed [km/h] | 49.1 | 64.8 | 61.7 | 62.8 | 63.9 | 62.9 | 58.8 |
| Top Speed [km/h] | 65.3 | 66.0 | 63.1 | 64.8 | 65.5 | 64.4 | 61.6 |
| Avg. Dist. to Rail [m] | 5.7 | 3.2 | 3.0 | 2.9 | 3.7 | 5.2 | 6.6 |
| Avg. Stride Freq. [Hz] | 2.2 | 2.4 | 2.3 | 2.3 | 2.3 | 2.4 | 2.3 |
| Avg. Stride Length [m] | 6.1 | 7.6 | 7.5 | 7.5 | 7.7 | 7.4 | 7.1 |



L600

L400

L800



L1200

L1000

[] Ranking at each section and finish

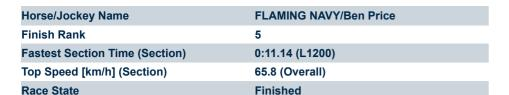
:--.- No data available at this section

Overall

NA No data available

Race State







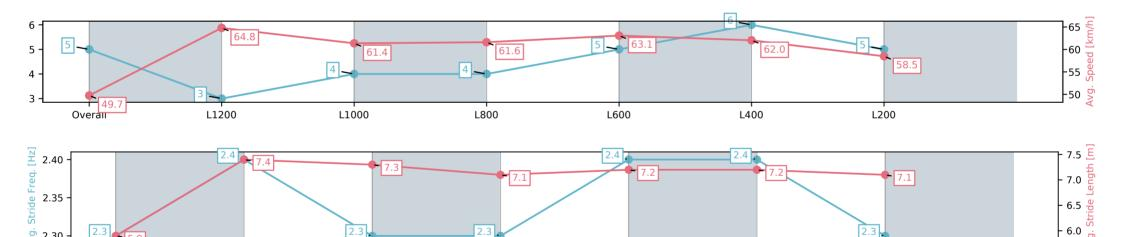
Race 6: SkyCity Handicap - 1400m

01 March 2025 - 3:23PM



Track Rating: Good 4, Weather: Fine, Rail Position: +6m Entire Sectional 608m

| Section | Overall | L1200 | L1000 | L800 | L600 | L400 | L200 |
|------------------------|-------------------------|-------------------------|-------------------------|-------------------------|-------------------------|-------------------------|-------------------------|
| Section Times | 1:24.70[5] (0:14.47) | 1:10.23[3] (0:11.14) | 0:59.09[4] (0:11.83) | 0:47.26[4] (0:11.74) | 0:35.52[5] (0:11.54) | 0:23.98[6] (0:11.66) | 0:12.32[5] (0:12.32) |
| Average Speed [km/h] | 49.7 | 64.8 | 61.4 | 61.6 | 63.1 | 62.0 | 58.5 |
| Top Speed [km/h] | 63.8 | 65.8 | 63.7 | 63.3 | 63.7 | 63.1 | 61.3 |
| Avg. Dist. to Rail [m] | 3.4 | 2.2 | 1.9 | 1.9 | 2.0 | 2.8 | 3.8 |
| Avg. Stride Freq. [Hz] | 2.3 | 2.4 | 2.3 | 2.3 | 2.4 | 2.4 | 2.3 |
| Avg. Stride Length [m] | 5.9 | 7.4 | 7.3 | 7.1 | 7.2 | 7.2 | 7.1 |



L600

L400

L800



L1200

L1000

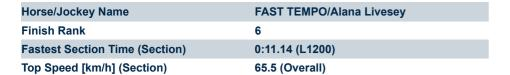
] Ranking at each section and finish

Overall

:--.- No data available at this section

NA No data available







Morphettville Parks SA - Professional

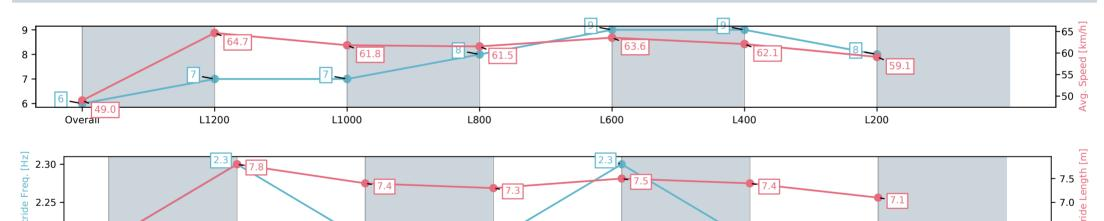
Race 6: SkyCity Handicap - 1400m

01 March 2025 - 3:23PM



Track Rating: Good 4, Weather: Fine, Rail Position: +6m Entire Sectional 608m

| Section | Overall | L1200 | L1000 | L800 | L600 | L400 | L200 |
|------------------------|-------------------------|-------------------------|-------------------------|-------------------------|-------------------------|-------------------------|-------------------------|
| Section Times | 1:24.74[6] (0:14.71) | 1:10.03[7] (0:11.14) | 0:58.89[7] (0:11.81) | 0:47.08[8] (0:11.75) | 0:35.33[9] (0:11.46) | 0:23.87[9] (0:11.69) | 0:12.18[8] (0:12.18) |
| Average Speed [km/h] | 49.0 | 64.7 | 61.8 | 61.5 | 63.6 | 62.1 | 59.1 |
| Top Speed [km/h] | 63.8 | 65.5 | 64.7 | 62.9 | 64.5 | 63.2 | 61.0 |
| Avg. Dist. to Rail [m] | 2.3 | 2.1 | 2.5 | 1.9 | 2.2 | 4.2 | 5.5 |
| Avg. Stride Freq. [Hz] | 2.2 | 2.3 | 2.2 | 2.2 | 2.3 | 2.2 | 2.2 |
| Avg. Stride Length [m] | 6.2 | 7.8 | 7.4 | 7.3 | 7.5 | 7.4 | 7.1 |



L600

L400

L800



L1200

L1000

] Ranking at each section and finish

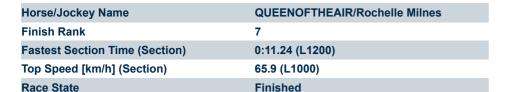
Overall

:--.- No data available at this section

NA No data available

Race State







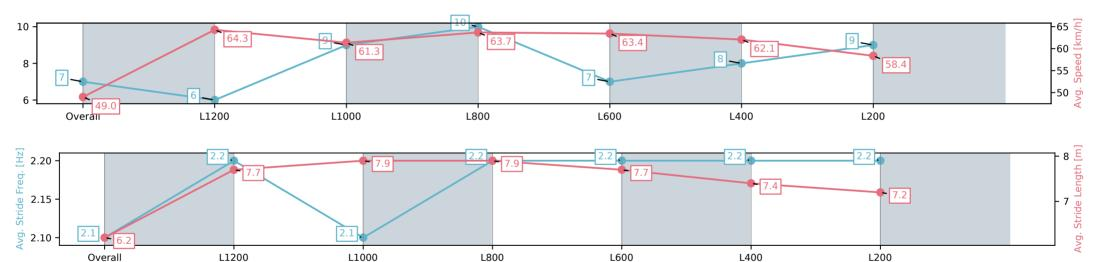
Race 6: SkyCity Handicap - 1400m

01 March 2025 - 3:23PM



Track Rating: Good 4, Weather: Fine, Rail Position: +6m Entire Sectional 608m

| Section | Overall | L1200 | L1000 | L800 | L600 | L400 | L200 |
|------------------------|-------------------------|-------------------------|-------------------------|--------------------------|-------------------------|-------------------------|-------------------------|
| Section Times | 1:24.93[7] (0:14.69) | 1:10.24[6] (0:11.24) | 0:59.00[9] (0:11.93) | 0:47.07[10] (0:11.44) | 0:35.63[7] (0:11.56) | 0:24.06[8] (0:11.72) | 0:12.34[9] (0:12.34) |
| Average Speed [km/h] | 49.0 | 64.3 | 61.3 | 63.7 | 63.4 | 62.1 | 58.4 |
| Top Speed [km/h] | 64.6 | 64.6 | 63.5 | 65.9 | 63.9 | 63.4 | 60.8 |
| Avg. Dist. to Rail [m] | 5.2 | 3.1 | 3.4 | 3.9 | 3.4 | 5.9 | 8.0 |
| Avg. Stride Freq. [Hz] | 2.1 | 2.2 | 2.1 | 2.2 | 2.2 | 2.2 | 2.2 |
| Avg. Stride Length [m] | 6.2 | 7.7 | 7.9 | 7.9 | 7.7 | 7.4 | 7.2 |



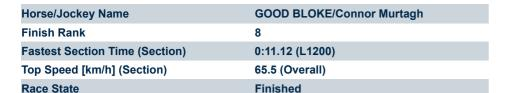


] Ranking at each section and finish

:--.- No data available at this section

NA No data available







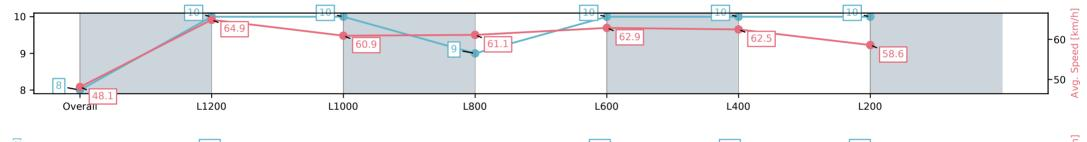
Race 6: SkyCity Handicap - 1400m

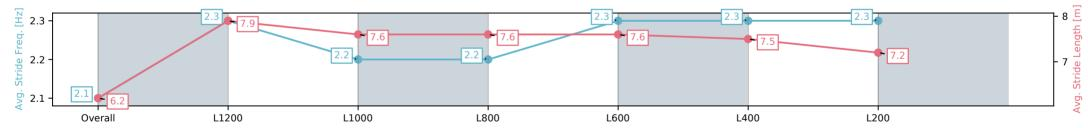
01 March 2025 - 3:23PM



Track Rating: Good 4, Weather: Fine, Rail Position: +6m Entire Sectional 608m

| Section | Overall | L1200 | L1000 | L800 | L600 | L400 | L200 |
|------------------------|-------------------------|--------------------------|--------------------------|-------------------------|--------------------------|--------------------------|--------------------------|
| Section Times | 1:25.00[8] (0:14.96) | 1:10.04[10] (0:11.12) | 0:58.92[10] (0:11.78) | 0:47.14[9] (0:11.76) | 0:35.38[10] (0:11.54) | 0:23.84[10] (0:11.54) | 0:12.30[10] (0:12.30) |
| Average Speed [km/h] | 48.1 | 64.9 | 60.9 | 61.1 | 62.9 | 62.5 | 58.6 |
| Top Speed [km/h] | 65.5 | 65.3 | 64.6 | 62.5 | 63.4 | 63.6 | 61.2 |
| Avg. Dist. to Rail [m] | 3.5 | 1.0 | 0.7 | 0.5 | 0.9 | 1.9 | 2.8 |
| Avg. Stride Freq. [Hz] | 2.1 | 2.3 | 2.2 | 2.2 | 2.3 | 2.3 | 2.3 |
| Avg. Stride Length [m] | 6.2 | 7.9 | 7.6 | 7.6 | 7.6 | 7.5 | 7.2 |





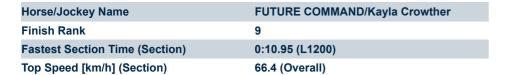
Report Created: Sat 01 March 2025 16:07:41 GMT+11 (Note: Timing is based on positional data)

[] Ranking at each section and finish

:--.- No data available at this section

NA No data available







Morphettville Parks SA - Professional

Race 6: SkyCity Handicap - 1400m

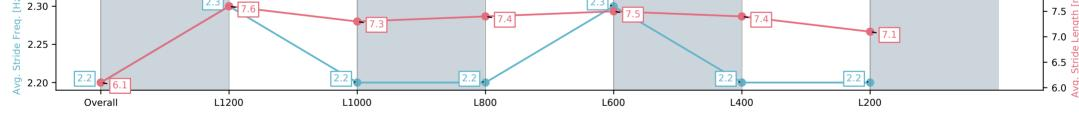
01 March 2025 - 3:23PM



Track Rating: Good 4, Weather: Fine, Rail Position: +6m Entire Sectional 608m

| Section | Overall | L1200 | L1000 | L800 | L600 | L400 | L200 |
|------------------------|-------------------------|-------------------------|-------------------------|-------------------------|-------------------------|-------------------------|-------------------------|
| Section Times | 1:25.17[9] (0:14.76) | 1:10.41[9] (0:10.95) | 0:59.46[5] (0:11.90) | 0:47.56[5] (0:11.70) | 0:35.86[8] (0:11.43) | 0:24.43[7] (0:11.73) | 0:12.70[6] (0:12.70) |
| Average Speed [km/h] | 48.8 | 65.8 | 61.0 | 61.6 | 63.4 | 61.5 | 56.7 |
| Top Speed [km/h] | 66.4 | 66.3 | 64.2 | 62.8 | 63.8 | 63.4 | 59.5 |
| Avg. Dist. to Rail [m] | 3.6 | 1.4 | 1.4 | 0.9 | 0.9 | 0.9 | 1.0 |
| Avg. Stride Freq. [Hz] | 2.2 | 2.3 | 2.2 | 2.2 | 2.3 | 2.2 | 2.2 |
| Avg. Stride Length [m] | 6.1 | 7.6 | 7.3 | 7.4 | 7.5 | 7.4 | 7.1 |







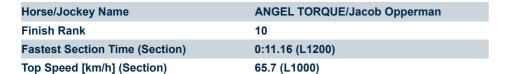
[] Ranking at each section and finish

:--.- No data available at this section

NA No data available

Race State







Morphettville Parks SA - Professional

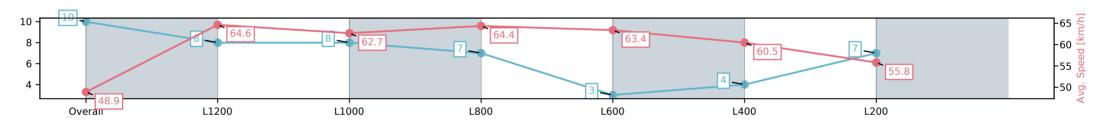
Race 6: SkyCity Handicap - 1400m

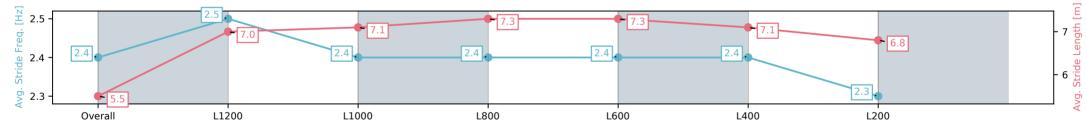
01 March 2025 - 3:23PM



Track Rating: Good 4, Weather: Fine, Rail Position: +6m Entire Sectional 608m

| Section | Overall | L1200 | L1000 | L800 | L600 | L400 | L200 |
|------------------------|--------------------------|-------------------------|-------------------------|-------------------------|-------------------------|-------------------------|-------------------------|
| Section Times | 1:25.39[10] (0:14.73) | 1:10.66[8] (0:11.16) | 0:59.50[8] (0:11.75) | 0:47.75[7] (0:11.25) | 0:36.50[3] (0:11.57) | 0:24.92[4] (0:12.01) | 0:12.91[7] (0:12.91) |
| Average Speed [km/h] | 48.9 | 64.6 | 62.7 | 64.4 | 63.4 | 60.5 | 55.8 |
| Top Speed [km/h] | 65.4 | 65.5 | 64.8 | 65.7 | 64.5 | 61.9 | 58.9 |
| Avg. Dist. to Rail [m] | 6.7 | 3.9 | 4.2 | 2.8 | 3.4 | 5.0 | 6.2 |
| Avg. Stride Freq. [Hz] | 2.4 | 2.5 | 2.4 | 2.4 | 2.4 | 2.4 | 2.3 |
| Avg. Stride Length [m] | 5.5 | 7.0 | 7.1 | 7.3 | 7.3 | 7.1 | 6.8 |







] Ranking at each section and finish

:--.- No data available at this section

NA No data available

Race State

