Morphettville Parks SA



01 March 2025 - 12:29PM

Track Rating: Good 4, Weather: Fine, Rail Position: +6m Entire Sectional 608m



Section Field Time	es						Overall 1:23.13 (0:14.06)	L1200 1:09.07 (0:10.56)	L1000 0:58.51 (0:11.03)	L800 0:47.48 (0:11.45)	L600 0:36.03 (0:11.61)	L400 0:24.43 (0:11.99)	
Position	#	Horse/Jockey	Barrier	Top Speed [km/h]	Fastest Section	First 400m							Distance Travelled From Winner [m]
1	6	SYNCHRO	1	68.7	0:10.63	0:24.91	1:23.13	1:08.85 [4]	0:58.22 [4]	0:47.17 [3]	0:35.76 [3]	0:24.21 [3]	
		Todd Pannell		1400-1200	1200-1000		(0:14.28)	(0:10.63)	(0:11.05)	(0:11.41)	(0:11.55)	(0:11.78)	
2	4	PIRATE	2	69.4	0:10.49	0:24.61	1:23.77	1:09.65 [2]	0:59.16 [1]	0:48.13 [1]	0:36.68 [1]	0:25.07 [1]	-3
		Kayla Crowther		1400-1200	1200-1000		(0:14.12)	(0:10.49)	(0:11.03)	(0:11.45)	(0:11.61)	(0:11.99)	
3	1	COLLATED	8	68.1	0:10.68	0:25.14	1:24.24	1:09.78 [7]	0:59.10 [5]	0:48.04 [5]	0:36.79 [5]	0:25.10 [4]	+1
		Jessica Tzaferis		1400-1200	1200-1000		(0:14.46)	(0:10.68)	(0:11.06)	(0:11.25)	(0:11.69)	(0:12.17)	
4	7	WICKED WISH	6	66.7	0:10.90	0:25.36	1:24.87	1:10.41 [8]	0:59.51 [8]	0:48.15 [9]	0:36.70 [9]	0:24.93 [9]	+5
		Stacey Metcalfe		1400-1200	1200-1000		(0:14.46)	(0:10.90)	(0:11.36)	(0:11.45)	(0:11.77)	(0:12.05)	
5	5	ST JOHNS ROW	4	69.1	0:10.69	0:24.86	1:24.89	1:10.72 [3]	1:00.03 [3]	0:48.82 [4]	0:37.45 [4]	0:25.67 [5]	+6
		Jason Holder		1400-1200	1200-1000		(0:14.17)	(0:10.69)	(0:11.21)	(0:11.37)	(0:11.78)	(0:12.46)	
6	11	HOT STRUT	3	67.9	0:10.81	0:25.19	1:24.91	1:10.53 [6]	0:59.72 [7]	0:48.52 [6]	0:37.25 [6]	0:25.47 [6]	+5
		Jacob Opperman		1400-1200	1200-1000		(0:14.38)	(0:10.81)	(0:11.20)	(0:11.27)	(0:11.78)	(0:12.34)	
7	2	LORD VALEN	9	68.5	0:10.74	0:25.38	1:24.95	1:10.31 [9]	0:59.57 [9]	0:48.43 [8]	0:37.20 [7]	0:25.48 [7]	+7
		Taylor Johnstone		1400-1200	1200-1000		(0:14.64)	(0:10.74)	(0:11.14)	(0:11.23)	(0:11.72)	(0:12.15)	
8	12	TAKEN ON FAITH	11	66.5	0:10.84	0:25.77	1:25.11	1:10.18 [11]	0:59.34 [11]	0:47.92 [11]	0:36.49 [11]	0:24.83 [11]	+2
		Rochelle Milnes		1400-1200	1200-1000		(0:14.93)	(0:10.84)	(0:11.42)	(0:11.43)	(0:11.66)	(0:12.03)	
9	9	BROADWAY DANCER	7	69.5	0:10.61	0:24.67	1:25.19	1:11.13 [1]	1:00.52 [2]	0:49.40 [2]	0:37.97 [2]	0:26.28 [2]	+3
		Connor Murtagh		1400-1200	1200-1000		(0:14.06)	(0:10.61)	(0:11.12)	(0:11.43)	(0:11.69)	(0:12.63)	
10	13	TRUPTICON	10	68.9	0:10.78	0:25.68	1:25.47	1:10.57 [10]	0:59.79 [10]	0:48.46 [10]	0:37.16 [10]	0:25.36 [10]	+0
		Alan Lai		1400-1200	1200-1000		(0:14.90)	(0:10.78)	(0:11.33)	(0:11.30)	(0:11.80)	(0:12.21)	

Scratched: Ludo (#3), Galpin (#10)

Report Created: Sat 01 March 2025 13:22:39 GMT+11 (Note: Timing is based on positional data)

[] Position in running at each section and finish

RACINGSA

-:--.- No data available at this section NA No data available

Background shading for fastest section

Saddle cloth number

DNF Did not finish

DNT Did not track



Page 1/15



Morphettville Parks SA

Race 1: Sportsbet Maiden Plate - 1400m

01 March 2025 - 12:29PM

Track Rating: Good 4, Weather: Fine, Rail Position: +6m Entire Sectional 608m



Section Field Time	es						Overall 1:23.13 (0:14.06)	L1200 1:09.07 (0:10.56)	L1000 0:58.51 (0:11.03)	L800 0:47.48 (0:11.45)	L600 0:36.03 (0:11.61)	L400 0:24.43 (0:11.99)		
Position	#	Horse/Jockey	Barrier	Top Speed [km/h]	Fastest Section	First 400m	, ,	, ,	, ,	,	, ,	, ,	Distar Travelled Winner	From
11	8	ANDOR	5	68.3	0:10.78	0:25.15	1:25.70	1:11.33 [5]	1:00.55 [6]	0:49.29 [7]	0:37.93 [8]	0:25.83 [8]	+9	
		Justin Potter		1400-1200	1200-1000		(0:14.37)	(0:10.78)	(0:11.26)	(0:11.36)	(0:12.10)	(0:12.50)		

Scratched: Ludo (#3), Galpin (#10)

Report Created: Sat 01 March 2025 13:22:39 GMT+11 (Note: Timing is based on positional data)

[] Position in running at each section and finish

-:--.- No data available at this section NA No data available

No data available
Background shading for fastest section

Saddle cloth number

DNF Did not finish

DNT Did not track



Morphettville Parks SA



01 March 2025 - 12:29PM

Track Rating: Good 4, Weather: Fine, Rail Position: +6m Entire Sectional 608m



Section Field Times

RACINGSA

L200

0:12.44 (0:12.44)

							(0.12.44)				
Position	#	Horse/Jockey	Barrier	Top Speed [km/h]	Fastest Section	First 400m		Margin			Distance Travelled From Winner [m]
1	6	SYNCHRO	1	68.7	0:10.63	0:24.91	0:12.43 [2]	1:23.13			
		Todd Pannell		1400-1200	1200-1000		(0:12.43)				
2	4	PIRATE	2	69.4	0:10.49	0:24.61	0:13.08 [1]	4.05L			-3
		Kayla Crowther		1400-1200	1200-1000		(0:13.08)				
3	1	COLLATED	8	68.1	0:10.68	0:25.14	0:12.93 [3]	7.0L			+1
		Jessica Tzaferis		1400-1200	1200-1000		(0:12.93)				
4	7	WICKED WISH	6	66.7	0:10.90	0:25.36	0:12.88 [8]	11.03L			+5
		Stacey Metcalfe		1400-1200	1200-1000		(0:12.88)				
5	5	ST JOHNS ROW	4	69.1	0:10.69	0:24.86	0:13.21 [6]	11.1L			+6
		Jason Holder		1400-1200	1200-1000		(0:13.21)				
6	11	HOT STRUT	3	67.9	0:10.81	0:25.19	0:13.13 [7]	11.24L			+5
		Jacob Opperman		1400-1200	1200-1000		(0:13.13)				
7	2	LORD VALEN	9	68.5	0:10.74	0:25.38	0:13.33 [5]	11.53L			+7
		Taylor Johnstone		1400-1200	1200-1000		(0:13.33)				
8	12	TAKEN ON FAITH	11	66.5	0:10.84	0:25.77	0:12.80 [9]	12.51L			+2
		Rochelle Milnes		1400-1200	1200-1000		(0:12.80)				
9	9	BROADWAY DANCER	7	69.5	0:10.61	0:24.67	0:13.65 [4]	13.02L			+3
		Connor Murtagh		1400-1200	1200-1000		(0:13.65)				
10	13	TRUPTICON	10	68.9	0:10.78	0:25.68	0:13.15 [10]	14.79L			+0
		Alan Lai		1400-1200	1200-1000		(0:13.15)				

Scratched: Ludo (#3), Galpin (#10)

Report Created: Sat 01 March 2025 13:22:39 GMT+11 (Note: Timing is based on positional data)

[] Position in running at each section and finish ----- No data available at this section

-:-.- No data available at this secNA No data available

No data available Background shading for fastest section # Saddle cloth number

DNF Did not finish

DNT Did not track



Page 3/15



RACINGSA

Morphettville Parks SA

Race 1: Sportsbet Maiden Plate - 1400m

01 March 2025 - 12:29PM

Track Rating: Good 4, Weather: Fine, Rail Position: +6m Entire Sectional 608m



Section **Field Times** L200

0:12.44

(0:12.44)

Position	#	Horse/Jockey	Barrier	Top Speed [km/h]	Fastest Section	First 400m	(6112111)	Margin			Distance Travelled From Winner [m]
11	8	ANDOR	5	68.3	0:10.78	0:25.15	0:13.33 [11]	16.23L			+9
		Justin Potter		1400-1200	1200-1000		(0:13.33)				

Scratched: Ludo (#3), Galpin (#10)

Report Created: Sat 01 March 2025 13:22:39 GMT+11 (Note: Timing is based on positional data)

Position in running at each section and finish

Background shading for fastest section

-:--- No data available at this section No data available

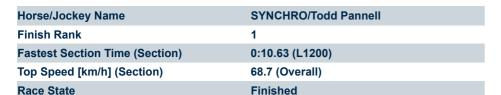
NA

DNF Did not finish **DNT** Did not track

Saddle cloth number



Page 4/15





Race 1: Sportsbet Maiden Plate - 1400m

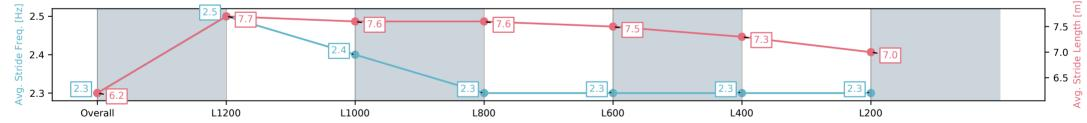
01 March 2025 - 12:29PM



Track Rating: Good 4, Weather: Fine, Rail Position: +6m Entire Sectional 608m

Section	Overall	L1200	L1000	L800	L600	L400	L200
Section Times	1:23.13[1] (0:14.28)	1:08.85[4] (0:10.63)	0:58.22[4] (0:11.05)	0:47.17[3] (0:11.41)	0:35.76[3] (0:11.55)	0:24.21[3] (0:11.78)	0:12.43[2] (0:12.43)
Average Speed [km/h]	50.5	67.7	65.6	63.1	62.5	61.2	57.9
Top Speed [km/h]	67.0	68.7	66.7	65.1	63.7	63.1	60.5
Avg. Dist. to Rail [m]	1.6	1.1	1.0	0.5	0.4	1.0	1.1
Avg. Stride Freq. [Hz]	2.3	2.5	2.4	2.3	2.3	2.3	2.3
Avg. Stride Length [m]	6.2	7.7	7.6	7.6	7.5	7.3	7.0



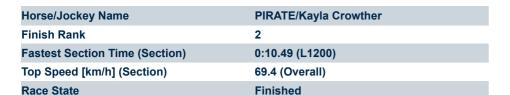


Report Created: Sat 01 March 2025 13:22:42 GMT+11 (Note: Timing is based on positional data)

Ranking at each section and finish

:--.- No data available at this section







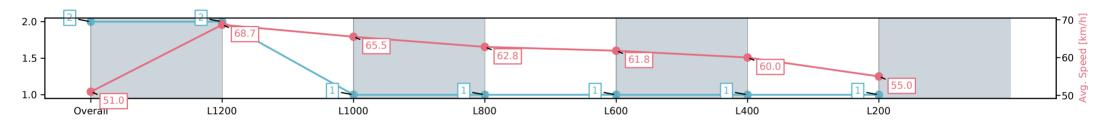
Race 1: Sportsbet Maiden Plate - 1400m

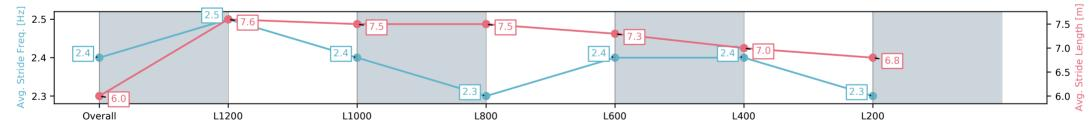
01 March 2025 - 12:29PM



Track Rating: Good 4, Weather: Fine, Rail Position: +6m Entire Sectional 608m

Section	Overall	L1200	L1000	L800	L600	L400	L200
Section Times	1:23.77[2] (0:14.12)	1:09.65[2] (0:10.49)	0:59.16[1] (0:11.03)	0:48.13[1] (0:11.45)	0:36.68[1] (0:11.61)	0:25.07[1] (0:11.99)	0:13.08[1] (0:13.08)
Average Speed [km/h]	51.0	68.7	65.5	62.8	61.8	60.0	55.0
Top Speed [km/h]	68.2	69.4	67.6	64.2	62.3	62.0	58.2
Avg. Dist. to Rail [m]	2.5	1.2	0.4	0.2	0.3	0.3	0.5
Avg. Stride Freq. [Hz]	2.4	2.5	2.4	2.3	2.4	2.4	2.3
Avg. Stride Length [m]	6.0	7.6	7.5	7.5	7.3	7.0	6.8



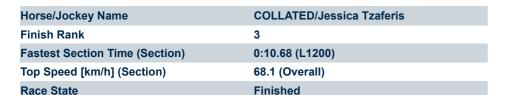


Report Created: Sat 01 March 2025 13:22:42 GMT+11 (Note: Timing is based on positional data)

] Ranking at each section and finish

:--.- No data available at this section







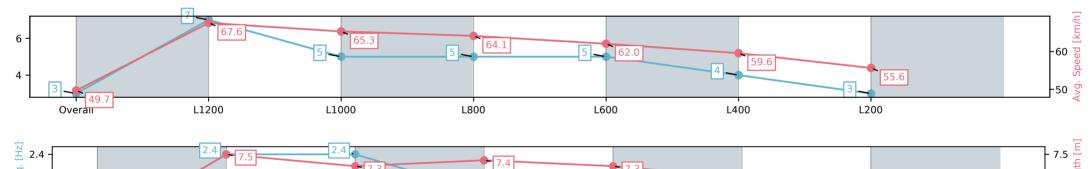
Race 1: Sportsbet Maiden Plate - 1400m

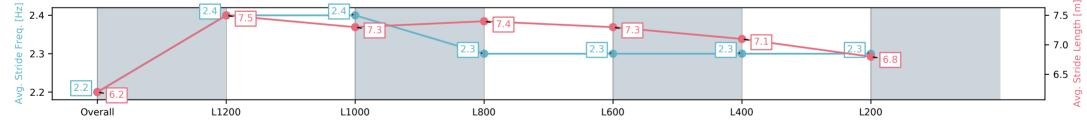
01 March 2025 - 12:29PM



Track Rating: Good 4, Weather: Fine, Rail Position: +6m Entire Sectional 608m

Section	Overall	L1200	L1000	L800	L600	L400	L200
Section Times	1:24.24[3] (0:14.46)	1:09.78[7] (0:10.68)	0:59.10[5] (0:11.06)	0:48.04[5] (0:11.25)	0:36.79[5] (0:11.69)	0:25.10[4] (0:12.17)	0:12.93[3] (0:12.93)
Average Speed [km/h]	49.7	67.6	65.3	64.1	62.0	59.6	55.6
Top Speed [km/h]	66.7	68.1	66.1	65.1	62.9	61.0	58.7
Avg. Dist. to Rail [m]	5.1	1.1	1.0	0.8	1.3	4.3	4.1
Avg. Stride Freq. [Hz]	2.2	2.4	2.4	2.3	2.3	2.3	2.3
Avg. Stride Length [m]	6.2	7.5	7.3	7.4	7.3	7.1	6.8



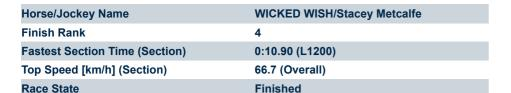




] Ranking at each section and finish

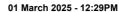
:--.- No data available at this section







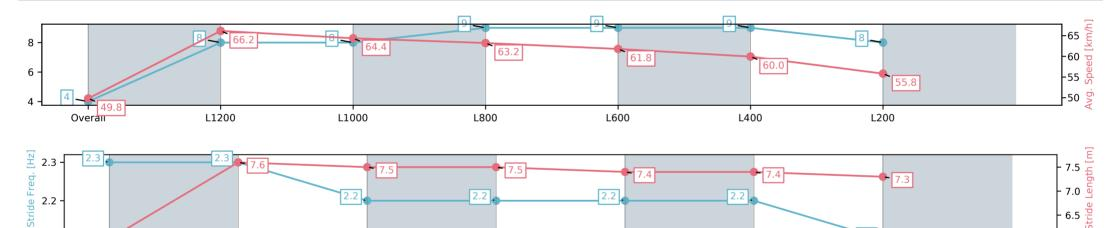
Race 1: Sportsbet Maiden Plate - 1400m





Track Rating: Good 4, Weather: Fine, Rail Position: +6m Entire Sectional 608m

Section	Overall	L1200	L1000	L800	L600	L400	L200
Section Times	1:24.87[4] (0:14.46)	1:10.41[8] (0:10.90)	0:59.51[8] (0:11.36)	0:48.15[9] (0:11.45)	0:36.70[9] (0:11.77)	0:24.93[9] (0:12.05)	0:12.88[8] (0:12.88)
Average Speed [km/h]	49.8	66.2	64.4	63.2	61.8	60.0	55.8
Top Speed [km/h]	64.3	66.7	66.0	63.9	62.4	60.7	57.8
Avg. Dist. to Rail [m]	5.6	3.6	3.0	2.2	1.9	1.9	1.7
Avg. Stride Freq. [Hz]	2.3	2.3	2.2	2.2	2.2	2.2	2.1
Avg. Stride Length [m]	6.0	7.6	7.5	7.5	7.4	7.4	7.3



L600

L800



L1200

L1000

[] Ranking at each section and finish

:--.- No data available at this section

Overall

NA No data available

2.1

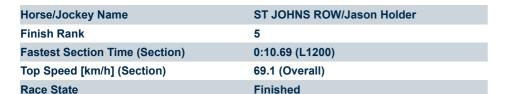


2.1

L200

L400

6.0 6





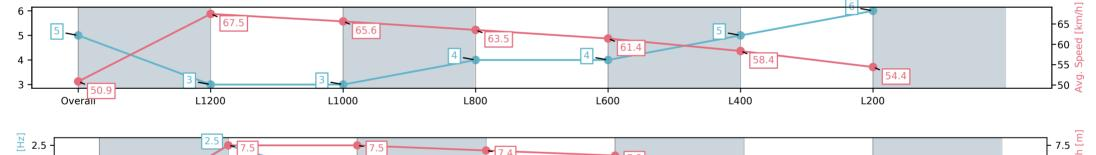
Race 1: Sportsbet Maiden Plate - 1400m

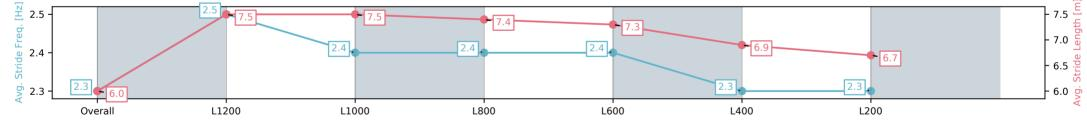
01 March 2025 - 12:29PM



Track Rating: Good 4, Weather: Fine, Rail Position: +6m Entire Sectional 608m

Section	Overall	L1200	L1000	L800	L600	L400	L200
Section Times	1:24.89[5] (0:14.17)	1:10.72[3] (0:10.69)	1:00.03[3] (0:11.21)	0:48.82[4] (0:11.37)	0:37.45[4] (0:11.78)	0:25.67[5] (0:12.46)	0:13.21[6] (0:13.21)
Average Speed [km/h]	50.9	67.5	65.6	63.5	61.4	58.4	54.4
Top Speed [km/h]	66.8	69.1	66.7	64.9	62.4	59.7	56.8
Avg. Dist. to Rail [m]	5.6	4.4	3.8	2.4	1.1	4.5	3.9
Avg. Stride Freq. [Hz]	2.3	2.5	2.4	2.4	2.4	2.3	2.3
Avg. Stride Length [m]	6.0	7.5	7.5	7.4	7.3	6.9	6.7



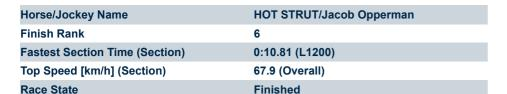




] Ranking at each section and finish

:--.- No data available at this section







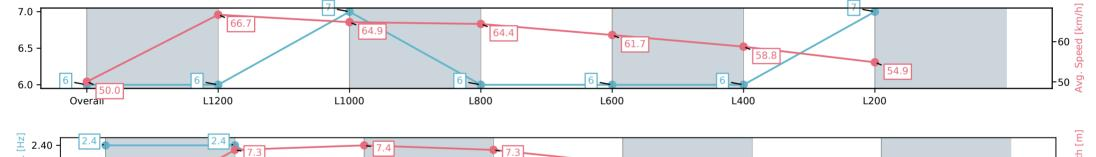
Race 1: Sportsbet Maiden Plate - 1400m

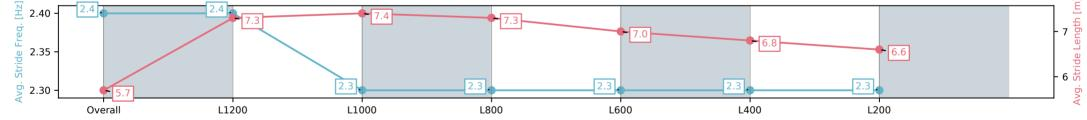
01 March 2025 - 12:29PM



Track Rating: Good 4, Weather: Fine, Rail Position: +6m Entire Sectional 608m

Section	Overall	L1200	L1000	L800	L600	L400	L200
Section Times	1:24.91[6] (0:14.38)	1:10.53[6] (0:10.81)	0:59.72[7] (0:11.20)	0:48.52[6] (0:11.27)	0:37.25[6] (0:11.78)	0:25.47[6] (0:12.34)	0:13.13[7] (0:13.13)
Average Speed [km/h]	50.0	66.7	64.9	64.4	61.7	58.8	54.9
Top Speed [km/h]	65.8	67.9	66.3	65.6	62.7	60.9	57.8
Avg. Dist. to Rail [m]	3.1	2.3	1.9	1.8	1.9	4.4	5.3
Avg. Stride Freq. [Hz]	2.4	2.4	2.3	2.3	2.3	2.3	2.3
Avg. Stride Length [m]	5.7	7.3	7.4	7.3	7.0	6.8	6.6



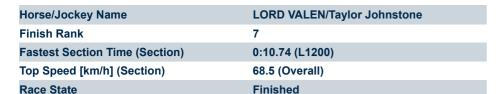




] Ranking at each section and finish

:--.- No data available at this section







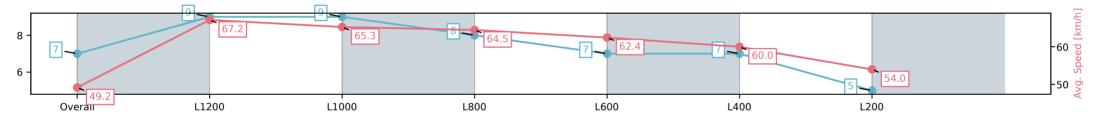
Race 1: Sportsbet Maiden Plate - 1400m

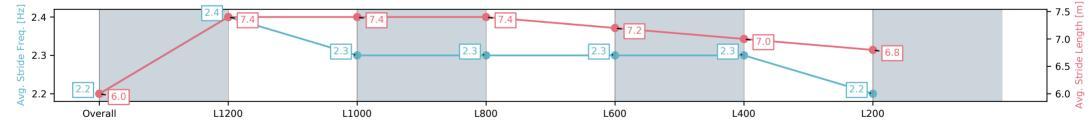
01 March 2025 - 12:29PM



Track Rating: Good 4, Weather: Fine, Rail Position: +6m Entire Sectional 608m

Section	Overall	L1200	L1000	L800	L600	L400	L200
Section Times	1:24.95[7] (0:14.64)	1:10.31[9] (0:10.74)	0:59.57[9] (0:11.14)	0:48.43[8] (0:11.23)	0:37.20[7] (0:11.72)	0:25.48[7] (0:12.15)	0:13.33[5] (0:13.33)
Average Speed [km/h]	49.2	67.2	65.3	64.5	62.4	60.0	54.0
Top Speed [km/h]	63.9	68.5	66.4	64.9	63.5	61.6	58.2
Avg. Dist. to Rail [m]	7.5	2.5	2.0	1.8	3.0	7.0	7.1
Avg. Stride Freq. [Hz]	2.2	2.4	2.3	2.3	2.3	2.3	2.2
Avg. Stride Length [m]	6.0	7.4	7.4	7.4	7.2	7.0	6.8



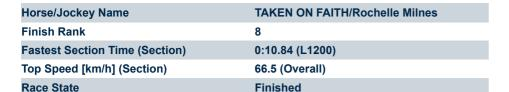


Report Created: Sat 01 March 2025 13:22:47 GMT+11 (Note: Timing is based on positional data)

] Ranking at each section and finish

:--.- No data available at this section







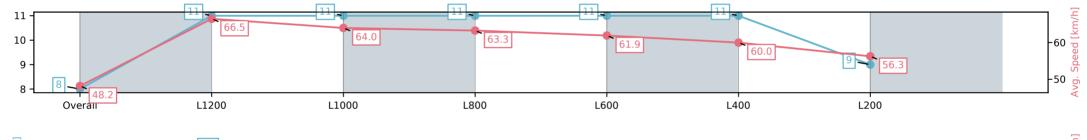
Race 1: Sportsbet Maiden Plate - 1400m

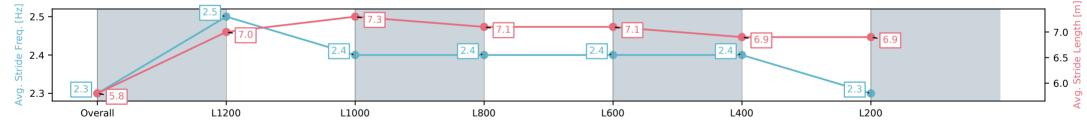
01 March 2025 - 12:29PM



Track Rating: Good 4, Weather: Fine, Rail Position: +6m Entire Sectional 608m

Section	Overall	L1200	L1000	L800	L600	L400	L200
Section Times	1:25.11[8] (0:14.93)	1:10.18[11] (0:10.84)	0:59.34[11] (0:11.42)	0:47.92[11] (0:11.43)	0:36.49[11] (0:11.66)	0:24.83[11] (0:12.03)	0:12.80[9] (0:12.80)
Average Speed [km/h]	48.2	66.5	64.0	63.3	61.9	60.0	56.3
Top Speed [km/h]	63.4	66.5	65.6	65.0	62.2	60.7	59.5
Avg. Dist. to Rail [m]	9.8	3.1	2.8	2.7	0.5	2.1	3.0
Avg. Stride Freq. [Hz]	2.3	2.5	2.4	2.4	2.4	2.4	2.3
Avg. Stride Length [m]	5.8	7.0	7.3	7.1	7.1	6.9	6.9



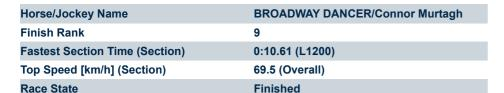


Report Created: Sat 01 March 2025 13:22:48 GMT+11 (Note: Timing is based on positional data)

Ranking at each section and finish

:--.- No data available at this section







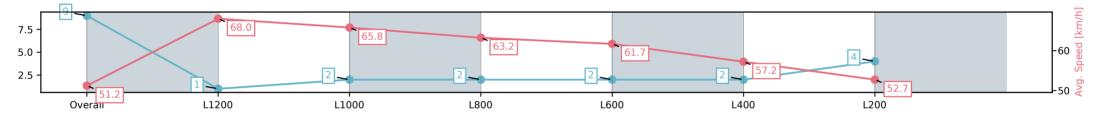
Race 1: Sportsbet Maiden Plate - 1400m

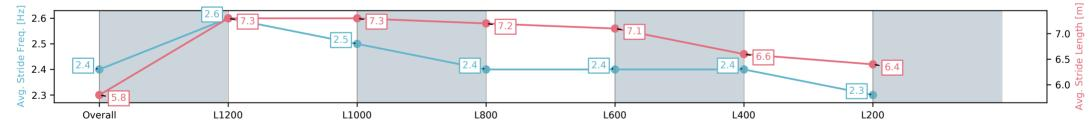
01 March 2025 - 12:29PM



Track Rating: Good 4, Weather: Fine, Rail Position: +6m Entire Sectional 608m

Section	Overall	L1200	L1000	L800	L600	L400	L200
Section Times	1:25.19[9] (0:14.06)	1:11.13[1] (0:10.61)	1:00.52[2] (0:11.12)	0:49.40[2] (0:11.43)	0:37.97[2] (0:11.69)	0:26.28[2] (0:12.63)	0:13.65[4] (0:13.65)
Average Speed [km/h]	51.2	68.0	65.8	63.2	61.7	57.2	52.7
Top Speed [km/h]	67.8	69.5	67.4	64.8	62.5	60.1	55.8
Avg. Dist. to Rail [m]	6.7	3.7	3.3	2.5	0.6	3.0	3.5
Avg. Stride Freq. [Hz]	2.4	2.6	2.5	2.4	2.4	2.4	2.3
Avg. Stride Length [m]	5.8	7.3	7.3	7.2	7.1	6.6	6.4



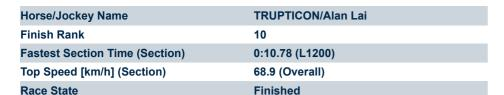


Report Created: Sat 01 March 2025 13:22:49 GMT+11 (Note: Timing is based on positional data)

] Ranking at each section and finish

:--.- No data available at this section







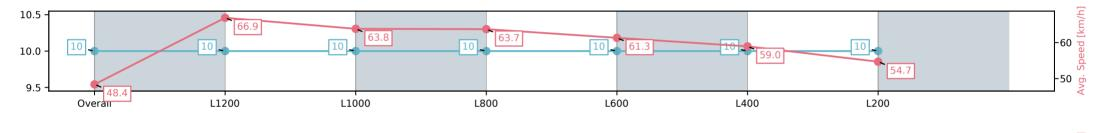
Race 1: Sportsbet Maiden Plate - 1400m

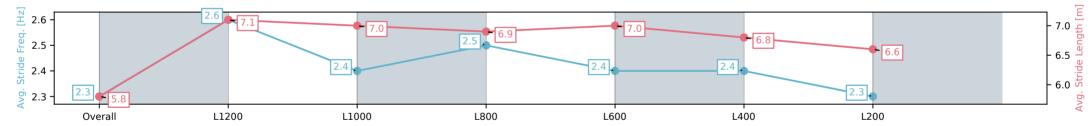
01 March 2025 - 12:29PM



Track Rating: Good 4, Weather: Fine, Rail Position: +6m Entire Sectional 608m

Section	Overall	L1200	L1000	L800	L600	L400	L200
Section Times	1:25.47[10] (0:14.90)	1:10.57[10] (0:10.78)	0:59.79[10] (0:11.33)	0:48.46[10] (0:11.30)	0:37.16[10] (0:11.80)	0:25.36[10] (0:12.21)	0:13.15[10] (0:13.15)
Average Speed [km/h]	48.4	66.9	63.8	63.7	61.3	59.0	54.7
Top Speed [km/h]	63.7	68.9	65.9	64.6	62.0	60.8	57.7
Avg. Dist. to Rail [m]	8.3	1.3	1.1	0.6	0.7	0.3	0.3
Avg. Stride Freq. [Hz]	2.3	2.6	2.4	2.5	2.4	2.4	2.3
Avg. Stride Length [m]	5.8	7.1	7.0	6.9	7.0	6.8	6.6



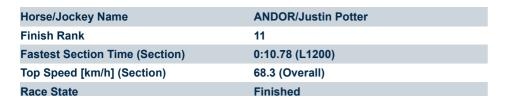




Ranking at each section and finish

:--.- No data available at this section

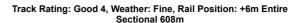






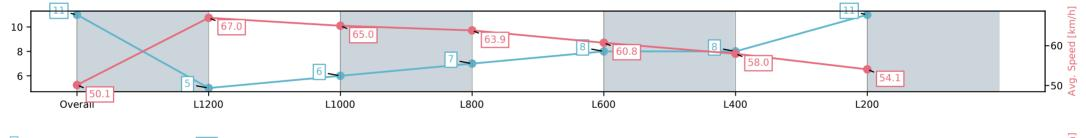
Race 1: Sportsbet Maiden Plate - 1400m

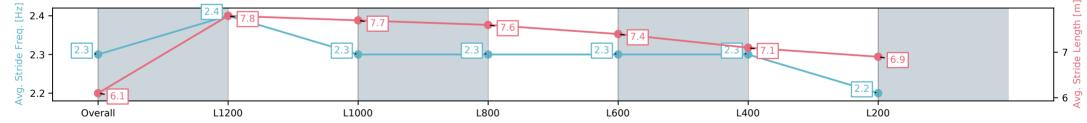
01 March 2025 - 12:29PM





Section	Overall	L1200	L1000	L800	L600	L400	L200
Section Times	1:25.70[11] (0:14.37)	1:11.33[5] (0:10.78)	1:00.55[6] (0:11.26)	0:49.29[7] (0:11.36)	0:37.93[8] (0:12.10)	0:25.83[8] (0:12.50)	0:13.33[11] (0:13.33)
Average Speed [km/h]	50.1	67.0	65.0	63.9	60.8	58.0	54.1
Top Speed [km/h]	65.4	68.3	66.2	65.5	61.9	59.4	56.4
Avg. Dist. to Rail [m]	5.4	4.0	3.4	3.0	3.8	3.7	5.2
Avg. Stride Freq. [Hz]	2.3	2.4	2.3	2.3	2.3	2.3	2.2
Avg. Stride Length [m]	6.1	7.8	7.7	7.6	7.4	7.1	6.9







] Ranking at each section and finish

:--.- No data available at this section

