# **Morphettville SA**



## Race 1: Sportsbet Adelaide Cup Day March 10 Handicap - 1050m

22 February 2025 - 12:27PM

Track Rating: Good 4, Weather: Fine, Rail Position: +9m 1200m-WP, +5m Remainder



Section Field Time	es						Overall 1:02.27 (0:05.59)	L1000 0:56.68 (0:11.40)	L800 0:45.28 (0:11.48)	L600 0:33.79 (0:11.31)	L400 0:22.48 (0:10.81)	L200 0:11.66 (0:11.66)		
Position	#	Horse/Jockey	Barrier	Top Speed [km/h]	Fastest Section	First 400m							Margin	Distance Travelled From Winner [m]
1	2	DAMPEN	3	67.9	0:10.81	0:25.66	1:02.27	0:56.62 [2]	0:45.10 [2]	0:33.71 [2]	0:22.48 [1]	0:11.67 [1]	1:02.27	
		Manoel Nunes		600-400	400-200		(0:05.65)	(0:11.52)	(0:11.39)	(0:11.23)	(0:10.81)	(0:11.67)		
2	3	GAZZ	2	67.5	0:10.91	0:25.62	1:02.30	0:56.71 [1]	0:45.31 [1]	0:33.83 [1]	0:22.50 [2]	0:11.59 [3]	0.23L	-2
		Alana Livesey		600-400	400-200		(0:05.59)	(0:11.40)	(0:11.48)	(0:11.33)	(0:10.91)	(0:11.59)		
3	5	XTREME	1	68.2	0:10.72	0:25.85	1:02.47	0:56.69 [3]	0:45.12 [3]	0:33.65 [4]	0:22.53 [3]	0:11.81 [2]	1.37L	+0
		Luke Currie		600-400	400-200		(0:05.78)	(0:11.56)	(0:11.47)	(0:11.12)	(0:10.72)	(0:11.81)		
4	4	SAFE BET	4	65.1	0:11.39	0:25.94	1:04.02	0:58.17 [4]	0:46.60 [4]	0:35.21 [3]	0:23.77 [4]	0:12.09 [4]	11.9L	+2
		Todd Pannell		800-600	800-600		(0:05.85)	(0:11.56)	(0:11.39)	(0:11.44)	(0:11.68)	(0:12.09)		

Scratched: Leave No Doubt (#1)

Report Created: Sat 22 February 2025 13:41:59 GMT+11 (Note: Timing is based on positional data)

[] Position in running at each section and finish -:--- No data available at this section

NA No data available

No data available
Background shading for fastest section

# Saddle cloth number

DNF Did not finish

DNT Did not track



Race 1: Sportsbet Adelaide Cup Day March 10 Handicap -




1050m

22 February 2025 - 12:27PM

#### Track Rating: Good 4, Weather: Fine, Rail Position: +9m 1200m-WP, +5m Remainder

Section	Overall	L1000	L800	L600	L400	L200
Section Times	1:02.27[1] (0:05.65)	0:56.62[2] (0:11.52)	0:45.10[2] (0:11.39)	0:33.71[2] (0:11.23)	0:22.48[1] (0:10.81)	0:11.67[1] (0:11.67)
Average Speed [km/h]	31.9	62.5	63.5	64.5	66.8	61.6
Top Speed [km/h]	55.5	65.2	64.7	67.2	67.9	65.4
Avg. Dist. to Rail [m]	2.6	1.0	1.0	1.2	1.8	0.6
Avg. Stride Freq. [Hz]	2.4	2.4	2.4	2.4	2.5	2.4
Avg. Stride Length [m]	4.2	7.2	7.5	7.5	7.5	7.3

**RACINGSA** 







**DAMPEN/Manoel Nunes** 

0:10.81 (L400)

67.9 (L600)

**Finished** 

1

Ranking at each section and finish

No data available at this section

No data available NA

Horse/Jockey Name

**Fastest Section Time (Section)** 

Top Speed [km/h] (Section)

Finish Rank

**Race State** 



Race 1: Sportsbet Adelaide Cup Day March 10 Handicap - 1050m



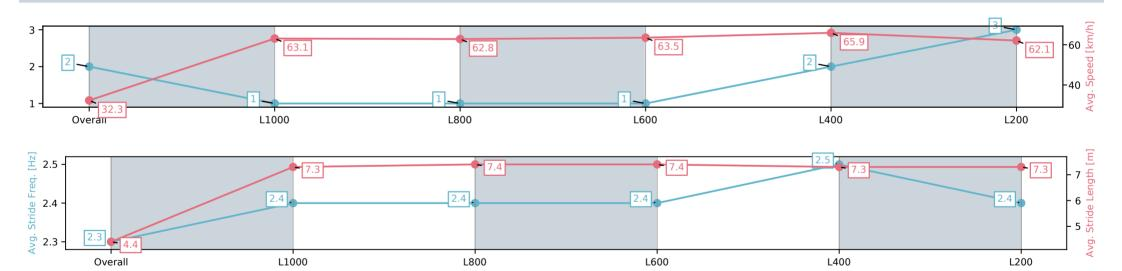


+5m Remainder

Track Rating: Good 4, Weather: Fine, Rail Position: +9m 1200m-WP,



Section	Overall	L1000	L800	L600	L400	L200
Section Times	1:02.30[2] (0:05.59)	0:56.71[1] (0:11.40)	0:45.31[1] (0:11.48)	0:33.83[1] (0:11.33)	0:22.50[2] (0:10.91)	0:11.59[3] (0:11.59)
Average Speed [km/h]	32.3	63.1	62.8	63.5	65.9	62.1
Top Speed [km/h]	56.7	65.2	63.9	65.6	67.5	65.5
Avg. Dist. to Rail [m]	1.7	0.2	0.2	0.2	0.4	0.3
Avg. Stride Freq. [Hz]	2.3	2.4	2.4	2.4	2.5	2.4
Avg. Stride Length [m]	4.4	7.3	7.4	7.4	7.3	7.3





**GAZZ/Alana Livesey** 

0:10.91 (L400)

67.5 (L600)

**Finished** 

2

[] Ranking at each section and finish

:--.- No data available at this section

NA No data available

Horse/Jockey Name

**Fastest Section Time (Section)** 

Top Speed [km/h] (Section)

Finish Rank

**Race State** 



The state of the s

# Race 1: Sportsbet Adelaide Cup Day March 10 Handicap - 1050m

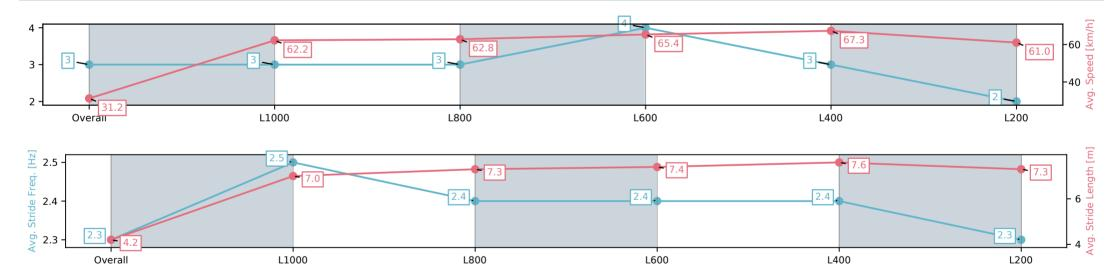


#### 22 February 2025 - 12:27PM

Track Rating: Good 4, Weather: Fine, Rail Position: +9m 1200m-WP, +5m Remainder

Horse/Jockey Name	XTREME/Luke Currie
Finish Rank	3
Fastest Section Time (Section)	0:10.72 (L400)
Top Speed [km/h] (Section)	68.2 (L600)
Race State	Finished

Section	Overall	L1000	L800	L600	L400	L200
Section Times	1:02.47[3] (0:05.78)	0:56.69[3] (0:11.56)	0:45.12[3] (0:11.47)	0:33.65[4] (0:11.12)	0:22.53[3] (0:10.72)	0:11.81[2] (0:11.81)
Average Speed [km/h]	31.2	62.2	62.8	65.4	67.3	61.0
Top Speed [km/h]	53.9	64.9	65.1	67.6	68.2	65.2
Avg. Dist. to Rail [m]	1.0	0.5	0.4	1.8	2.6	3.5
Avg. Stride Freq. [Hz]	2.3	2.5	2.4	2.4	2.4	2.3
Avg. Stride Length [m]	4.2	7.0	7.3	7.4	7.6	7.3





[] Ranking at each section and finish

:--.- No data available at this section

NA No data available



Page 4/5



**RACINGSA** 





22 February 2025 - 12:27PM

### Track Rating: Good 4, Weather: Fine, Rail Position: +9m 1200m-WP,

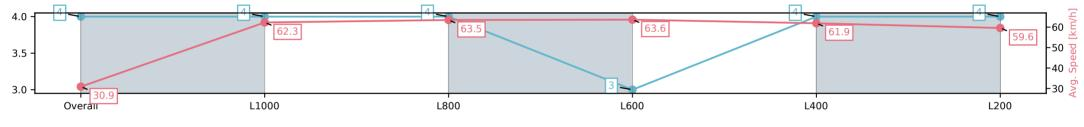
**SAFE BET/Todd Pannell** 

4

0:11.39 (L800)

65.1 (L800)

Section	Overall	L1000	L800	L600	L400	L200
Section Times	1:04.02[4] (0:05.85)	0:58.17[4] (0:11.56)	0:46.60[4] (0:11.39)	0:35.21[3] (0:11.44)	0:23.77[4] (0:11.68)	0:12.09[4] (0:12.09)
Average Speed [km/h]	30.9	62.3	63.5	63.6	61.9	59.6
Top Speed [km/h]	54.1	63.8	64.1	65.1	62.2	61.3
Avg. Dist. to Rail [m]	3.2	1.6	1.4	2.4	1.6	1.9
Avg. Stride Freq. [Hz]	2.3	2.4	2.3	2.3	2.3	2.3
Avg. Stride Length [m]	4.2	7.1	7.3	7.5	7.5	7.3







[] Ranking at each section and finish

:--.- No data available at this section

NA No data available

Horse/Jockey Name

**Fastest Section Time (Section)** 

Top Speed [km/h] (Section)

Finish Rank

