

Section

# **Morphettville Parks SA**

## Race 9: Grand Syndicates Handicap - 1400m

15 February 2025 - 5:18PM

Track Rating: Good 4, Weather: Overcast, Rail Position: +3m 1000m-W/Post, True
Remainder

Overall

L1200

L1000

L800

L600



L400

Field Time	s						1:23.12 (0:13.78)	1:09.34 (0:10.73)	0:58.61 (0:10.97)	0:47.63 (0:11.21)	0:36.42 (0:11.53)	0:24.89 (0:11.99)	
Position	#	Horse/Jockey	Barrier	Top Speed [km/h]	Fastest Section	First 400m							Distance Travelled From Winner [m]
1	9	TEXAN WINDSTORM	3	66.6	0:11.04	0:24.87	1:23.12	1:09.29 [2]	0:58.25 [2]	0:46.74 [2]	0:35.45 [2]	0:23.77 [3]	
		Jake Toeroek		1400-1200	1200-1000		(0:13.83)	(0:11.04)	(0:11.51)	(0:11.28)	(0:11.68)	(0:11.48)	
2	7	TAHNEE TREASURE	8	66.0	0:11.28	0:25.62	1:23.24	1:09.03 [5]	0:57.62 [7]	0:45.99 [9]	0:34.67 [9]	0:23.38 [10]	+6
		Rochelle Milnes		600-400	600-400		(0:14.21)	(0:11.41)	(0:11.63)	(0:11.32)	(0:11.28)	(0:11.45)	
3	4	EXCELMAN	4	66.1	0:11.09	0:25.70	1:23.26	1:08.65 [10]	0:57.56 [9]	0:46.09 [8]	0:34.80 [7]	0:23.59 [7]	+1
		Ben Price		800-600	1200-1000		(0:14.61)	(0:11.09)	(0:11.47)	(0:11.28)	(0:11.21)	(0:11.46)	
4	13	RICH GINA	11	68.8	0:10.73	0:24.51	1:23.30	1:09.52 [1]	0:58.79 [1]	0:47.82 [1]	0:36.61 [1]	0:25.08 [1]	-2
		Teagan Voorham		1400-1200	1200-1000		(0:13.78)	(0:10.73)	(0:10.97)	(0:11.21)	(0:11.53)	(0:12.00)	
5	15	STRATUM PRIDE	10	65.8	0:11.19	0:25.76	1:23.32	1:08.82 [8]	0:57.56 [10]	0:45.94 [10]	0:34.69 [10]	0:23.50 [9]	+4
		Alana Livesey		800-600	600-400		(0:14.50)	(0:11.26)	(0:11.62)	(0:11.25)	(0:11.19)	(0:11.46)	
6	11	ANGELIC APPEAL	7	67.1	0:11.09	0:25.56	1:23.39	1:09.04 [7]	0:57.82 [6]	0:46.22 [6]	0:34.97 [6]	0:23.88 [4]	+4
		Jacob Opperman		800-600	600-400		(0:14.35)	(0:11.22)	(0:11.60)	(0:11.25)	(0:11.09)	(0:11.47)	
7	8	REGAL MIGHT	6	65.9	0:11.12	0:25.18	1:23.53	1:09.47 [3]	0:58.35 [3]	0:46.93 [3]	0:35.81 [3]	0:24.27 [2]	+0
		Manoel Nunes		1000-800	1200-1000		(0:14.06)	(0:11.12)	(0:11.42)	(0:11.12)	(0:11.54)	(0:11.64)	
8	12	RUNAWAY STATEMENT	5	66.7	0:11.15	0:25.66	1:23.57	1:09.06 [9]	0:57.91 [8]	0:46.40 [6]	0:35.10 [8]	0:23.84 [8]	+4
		Kayla Crowther		800-600	1200-1000		(0:14.51)	(0:11.15)	(0:11.51)	(0:11.30)	(0:11.26)	(0:11.41)	
9	16	RUNNING ON TIME	1	65.9	0:11.09	0:25.34	1:23.72	1:09.47 [6]	0:58.38 [5]	0:46.85 [5]	0:35.47 [5]	0:24.19 [5]	+1

(0:14.25)

1:23.92

(0:14.11)

0:25.23

(0:11.09)

1:09.81 [4]

(0:11.12)

(0:11.53)

0:58.69 [4]

(0:11.56)

(0:11.38)

0:47.12 [4]

(0:11.32)

(0:11.28)

0:35.80 [4]

(0:11.50)

Scratched: Capper Thirtynine (#2), Red Phantom (#5), Riverina Power (#6), Just Like Lisa (#10), Shisuta Bo (#14)

2

Report Created: Sat 15 February 2025 18:03:24 GMT+11 (Note: Timing is based on positional data)

[] Position in running at each section and finish

Jessica Tzaferis

Matthew Chadwick

3 HEY MICHAEL

NA No data available at this section NA No data available

10

Background shading for fastest section

# Saddle cloth number

DNF Did not finish

1400-1200

67.0

1400-1200

1200-1000

0:11.12

1200-1000

**DNT** Did not track



(0:11.66)

0:24.30 [6]

(0:11.80)



## **Morphettville Parks SA**

## Race 9: Grand Syndicates Handicap - 1400m

15 February 2025 - 5:18PM

Morphettville

Track Rating: Good 4, Weather: Overcast, Rail Position: +3m 1000m-W/Post, True

Remainder

Section Field Time	es						Overall 1:23.12 (0:13.78)	L1200 1:09.34 (0:10.73)	L1000 0:58.61 (0:10.97)	L800 0:47.63 (0:11.21)	L600 0:36.42 (0:11.53)	L400 0:24.89 (0:11.99)	
Position	#	Horse/Jockey	Barrier	Top Speed [km/h]	Fastest Section	First 400m							Distance Travelled From Winner [m]
11	1	GRINZINGER STAR	9	66.1	0:11.13	0:25.99	1:24.27	1:09.41 [11]	0:58.28 [11]	0:46.71 [11]	0:35.36 [11]	0:23.93 [11]	-1
		Alan Lai		1400-1200	1200-1000		(0:14.86)	(0:11.13)	(0:11.56)	(0:11.35)	(0:11.43)	(0:11.70)	

Scratched: Capper Thirtynine (#2), Red Phantom (#5), Riverina Power (#6), Just Like Lisa (#10), Shisuta Bo (#14)

Report Created: Sat 15 February 2025 18:03:24 GMT+11 (Note: Timing is based on positional data)

Position in running at each section and finish

NA

-:--- No data available at this section No data available

Background shading for fastest section

Saddle cloth number **DNF** Did not finish **DNT** Did not track





# **Morphettville Parks SA**

## Race 9: Grand Syndicates Handicap - 1400m

15 February 2025 - 5:18PM

Track Rating: Good 4, Weather: Overcast, Rail Position: +3m 1000m-W/Post, True
Remainder



Section Field Times L200 0:12.90

(0:12.90)

							(0.12.00)				
Position	#	Horse/Jockey	Barrier	Top Speed [km/h]	Fastest Section	First 400m		Margin			Distance Travelled From Winner [m]
1	9	TEXAN WINDSTORM	3	66.6	0:11.04	0:24.87	0:12.29 [2]	1:23.12			
		Jake Toeroek		1400-1200	1200-1000		(0:12.28)				
2	7	TAHNEE TREASURE	8	66.0	0:11.28	0:25.62	0:11.93 [9]	0.87L			+6
		Rochelle Milnes		600-400	600-400		(0:11.93)				
3	4	EXCELMAN	4	66.1	0:11.09	0:25.70	0:12.13 [5]	1.0L			+1
		Ben Price		800-600	1200-1000		(0:12.13)				
4	13	RICH GINA	11	68.8	0:10.73	0:24.51	0:13.08 [1]	1.25L			-2
		Teagan Voorham		1400-1200	1200-1000		(0:13.08)				
5	15	STRATUM PRIDE	10	65.8	0:11.19	0:25.76	0:12.04 [8]	1.39L			+4
		Alana Livesey		800-600	600-400		(0:12.04)				
6	11	ANGELIC APPEAL	7	67.1	0:11.09	0:25.56	0:12.41 [4]	1.87L			+4
		Jacob Opperman		800-600	600-400		(0:12.41)				
7	8	REGAL MIGHT	6	65.9	0:11.12	0:25.18	0:12.63 [3]	2.81L			+0
		Manoel Nunes		1000-800	1200-1000		(0:12.63)				
8	12	RUNAWAY STATEMENT	5	66.7	0:11.15	0:25.66	0:12.43 [6]	3.11L			+4
		Kayla Crowther		800-600	1200-1000		(0:12.43)				
9	16	RUNNING ON TIME	1	65.9	0:11.09	0:25.34	0:12.53 [7]	4.1L			+1
		Jessica Tzaferis		1400-1200	1200-1000		(0:12.53)				
10	3	HEY MICHAEL	2	67.0	0:11.12	0:25.23	0:12.50 [10]	5.44L			+4
		Matthew Chadwick		1400-1200	1200-1000		(0:12.50)				

Scratched: Capper Thirtynine (#2), Red Phantom (#5), Riverina Power (#6), Just Like Lisa (#10), Shisuta Bo (#14)

Report Created: Sat 15 February 2025 18:03:24 GMT+11 (Note: Timing is based on positional data)

[] Position in running at each section and finish

-:--.- No data available at this section NA No data available

No data available
Background shading for fastest section

# Saddle cloth number

DNF Did not finish

**DNT** Did not track





## **Morphettville Parks SA**

## Race 9: Grand Syndicates Handicap - 1400m

15 February 2025 - 5:18PM

Track Rating: Good 4, Weather: Overcast, Rail Position: +3m 1000m-W/Post, True

Remainder



 Section
 L200

 Field Times
 0:12.90

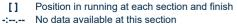
 (0:12.90)
 (0:12.90)

Position # Horse/Jockey Barrier Top Speed Fastest First Margin Distance Travelled From Winner [m]

											Winner [m]
11	1	GRINZINGER STAR	9	66.1	0:11.13	0:25.99	0:12.23 [11]	7.87L			-1
		Alan Lai		1400-1200	1200-1000		(0:12.23)				

Scratched: Capper Thirtynine (#2), Red Phantom (#5), Riverina Power (#6), Just Like Lisa (#10), Shisuta Bo (#14)

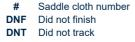
Report Created: Sat 15 February 2025 18:03:24 GMT+11 (Note: Timing is based on positional data)



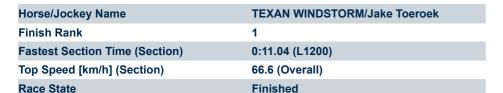
-:--.- No data available at

No data available

Background shading for fastest section









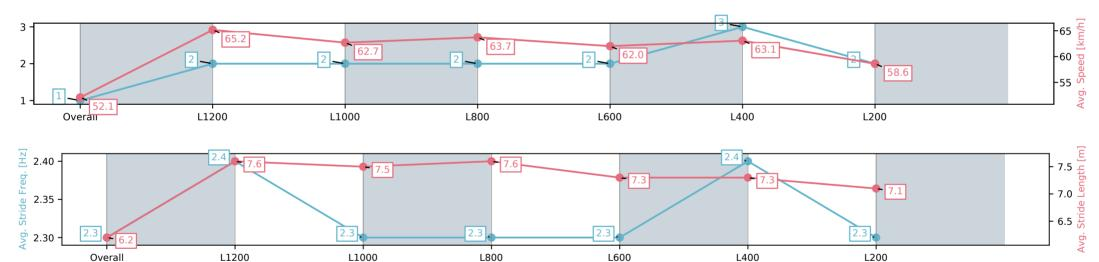
#### Race 9: Grand Syndicates Handicap - 1400m

15 February 2025 - 5:18PM



Track Rating: Good 4, Weather: Overcast, Rail Position: +3m 1000m-W/Post, True Remainder

Section	Overall	L1200	L1000	L800	L600	L400	L200
Section Times	1:23.12[1] (0:13.83)	1:09.29[2] (0:11.04)	0:58.25[2] (0:11.51)	0:46.74[2] (0:11.28)	0:35.45[2] (0:11.68)	0:23.77[3] (0:11.48)	0:12.29[2] (0:12.28)
Average Speed [km/h]	52.1	65.2	62.7	63.7	62.0	63.1	58.6
Top Speed [km/h]	66.6	66.3	63.8	64.6	64.1	64.3	62.1
Avg. Dist. to Rail [m]	2.8	1.0	0.5	0.3	1.3	3.1	4.1
Avg. Stride Freq. [Hz]	2.3	2.4	2.3	2.3	2.3	2.4	2.3
Avg. Stride Length [m]	6.2	7.6	7.5	7.6	7.3	7.3	7.1

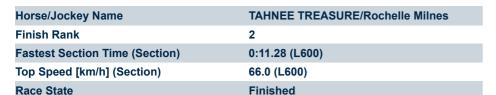




Ranking at each section and finish

:--.- No data available at this section







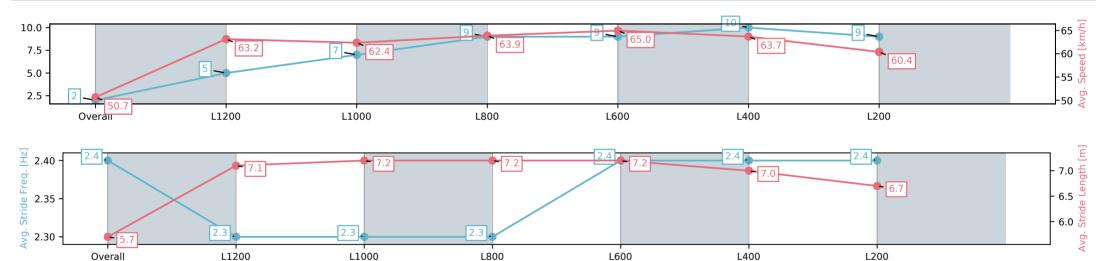
#### Race 9: Grand Syndicates Handicap - 1400m

15 February 2025 - 5:18PM



Track Rating: Good 4, Weather: Overcast, Rail Position: +3m 1000m-W/Post, True Remainder

Section	Overall	L1200	L1000	L800	L600	L400	L200
Section Times	1:23.24[2] (0:14.21)	1:09.03[5] (0:11.41)	0:57.62[7] (0:11.63)	0:45.99[9] (0:11.32)	0:34.67[9] (0:11.28)	0:23.38[10] (0:11.45)	0:11.93[9] (0:11.93)
Average Speed [km/h]	50.7	63.2	62.4	63.9	65.0	63.7	60.4
Top Speed [km/h]	63.8	63.8	63.0	65.0	65.8	66.0	62.9
Avg. Dist. to Rail [m]	7.0	2.8	1.6	1.5	3.5	7.6	11.0
Avg. Stride Freq. [Hz]	2.4	2.3	2.3	2.3	2.4	2.4	2.4
Avg. Stride Length [m]	5.7	7.1	7.2	7.2	7.2	7.0	6.7

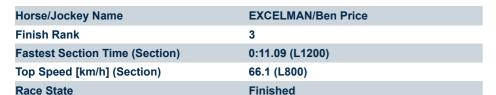




[] Ranking at each section and finish

:--.- No data available at this section







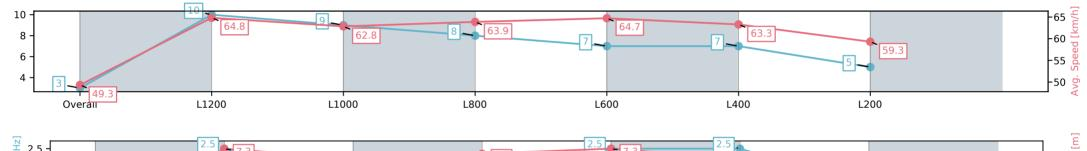
#### Race 9: Grand Syndicates Handicap - 1400m

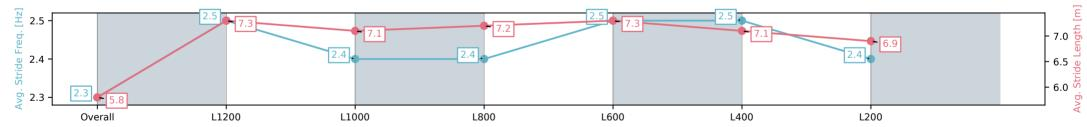
15 February 2025 - 5:18PM



Track Rating: Good 4, Weather: Overcast, Rail Position: +3m 1000m-W/Post, True Remainder

Section	Overall	L1200	L1000	L800	L600	L400	L200
Section Times	1:23.26[3] (0:14.61)	1:08.65[10] (0:11.09)	0:57.56[9] (0:11.47)	0:46.09[8] (0:11.28)	0:34.80[7] (0:11.21)	0:23.59[7] (0:11.46)	0:12.13[5] (0:12.13)
Average Speed [km/h]	49.3	64.8	62.8	63.9	64.7	63.3	59.3
Top Speed [km/h]	64.5	65.9	65.1	64.8	66.1	64.0	62.0
Avg. Dist. to Rail [m]	3.8	1.3	0.9	0.9	1.7	3.0	4.8
Avg. Stride Freq. [Hz]	2.3	2.5	2.4	2.4	2.5	2.5	2.4
Avg. Stride Length [m]	5.8	7.3	7.1	7.2	7.3	7.1	6.9



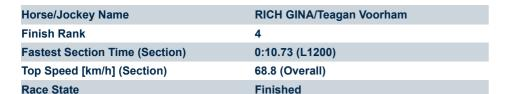




] Ranking at each section and finish

:--.- No data available at this section







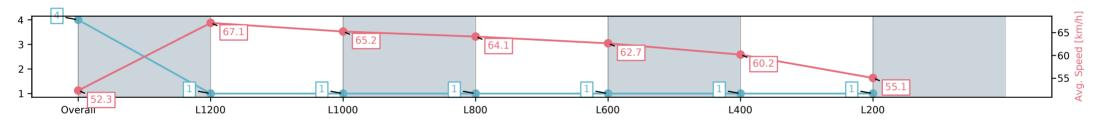
#### Race 9: Grand Syndicates Handicap - 1400m

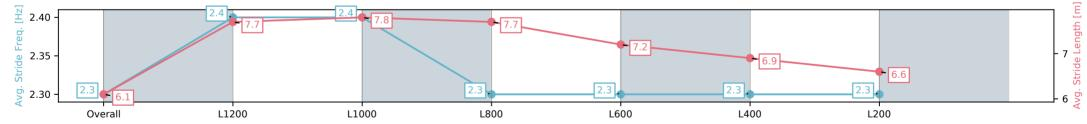
15 February 2025 - 5:18PM



Track Rating: Good 4, Weather: Overcast, Rail Position: +3m 1000m-W/Post, True Remainder

Section	Overall	L1200	L1000	L800	L600	L400	L200
Section Times	1:23.30[4] (0:13.78)	1:09.52[1] (0:10.73)	0:58.79[1] (0:10.97)	0:47.82[1] (0:11.21)	0:36.61[1] (0:11.53)	0:25.08[1] (0:12.00)	0:13.08[1] (0:13.08)
Average Speed [km/h]	52.3	67.1	65.2	64.1	62.7	60.2	55.1
Top Speed [km/h]	68.6	68.8	66.2	65.7	64.1	62.0	58.2
Avg. Dist. to Rail [m]	8.0	1.1	0.8	0.2	0.8	1.2	1.4
Avg. Stride Freq. [Hz]	2.3	2.4	2.4	2.3	2.3	2.3	2.3
Avg. Stride Length [m]	6.1	7.7	7.8	7.7	7.2	6.9	6.6



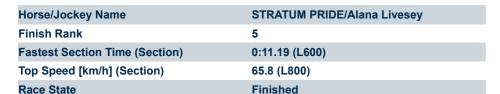




[] Ranking at each section and finish

:--.- No data available at this section







#### Race 9: Grand Syndicates Handicap - 1400m

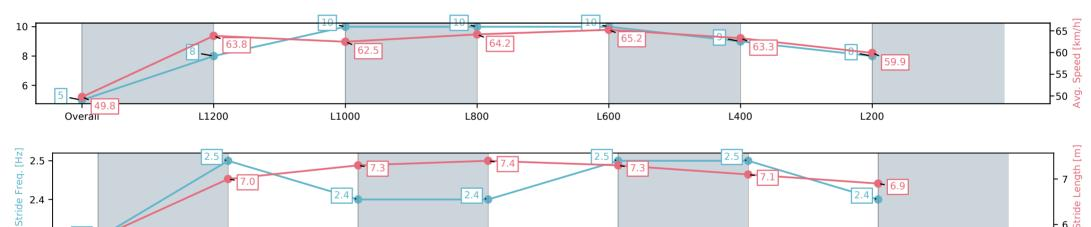
15 February 2025 - 5:18PM



Track Rating: Good 4, Weather: Overcast, Rail Position: +3m 1000m-W/Post, True Remainder

L400

Section	Overall	L1200	L1000	L800	L600	L400	L200
Section Times	1:23.32[5] (0:14.50)	1:08.82[8] (0:11.26)	0:57.56[10] (0:11.62)	0:45.94[10] (0:11.25)	0:34.69[10] (0:11.19)	0:23.50[9] (0:11.46)	0:12.04[8] (0:12.04)
Average Speed [km/h]	49.8	63.8	62.5	64.2	65.2	63.3	59.9
Top Speed [km/h]	62.6	65.2	63.5	64.9	65.8	65.7	62.1
Avg. Dist. to Rail [m]	7.7	1.9	1.5	1.4	2.7	4.1	3.8
Avg. Stride Freq. [Hz]	2.3	2.5	2.4	2.4	2.5	2.5	2.4
Avg. Stride Length [m]	5.7	7.0	7.3	7.4	7.3	7.1	6.9



L600

L800



L1200

L1000

] Ranking at each section and finish

:--.- No data available at this section

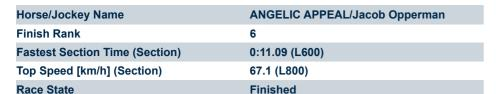
Overall

NA No data available



L200

Avg.





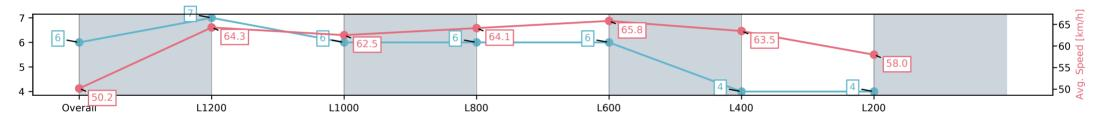
#### Race 9: Grand Syndicates Handicap - 1400m

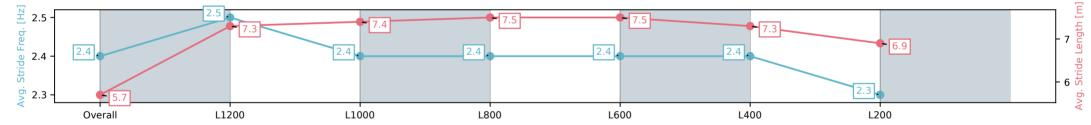
15 February 2025 - 5:18PM



Track Rating: Good 4, Weather: Overcast, Rail Position: +3m 1000m-W/Post, True Remainder

Section	Overall	L1200	L1000	L800	L600	L400	L200
Section Times	1:23.39[6] (0:14.35)	1:09.04[7] (0:11.22)	0:57.82[6] (0:11.60)	0:46.22[6] (0:11.25)	0:34.97[6] (0:11.09)	0:23.88[4] (0:11.47)	0:12.41[4] (0:12.41)
Average Speed [km/h]	50.2	64.3	62.5	64.1	65.8	63.5	58.0
Top Speed [km/h]	65.8	65.9	63.8	66.6	67.1	64.5	62.0
Avg. Dist. to Rail [m]	6.0	2.9	1.6	1.5	2.4	4.8	7.3
Avg. Stride Freq. [Hz]	2.4	2.5	2.4	2.4	2.4	2.4	2.3
Avg. Stride Length [m]	5.7	7.3	7.4	7.5	7.5	7.3	6.9







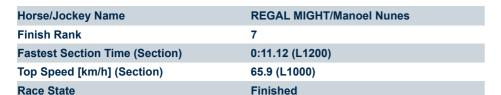
Ranking at each section and finish

:--.- No data available at this section

NA No data available



Page 10/15





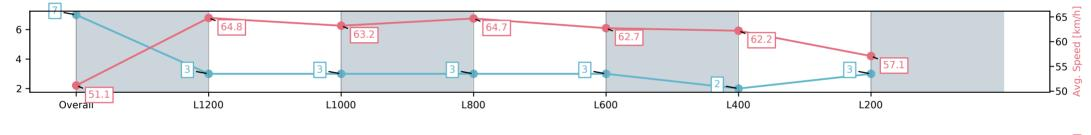
#### Race 9: Grand Syndicates Handicap - 1400m

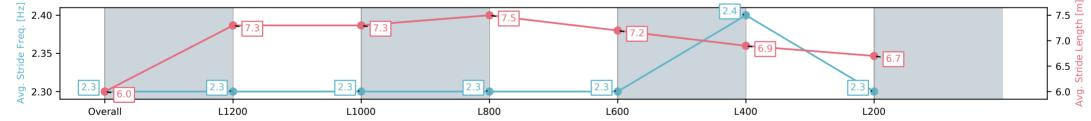
15 February 2025 - 5:18PM



Track Rating: Good 4, Weather: Overcast, Rail Position: +3m 1000m-W/Post, True Remainder

Section	Overall	L1200	L1000	L800	L600	L400	L200
Section Times	1:23.53[7] (0:14.06)	1:09.47[3] (0:11.12)	0:58.35[3] (0:11.42)	0:46.93[3] (0:11.12)	0:35.81[3] (0:11.54)	0:24.27[2] (0:11.64)	0:12.63[3] (0:12.63)
Average Speed [km/h]	51.1	64.8	63.2	64.7	62.7	62.2	57.1
Top Speed [km/h]	65.8	65.8	63.9	65.9	64.0	62.9	60.6
Avg. Dist. to Rail [m]	5.2	2.0	0.4	0.4	1.0	3.8	6.5
Avg. Stride Freq. [Hz]	2.3	2.3	2.3	2.3	2.3	2.4	2.3
Avg. Stride Length [m]	6.0	7.3	7.3	7.5	7.2	6.9	6.7



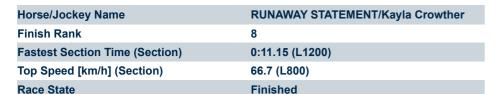




[] Ranking at each section and finish

:--.- No data available at this section







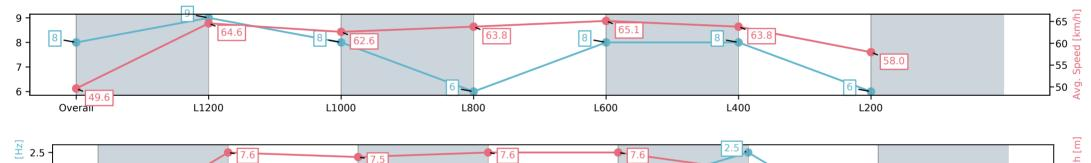
#### Race 9: Grand Syndicates Handicap - 1400m

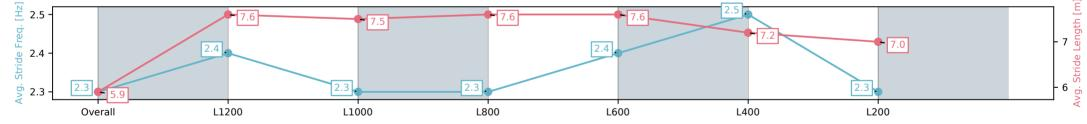
15 February 2025 - 5:18PM



Track Rating: Good 4, Weather: Overcast, Rail Position: +3m 1000m-W/Post, True Remainder

Section	Overall	L1200	L1000	L800	L600	L400	L200
Section Times	1:23.57[8] (0:14.51)	1:09.06[9] (0:11.15)	0:57.91[8] (0:11.51)	0:46.40[6] (0:11.30)	0:35.10[8] (0:11.26)	0:23.84[8] (0:11.41)	0:12.43[6] (0:12.43)
Average Speed [km/h]	49.6	64.6	62.6	63.8	65.1	63.8	58.0
Top Speed [km/h]	65.8	65.8	63.9	65.3	66.7	65.2	62.1
Avg. Dist. to Rail [m]	4.5	1.6	0.5	0.9	3.2	6.2	8.7
Avg. Stride Freq. [Hz]	2.3	2.4	2.3	2.3	2.4	2.5	2.3
Avg. Stride Length [m]	5.9	7.6	7.5	7.6	7.6	7.2	7.0



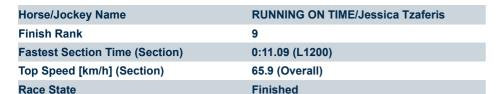




[] Ranking at each section and finish

:--.- No data available at this section







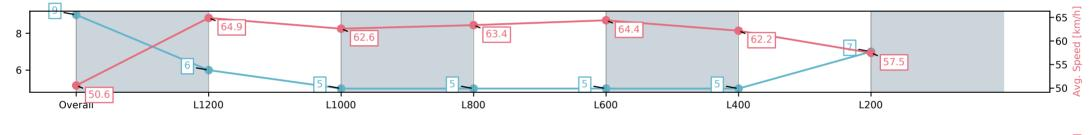
#### Race 9: Grand Syndicates Handicap - 1400m

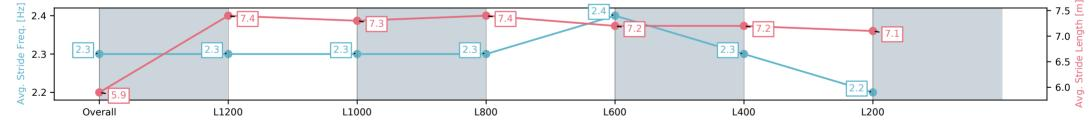
15 February 2025 - 5:18PM



Track Rating: Good 4, Weather: Overcast, Rail Position: +3m 1000m-W/Post, True Remainder

Section	Overall	L1200	L1000	L800	L600	L400	L200
Section Times	1:23.72[9] (0:14.25)	1:09.47[6] (0:11.09)	0:58.38[5] (0:11.53)	0:46.85[5] (0:11.38)	0:35.47[5] (0:11.28)	0:24.19[5] (0:11.66)	0:12.53[7] (0:12.53)
Average Speed [km/h]	50.6	64.9	62.6	63.4	64.4	62.2	57.5
Top Speed [km/h]	65.3	65.9	63.9	64.9	65.5	63.6	60.6
Avg. Dist. to Rail [m]	2.3	1.0	0.9	0.9	1.8	3.6	5.1
Avg. Stride Freq. [Hz]	2.3	2.3	2.3	2.3	2.4	2.3	2.2
Avg. Stride Length [m]	5.9	7.4	7.3	7.4	7.2	7.2	7.1



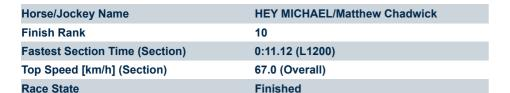




] Ranking at each section and finish

:--.- No data available at this section







## Race 9: Grand Syndicates Handicap - 1400m

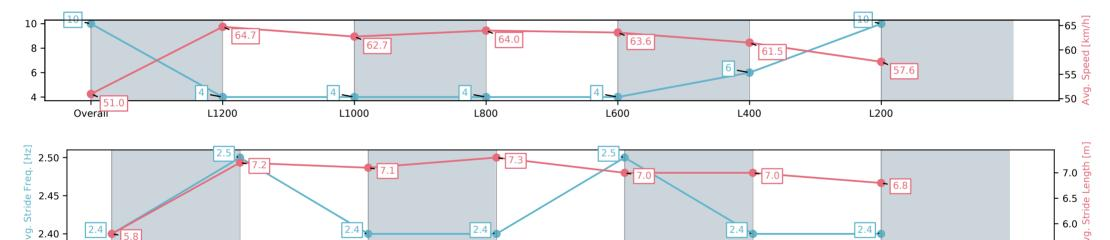
15 February 2025 - 5:18PM



Track Rating: Good 4, Weather: Overcast, Rail Position: +3m 1000m-W/Post, True Remainder

L400

Section	Overall	L1200	L1000	L800	L600	L400	L200
Section Times	1:23.92[10] (0:14.11)	1:09.81[4] (0:11.12)	0:58.69[4] (0:11.56)	0:47.12[4] (0:11.32)	0:35.80[4] (0:11.50)	0:24.30[6] (0:11.80)	0:12.50[10] (0:12.50)
Average Speed [km/h]	51.0	64.7	62.7	64.0	63.6	61.5	57.6
Top Speed [km/h]	67.0	65.5	63.8	64.6	64.6	62.3	60.2
Avg. Dist. to Rail [m]	3.1	1.5	1.9	2.1	2.7	4.4	7.1
Avg. Stride Freq. [Hz]	2.4	2.5	2.4	2.4	2.5	2.4	2.4
Avg. Stride Length [m]	5.8	7.2	7.1	7.3	7.0	7.0	6.8



L600

L800



L1200

L1000

Ranking at each section and finish

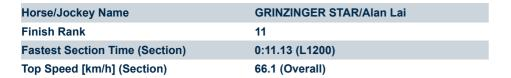
Overall

:--.- No data available at this section

NA No data available



L200



**Finished** 



## Morphettville Parks SA - Professional

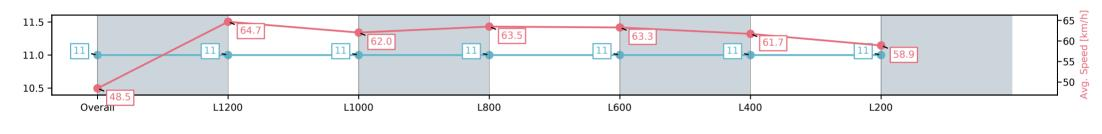
#### Race 9: Grand Syndicates Handicap - 1400m

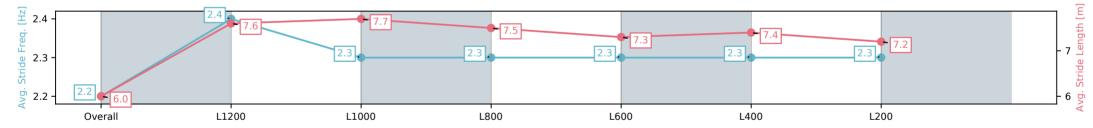
15 February 2025 - 5:18PM



Track Rating: Good 4, Weather: Overcast, Rail Position: +3m 1000m-W/Post, True Remainder

Section	Overall	L1200	L1000	L800	L600	L400	L200
Section Times	1:24.27[11] (0:14.86)	1:09.41[11] (0:11.13)	0:58.28[11] (0:11.56)	0:46.71[11] (0:11.35)	0:35.36[11] (0:11.43)	0:23.93[11] (0:11.70)	0:12.23[11] (0:12.23)
Average Speed [km/h]	48.5	64.7	62.0	63.5	63.3	61.7	58.9
Top Speed [km/h]	63.7	66.1	63.3	64.3	64.2	62.5	61.2
Avg. Dist. to Rail [m]	5.7	0.9	0.5	0.5	1.1	1.1	1.2
Avg. Stride Freq. [Hz]	2.2	2.4	2.3	2.3	2.3	2.3	2.3
Avg. Stride Length [m]	6.0	7.6	7.7	7.5	7.3	7.4	7.2







Ranking at each section and finish

:--.- No data available at this section

NA No data available

**Race State** 

