

Morphettville Parks SA Race 5: Thomas Farms Handicap - 1250m

15 February 2025 - 2:47PM



Track Rating: Good 4, Weather: Overcast, Rail Position: +3m 1000m-W/Post, True

Remainder

Section Field Time	es						Overall 1:14.01 (0:16.78)	L1000 0:57.23 (0:11.02)	L800 0:46.21 (0:11.24)	L600 0:34.97 (0:11.48)	L400 0:23.49 (0:11.44)	L200 0:12.04 (0:12.04)		
Position	#	Horse/Jockey	Barrier	Top Speed [km/h]	Fastest Section	First 400m							Margin	Distance Travelled From Winner [m]
1	3	JUSTA STAR	9	67.0	0:11.03	0:25.03	1:14.01	0:57.22 [2]	0:46.19 [2]	0:34.93 [2]	0:23.37 [2]	0:12.05 [1]	1:14.01	
		Taylor Johnstone		1400-1200	1000-800		(0:16.79)	(0:11.03)	(0:11.26)	(0:11.56)	(0:11.32)	(0:12.05)		
2	4	ANGEL TORQUE	5	66.9	0:11.18	0:25.66	1:14.06	0:56.84 [7]	0:45.59 [7]	0:34.39 [6]	0:23.21 [4]	0:11.91 [4]	0.0L	+3
		Jacob Opperman		1000-800	600-400		(0:17.22)	(0:11.25)	(0:11.20)	(0:11.18)	(0:11.30)	(0:11.91)		
3	1	TAKING OMAHA	4	68.1	0:11.02	0:25.01	1:14.06	0:57.28 [1]	0:46.26 [1]	0:35.03 [1]	0:23.54 [1]	0:12.07 [3]	0.0L	-6
		Jason Holder		1400-1200	1000-800		(0:16.78)	(0:11.02)	(0:11.23)	(0:11.49)	(0:11.47)	(0:12.07)		
4	5	PURFECT LINE	3	65.9	0:11.12	0:25.17	1:14.14	0:57.29 [3]	0:46.17 [3]	0:34.83 [4]	0:23.43 [3]	0:12.15 [2]	0.0L	+1
		Jake Toeroek		1400-1200	1000-800		(0:16.85)	(0:11.12)	(0:11.34)	(0:11.40)	(0:11.28)	(0:12.15)		
5	2	DARKNCONFIDENTIAL	8	67.0	0:11.11	0:25.90	1:14.22	0:56.80 [9]	0:45.48 [9]	0:34.32 [9]	0:23.21 [6]	0:11.97 [5]	0.0L	+3
		Manoel Nunes		1000-800	600-400		(0:17.42)	(0:11.32)	(0:11.16)	(0:11.11)	(0:11.24)	(0:11.97)		
6	6	QUEENOFTHEAIR	7	65.7	0:11.25	0:25.57	1:14.31	0:57.18 [6]	0:45.93 [6]	0:34.61 [7]	0:23.30 [7]	0:12.02 [6]	0.0L	+1
		Ben Price		1400-1200	1000-800		(0:17.13)	(0:11.25)	(0:11.32)	(0:11.31)	(0:11.28)	(0:12.02)		
7	7	SEA ROADS	2	65.2	0:11.22	0:25.53	1:14.82	0:57.69 [5]	0:46.47 [5]	0:35.19 [5]	0:23.78 [8]	0:12.26 [8]	0.0L	-3
		Kayla Crowther		1400-1200	1000-800		(0:17.13)	(0:11.22)	(0:11.28)	(0:11.41)	(0:11.52)	(0:12.26)		
8	8	GRECIAN STORM	1	67.6	0:11.01	0:25.23	1:15.21	0:58.23 [4]	0:47.22 [4]	0:35.92 [3]	0:24.32 [5]	0:12.70 [7]	0.0L	-6
		Rochelle Milnes		1400-1200	1000-800		(0:16.98)	(0:11.01)	(0:11.30)	(0:11.60)	(0:11.62)	(0:12.70)		
9	10	REBEL MOVER	6	66.1	0:11.15	0:25.86	1:15.89	0:58.49 [8]	0:47.26 [8]	0:36.11 [8]	0:24.82 [9]	0:12.96 [9]	0.0L	-3
		Teagan Voorham		1400-1200	800-600		(0:17.40)	(0:11.23)	(0:11.15)	(0:11.28)	(0:11.86)	(0:12.96)		

Scratched: Georgiegina (#9)

Report Created: Sat 15 February 2025 15:36:43 GMT+11 (Note: Timing is based on positional data)

#

[] Position in running at each section and finish

-:--- No data available at this section

No data available

Background shading for fastest section

DNF Did not finish

Saddle cloth number

DNT Did not track



Page 1/10

Horse/Jockey Name	JUSTA STAR/Taylo	or Johnstone		Morphettville Par	rks SA - Professional	
Finish Rank	1		STORE OF THE STORE	Race 5: Thomas Fa	arms Handicap - 1250m	
Fastest Section Time (Section)	0:11.03 (L800)		m	15 Februar	y 2025 - 2:47PM	Morrele attavilla
Top Speed [km/h] (Section)	67.0 (Overall)		RACINGSA			Morphettville
Race State	Finished			1000m-W/Pos	her: Overcast, Rail Position: +3m at, True Remainder	
Section	Overall	L1000	L800	L600	L400	L200
Section Times	1:14.01[1] (0:16.79)	0:57.22[2] (0:11.03)	0:46.19[2] (0:11.26)	0:34.93[2] (0:11.56)	0:23.37[2] (0:11.32)	0:12.05[1] (0:12.05)
Average Speed [km/h]	53.7	65.9	64.2	63.0	64.0	59.8
Top Speed [km/h]	67.0	66.9	65.0	64.6	64.8	62.7
Avg. Dist. to Rail [m]	6.8	1.8	1.6	2.3	3.6	5.9
Avg. Stride Freq. [Hz]	2.4	2.4	2.3	2.3	2.4	2.4
Avg. Stride Length [m]	6.3	7.6	7.6	7.4	7.3	7.1
2.0 - 1.5 - 1.0 - 1 - 53.7 Overall	2 65.9 L1000	64. L800	.2	63.0 L600	2 64.0 L400	60 Page 59.8 -55 For
2.35 - 2.30 - 6.3 Overall	2.4 7.6 L1000	2.3 L800	.6	2.3 L600	2.4 7.3 L400	2.4 7.5 T.0 - 7.5 -

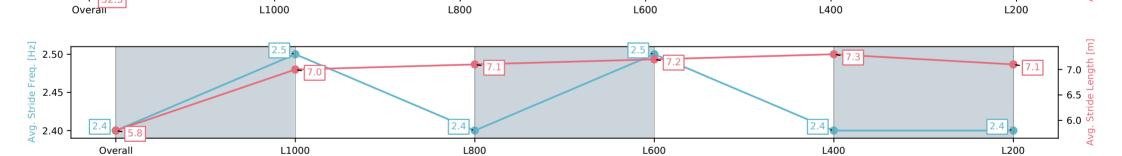
Report Created: Sat 15 February 2025 15:36:45 GMT+11 (Note: Timing is based on positional data)

[] Ranking at each section and finish

-:--- No data available at this section



Horse/Jockey Name	ANGEL TORQUE	E/Jacob Opperman		Morphettville Parl	ks SA - Professional	
Finish Rank	2		See and the second seco	Race 5: Thomas Farms Handicap - 1250m 15 February 2025 - 2:47PM		
Fastest Section Time (Section)	0:11.18 (L400)		The second			Mombottvillo
Top Speed [km/h] (Section)	66.9 (L800)		RACINGSA Track Rating: Good 4, Weather: Overcast, Rail Position: +3m		Morphettville	
Race State	Finished			1000m-W/Post	, True Remainder	
Section	Overall	L1000	L800	L600	L400	L200
Section Times	1:14.06[2] (0:17.22)	0:56.84[7] (0:11.25)	0:45.59[7] (0:11.20)	0:34.39[6] (0:11.18)	0:23.21[4] (0:11.30)	0:11.91[4] (0:11.91)
Average Speed [km/h]	52.3	64.5	64.7	65.9	64.4	60.4
Top Speed [km/h]	64.7	65.2	65.3	66.9	65.2	63.4
Avg. Dist. to Rail [m]	4.0	1.8	2.4	4.4	4.9	7.4
Avg. Stride Freq. [Hz]	2.4	2.5	2.4	2.5	2.4	2.4
Avg. Stride Length [m]	5.8	7.0	7.1	7.2	7.3	7.1
6 - 4 - 2 - 2 - 52 3	7 64.5	7 - 64	7	65.9	4	-65 -60 -55 Sove



Report Created: Sat 15 February 2025 15:36:45 GMT+11 (Note: Timing is based on positional data)

[] Ranking at each section and finish

No data available at this section -:--.--

NA No data available



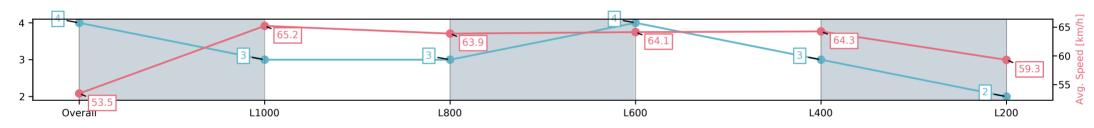
Horse/Jockey Name	TAKING OMAHA/J	ason Holder		Morphettville Pa	rks SA - Professional	
Finish Rank	3		A A A A A A A A A A A A A A A A A A A	Race 5: Thomas F	arms Handicap - 1250m	
Fastest Section Time (Section)	0:11.02 (L800)		The Sol		ry 2025 - 2:47PM	
Top Speed [km/h] (Section)	68.1 (Overall)		RACINGSA			Morphettville
Race State	Finished			1000m-W/Po	her: Overcast, Rail Position: +3m st, True Remainder	
Section	Overall	L1000	L800	L600	L400	L200
Section Times	1:14.06[3] (0:16.78)	0:57.28[1] (0:11.02)	0:46.26[1] (0:11.23)	0:35.03[1] (0:11.49)	0:23.54[1] (0:11.47)	0:12.07[3] (0:12.07)
Average Speed [km/h]	53.7	65.4	64.2	62.6	62.8	59.6
Top Speed [km/h]	68.1	66.6	65.2	63.3	63.8	62.0
Avg. Dist. to Rail [m]	3.6	0.4	0.1	0.3	1.2	3.1
Avg. Stride Freq. [Hz]	2.3	2.4	2.4	2.4	2.4	2.4
Avg. Stride Length [m]	6.4	7.5	7.6	7.4	7.3	7.1
3 2 1 0 0 Verall	65.4 L1000	1	1	62.6 L600	62.8 1 L400	-65 [4] -65 by -60 by -55 by L200
2.40 - 2.35 - 2.30 - 2.3 - 6.4	2.4	2.4	7.6	2.4	2.4	2.4 7.1 7.0 7.0 6.5 6.5
Overall	L1000	L800		L600	L400	L200

[] Ranking at each section and finish

-:--- No data available at this section



Horse/Jockey Name	PURFECT LINE/	Jake Toeroek	Morphettville Parks SA - Professional				
Finish Rank	4			Race 5: Thomas Farms Handicap - 1250m 15 February 2025 - 2:47PM Track Rating: Good 4, Weather: Overcast, Rail Position: +3m			
Fastest Section Time (Section)	0:11.12 (L800)		RACINGSA			Mombottvillo	
Top Speed [km/h] (Section)	65.9 (Overall)					Morphettville	
Race State	Finished			1000m-W/Post, True Remainder			
Section	Overall	L1000	L800	L600	L400	L200	
Section Times	1:14.14[4] (0:16.85)	0:57.29[3] (0:11.12)	0:46.17[3] (0:11.34)	0:34.83[4] (0:11.40)	0:23.43[3] (0:11.28)	0:12.15[2] (0:12.15)	
Average Speed [km/h]	53.5	65.2	63.9	64.1	64.3	59.3	
Top Speed [km/h]	65.8	65.9	64.3	65.4	65.1	63.3	
Avg. Dist. to Rail [m]	2.9	1.7	2.1	2.8	4.0	6.3	
Avg. Stride Freq. [Hz]	2.3	2.4	2.3	2.3	2.5	2.4	
Avg. Stride Length [m]	6.3	7.5	7.5	7.3	7.2	6.8	





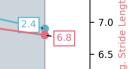
Report Created: Sat 15 February 2025 15:36:47 GMT+11 (Note: Timing is based on positional data)

[] Ranking at each section and finish

No data available at this section -:----

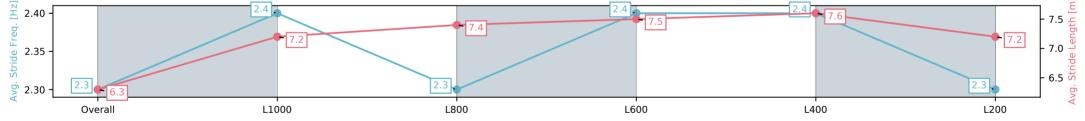
NA No data available





Page 5/10

	DADKNOONEIDEN	TIAL Manage Numar		Morphottyille Do	rka SA Brofossional		
Horse/Jockey Name		TIAL/Manoel Nunes		worpnettville Pa	rks SA - Professional		
Finish Rank	5			Race 5: Thomas Fa	arms Handicap - 1250m		
Fastest Section Time (Section)	0:11.11 (L400)		The S	15 February 2025 - 2:47PM		Mourle ottrill-	
Top Speed [km/h] (Section)	67.0 (L800)		RACING <mark>SA</mark>		her: Overcast, Rail Position: +3m	Morphettville	
Race State	Finished			1000m-W/Pos	st, True Remainder		
Section	Overall	L1000	L800	L600	L400	L200	
Section Times	1:14.22[5] (0:17.42)	0:56.80[9] (0:11.32)	0:45.48[9] (0:11.16)	0:34.32[9] (0:11.11)	0:23.21[6] (0:11.24)	0:11.97[5] (0:11.97)	
Average Speed [km/h]	51.6	64.3	64.8	66.3	64.8	60.1	
Top Speed [km/h]	64.8	64.9	66.2	67.0	66.6	63.4	
Avg. Dist. to Rail [m]	5.6	1.9	2.2	3.9	5.9	9.1	
Avg. Stride Freq. [Hz]	2.3	2.4	2.3	2.4	2.4	2.3	
Avg. Stride Length [m]	6.3	7.2	7.4	7.5	7.6	7.2	
	۵	۵		1			
8 - 6 - 5	64.3	64.8]	66.3	64.8	-65 60.1 -55	
Overall	L1000	L800		L600	L400	L200	
₽ 2.40	2.4			24	24		



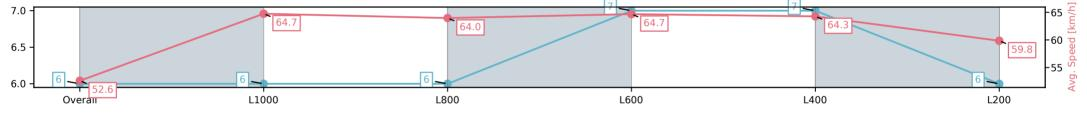
Report Created: Sat 15 February 2025 15:36:48 GMT+11 (Note: Timing is based on positional data)

[] Ranking at each section and finish

-:--.- No data available at this section



Horse/Jockey Name	QUEENOFTHEAIR	/Ben Price		Morphettville Parl	ks SA - Professional		
Finish Rank	6		Sec.	Race 5: Thomas Fa	rms Handicap - 1250m		
Fastest Section Time (Section)	0:11.25 (L800)		m. So	15 February	2025 - 2:47PM	Morrabottvillo	
Top Speed [km/h] (Section)	65.7 (Overall)		RACING <mark>SA</mark>	Track Rating: Good 4, Weath	er: Overcast, Rail Position: +3m	Morphettville	
Race State	Finished			1000m-W/Post, True Remainder			
Section	Overall	L1000	L800	L600	L400	L200	
Section Times	1:14.31[6] (0:17.13)	0:57.18[6] (0:11.25)	0:45.93[6] (0:11.32)	0:34.61[7] (0:11.31)	0:23.30[7] (0:11.28)	0:12.02[6] (0:12.02)	
Average Speed [km/h]	52.6	64.7	64.0	64.7	64.3	59.8	
Top Speed [km/h]	65.1	65.7	64.8	65.6	65.1	62.8	
Avg. Dist. to Rail [m]	5.7	2.1	2.6	3.0	2.2	1.4	
Avg. Stride Freq. [Hz]	2.2	2.2	2.2	2.3	2.3	2.2	
Avg. Stride Length [m]	6.6	8.1	8.1	7.9	7.9	7.6	
7.0 -			7		7		
6.5 -	64.7	64	4.0	64.7	64.3	-65 (H) -60 p	





Report Created: Sat 15 February 2025 15:36:49 GMT+11 (Note: Timing is based on positional data)

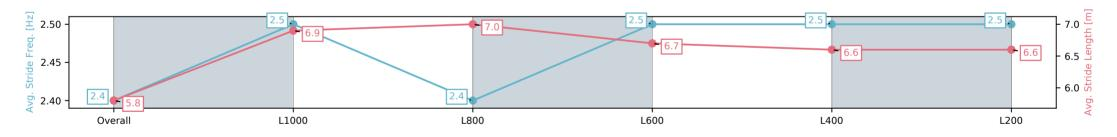
[] Ranking at each section and finish

-:--.- No data available at this section



Horse/Jockey Name	SEA ROADS/	Kayla Crowther		Morphettville Park	s SA - Professional	
Finish Rank	7		See and the second seco	Race 5: Thomas Fa	ms Handicap - 1250m	
Fastest Section Time (Section)	0:11.22 (L800)		m s	15 February 2025 - 2:47PM		Momehottvillo
Top Speed [km/h] (Section)	65.2 (Overall)		RACINGSA	Track Rating: Good 4, Weath	er: Overcast, Rail Position: +3m	Morphettville
Race State	Finished			1000m-W/Post, True Remainder		
Section	Overall	L1000	L800	L600	L400	L200
Section Times	1:14.82[7] (0:17.13)	0:57.69[5] (0:11.22)	0:46.47[5] (0:11.28)	0:35.19[5] (0:11.41)	0:23.78[8] (0:11.52)	0:12.26[8] (0:12.26)
Average Speed [km/h]	52.6	64.4	64.0	63.6	62.7	58.8
Top Speed [km/h]	65.2	65.1	64.5	64.6	64.2	61.6
Avg. Dist. to Rail [m]	2.2	0.8	0.8	1.5	2.0	2.5
Avg. Stride Freq. [Hz]	2.4	2.5	2.4	2.5	2.5	2.5
Avg. Stride Length [m]	5.8	6.9	7.0	6.7	6.6	6.6





Report Created: Sat 15 February 2025 15:36:49 GMT+11 (Note: Timing is based on positional data)

[] Ranking at each section and finish

-:--- No data available at this section



Horse/Jockey Name	GRECIAN STORM /	Rochelle Milnes		Morphettville Par	ks SA - Professional	
Finish Rank	8			Race 5: Thomas Fa	arms Handicap - 1250m	
Fastest Section Time (Section)	0:11.01 (L800)		m. S	15 Februar	y 2025 - 2:47PM	Mourale ottaville
Top Speed [km/h] (Section)	67.6 (Overall)		RACINGSA		- her: Overcast, Rail Position: +3m st, True Remainder	Morphettville
Race State	Finished			1000m-W/Pos	st, True Remainder	
Section	Overall	L1000	L800	L600	L400	L200
Section Times	1:15.21[8] (0:16.98)	0:58.23[4] (0:11.01)	0:47.22[4] (0:11.30)	0:35.92[3] (0:11.60)	0:24.32[5] (0:11.62)	0:12.70[7] (0:12.70)
Average Speed [km/h]	53.0	65.3	63.7	62.2	62.1	56.7
Top Speed [km/h]	67.6	67.6	64.5	63.0	63.6	59.9
Avg. Dist. to Rail [m]	1.3	0.2	0.6	0.4	0.7	0.6
Avg. Stride Freq. [Hz]	2.3	2.4	2.4	2.4	2.4	2.3
Avg. Stride Length [m]	6.3	7.6	7.5	7.2	7.1	6.8
8 6 4 Overall	65.3 4 L1000	4 	73	62.2 L600	62.1 L400	60 Part 56.7 - 55 For L200
2.35 - 2.30 - 2.30 - 6.3 Overall	2.4 7.6 L1000	2.4 7 L800	.5	2.4 7.2 L600	2.4 7.1 L400	6.8 L200

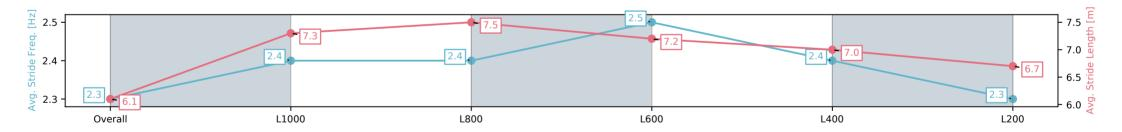
Report Created: Sat 15 February 2025 15:36:50 GMT+11 (Note: Timing is based on positional data)

[] Ranking at each section and finish

-:--- No data available at this section



Horse/Jockey Name	REBEL MOVER/	Teagan Voorham		Morphettville Park	s SA - Professional		
Finish Rank	9		Sec.	Race 5: Thomas Far	ms Handicap - 1250m		
Fastest Section Time (Section)	0:11.15 (L600)		m	15 February	2025 - 2:47PM	Mounhottaille	
Top Speed [km/h] (Section)	66.1 (Overall)		RACING <mark>SA</mark>	Track Rating: Good 4, Weath	er: Overcast, Rail Position: +3m	Morphettville	
Race State	Finished			1000m-W/Post	, True Remainder		
Section	Overall	L1000	L800	L600	L400	L200	
Section Times	1:15.89[9] (0:17.40)	0:58.49[8] (0:11.23)	0:47.26[8] (0:11.15)	0:36.11[8] (0:11.28)	0:24.82[9] (0:11.86)	0:12.96[9] (0:12.96)	
Average Speed [km/h]	51.8	64.1	64.8	64.2	61.2	55.5	
Top Speed [km/h]	66.1	65.8	65.5	65.0	63.2	60.4	
Avg. Dist. to Rail [m]	3.9	0.4	0.6	1.4	4.4	6.5	
Avg. Stride Freq. [Hz]	2.3	2.4	2.4	2.5	2.4	2.3	
Avg. Stride Length [m]	6.1	7.3	7.5	7.2	7.0	6.7	
9.0 - 9	64.1	8_	4.8	64.2	61.2	-65 [4/way] -60 eads . 55.5	



. L600

L800

Report Created: Sat 15 February 2025 15:36:51 GMT+11 (Note: Timing is based on positional data)

L1000

[] Ranking at each section and finish

No data available at this section -:--.--

NA No data available

Overail



L400

Page 10/10

. L200