

Morphettville Parks SA

Race 3: Adelaide Cup Day Monday 10 March Handicap - 1250m

15 February 2025 - 1:37PM



Track Rating: Good 4, Weather: Overcast, Rail Position: +3m 1000m-W/Post, True Remainder

Section Field Time							Overall 1:13.18 (0:16.57)	L1000 0:56.60 (0:10.78)	L800 0:45.82 (0:11.13)	L600 0:34.68 (0:11.22)	L400 0:23.46 (0:11.47)	L200 0:12.00 (0:12.00)		
Position	#	Horse/Jockey	Barrier	Top Speed [km/h]	Fastest Section	First 400m							Margin	Distance Travelled From Winner [m]
1	6	BEAUTY RISING	3	67.9	0:10.83	0:25.01	1:13.18	0:56.29 [3]	0:45.46 [3]	0:34.45 [3]	0:23.26 [3]	0:12.00 [1]	1:13.18	
		Kayla Crowther		1400-1200	1000-800		(0:16.89)	(0:10.83)	(0:11.01)	(0:11.19)	(0:11.26)	(0:12.00)		
2	8	KING MOYA	8	68.2	0:10.82	0:25.48	1:13.48	0:56.22 [7]	0:45.40 [7]	0:34.52 [6]	0:23.28 [6]	0:12.00 [4]	0.0L	+4
		Manoel Nunes		1200-1000	1000-800		(0:17.26)	(0:10.82)	(0:10.88)	(0:11.24)	(0:11.28)	(0:12.00)		
3	7	LUCKY FORTUNA	1	68.2	0:10.94	0:25.15	1:13.48	0:56.56 [4]	0:45.62 [4]	0:34.64 [5]	0:23.36 [5]	0:11.99 [5]	0.0L	+2
		Justin Potter		1400-1200	1000-800		(0:16.92)	(0:10.94)	(0:10.98)	(0:11.28)	(0:11.37)	(0:11.99)		
4	9	ROKABYE WARRIOR	7	67.9	0:10.78	0:24.72	1:13.59	0:57.01 [1]	0:46.23 [1]	0:35.09 [2]	0:23.88 [1]	0:12.31 [2]	0.0L	+3
		Alana Livesey	1	1400-1200	1000-800		(0:16.57)	(0:10.78)	(0:11.14)	(0:11.21)	(0:11.56)	(0:12.31)	1	
5	4	LIMBERING	4	68.6	0:10.85	0:24.76	1:13.61	0:57.01 [2]	0:46.16 [2]	0:35.12 [1]	0:23.85 [2]	0:12.29 [3]	0.0L	-2
		Alan Lai		1400-1200	1000-800		(0:16.60)	(0:10.85)	(0:11.04)	(0:11.27)	(0:11.56)	(0:12.28)		
6	1	ANNIHILATE	6	68.8	0:10.79	0:25.64	1:13.65	0:56.23 [8]	0:45.32 [8]	0:34.53 [8]	0:23.26 [8]	0:11.92 [8]	0.0L	+2
		Felicity Atkinson		1200-1000	800-600		(0:17.42)	(0:10.91)	(0:10.79)	(0:11.27)	(0:11.34)	(0:11.92)		
7	3	DODD	2	66.8	0:10.91	0:25.38	1:13.66	0:56.52 [5]	0:45.58 [6]	0:34.67 [7]	0:23.42 [7]	0:12.00 [7]	0.0L	-1
		Taylor Johnstone		1200-1000	800-600		(0:17.14)	(0:10.94)	(0:10.91)	(0:11.25)	(0:11.42)	(0:12.00)		
8	2	CAPTAIN JOOLIAN	5	69.7	0:10.79	0:25.43	1:13.67	0:56.43 [6]	0:45.64 [5]	0:34.85 [4]	0:23.56 [4]	0:12.07 [6]	0.0L	+0
		Rochelle Milnes		1200-1000	1000-800		(0:17.24)	(0:10.79)	(0:10.79)	(0:11.28)	(0:11.49)	(0:12.07)		

Scratched: Press Express (#5), Costless (#10)

Report Created: Sat 15 February 2025 14:24:38 GMT+11 (Note: Timing is based on positional data)

#

[] Position in running at each section and finish

-:--- No data available at this section

No data available NA

Background shading for fastest section

DNF Did not finish

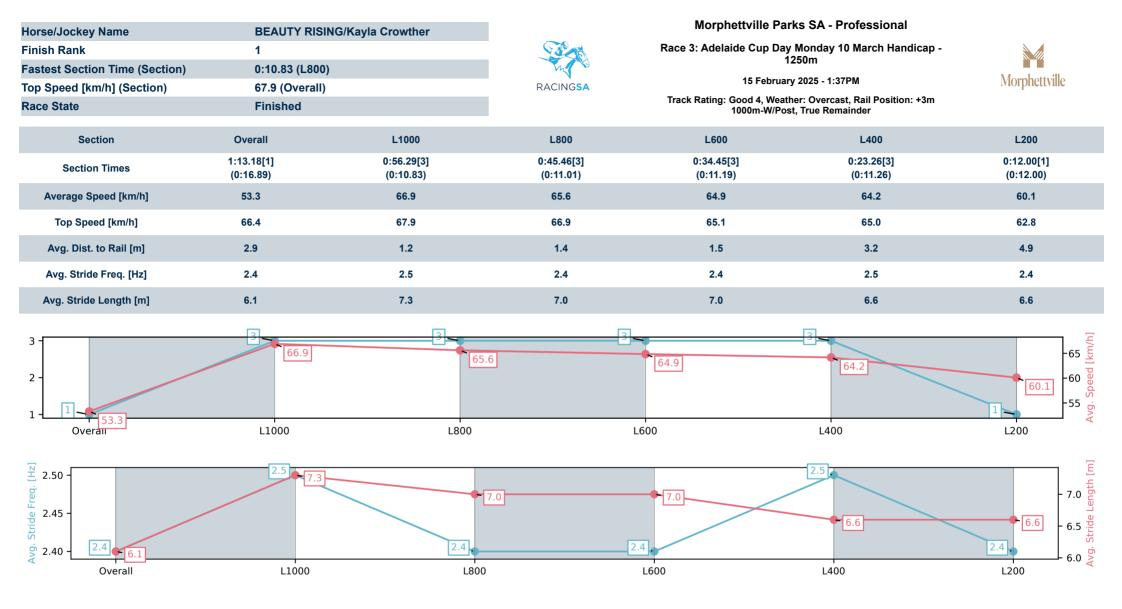
DNT Did not track

Saddle cloth number





Page 1/9

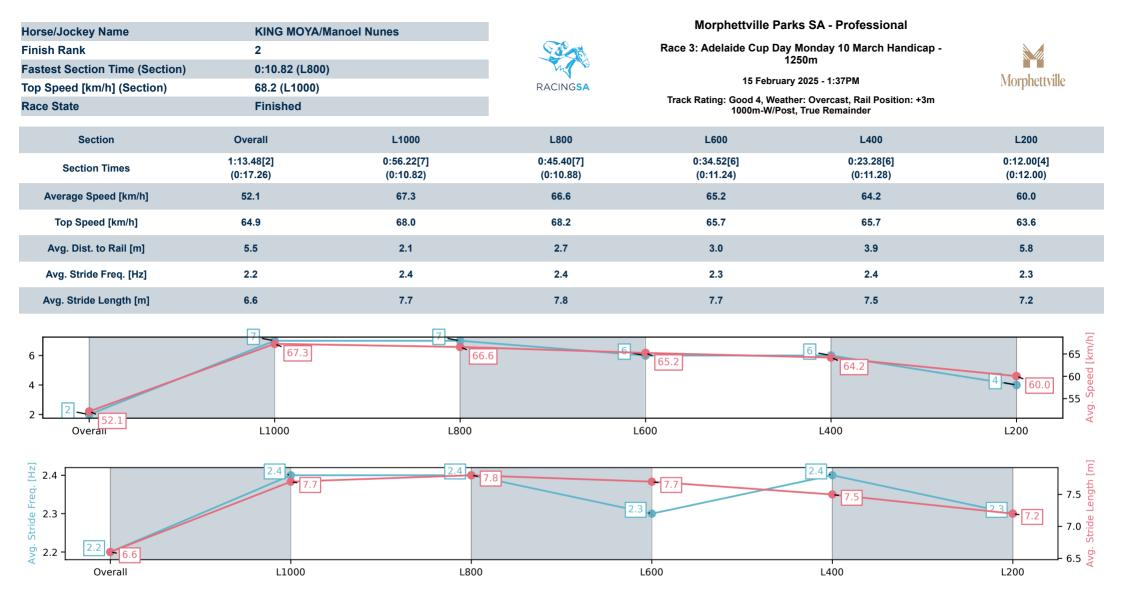


Report Created: Sat 15 February 2025 14:24:40 GMT+11 (Note: Timing is based on positional data)

- [] Ranking at each section and finish
- -:--.- No data available at this section
- NA No data available



Page 2/9



Report Created: Sat 15 February 2025 14:24:41 GMT+11 (Note: Timing is based on positional data)

[] Ranking at each section and finish

-:---- No data available at this section



Horse/Jockey Name LUCKY FORTUNA/Justin Potter				Morphettville Pa			
Finish Rank	3			Race 3: Adelaide Cup Day Monday 10 March Handicap - 1250m			
Fastest Section Time (Section)	0:10.94 (L800)		The solution				
Top Speed [km/h] (Section)	68.2 (Overall)		RACINGSA	15 February 2025 - 1:37PM		Morphettville	
Race State	Finished			Track Rating: Good 4, Weat 1000m-W/Po			
Section	Overall	L1000	L800	L600	L400	L200	
Section Times	1:13.48[3] (0:16.92)	0:56.56[4] (0:10.94)	0:45.62[4] (0:10.98)	0:34.64[5] (0:11.28)	0:23.36[5] (0:11.37)	0:11.99[5] (0:11.99)	
Average Speed [km/h]	53.2	66.4	66.0	64.6	63.8	60.0	
Top Speed [km/h]	65.7	68.2	68.2	65.5	64.9	62.9	
Avg. Dist. to Rail [m]	1.6	1.6	2.4	2.6	3.1	4.7	
Avg. Stride Freq. [Hz]	2.3	2.4	2.4	2.4	2.4	2.4	
Avg. Stride Length [m]	6.2	7.6	7.6	7.5	7.4	7.1	
5	4 66.4 L1000	4 		64.6 L600	63.8 L400	-65 Figure 60.0 -60 Figure 60.0 -55 Figure 60.	
2.30 - 2.30 - 2.3 - 6.2 Overall	2.4 7.6 L1000	2.4 7 L800	.6	2.4 7.5 L600	2.4 7.4	2.4 7.5 4 7.0 - 7.5 - 7.5	

Report Created: Sat 15 February 2025 14:24:42 GMT+11 (Note: Timing is based on positional data)

[] Ranking at each section and finish

-:--- No data available at this section

NA No data available



Page 4/9

Horse/Jockey Name ROKABYE WARRIOR/Alana Livesey							
Finish Rank	4			Race 3: Adelaide Cup Day			
Fastest Section Time (Section)	0:10.78 (L800)		The second se	1250m 15 February 2025 - 1:37PM		Morphettville	
Top Speed [km/h] (Section)	67.9 (Overall)		RACINGSA			worphettyme	
Race State	Finished			1000m-W/Pos	ner: Overcast, Rail Position: +3m t, True Remainder		
Section	Overall	L1000	L800	L600	L400	L200	
Section Times	1:13.59[4] (0:16.57)	0:57.01[1] (0:10.78)	0:46.23[1] (0:11.14)	0:35.09[2] (0:11.21)	0:23.88[1] (0:11.56)	0:12.31[2] (0:12.31)	
Average Speed [km/h]	54.4	67.7	65.0	65.0	62.4	58.5	
Top Speed [km/h]	67.8	67.9	67.8	65.9	63.5	61.8	
Avg. Dist. to Rail [m]	5.1	2.8	3.3	2.1	2.5	2.9	
Avg. Stride Freq. [Hz]	2.4	2.5	2.3	2.4	2.4	2.3	
Avg. Stride Length [m]	6.3	7.6	7.7	7.5	7.2	7.0	
4 - 4 3 - 2 - 1 - 54.4 Overall	67.7 1 L1000	65.0 1 L800	2	65.0 L600	62.4 L400	-65 Peed -65 Peed -60 Peed -55 Peed L200	
2.5 - 2.4 - 2.4 - 2.4 - 2.3 - 6.3 - 0verall	2.5 7.6 L1000	2.3 L800	7	2.4 L600	2.4 7.2 L400	- 7.5 E - 7.0 - 7.0 - 7.0 - 7.0 - 6.5 C L200	

Report Created: Sat 15 February 2025 14:24:43 GMT+11 (Note: Timing is based on positional data)

[] Ranking at each section and finish

-:--.- No data available at this section

NA No data available



Page 5/9

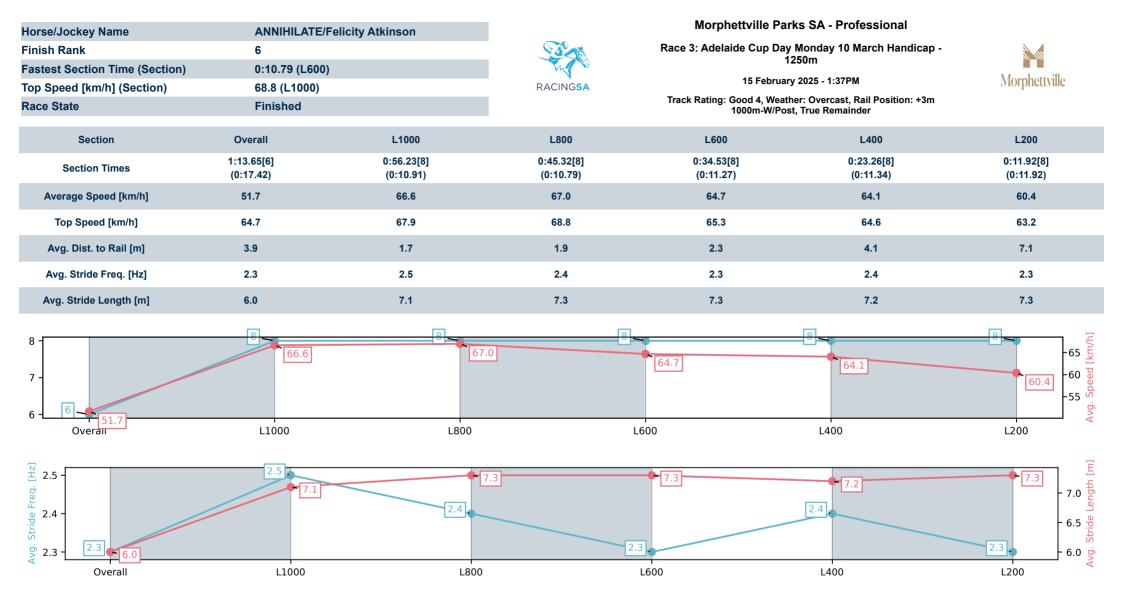
Horse/Jockey Name	LIMBERING/Alan La	ai		Morphettville Par			
Finish Rank	5		Sec.	Race 3: Adelaide Cup Day			
Fastest Section Time (Section)	0:10.85 (L800)		The second		250m	Morphettville	
Top Speed [km/h] (Section)	68.6 (Overall)		RACING <mark>SA</mark>	15 February 2025 - 1:37PM Track Rating: Good 4, Weather: Overcast, Rail Position: +3m		Morphettylic	
Race State	Finished			1000m-W/Pos	st, True Remainder		
Section	Overall	L1000	L800	L600	L400	L200	
Section Times	1:13.61[5] (0:16.60)	0:57.01[2] (0:10.85)	0:46.16[2] (0:11.04)	0:35.12[1] (0:11.27)	0:23.85[2] (0:11.56)	0:12.29[3] (0:12.28)	
Average Speed [km/h]	54.2	66.7	65.4	64.1	62.4	58.6	
Top Speed [km/h]	68.6	66.9	66.3	64.8	63.4	61.5	
Avg. Dist. to Rail [m]	4.0	0.9	1.0	0.9	1.4	2.4	
Avg. Stride Freq. [Hz]	2.4	2.5	2.5	2.5	2.4	2.4	
Avg. Stride Length [m]	6.1	7.0	7.1	7.1	7.1	6.9	
4 - 2 - 54.2 Overall	66.7 2 L1000	2	4	64.1 L600	2 L400	60 05 55 V L200	
2.45 - 2.40 - 2.4 0 - 2.40 - 2.4 Overall	2.5 7.0 L1000	2.5 L800	7.1	2.5 7.1 L600	2.4 L400	2.4 6.0 V L200	

Report Created: Sat 15 February 2025 14:24:43 GMT+11 (Note: Timing is based on positional data)

[] Ranking at each section and finish

-:--- No data available at this section





Report Created: Sat 15 February 2025 14:24:44 GMT+11 (Note: Timing is based on positional data)

[] Ranking at each section and finish

-:--- No data available at this section



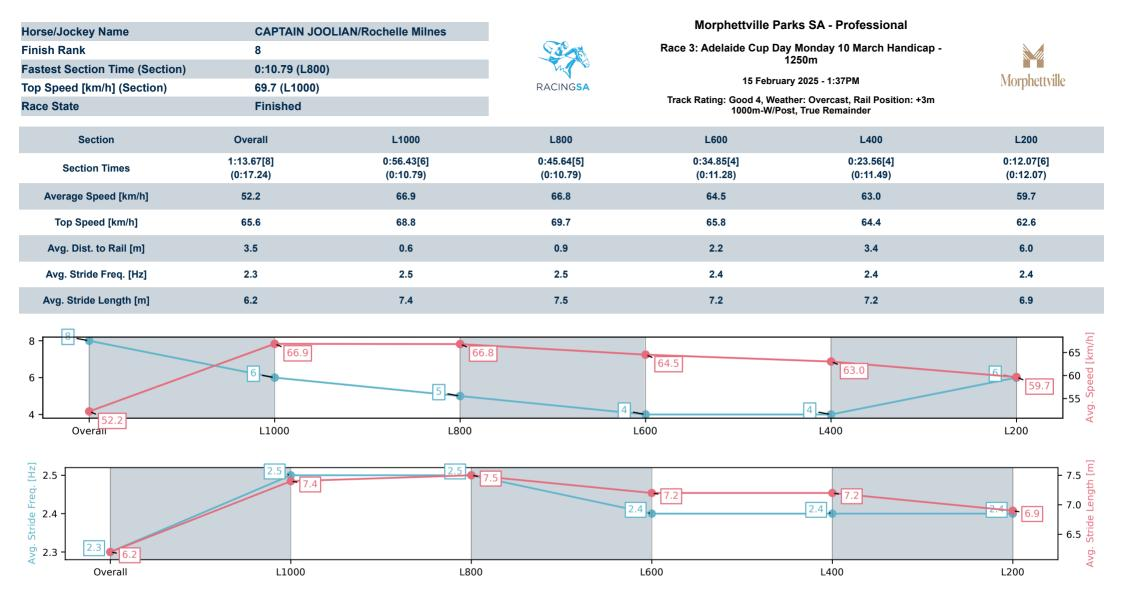
Horse/Jockey Name	DODD/Taylor John	stone		Morphettville Par	rks SA - Professional	
Finish Rank	7			Race 3: Adelaide Cup Day	/ Monday 10 March Handicap -	
Fastest Section Time (Section)	0:10.91 (L600)		The		250m	
Top Speed [km/h] (Section)	66.8 (L1000)		RACINGSA	15 Februar	Morphettville	
Race State	Finished			Irack Rating: Good 4, Weat 1000m-W/Pos	her: Overcast, Rail Position: +3m st, True Remainder	
Section	Overall	L1000	L800	L600	L400	L200
Section Times	1:13.66[7] (0:17.14)	0:56.52[5] (0:10.94)	0:45.58[6] (0:10.91)	0:34.67[7] (0:11.25)	0:23.42[7] (0:11.42)	0:12.00[7] (0:12.00)
Average Speed [km/h]	52.5	66.1	66.2	64.4	63.3	60.0
Top Speed [km/h]	64.9	66.5	66.8	64.8	63.9	62.5
Avg. Dist. to Rail [m]	2.4	0.9	1.0	1.4	2.4	5.1
Avg. Stride Freq. [Hz]	2.2	2.4	2.3	2.3	2.3	2.2
Avg. Stride Length [m]	6.3	7.4	7.6	7.3	7.3	7.2
7 - 7 - 6 - 52.5 Overall	66.1 5 L1000	66.2 6 L800	2	64.4 L600	63.3 L400	7 60.0 60.0 -55 °.6v L200
2.2 - 2.2 - 6.3 Overall	2.4 7.4 L1000	2.3 L800	.6	2.3 L600	2.3 2.3 L400	7.5 (H) 7.2 - 7.5 (H) - 7.5 (H)

Report Created: Sat 15 February 2025 14:24:45 GMT+11 (Note: Timing is based on positional data)

[] Ranking at each section and finish

-:--- No data available at this section





Report Created: Sat 15 February 2025 14:24:46 GMT+11 (Note: Timing is based on positional data)

[] Ranking at each section and finish

-:--- No data available at this section

NA No data available



Page 9/9