

Morphettville Parks SA

Race 2: Sportsbet Fast Form Maiden Plate - 1000m

15 February 2025 - 1:02PM

Track Rating: Good 4, Weather: Overcast, Rail Position: +3m 1000m-W/Post, True
Remainder



Section Field Time	s						Overall 0:57.71 (0:13.84)	L800 0:43.87 (0:10.09)	L600 0:33.78 (0:10.80)	L400 0:22.98 (0:11.40)	L200 0:11.56 (0:11.56)		
Position	#	Horse/Jockey	Barrier	Top Speed [km/h]	Fastest Section	First 400m						Margin	Distance Travelled From Winner [m]
1	5	SHADY THINKER	2	71.9	0:10.24	0:24.42	0:57.71	0:43.53 [4]	0:33.29 [4]	0:22.66 [3]	0:11.57 [2]	0:57.71	
		Jason Holder		1000-800	800-600		(0:14.18)	(0:10.24)	(0:10.63)	(0:11.09)	(0:11.56)		
2	8	AD ASTRA	9	72.4	0:10.24	0:24.47	0:58.04	0:43.81 [5]	0:33.57 [5]	0:22.79 [5]	0:11.63 [5]	0.0L	+5
		Jessica Tzaferis		1000-800	800-600		(0:14.23)	(0:10.24)	(0:10.78)	(0:11.16)	(0:11.63)		
3	1	ARAMOSO	6	71.7	0:10.21	0:24.34	0:58.11	0:43.98 [3]	0:33.77 [3]	0:23.05 [4]	0:11.85 [4]	0.0L	+6
		Kayla Crowther		1000-800	800-600		(0:14.13)	(0:10.21)	(0:10.72)	(0:11.20)	(0:11.85)		
4	3	SECRET WONDER	3	73.2	0:10.04	0:23.98	0:58.31	0:44.37 [2]	0:34.33 [2]	0:23.58 [1]	0:12.18 [1]	0.0L	+2
		Jake Toeroek		1000-800	800-600		(0:13.94)	(0:10.04)	(0:10.75)	(0:11.40)	(0:12.18)		
5	6	THIRD MASTER	1	73.9	0:10.10	0:23.93	0:58.42	0:44.59 [1]	0:34.49 [1]	0:23.69 [2]	0:12.19 [3]	0.0L	+1
		Jacob Opperman		1000-800	800-600		(0:13.83)	(0:10.10)	(0:10.80)	(0:11.50)	(0:12.19)		
6	2	ONLYCHANCEWEGET	5	71.2	0:10.25	0:24.61	0:58.65	0:44.29 [7]	0:34.04 [7]	0:23.01 [7]	0:11.45 [7]	0.0L	+2
		Justin Potter		1000-800	800-600		(0:14.36)	(0:10.25)	(0:11.03)	(0:11.56)	(0:11.45)		
7	4	SERINITE ILLUSION	4	72.3	0:10.15	0:24.56	0:58.88	0:44.46 [9]	0:34.31 [6]	0:23.48 [6]	0:11.95 [6]	0.0L	+0
		Ben Price		1000-800	800-600		(0:14.42)	(0:10.15)	(0:10.83)	(0:11.53)	(0:11.95)		
8	9	REIGNING STAR	7	70.1	0:10.40	0:24.68	0:59.36	0:45.08 [6]	0:34.68 [8]	0:23.52 [8]	0:11.93 [8]	0.0L	+5
		Alana Livesey		1000-800	800-600		(0:14.28)	(0:10.40)	(0:11.16)	(0:11.59)	(0:11.93)		
9	7	QUEEN CALANTHE	8	71.3	0:10.42	0:24.81	0:59.96	0:45.57 [8]	0:35.15 [9]	0:23.84 [9]	0:12.09 [9]	0.0L	+6
		Alan Lai		1000-800	800-600		(0:14.39)	(0:10.42)	(0:11.31)	(0:11.75)	(0:12.09)		

Report Created: Sat 15 February 2025 13:51:07 GMT+11 (Note: Timing is based on positional data)

[] Position in running at each section and finish

-:--.- No data available at this section NA No data available

Background shading for fastest section

Saddle cloth number

DNF Did not finish

DNT Did not track



Horse/Jockey Name SHADY THINKER/Jason Holder Finish Rank 1 Fastest Section Time (Section) Top Speed [km/h] (Section) 71.9 (Overall)

Finished



Morphettville Parks SA - Professional

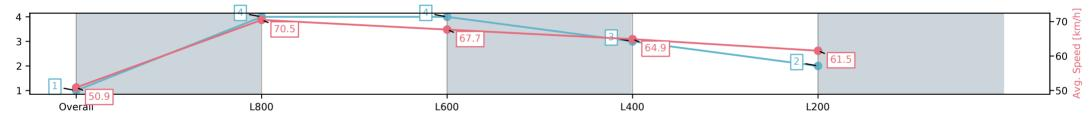
Race 2: Sportsbet Fast Form Maiden Plate - 1000m

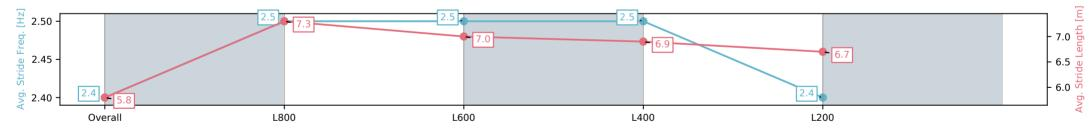
15 February 2025 - 1:02PM



Track Rating: Good 4, Weather: Overcast, Rail Position: +3m 1000m-W/Post, True Remainder

Section	Overall	L800	L600	L400	L200
Section Times	0:57.71[1] (0:14.18)	0:43.53[4] (0:10.24)	0:33.29[4] (0:10.63)	0:22.66[3] (0:11.09)	0:11.57[2] (0:11.56)
Average Speed [km/h]	50.9	70.5	67.7	64.9	61.5
Top Speed [km/h]	71.0	71.9	69.3	65.5	63.6
Avg. Dist. to Rail [m]	3.7	1.3	0.2	0.3	2.0
Avg. Stride Freq. [Hz]	2.4	2.5	2.5	2.5	2.4
Avg. Stride Length [m]	5.8	7.3	7.0	6.9	6.7





Report Created: Sat 15 February 2025 13:51:09 GMT+11 (Note: Timing is based on positional data)

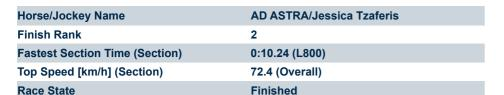
[] Ranking at each section and finish

:--.- No data available at this section

NA No data available

Race State







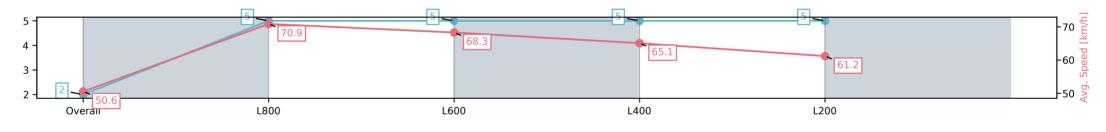
Race 2: Sportsbet Fast Form Maiden Plate - 1000m

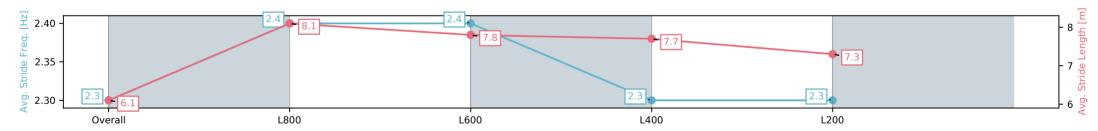
15 February 2025 - 1:02PM



Track Rating: Good 4, Weather: Overcast, Rail Position: +3m 1000m-W/Post, True Remainder

Section	Overall	L800	L600	L400	L200
Section Times	0:58.04[2] (0:14.23)	0:43.81[5] (0:10.24)	0:33.57[5] (0:10.78)	0:22.79[5] (0:11.16)	0:11.63[5] (0:11.63)
Average Speed [km/h]	50.6	70.9	68.3	65.1	61.2
Top Speed [km/h]	71.2	72.4	69.0	66.4	63.9
Avg. Dist. to Rail [m]	9.4	2.7	3.8	5.7	6.8
Avg. Stride Freq. [Hz]	2.3	2.4	2.4	2.3	2.3
Avg. Stride Length [m]	6.1	8.1	7.8	7.7	7.3





Report Created: Sat 15 February 2025 13:51:10 GMT+11 (Note: Timing is based on positional data)

[] Ranking at each section and finish

:--.- No data available at this section



Horse/Jockey Name	ARAMOSO/Kayla Crowther
Finish Rank	3
Fastest Section Time (Section)	0:10.21 (L800)
Top Speed [km/h] (Section)	71.7 (Overall)
Race State	Finished



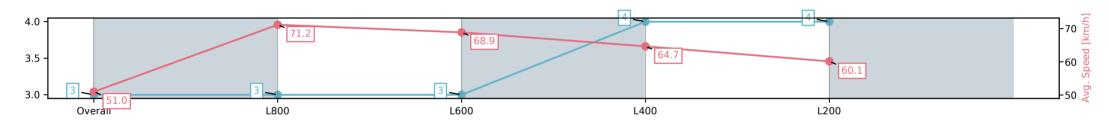
Race 2: Sportsbet Fast Form Maiden Plate - 1000m

15 February 2025 - 1:02PM



Track Rating: Good 4, Weather: Overcast, Rail Position: +3m 1000m-W/Post, True Remainder

Section	Overall	L800	L600	L400	L200
Section Times	0:58.11[3] (0:14.13)	0:43.98[3] (0:10.21)	0:33.77[3] (0:10.72)	0:23.05[4] (0:11.20)	0:11.85[4] (0:11.85)
Average Speed [km/h]	51.0	71.2	68.9	64.7	60.1
Top Speed [km/h]	70.3	71.7	70.2	66.4	62.8
Avg. Dist. to Rail [m]	6.9	3.1	4.0	4.3	6.2
Avg. Stride Freq. [Hz]	2.4	2.5	2.4	2.4	2.3
Avg. Stride Length [m]	5.9	7.8	7.8	7.5	7.1





Report Created: Sat 15 February 2025 13:51:11 GMT+11 (Note: Timing is based on positional data)

Ranking at each section and finish

:--.- No data available at this section



Horse/Jockey Name	SECRET WONDER/Jake Toeroek
Finish Rank	4
Fastest Section Time (Section)	0:10.04 (L800)
Top Speed [km/h] (Section)	73.2 (Overall)
Race State	Finished



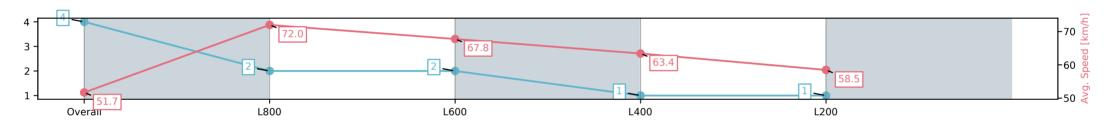
Race 2: Sportsbet Fast Form Maiden Plate - 1000m

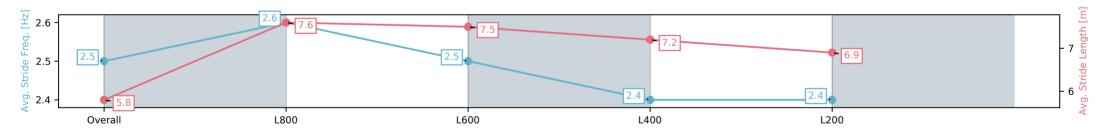
15 February 2025 - 1:02PM



Track Rating: Good 4, Weather: Overcast, Rail Position: +3m 1000m-W/Post, True Remainder

Section	Overall	L800	L600	L400	L200
Section Times	0:58.31[4] (0:13.94)	0:44.37[2] (0:10.04)	0:34.33[2] (0:10.75)	0:23.58[1] (0:11.40)	0:12.18[1] (0:12.18)
Average Speed [km/h]	51.7	72.0	67.8	63.4	58.5
Top Speed [km/h]	73.2	73.1	68.8	64.8	61.1
Avg. Dist. to Rail [m]	4.6	1.7	2.1	2.6	3.8
Avg. Stride Freq. [Hz]	2.5	2.6	2.5	2.4	2.4
Avg. Stride Length [m]	5.8	7.6	7.5	7.2	6.9







Ranking at each section and finish

:--.- No data available at this section



Horse/Jockey Name	THIRD MASTER/Jacob Opperman
Finish Rank	5
Fastest Section Time (Section)	0:10.10 (L800)
Top Speed [km/h] (Section)	73.9 (Overall)
Race State	Finished



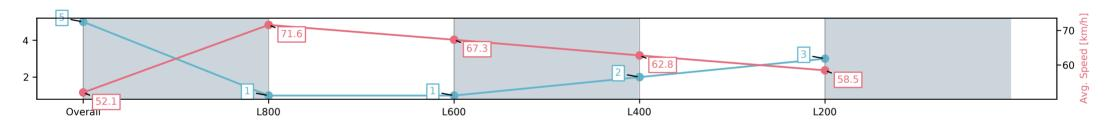
Race 2: Sportsbet Fast Form Maiden Plate - 1000m

15 February 2025 - 1:02PM



Track Rating: Good 4, Weather: Overcast, Rail Position: +3m 1000m-W/Post, True Remainder

Section	Overall	L800	L600	L400	L200
Section Times	0:58.42[5] (0:13.83)	0:44.59[1] (0:10.10)	0:34.49[1] (0:10.80)	0:23.69[2] (0:11.50)	0:12.19[3] (0:12.19)
Average Speed [km/h]	52.1	71.6	67.3	62.8	58.5
Top Speed [km/h]	73.9	72.6	69.6	64.3	61.1
Avg. Dist. to Rail [m]	3.1	1.3	1.8	1.5	2.6
Avg. Stride Freq. [Hz]	2.4	2.4	2.3	2.3	2.2
Avg. Stride Length [m]	6.1	8.0	8.1	7.7	7.3







Ranking at each section and finish

:--.- No data available at this section



Horse/Jockey Name	ONLYCHANCEWEGET/Justin Potter
Finish Rank	6
Fastest Section Time (Section)	0:10.25 (L800)
Top Speed [km/h] (Section)	71.2 (Overall)
Race State	Finished



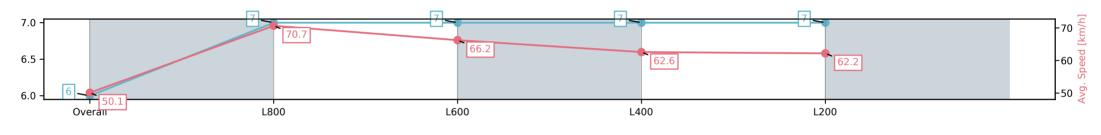
Race 2: Sportsbet Fast Form Maiden Plate - 1000m

15 February 2025 - 1:02PM



Track Rating: Good 4, Weather: Overcast, Rail Position: +3m 1000m-W/Post, True Remainder

Section	Overall	L800	L600	L400	L200
Section Times	0:58.65[6] (0:14.36)	0:44.29[7] (0:10.25)	0:34.04[7] (0:11.03)	0:23.01[7] (0:11.56)	0:11.45[7] (0:11.45)
Average Speed [km/h]	50.1	70.7	66.2	62.6	62.2
Top Speed [km/h]	69.9	71.2	68.8	63.7	63.6
Avg. Dist. to Rail [m]	6.3	2.2	2.5	3.2	5.8
Avg. Stride Freq. [Hz]	2.3	2.4	2.3	2.3	2.4
Avg. Stride Length [m]	5.9	7.7	7.9	7.6	7.3



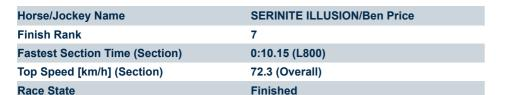




] Ranking at each section and finish

:--.- No data available at this section







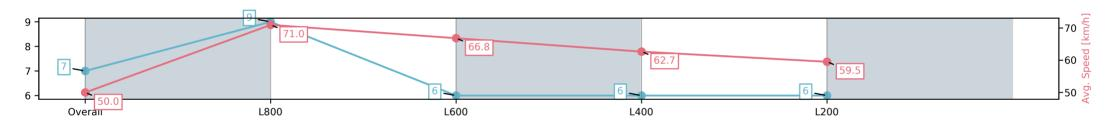
Race 2: Sportsbet Fast Form Maiden Plate - 1000m

15 February 2025 - 1:02PM



Track Rating: Good 4, Weather: Overcast, Rail Position: +3m 1000m-W/Post, True Remainder

Section	Overall	L800	L600	L400	L200
Section Times	0:58.88[7] (0:14.42)	0:44.46[9] (0:10.15)	0:34.31[6] (0:10.83)	0:23.48[6] (0:11.53)	0:11.95[6] (0:11.95)
Average Speed [km/h]	50.0	71.0	66.8	62.7	59.5
Top Speed [km/h]	71.5	72.3	68.8	64.0	61.7
Avg. Dist. to Rail [m]	4.5	0.3	1.0	2.2	4.3
Avg. Stride Freq. [Hz]	2.3	2.5	2.4	2.3	2.3
Avg. Stride Length [m]	6.1	8.0	7.7	7.4	7.1





Report Created: Sat 15 February 2025 13:51:13 GMT+11 (Note: Timing is based on positional data)

] Ranking at each section and finish

:--.- No data available at this section



Horse/Jockey Name	REIGNING STAR/Alana Livesey
Finish Rank	8
Fastest Section Time (Section)	0:10.40 (L800)
Top Speed [km/h] (Section)	70.1 (Overall)

Finished



Morphettville Parks SA - Professional

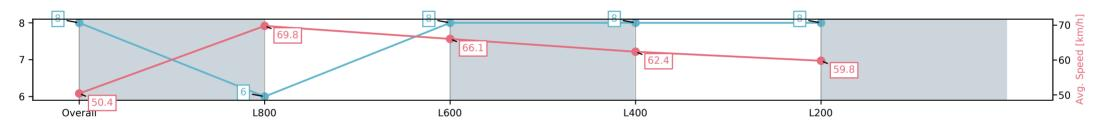
Race 2: Sportsbet Fast Form Maiden Plate - 1000m

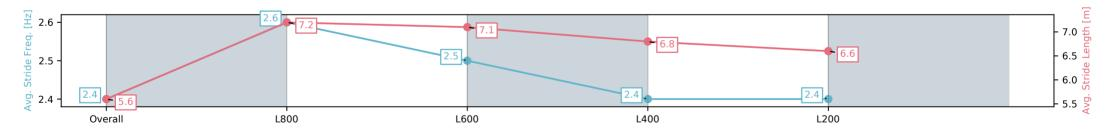
15 February 2025 - 1:02PM



Track Rating: Good 4, Weather: Overcast, Rail Position: +3m 1000m-W/Post, True Remainder

Section	Overall	L800	L600	L400	L200
Section Times	0:59.36[8] (0:14.28)	0:45.08[6] (0:10.40)	0:34.68[8] (0:11.16)	0:23.52[8] (0:11.59)	0:11.93[8] (0:11.93)
Average Speed [km/h]	50.4	69.8	66.1	62.4	59.8
Top Speed [km/h]	69.3	70.1	67.5	63.4	61.5
Avg. Dist. to Rail [m]	8.2	3.2	4.0	3.6	5.5
Avg. Stride Freq. [Hz]	2.4	2.6	2.5	2.4	2.4
Avg. Stride Length [m]	5.6	7.2	7.1	6.8	6.6





Report Created: Sat 15 February 2025 13:51:14 GMT+11 (Note: Timing is based on positional data)

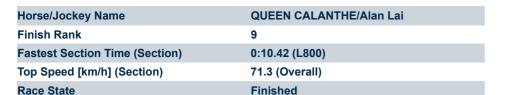
[] Ranking at each section and finish

:--.- No data available at this section

NA No data available

Race State







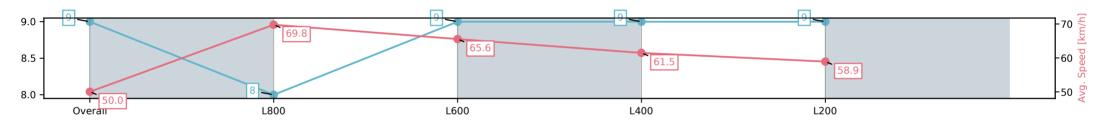
Race 2: Sportsbet Fast Form Maiden Plate - 1000m

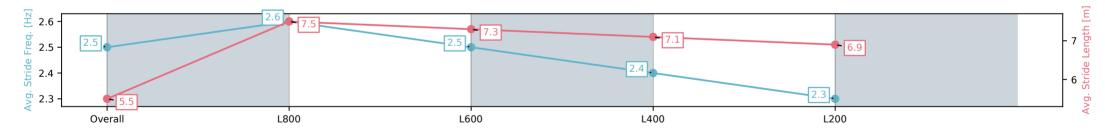
15 February 2025 - 1:02PM



Track Rating: Good 4, Weather: Overcast, Rail Position: +3m 1000m-W/Post, True Remainder

Section	Overall	L800	L600	L400	L200
Section Times	0:59.96[9] (0:14.39)	0:45.57[8] (0:10.42)	0:35.15[9] (0:11.31)	0:23.84[9] (0:11.75)	0:12.09[9] (0:12.09)
Average Speed [km/h]	50.0	69.8	65.6	61.5	58.9
Top Speed [km/h]	69.0	71.3	67.1	63.0	61.5
Avg. Dist. to Rail [m]	8.9	4.1	4.6	1.9	3.9
Avg. Stride Freq. [Hz]	2.5	2.6	2.5	2.4	2.3
Avg. Stride Length [m]	5.5	7.5	7.3	7.1	6.9





Report Created: Sat 15 February 2025 13:51:15 GMT+11 (Note: Timing is based on positional data)

[] Ranking at each section and finish

:--.- No data available at this section

