

Morphettville SA

Race 9: Grand Syndicates Handicap - 1050m

08 February 2025 - 5:21PM

Track Rating: Good 3, Weather: Fine, Rail Position: +5m Entire



Section Field Time	es						Overall 0:59.96 (0:05.50)	L1000 0:54.46 (0:10.54)	L800 0:43.92 (0:10.28)	L600 0:33.63 (0:10.78)	L400 0:22.85 (0:11.03)	L200 0:11.82 (0:11.82)		
Position	#	Horse/Jockey	Barrier	Top Speed [km/h]	Fastest Section	First 400m							Margin	Distance Travelled From Winner [m]
1	3	OVEREXTEND	12	72.1	0:10.36	0:24.18	0:59.96	0:54.04 [13]	0:43.52 [2]	0:33.16 [2]	0:22.61 [2]	0:11.67 [2]	0:59.96	
		Taylor Johnstone		1000-800	800-600		(0:05.92)	(0:10.52)	(0:10.36)	(0:10.55)	(0:10.94)	(0:11.67)		
2	15	VEXATIOUS DANCER	10	72.7	0:10.28	0:23.72	1:00.06	0:54.39 [2]	0:44.02 [1]	0:33.73 [1]	0:22.96 [1]	0:11.92 [1]	0.65L	+1
		Ben Price		1200-1000	800-600		(0:05.67)	(0:10.37)	(0:10.28)	(0:10.77)	(0:11.04)	(0:11.92)		
3	5	THE MAGISTRATE	9	71.0	0:10.46	0:24.30	1:00.17	0:54.25 [12]	0:43.66 [3]	0:33.20 [4]	0:22.60 [3]	0:11.60 [3]	1.26L	+1
		Jacob Opperman		1200-1000	800-600		(0:05.92)	(0:10.59)	(0:10.46)	(0:10.60)	(0:11.00)	(0:11.60)		
4	13	REINE OF NINE	7	70.2	0:10.56	0:24.66	1:00.39	0:54.89 [1]	0:43.69 [5]	0:33.12 [6]	0:22.55 [6]	0:11.66 [5]	2.59L	+4
		Todd Pannell		1000-800	800-600		(0:05.50)	(0:11.20)	(0:10.56)	(0:10.56)	(0:10.89)	(0:11.66)		
5	1	YASUKE	14	70.8	0:10.42	0:24.51	1:00.42	0:54.52 [11]	0:43.68 [6]	0:33.26 [5]	0:22.62 [5]	0:11.70 [4]	2.79L	+0
		Rochelle Milnes		1000-800	800-600		(0:05.90)	(0:10.84)	(0:10.42)	(0:10.64)	(0:10.92)	(0:11.70)		
6	8	STARTIDE	11	70.6	0:10.51	0:25.05	1:00.50	0:54.80 [5]	0:43.37 [11]	0:32.85 [9]	0:22.34 [8]	0:11.66 [8]	3.24L	+4
		Lachlan Neindorf		800-600	600-400		(0:05.70)	(0:11.43)	(0:10.52)	(0:10.51)	(0:10.68)	(0:11.66)		
7	10	LEFT TURN CLYDE	8	70.8	0:10.41	0:24.78	1:00.55	0:54.68 [9]	0:43.56 [7]	0:33.15 [7]	0:22.54 [7]	0:11.72 [7]	3.52L	+5
		Manoel Nunes		1000-800	800-600		(0:05.87)	(0:11.12)	(0:10.41)	(0:10.61)	(0:10.82)	(0:11.72)		
8	7	KALASEC	13	70.1	0:10.53	0:25.07	1:00.65	0:54.77 [10]	0:43.53 [10]	0:33.00 [8]	0:22.46 [9]	0:11.59 [9]	4.12L	+5
		Jake Toeroek		800-600	800-600		(0:05.88)	(0:11.24)	(0:10.53)	(0:10.54)	(0:10.87)	(0:11.59)		
9	12	MY RUBY	6	69.3	0:10.60	0:25.00	1:00.98	0:55.29 [3]	0:43.90 [8]	0:33.29 [10]	0:22.69 [10]	0:11.75 [10]	6.11L	+1
		Emily Finnegan		1000-800	600-400		(0:05.69)	(0:11.39)	(0:10.61)	(0:10.60)	(0:10.94)	(0:11.75)		
10	17	FOSTER STREET	2	69.4	0:10.62	0:25.25	1:01.06	0:55.22 [8]	0:43.80 [12]	0:33.18 [12]	0:22.54 [11]	0:11.58 [11]	6.59L	+4
		Felicity Atkinson		800-600	800-600		(0:05.84)	(0:11.42)	(0:10.62)	(0:10.64)	(0:10.96)	(0:11.57)		

Scratched: Fun Forever (#11), Sabermetric (#14), Rubikton (#16)

Report Created: Sat 08 February 2025 18:10:09 GMT+11 (Note: Timing is based on positional data)

[] Position in running at each section and finish

-:--- No data available at this section

NA No data available

Background shading for fastest section

Saddle cloth number

DNF Did not finish

DNT Did not track





Morphettville SA

Race 9: Grand Syndicates Handicap - 1050m

08 February 2025 - 5:21PM

Track Rating: Good 3, Weather: Fine, Rail Position: +5m Entire



Section Field Time	es						Overall 0:59.96 (0:05.50)	L1000 0:54.46 (0:10.54)	L800 0:43.92 (0:10.28)	L600 0:33.63 (0:10.78)	L400 0:22.85 (0:11.03)	L200 0:11.82 (0:11.82)		
Position	#	Horse/Jockey	Barrier	Top Speed [km/h]	Fastest Section	First 400m							Margin	Distance Travelled From Winner [m]
11	9	COOL THE JETS	4	72.7	0:10.41	0:24.31	1:01.32	0:55.55 [7]	0:44.78 [4]	0:34.37 [3]	0:23.73 [4]	0:12.56 [6]	8.1L	+2
		Teagan Voorham		1200-1000	800-600		(0:05.77)	(0:10.77)	(0:10.41)	(0:10.64)	(0:11.17)	(0:12.56)		
12	2	LUMBER PUNK	3	70.8	0:10.54	0:25.60	1:01.37	0:55.10 [14]	0:43.86 [14]	0:33.32 [14]	0:22.46 [14]	0:11.48 [14]	8.42L	+5
		Margaret Collett		1000-800	800-600		(0:06.27)	(0:11.24)	(0:10.54)	(0:10.86)	(0:10.98)	(0:11.48)		
13	4	CLARENCE	1	68.6	0:10.71	0:25.17	1:01.62	0:55.93 [4]	0:44.52 [9]	0:33.80 [11]	0:23.09 [12]	0:11.87 [12]	9.92L	-2
		Kayla Crowther		800-600	600-400		(0:05.69)	(0:11.41)	(0:10.72)	(0:10.71)	(0:11.22)	(0:11.87)		
14	6	HALLSTATT	5	69.3	0:10.66	0:25.26	1:01.68	0:55.92 [6]	0:44.40 [13]	0:33.74 [13]	0:22.98 [13]	0:11.88 [13]	10.26L	+6
		Alana Livesey		800-600	800-600		(0:05.76)	(0:11.52)	(0:10.66)	(0:10.76)	(0:11.10)	(0:11.88)		

Scratched: Fun Forever (#11), Sabermetric (#14), Rubikton (#16)

Report Created: Sat 08 February 2025 18:10:09 GMT+11 (Note: Timing is based on positional data)

[] Position in running at each section and finish
-:--- No data available at this section

-:--.- No data available at

No data available

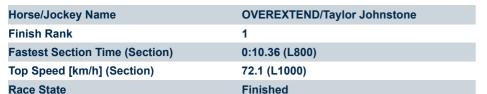
Background shading for fastest section

Saddle cloth number

DNF Did not finish

DNT Did not track







Race 9: Grand Syndicates Handicap - 1050m 08 February 2025 - 5:21PM





Track Rating: Good 3, Weather: Fine, Rail Position: +5m Entire

Section	Overall	L1000	L800	L600	L400	L200
Section Times	0:59.96[1] (0:05.92)	0:54.04[13] (0:10.52)	0:43.52[2] (0:10.36)	0:33.16[2] (0:10.55)	0:22.61[2] (0:10.94)	0:11.67[2] (0:11.67)
Average Speed [km/h]	30.8	68.6	70.0	68.4	66.0	61.7
Top Speed [km/h]	59.7	70.9	72.1	69.0	67.4	65.6
Avg. Dist. to Rail [m]	13.0	8.6	2.7	0.5	5.1	7.0
Avg. Stride Freq. [Hz]	2.2	2.6	2.5	2.5	2.5	2.4
Avg. Stride Length [m]	2.9	7.4	7.7	7.6	7.4	7.2







Ranking at each section and finish

:--.- No data available at this section



Horse/Jockey Name	VEXATIOUS DANCER/Ben Price
Finish Rank	2
Fastest Section Time (Section)	0:10.28 (L800)
Top Speed [km/h] (Section)	72.7 (Overall)
Race State	Finished



Race 9: Grand Syndicates Handicap - 1050m

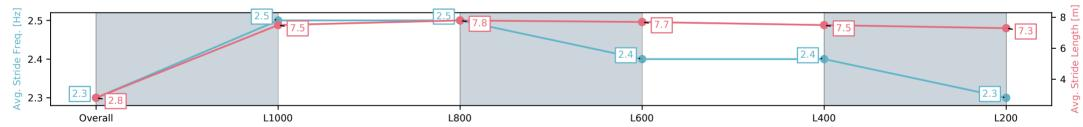


08 February 2025 - 5:21PM

Track Rating: Good 3, Weather: Fine, Rail Position: +5m Entire

Section	Overall	L1000	L800	L600	L400	L200
Section Times	1:00.06[2] (0:05.67)	0:54.39[2] (0:10.37)	0:44.02[1] (0:10.28)	0:33.73[1] (0:10.77)	0:22.96[1] (0:11.04)	0:11.92[1] (0:11.92)
Average Speed [km/h]	31.9	69.5	70.7	67.3	65.6	60.4
Top Speed [km/h]	60.4	72.7	72.7	68.2	67.2	64.7
Avg. Dist. to Rail [m]	11.1	7.3	2.3	1.6	5.2	5.5
Avg. Stride Freq. [Hz]	2.3	2.5	2.5	2.4	2.4	2.3
Avg. Stride Length [m]	2.8	7.5	7.8	7.7	7.5	7.3



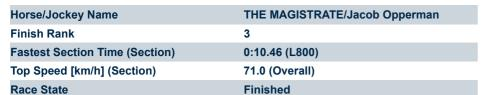




[] Ranking at each section and finish

:--.- No data available at this section







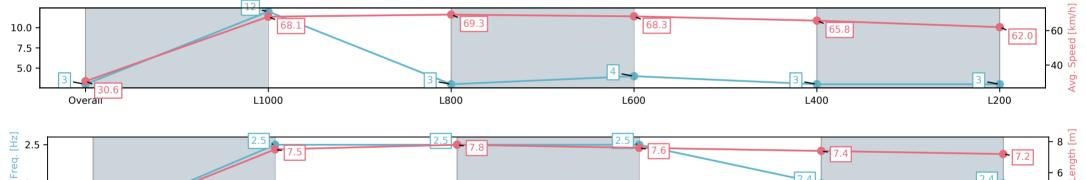
Race 9: Grand Syndicates Handicap - 1050m

08 February 2025 - 5:21PM



Track Rating: Good 3, Weather: Fine, Rail Position: +5m Entire

Section	Overall	L1000	L800	L600	L400	L200
Section Times	1:00.17[3] (0:05.92)	0:54.25[12] (0:10.59)	0:43.66[3] (0:10.46)	0:33.20[4] (0:10.60)	0:22.60[3] (0:11.00)	0:11.60[3] (0:11.60)
Average Speed [km/h]	30.6	68.1	69.3	68.3	65.8	62.0
Top Speed [km/h]	60.9	71.0	70.6	69.2	67.3	64.3
Avg. Dist. to Rail [m]	9.9	6.1	2.2	0.9	4.8	8.0
Avg. Stride Freq. [Hz]	2.3	2.5	2.5	2.5	2.4	2.4
Avg. Stride Length [m]	2.8	7.5	7.8	7.6	7.4	7.2



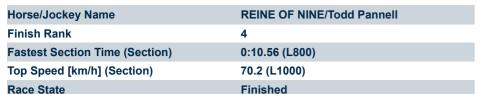




Ranking at each section and finish

:--.- No data available at this section







Race 9: Grand Syndicates Handicap - 1050m

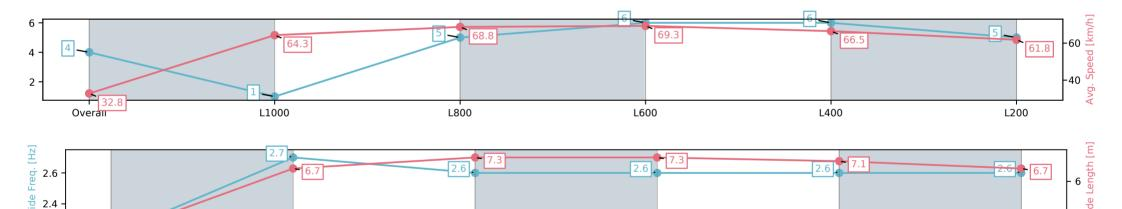
L400



08 February 2025 - 5:21PM

Track Rating: Good 3, Weather: Fine, Rail Position: +5m Entire

Section	Overall	L1000	L800	L600	L400	L200
Section Times	1:00.39[4] (0:05.50)	0:54.89[1] (0:11.20)	0:43.69[5] (0:10.56)	0:33.12[6] (0:10.56)	0:22.55[6] (0:10.89)	0:11.66[5] (0:11.66)
Average Speed [km/h]	32.8	64.3	68.8	69.3	66.5	61.8
Top Speed [km/h]	54.2	68.6	70.2	69.9	68.6	65.1
Avg. Dist. to Rail [m]	8.5	6.5	2.9	3.2	7.5	10.9
Avg. Stride Freq. [Hz]	2.2	2.7	2.6	2.6	2.6	2.6
Avg. Stride Length [m]	3.1	6.7	7.3	7.3	7.1	6.7



L600

L800



L1000

[] Ranking at each section and finish

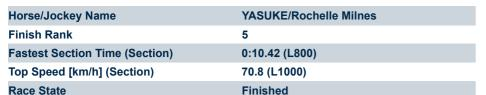
:--.- No data available at this section

Overall

NA No data available



L200





Race 9: Grand Syndicates Handicap - 1050m

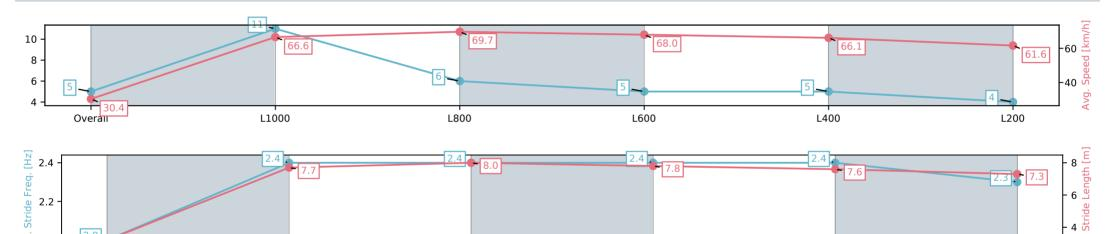
L400



08 February 2025 - 5:21PM

Track Rating: Good 3, Weather: Fine, Rail Position: +5m Entire

Section	Overall	L1000	L800	L600	L400	L200
Section Times	1:00.42[5] (0:05.90)	0:54.52[11] (0:10.84)	0:43.68[6] (0:10.42)	0:33.26[5] (0:10.64)	0:22.62[5] (0:10.92)	0:11.70[4] (0:11.70)
Average Speed [km/h]	30.4	66.6	69.7	68.0	66.1	61.6
Top Speed [km/h]	60.6	70.6	70.8	68.8	67.9	63.8
Avg. Dist. to Rail [m]	15.4	9.6	2.6	1.0	3.9	6.2
Avg. Stride Freq. [Hz]	2.0	2.4	2.4	2.4	2.4	2.3
Avg. Stride Length [m]	3.2	7.7	8.0	7.8	7.6	7.3



L600

L800



L1000

[] Ranking at each section and finish

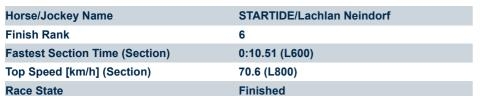
:--.- No data available at this section

Overall

NA No data available



L200





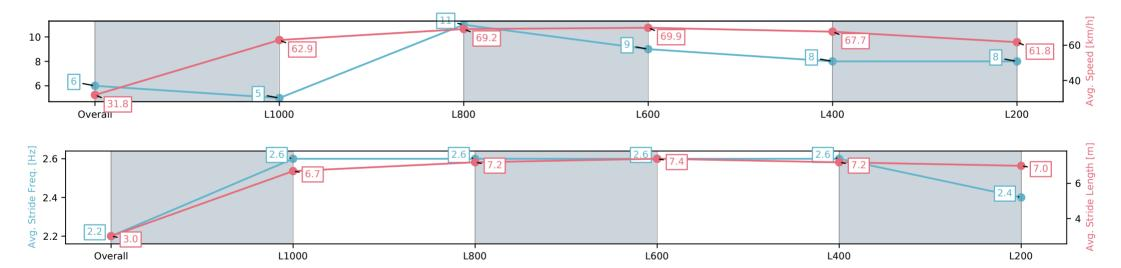
Race 9: Grand Syndicates Handicap - 1050m

08 February 2025 - 5:21PM



Track Rating: Good 3, Weather: Fine, Rail Position: +5m Entire

Section	Overall	L1000	L800	L600	L400	L200
Section Times	1:00.50[6] (0:05.70)	0:54.80[5] (0:11.43)	0:43.37[11] (0:10.52)	0:32.85[9] (0:10.51)	0:22.34[8] (0:10.68)	0:11.66[8] (0:11.66)
Average Speed [km/h]	31.8	62.9	69.2	69.9	67.7	61.8
Top Speed [km/h]	54.2	67.9	69.8	70.6	69.2	65.8
Avg. Dist. to Rail [m]	11.7	7.4	2.8	3.7	4.7	5.2
Avg. Stride Freq. [Hz]	2.2	2.6	2.6	2.6	2.6	2.4
Avg. Stride Length [m]	3.0	6.7	7.2	7.4	7.2	7.0





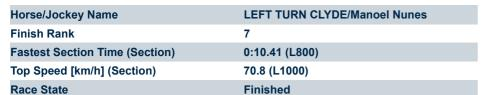
Ranking at each section and finish

No data available at this section

No data available NA



Page 8/16





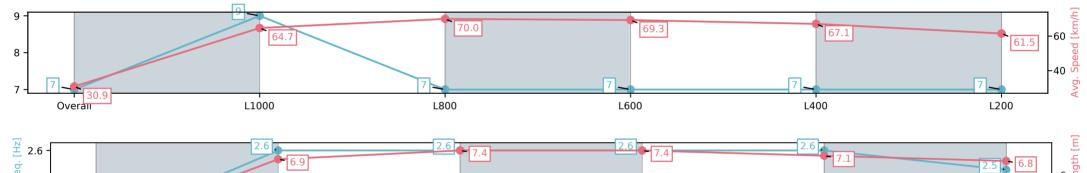
Race 9: Grand Syndicates Handicap - 1050m

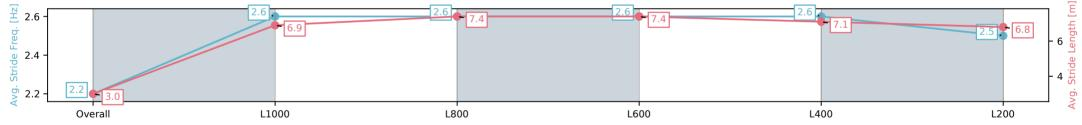
08 February 2025 - 5:21PM



Track Rating: Good 3, Weather: Fine, Rail Position: +5m Entire

Section	Overall	L1000	L800	L600	L400	L200
Section Times	1:00.55[7] (0:05.87)	0:54.68[9] (0:11.12)	0:43.56[7] (0:10.41)	0:33.15[7] (0:10.61)	0:22.54[7] (0:10.82)	0:11.72[7] (0:11.72)
Average Speed [km/h]	30.9	64.7	70.0	69.3	67.1	61.5
Top Speed [km/h]	56.0	68.9	70.8	70.3	69.5	64.4
Avg. Dist. to Rail [m]	8.7	6.5	2.9	4.1	7.7	11.5
Avg. Stride Freq. [Hz]	2.2	2.6	2.6	2.6	2.6	2.5
Avg. Stride Length [m]	3.0	6.9	7.4	7.4	7.1	6.8



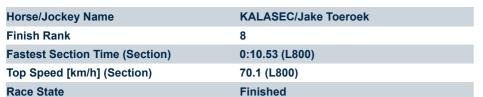




[] Ranking at each section and finish

:--.- No data available at this section







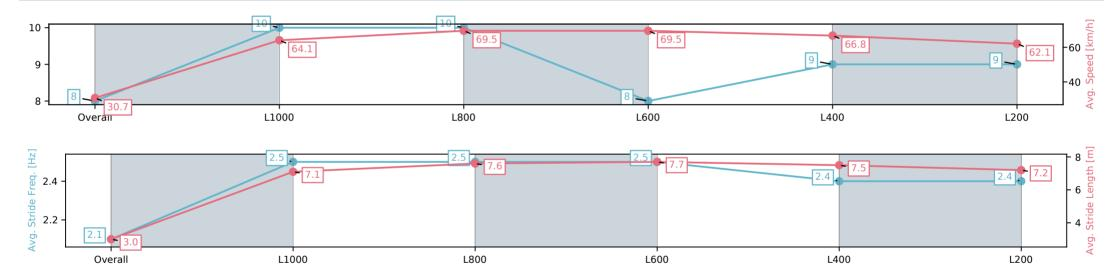
Race 9: Grand Syndicates Handicap - 1050m



08 February 2025 - 5:21PM

Track Rating: Good 3, Weather: Fine, Rail Position: +5m Entire

Section Overall L1000 L800 L600 L400 L200 Section Times 1:00.65[8] (0:05.88) 0:54.77[10] (0:11.24) 0:43.53[10] (0:10.53) 0:33.00[8] (0:10.54) 0:22.46[9] (0:10.59] 0:11.59[9] (0:11.59[9] (0:11.59[9] (0:10.54) 0:10.087) (0:11.59[9] (0:11.59[9] (0:10.54) 0:10.87[9] (0:10.87[9] (0:11.59[9] (0:11.59[9] (0:10.54) 0:10.87[9] (0:10.87[9] (0:11.59[9] (0:10.54) 0:10.54[9] (0:10.54) 0:10.87[9] (0:10.54[9] (0:10.57[9] (0:11.59[9] (0:10.54) 0:10.57[9] (0:10.59[9] (0:10.57[
Section Times (0:05.88) (0:11.24) (0:10.53) (0:10.54) (0:10.87) (0:11.59) Average Speed [km/h] 30.7 64.1 69.5 69.5 66.8 62.1 Top Speed [km/h] 56.0 69.8 70.0 70.1 69.3 64.8 Avg. Dist. to Rail [m] 14.4 10.0 4.4 3.7 7.5 13.2 Avg. Stride Freq. [Hz] 2.1 2.5 2.5 2.5 2.4 2.4	Section	Overall	L1000	L800	L600	L400	L200
Top Speed [km/h] 56.0 69.8 70.0 70.1 69.3 64.8 Avg. Dist. to Rail [m] 14.4 10.0 4.4 3.7 7.5 13.2 Avg. Stride Freq. [Hz] 2.1 2.5 2.5 2.5 2.4 2.4	Section Times						
Avg. Dist. to Rail [m] 14.4 10.0 4.4 3.7 7.5 13.2 Avg. Stride Freq. [Hz] 2.1 2.5 2.5 2.5 2.4 2.4	Average Speed [km/h]	30.7	64.1	69.5	69.5	66.8	62.1
Avg. Stride Freq. [Hz] 2.1 2.5 2.5 2.5 2.4 2.4	Top Speed [km/h]	56.0	69.8	70.0	70.1	69.3	64.8
	Avg. Dist. to Rail [m]	14.4	10.0	4.4	3.7	7.5	13.2
Avg. Stride Length [m] 3.0 7.1 7.6 7.7 7.5 7.5	Avg. Stride Freq. [Hz]	2.1	2.5	2.5	2.5	2.4	2.4
	Avg. Stride Length [m]	3.0	7.1	7.6	7.7	7.5	7.2





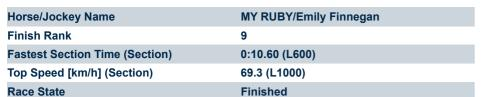
Ranking at each section and finish

:--.- No data available at this section

NA No data available



Page 10/16





Race 9: Grand Syndicates Handicap - 1050m

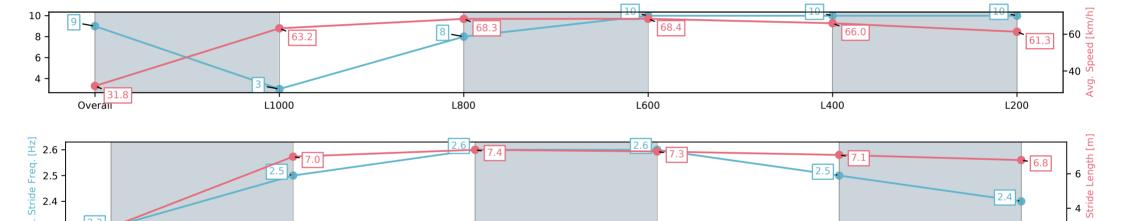
08 February 2025 - 5:21PM

L400



Track Rating: Good 3, Weather: Fine, Rail Position: +5m Entire

Section	Overall	L1000	L800	L600	L400	L200
Section Times	1:00.98[9] (0:05.69)	0:55.29[3] (0:11.39)	0:43.90[8] (0:10.61)	0:33.29[10] (0:10.60)	0:22.69[10] (0:10.94)	0:11.75[10] (0:11.75)
Average Speed [km/h]	31.8	63.2	68.3	68.4	66.0	61.3
Top Speed [km/h]	53.8	67.6	69.3	69.2	67.8	64.8
Avg. Dist. to Rail [m]	7.7	5.3	2.3	1.3	5.5	9.5
Avg. Stride Freq. [Hz]	2.3	2.5	2.6	2.6	2.5	2.4
Avg. Stride Length [m]	2.9	7.0	7.4	7.3	7.1	6.8



L600

L800



L1000

[] Ranking at each section and finish

:--.- No data available at this section

Overall

NA No data available



L200

Horse/Jockey Name	FOSTER STREET/Felicity Atkinson
Finish Rank	10
Fastest Section Time (Section)	0:10.62 (L800)
Top Speed [km/h] (Section)	69.4 (L800)
Race State	Finished



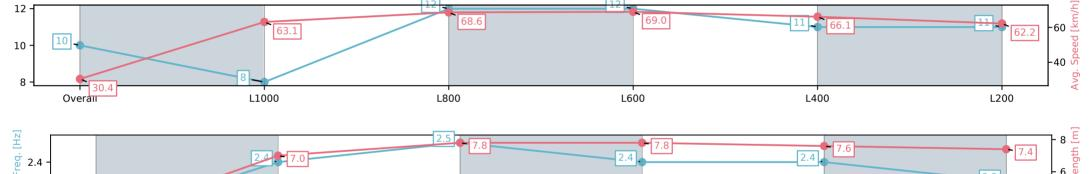
Race 9: Grand Syndicates Handicap - 1050m

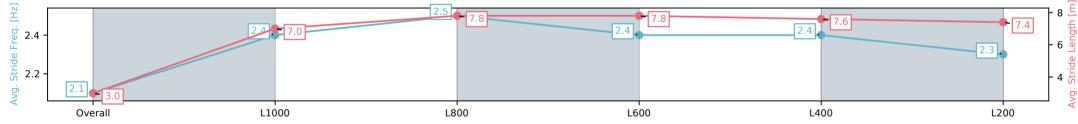
08 February 2025 - 5:21PM



Track Rating: Good 3, Weather: Fine, Rail Position: +5m Entire

Section	Overall	L1000	L800	L600	L400	L200
Section	Overall	L1000	L800	L600	L400	L200
Section Times	1:01.06[10] (0:05.84)	0:55.22[8] (0:11.42)	0:43.80[12] (0:10.62)	0:33.18[12] (0:10.64)	0:22.54[11] (0:10.96)	0:11.58[11] (0:11.57)
Average Speed [km/h]	30.4	63.1	68.6	69.0	66.1	62.2
Top Speed [km/h]	55.4	67.9	69.1	69.4	68.3	65.0
Avg. Dist. to Rail [m]	4.0	3.9	3.4	3.5	7.5	11.0
Avg. Stride Freq. [Hz]	2.1	2.4	2.5	2.4	2.4	2.3
Avg. Stride Length [m]	3.0	7.0	7.8	7.8	7.6	7.4







Ranking at each section and finish

:--.- No data available at this section



Horse/Jockey Name	COOL THE JETS/Teagan Voorham
Finish Rank	11
Fastest Section Time (Section)	0:10.41 (L800)
Top Speed [km/h] (Section)	72.7 (Overall)
Race State	Finished



Race 9: Grand Syndicates Handicap - 1050m

08 February 2025 - 5:21PM

L400

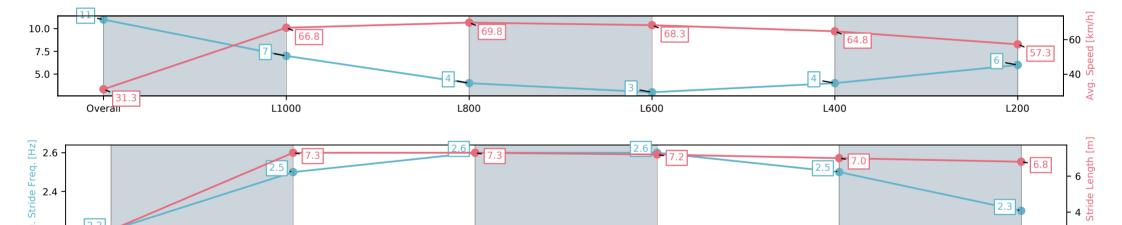


L200

Page 13/16

Track Rating: Good 3, Weather: Fine, Rail Position: +5m Entire

rado Otato	i illioliou					
Section	Overall	L1000	L800	L600	L400	L200
Section Times	1:01.32[11] (0:05.77)	0:55.55[7] (0:10.77)	0:44.78[4] (0:10.41)	0:34.37[3] (0:10.64)	0:23.73[4] (0:11.17)	0:12.56[6] (0:12.56)
Average Speed [km/h]	31.3	66.8	69.8	68.3	64.8	57.3
Top Speed [km/h]	60.6	72.7	72.3	69.5	67.3	61.7
Avg. Dist. to Rail [m]	5.7	4.4	2.4	2.1	4.6	7.0
Avg. Stride Freq. [Hz]	2.2	2.5	2.6	2.6	2.5	2.3
Avg. Stride Length [m]	3.0	7.3	7.3	7.2	7.0	6.8



L600

L800



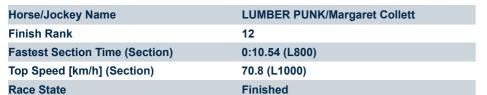
L1000

[] Ranking at each section and finish

:--.- No data available at this section

Overall







Race 9: Grand Syndicates Handicap - 1050m

08 February 2025 - 5:21PM



Track Rating: Good 3, Weather: Fine, Rail Position: +5m Entire

Section	Overall	L1000	L800	L600	L400	L200
Section Times	1:01.37[12] (0:06.27)	0:55.10[14] (0:11.24)	0:43.86[14] (0:10.54)	0:33.32[14] (0:10.86)	0:22.46[14] (0:10.98)	0:11.48[14] (0:11.48)
Average Speed [km/h]	28.4	64.1	69.1	67.9	66.0	62.7
Top Speed [km/h]	54.5	66.9	70.8	69.9	67.4	65.7
Avg. Dist. to Rail [m]	4.8	5.0	3.6	4.7	6.9	8.5
Avg. Stride Freq. [Hz]	2.0	2.4	2.5	2.5	2.5	2.4
Avg. Stride Length [m]	3.1	7.2	7.5	7.5	7.4	7.2



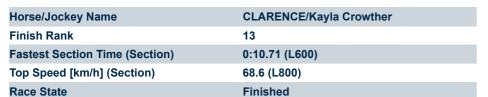




] Ranking at each section and finish

:--.- No data available at this section







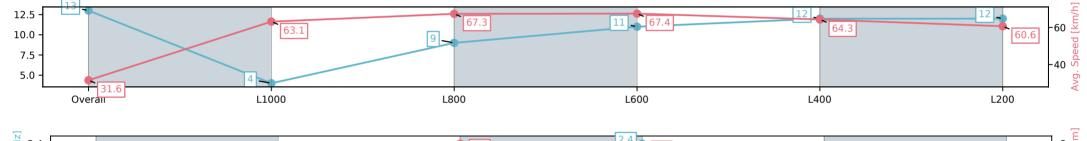
Race 9: Grand Syndicates Handicap - 1050m

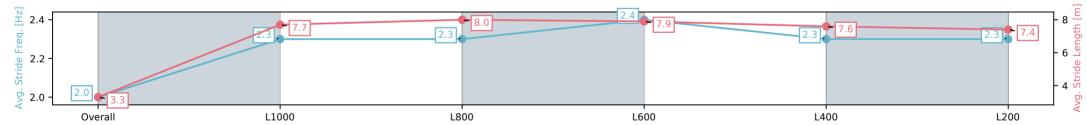


08 February 2025 - 5:21PM

Track Rating: Good 3, Weather: Fine, Rail Position: +5m Entire

Section	Overall	L1000	L800	L600	L400	L200
Section Times	1:01.62[13] (0:05.69)	0:55.93[4] (0:11.41)	0:44.52[9] (0:10.72)	0:33.80[11] (0:10.71)	0:23.09[12] (0:11.22)	0:11.87[12] (0:11.87)
Average Speed [km/h]	31.6	63.1	67.3	67.4	64.3	60.6
Top Speed [km/h]	55.4	66.4	68.3	68.6	66.5	63.1
Avg. Dist. to Rail [m]	3.2	1.9	0.8	0.5	2.8	4.4
Avg. Stride Freq. [Hz]	2.0	2.3	2.3	2.4	2.3	2.3
Avg. Stride Length [m]	3.3	7.7	8.0	7.9	7.6	7.4







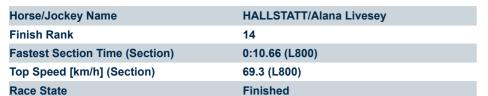
Ranking at each section and finish

:--.- No data available at this section

NA No data available



Page 15/16





Race 9: Grand Syndicates Handicap - 1050m

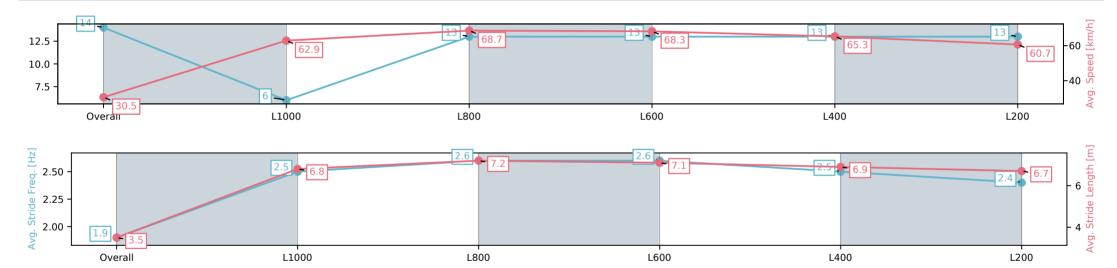


08 February 2025 - 5:21PM

Track Rating: Good 3, Weather: Fine, Rail Position: +5m Entire

Morphettville	

Section Overall L1000 L800 L600 L400 L200 Section Times 1:01.68[14] (0:05.76) 0:55.92[6] (0:11.52) 0:44.40[13] (0:10.66) 0:33.74[13] (0:10.76) 0:22.98[13] (0:11.88[13] (0:11.88) Average Speed [km/h] 30.5 62.9 68.7 68.3 65.3 60.7 Top Speed [km/h] 53.9 67.6 69.3 69.3 66.9 63.3 Avg. Dist. to Rail [m] 6.2 5.0 4.0 4.1 7.3 8.3 Avg. Stride Freq. [Hz] 1.9 2.5 2.6 2.6 2.5 2.4 Avg. Stride Length [m] 3.5 6.8 7.2 7.1 6.9 6.7							
Section Times (0:05.76) (0:11.52) (0:10.66) (0:10.76) (0:11.10) (0:11.88) Average Speed [km/h] 30.5 62.9 68.7 68.3 65.3 60.7 Top Speed [km/h] 53.9 67.6 69.3 69.3 66.9 63.3 Avg. Dist. to Rail [m] 6.2 5.0 4.0 4.1 7.3 8.3 Avg. Stride Freq. [Hz] 1.9 2.5 2.6 2.6 2.5 2.4	Section	Overall	L1000	L800	L600	L400	L200
Top Speed [km/h] 53.9 67.6 69.3 69.3 66.9 63.3 Avg. Dist. to Rail [m] 6.2 5.0 4.0 4.1 7.3 8.3 Avg. Stride Freq. [Hz] 1.9 2.5 2.6 2.6 2.5 2.4	Section Times	• •					
Avg. Dist. to Rail [m] 6.2 5.0 4.0 4.1 7.3 8.3 Avg. Stride Freq. [Hz] 1.9 2.5 2.6 2.6 2.5 2.4	Average Speed [km/h]	30.5	62.9	68.7	68.3	65.3	60.7
Avg. Stride Freq. [Hz] 1.9 2.5 2.6 2.6 2.5 2.4	Top Speed [km/h]	53.9	67.6	69.3	69.3	66.9	63.3
	Avg. Dist. to Rail [m]	6.2	5.0	4.0	4.1	7.3	8.3
Avg. Stride Length [m] 3.5 6.8 7.2 7.1 6.9 6.7	Avg. Stride Freq. [Hz]	1.9	2.5	2.6	2.6	2.5	2.4
	Avg. Stride Length [m]	3.5	6.8	7.2	7.1	6.9	6.7





Ranking at each section and finish

:--.- No data available at this section

