

Section

# **Morphettville Parks SA**

# Race 3: AIG Security Maiden Plate - 1400m

01 February 2025 - 1:38PM

Track Rating: Good 4, Weather: Fine, Rail Position: True

Overall

L1200

L1000



L400

L800

L600

Ben Price	:36.07 0:24.23 :11.84) (0:11.77)	
Ben Price		Distance Travelled From Winner [m]
2 7 ROYAL SCRIPTURE Alana Livesey 1400-1200 1200-1000 12	6.07 [1] 0:24.23 [1]	
Alana Livesey 1400-1200 1200-1000 (0:14.01) (0:10.86) (0:11.39) (0:11.49) (0:10.86) (0:11.39) (0:11.49) (0:10.86) (0:11.39) (0:11.49) (0:10.86) (0:11.39) (0:11.49) (0:10.86) (0:11.39) (0:11.49) (0:10.86) (0:10.86) (0:11.39) (0:11.49) (0:10.86) (0:10.92) (0:11.49) (0:10.86) (0:10.92) (0:10.92) (0:10.92) (0:10.92) (0:10.92) (0:11.53) (0:10.92) (0:10.92) (0:11.54) (0:11.53) (0:10.92) (0:11.54) (0:11.53) (0:10.92) (0:10.92) (0:11.54) (0:11.53) (0:10.92) (0:10.92) (0:11.54) (0:11.54) (0:11.53) (0:10.92) (0:10.92) (0:10.92) (0:11.54) (0:10.92) (0:11.54) (0:10.92) (0	:11.84) (0:11.98)	
3 6 MYSTICAL WISDOM 3 67.2 0:10.92 0:25.22 1:23.77 1:09.47 [9] 0:58.55 [9] 0:47.01 [9] 0:35 Jake Toeroek 1400-1200 1200-1000 (0:14.30) (0:10.92) (0:11.54) (0:11.53) (0:10.92) (0:11.54) (0:11.53) (0:10.92) (0:11.54) (0:11.53) (0:10.92) (0:11.54) (0:11.53) (0:10.92) (0:11.54) (0:11.53) (0:10.92) (0:11.54) (0:11.54) (0:11.55) (0:11.55) (0:11.55) (0:11.55) (0:11.55) (0:11.57) (0:11.55) (0:11.57) (0:11.55) (0:11.57) (0:11.55) (0:11.57) (0:11.55) (0:11.55) (0:11.57) (0:11.55) (	55.98 [3] 0:24.08 [3]	+3
Jake Toeroek         1400-1200         1200-1000         (0:14.30)         (0:10.92)         (0:11.54)         (0:11.53)         (0:14.30)           4         10         KISS AND KABOOM         9         67.1         0:11.00         0:24.69         1:23.80         1:10.11 [3]         0:59.11 [3]         0:47.59 [3]         0:36           Teagan Voorham         1400-1200         1200-1000         (0:13.69)         (0:11.00)         (0:11.52)         (0:11.57)         (0:15           5         11         RIKKI RIKKARDO         2         66.5         0:10.96         0:24.93         1:23.81         1:09.84 [5]         0:58.88 [6]         0:47.52 [5]         0:38           Manoel Nunes         1400-1200         1200-1000         (0:13.97)         (0:10.96)         (0:11.36)         (0:11.57)         (0:10.96)           6         8         SEA ROADS         6         67.6         0:10.98         0:24.63         1:23.82         1:10.17 [1]         0:59.19 [2]         0:47.75 [2]         0:36           Kayla Crowther         1400-1200         1200-1000         (0:13.65)         (0:10.98)         (0:11.44)         (0:11.64)         (0:11.64)           7         12         VALIEVA         Data was not able to be tracked for this horse         1:0	:11.90) (0:11.88)	
4       10 KISS AND KABOOM       9       67.1       0:11.00       0:24.69       1:23.80       1:10.11 [3]       0:59.11 [3]       0:47.59 [3]       0:36         Teagan Voorham       1400-1200       1200-1000       (0:13.69)       (0:11.00)       (0:11.52)       (0:11.57)       (0:15.57	35.48 [9] 0:23.69 [8]	+3
Teagan Voorham 1400-1200 1200-1000 (0:13.69) (0:11.00) (0:11.52) (0:11.57) (0:50	:11.79) (0:11.60)	
5       11       RIKKI RIKKARDO       2       66.5       0:10.96       0:24.93       1:23.81       1:09.84 [5]       0:58.88 [6]       0:47.52 [5]       0:35         Manoel Nunes       1400-1200       1200-1000       (0:13.97)       (0:10.96)       (0:11.36)       (0:11.57)       (0:         6       8       SEA ROADS       6       67.6       0:10.98       0:24.63       1:23.82       1:10.17 [1]       0:59.19 [2]       0:47.75 [2]       0:36         Kayla Crowther       1400-1200       1200-1000       (0:13.65)       (0:10.98)       (0:11.44)       (0:11.64)       (0:         7       12       VALIEVA       Data was not able to be tracked for this horse	6.01 [4] 0:24.15 [4]	+1
Manoel Nunes         1400-1200         1200-1000         (0:13.97)         (0:10.96)         (0:11.36)         (0:11.57)         (0:0.10.96)           6         8         SEA ROADS         6         67.6         0:10.98         0:24.63         1:23.82         1:10.17 [1]         0:59.19 [2]         0:47.75 [2]         0:36           Kayla Crowther         1400-1200         1200-1000         (0:13.65)         (0:10.98)         (0:11.44)         (0:11.64)         (0:10.98)           7         12         VALIEVA Dom Tourneur         Data was not able to be tracked for this horse         -:	:11.86) (0:11.82)	
6 8 SEA ROADS 6 67.6 0:10.98 0:24.63 1:23.82 1:10.17 [1] 0:59.19 [2] 0:47.75 [2] 0:36	55.94 [5] 0:23.88 [7]	-1
Kayla Crowther     1400-1200     1200-1000     (0:13.65)     (0:10.98)     (0:11.44)     (0:11.64)     (0:11.64)       7     12     VALIEVA Dom Tourneur     Data was not able to be tracked for this horse     -: <td< td=""><td>:12.06) (0:11.88)</td><td></td></td<>	:12.06) (0:11.88)	
7 12 VALIEVA Dom Tourneur Data was not able to be tracked for this horse -::::::::::::::::::::	6.11 [2] 0:24.29 [2]	-3
7 12 Dom Tourneur tracked for this horse -::	:11.82) (0:11.63)	
Dom Tourneur   tracked for this horse		
	-1,	-:,
Jacob Opperman         1400-1200         1200-1000         (0:14.11)         (0:10.99)         (0:11.48)         (0:11.53)         (0:	55.99 [7] 0:24.30 [5]	+7
	:11.69) (0:11.91)	
9 1 LUDO 4 66.8 0:10.94 0:24.90 1:24.14 1:10.18 [4] 0:59.24 [5] 0:47.63 [6] 0:36	66.18 [6] 0:24.22 [6]	+0
Alan Lai 1400-1200 1200-1000 (0:13.96) (0:10.94) (0:11.61) (0:11.45) (0:	:11.96) (0:11.83)	
10 9 THIBLOS 1 67.2 0:10.92 0:25.21 1:24.68 1:10.39 [8] 0:59.47 [8] 0:48.05 [8] 0:36	6.56 [8] 0:24.51 [9]	-3
Jason Holder 1400-1200 1200-1000 (0:14.28) (0:10.92) (0:11.42) (0:11.49) (0:10.92)	:12.05) (0:11.88)	

Scratched: Synchro (#3), Swiftie Harriet (#13)

Report Created: Sat 01 February 2025 15:00:39 GMT+11 (Note: Timing is based on positional data)

[] Position in running at each section and finish

-:--.- No data available at this section NA No data available

Background shading for fastest section

# Saddle cloth number

DNF Did not finish

**DNT** Did not track





# **Morphettville Parks SA**

Race 3: AIG Security Maiden Plate - 1400m

01 February 2025 - 1:38PM

Track Rating: Good 4, Weather: Fine, Rail Position: True



Section Field Time	s						Overall 1:23.62 (0:13.65)	L1200 1:09.97 (0:10.89)	L1000 0:59.08 (0:11.37)	L800 0:47.71 (0:11.65)	L600 0:36.07 (0:11.84)	L400 0:24.23 (0:11.77)	
Position	#	Horse/Jockey	Barrier	Top Speed [km/h]	Fastest Section	First 400m							Distance Travelled From Winner [m]
11	2	REIGN IN THE CASH	7	66.1	0:11.03	0:25.39	1:24.82	1:10.46 [10]	0:59.43 [10]	0:47.90 [10]	0:36.43 [10]	0:24.62 [10]	+8
		Justin Potter		1400-1200	1200-1000		(0:14.36)	(0:11.03)	(0:11.53)	(0:11.47)	(0:11.81)	(0:11.92)	

Scratched: Synchro (#3), Swiftie Harriet (#13)

Report Created: Sat 01 February 2025 15:00:39 GMT+11 (Note: Timing is based on positional data)

[] Position in running at each section and finish

-:--.- No data available at this section NA No data available

No data available

Background shading for fastest section

# Saddle cloth number

DNF Did not finish

DNT Did not track





# **Morphettville Parks SA**

# Race 3: AIG Security Maiden Plate - 1400m

01 February 2025 - 1:38PM

Track Rating: Good 4, Weather: Fine, Rail Position: True



Section **Field Times**  L200

0:12.45

(0:12.45)

Position			
Ben Price			Distance Travelled Fro Winner [m]
2 7 ROYAL SCRIPTURE     Alana Livesey			
Alana Livesey 1400-1200 1200-1000 (0:12.20)  3 6 MYSTICAL WISDOM 3 67.2 0:10.92 0:25.22 0:12.09 [5] 0.95L  Jake Toeroek 1400-1200 1200-1000 (0:12.09)  4 10 KISS AND KABOOM 9 67.1 0:11.00 0:24.69 0:12.33 [3] 1.16L  Teagan Voorham 1400-1200 1200-1000 (0:12.33)  5 11 RIKKI RIKKARDO 2 66.5 0:10.96 0:24.93 0:12.00 [8] 1.23L  Manoel Nunes 1400-1200 1200-1000 (0:12.00)  6 8 SEA ROADS 6 67.6 0:10.98 0:24.63 0:12.66 [1] 1.28L  Kayla Crowther 1400-1200 1200-1000 (0:12.66)  7 12 VALIEVA Data was not able to be tracked for this horse tracked for this horse  8 4 DISCREETLY BLUE 8 66.8 0:10.99 0:25.10 0:12.39 [6] 3.12L  Jacob Opperman 1400-1200 1200-1000 (0:12.39)  9 1 LUDO 4 66.8 0:10.94 0:24.90 0:12.39 [7] 3.33L			
3 6 MYSTICAL WISDOM 3 67.2 0:10.92 0:25.22 0:12.09 [5] 0.95L  Jake Toeroek 1400-1200 1200-1000 (0:12.09)  4 10 KISS AND KABOOM 9 67.1 0:11.00 0:24.69 0:12.33 [3] 1.16L  Teagan Voorham 1400-1200 1200-1000 (0:12.33)  5 11 RIKKI RIKKARDO 2 66.5 0:10.96 0:24.93 0:12.00 [8] 1.23L  Manoel Nunes 1400-1200 1200-1000 (0:12.00)  6 8 SEA ROADS 6 67.6 0:10.98 0:24.63 0:12.66 [1] 1.28L  Kayla Crowther 1400-1200 1200-1000 (0:12.66)  7 12 VALIEVA Data was not able to be tracked for this horse tracked for this horse  8 4 DISCREETLY BLUE 8 66.8 0:10.99 0:25.10 0:12.39 [6] 3.12L  Jacob Opperman 1400-1200 1200-1000 (0:12.39)  9 1 LUDO 4 66.8 0:10.94 0:24.90 0:12.39 [7] 3.33L			+3
Jake Toeroek         1400-1200         1200-1000         (0:12.09)           4         10 KISS AND KABOOM			
4       10       KISS AND KABOOM Teagan Voorham       9       67.1       0:11.00       0:24.69       0:12.33 [3]       1.16L         5       11       RIKKI RIKKARDO       2       66.5       0:10.96       0:24.93       0:12.00 [8]       1.23L         Manoel Nunes       1400-1200       1200-1000       (0:12.00)         6       8       SEA ROADS Kayla Crowther       6       67.6       0:10.98       0:24.63       0:12.66 [1]       1.28L         Kayla Crowther       1400-1200       1200-1000       (0:12.66)         7       12       VALIEVA Dom Tourneur       Data was not able to be tracked for this horse			+3
Teagan Voorham 1400-1200 1200-1000 (0:12.33)  5 11 RIKKI RIKKARDO 2 66.5 0:10.96 0:24.93 0:12.00 [8] 1.23L  Manoel Nunes 1400-1200 1200-1000 (0:12.00)  6 8 SEA ROADS 6 67.6 0:10.98 0:24.63 0:12.66 [1] 1.28L  Kayla Crowther 1400-1200 1200-1000 (0:12.66)  7 12 VALIEVA Data was not able to be tracked for this horse  8 4 DISCREETLY BLUE 8 66.8 0:10.99 0:25.10 0:12.39 [6] 3.12L  Jacob Opperman 1400-1200 1200-1000 (0:12.39)  9 1 LUDO 4 66.8 0:10.94 0:24.90 0:12.39 [7] 3.33L			
5       11       RIKKI RIKKARDO       2       66.5       0:10.96       0:24.93       0:12.00 [8]       1.23L         Manoel Nunes       1400-1200       1200-1000       (0:12.00)         6       8       SEA ROADS       6       67.6       0:10.98       0:24.63       0:12.66 [1]       1.28L         Kayla Crowther       1400-1200       1200-1000       (0:12.66)         7       12       VALIEVA Dom Tourneur       Data was not able to be tracked for this horse       -:			+1
Manoel Nunes			
6 8 SEA ROADS     Kayla Crowther			-1
Kayla Crowther     1400-1200     1200-1000     (0:12.66)       7     12     VALIEVA Data was not able to be tracked for this horse			
7     VALIEVA     Data was not able to be tracked for this horse       8     4     DISCREETLY BLUE Jacob Opperman     8     66.8     0:10.99     0:25.10     0:12.39 [6]     3.12L       9     1     LUDO     4     66.8     0:10.94     0:24.90     0:12.39 [7]     3.33L			-3
7 12 Dom Tourneur tracked for this horse 5 5 5 5 5 5 5 5 5 5 5 5 5 5 5 5 5 5 5		 	
Dom Tourneur   tracked for this horse	-;,	 -0,	-;,
Jacob Opperman         1400-1200         1200-1000         (0:12.39)           9         1         LUDO         4         66.8         0:10.94         0:24.90         0:12.39 [7]         3.33L		 	
9 1 LUDO 4 66.8 0:10.94 0:24.90 0:12.39 [7] 3.33L			+7
Alan Lai 1400-1200 1200-1000 (0:12.39)			+0
10 9 THIBLOS 1 67.2 0:10.92 0:25.21 0:12.63 [9] 6.86L			-3
Jason Holder 1400-1200 1200-1000 (0:12.63)			

Scratched: Synchro (#3), Swiftie Harriet (#13)

Report Created: Sat 01 February 2025 15:00:39 GMT+11 (Note: Timing is based on positional data)

Position in running at each section and finish

-:--- No data available at this section No data available

NA

Background shading for fastest section

Saddle cloth number **DNF** Did not finish **DNT** Did not track





# **Morphettville Parks SA**

Race 3: AIG Security Maiden Plate - 1400m

01 February 2025 - 1:38PM

Track Rating: Good 4, Weather: Fine, Rail Position: True



Section **Field Times** 

L200 0:12.45 (0:12.45)

Margin Distance

Position	#	Horse/Jockey	Barrier	Top Speed [km/h]	Fastest Section	First 400m		Margin			Distance Travelled From Winner [m]
11	2	REIGN IN THE CASH	7	66.1	0:11.03	0:25.39	0:12.70 [10]	7.75L			+8
		Justin Potter		1400-1200	1200-1000		(0:12.70)				

Scratched: Synchro (#3), Swiftie Harriet (#13)

Report Created: Sat 01 February 2025 15:00:39 GMT+11 (Note: Timing is based on positional data)

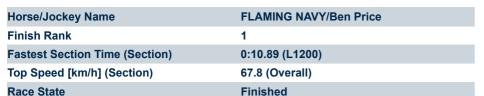
Position in running at each section and finish -:--- No data available at this section

No data available NA

Background shading for fastest section

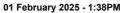
Saddle cloth number **DNF** Did not finish **DNT** Did not track







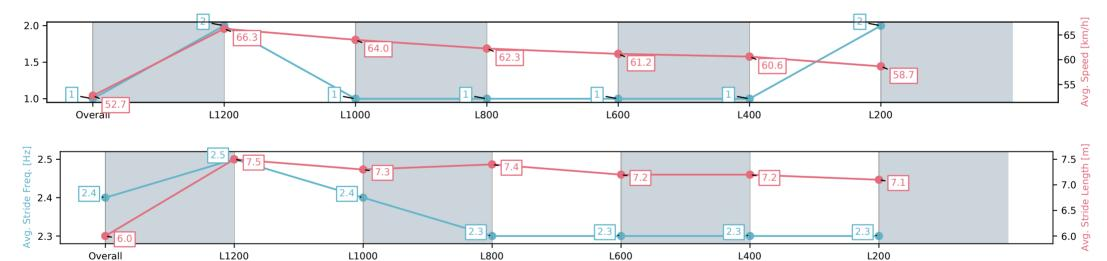
Race 3: AIG Security Maiden Plate - 1400m



Track Rating: Good 4, Weather: Fine, Rail Position: True



Section	Overall	L1200	L1000	L800	L600	L400	L200
Section Times	1:23.62[1] (0:13.65)	1:09.97[2] (0:10.89)	0:59.08[1] (0:11.36)	0:47.72[1] (0:11.65)	0:36.07[1] (0:11.84)	0:24.23[1] (0:11.98)	0:12.25[2] (0:12.25)
Average Speed [km/h]	52.7	66.3	64.0	62.3	61.2	60.6	58.7
Top Speed [km/h]	66.1	67.8	65.3	63.6	61.9	61.5	61.0
Avg. Dist. to Rail [m]	8.2	3.6	1.9	1.3	2.1	3.1	3.8
Avg. Stride Freq. [Hz]	2.4	2.5	2.4	2.3	2.3	2.3	2.3
Avg. Stride Length [m]	6.0	7.5	7.3	7.4	7.2	7.2	7.1





[] Ranking at each section and finish

:--.- No data available at this section



Horse/Jockey Name	ROYAL SCRIPTURE/Alana Livesey
Finish Rank	2
Fastest Section Time (Section)	0:10.86 (L1200)
Top Speed [km/h] (Section)	67.1 (Overall)
Race State	Finished



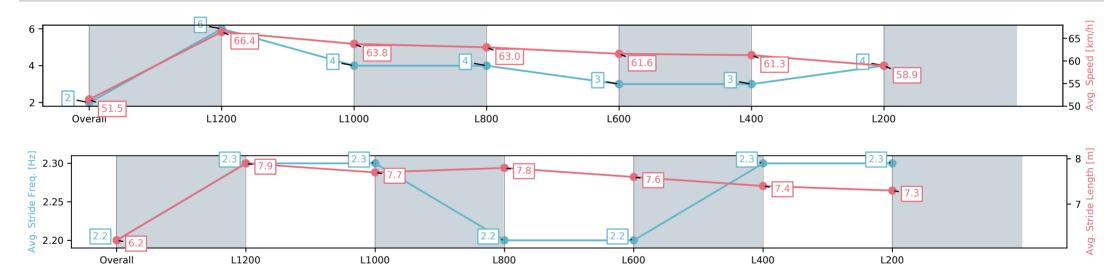
Race 3: AIG Security Maiden Plate - 1400m

01 February 2025 - 1:38PM

Track Rating: Good 4, Weather: Fine, Rail Position: True



Section	Overall	L1200	L1000	L800	L600	L400	L200
Section Times	1:23.73[2] (0:14.01)	1:09.72[6] (0:10.86)	0:58.86[4] (0:11.39)	0:47.47[4] (0:11.49)	0:35.98[3] (0:11.90)	0:24.08[3] (0:11.88)	0:12.20[4] (0:12.20)
Average Speed [km/h]	51.5	66.4	63.8	63.0	61.6	61.3	58.9
Top Speed [km/h]	65.7	67.1	65.8	64.4	62.4	62.0	62.1
Avg. Dist. to Rail [m]	4.5	2.7	1.9	1.4	3.3	4.7	5.9
Avg. Stride Freq. [Hz]	2.2	2.3	2.3	2.2	2.2	2.3	2.3
Avg. Stride Length [m]	6.2	7.9	7.7	7.8	7.6	7.4	7.3

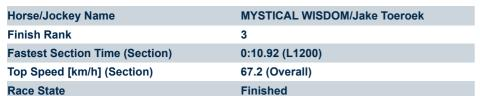




] Ranking at each section and finish

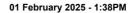
:--.- No data available at this section

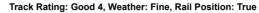






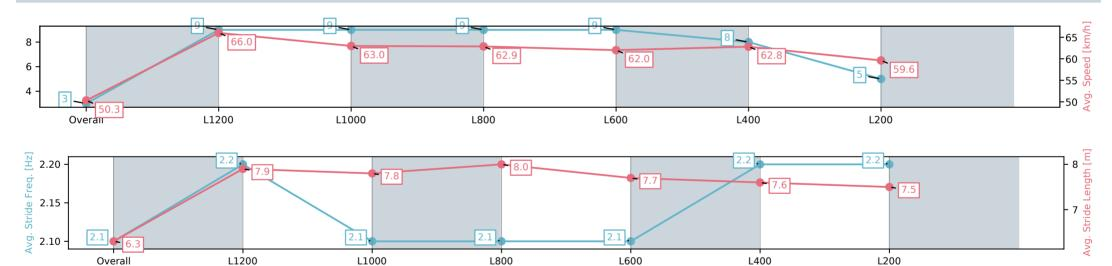
Race 3: AIG Security Maiden Plate - 1400m







Section	Overall	L1200	L1000	L800	L600	L400	L200
Section Times	1:23.77[3] (0:14.30)	1:09.47[9] (0:10.92)	0:58.55[9] (0:11.54)	0:47.01[9] (0:11.53)	0:35.48[9] (0:11.79)	0:23.69[8] (0:11.60)	0:12.09[5] (0:12.09)
Average Speed [km/h]	50.3	66.0	63.0	62.9	62.0	62.8	59.6
Top Speed [km/h]	65.3	67.2	64.5	63.8	62.8	63.5	63.0
Avg. Dist. to Rail [m]	3.2	2.4	2.0	1.9	3.1	5.5	7.3
Avg. Stride Freq. [Hz]	2.1	2.2	2.1	2.1	2.1	2.2	2.2
Avg. Stride Length [m]	6.3	7.9	7.8	8.0	7.7	7.6	7.5





Ranking at each section and finish

Overall

No data available at this section

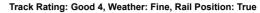


Horse/Jockey Name	KISS AND KABOOM/Teagan Voorham
Finish Rank	4
Fastest Section Time (Section)	0:11.00 (L1200)
Top Speed [km/h] (Section)	67.1 (Overall)
Race State	Finished



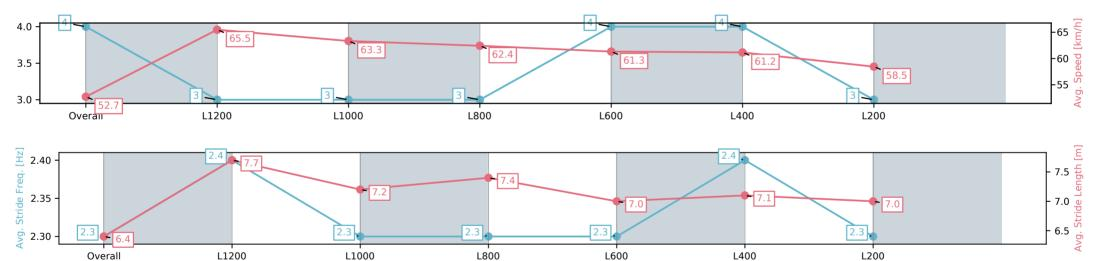
Race 3: AIG Security Maiden Plate - 1400m

01 February 2025 - 1:38PM





Section	Overall	L1200	L1000	L800	L600	L400	L200
Section Times	1:23.80[4] (0:13.69)	1:10.11[3] (0:11.00)	0:59.11[3] (0:11.52)	0:47.59[3] (0:11.57)	0:36.01[4] (0:11.86)	0:24.15[4] (0:11.82)	0:12.33[3] (0:12.33)
Average Speed [km/h]	52.7	65.5	63.3	62.4	61.3	61.2	58.5
Top Speed [km/h]	66.7	67.1	64.8	64.3	62.0	62.3	61.3
Avg. Dist. to Rail [m]	7.3	2.9	2.6	1.7	1.9	1.9	2.1
Avg. Stride Freq. [Hz]	2.3	2.4	2.3	2.3	2.3	2.4	2.3
Avg. Stride Length [m]	6.4	7.7	7.2	7.4	7.0	7.1	7.0

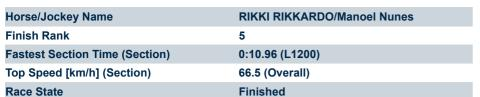




] Ranking at each section and finish

:--.- No data available at this section

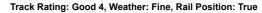






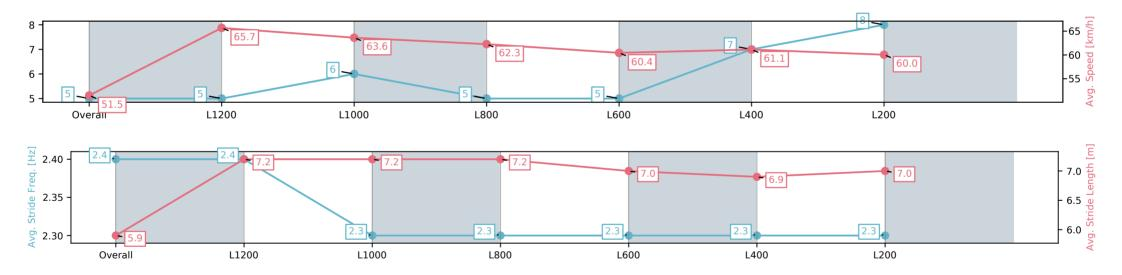
Race 3: AIG Security Maiden Plate - 1400m

01 February 2025 - 1:38PM





Section	Overall	L1200	L1000	L800	L600	L400	L200
Section Times	1:23.81[5] (0:13.97)	1:09.84[5] (0:10.96)	0:58.88[6] (0:11.36)	0:47.52[5] (0:11.57)	0:35.94[5] (0:12.06)	0:23.88[7] (0:11.88)	0:12.00[8] (0:12.00)
Average Speed [km/h]	51.5	65.7	63.6	62.3	60.4	61.1	60.0
Top Speed [km/h]	65.9	66.5	64.9	63.5	61.7	63.1	63.1
Avg. Dist. to Rail [m]	0.8	0.2	0.7	0.5	2.4	2.8	4.0
Avg. Stride Freq. [Hz]	2.4	2.4	2.3	2.3	2.3	2.3	2.3
Avg. Stride Length [m]	5.9	7.2	7.2	7.2	7.0	6.9	7.0

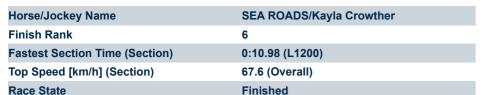




[] Ranking at each section and finish

:--.- No data available at this section







Race 3: AIG Security Maiden Plate - 1400m

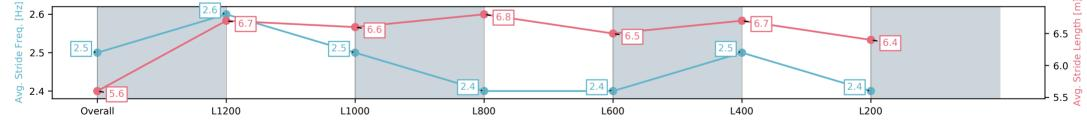
01 February 2025 - 1:38PM

Track Rating: Good 4, Weather: Fine, Rail Position: True



Section	Overall	L1200	L1000	L800	L600	L400	L200
Section Times	1:23.82[6] (0:13.65)	1:10.17[1] (0:10.98)	0:59.19[2] (0:11.44)	0:47.75[2] (0:11.64)	0:36.11[2] (0:11.82)	0:24.29[2] (0:11.63)	0:12.66[1] (0:12.66)
Average Speed [km/h]	52.8	65.6	63.5	62.0	61.1	62.1	56.8
Top Speed [km/h]	67.6	67.1	64.5	63.0	63.0	64.0	60.4
Avg. Dist. to Rail [m]	5.7	1.9	1.5	1.1	1.1	1.1	1.1
Avg. Stride Freq. [Hz]	2.5	2.6	2.5	2.4	2.4	2.5	2.4
Avg. Stride Length [m]	5.6	6.7	6.6	6.8	6.5	6.7	6.4



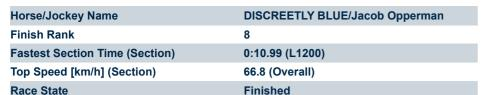




Ranking at each section and finish

:--.- No data available at this section

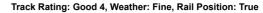






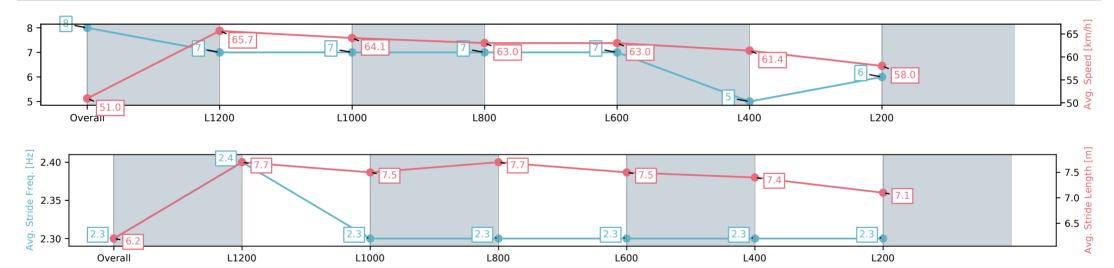
Race 3: AIG Security Maiden Plate - 1400m

01 February 2025 - 1:38PM





Section	Overall	L1200	L1000	L800	L600	L400	L200
Section Times	1:24.10[8] (0:14.11)	1:09.99[7] (0:10.99)	0:59.00[7] (0:11.48)	0:47.52[7] (0:11.53)	0:35.99[7] (0:11.69)	0:24.30[5] (0:11.91)	0:12.39[6] (0:12.39)
Average Speed [km/h]	51.0	65.7	64.1	63.0	63.0	61.4	58.0
Top Speed [km/h]	64.2	66.8	65.5	64.0	64.3	62.3	60.8
Avg. Dist. to Rail [m]	6.4	3.1	4.2	3.2	4.5	6.0	7.5
Avg. Stride Freq. [Hz]	2.3	2.4	2.3	2.3	2.3	2.3	2.3
Avg. Stride Length [m]	6.2	7.7	7.5	7.7	7.5	7.4	7.1





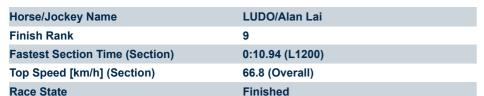
Ranking at each section and finish

:--.- No data available at this section

NA No data available




Page 11/14





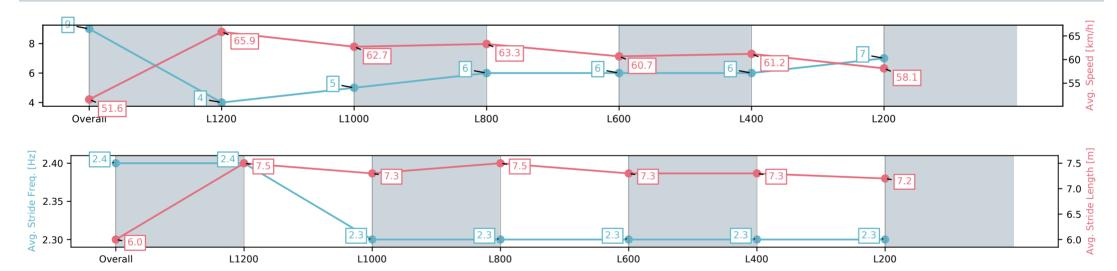
Race 3: AIG Security Maiden Plate - 1400m



Track Rating: Good 4, Weather: Fine, Rail Position: True



Section	Overall	L1200	L1000	L800	L600	L400	L200
Section Times	1:24.14[9] (0:13.96)	1:10.18[4] (0:10.94)	0:59.24[5] (0:11.61)	0:47.63[6] (0:11.45)	0:36.18[6] (0:11.96)	0:24.22[6] (0:11.83)	0:12.39[7] (0:12.39)
Average Speed [km/h]	51.6	65.9	62.7	63.3	60.7	61.2	58.1
Top Speed [km/h]	66.2	66.8	65.0	64.4	61.4	62.2	61.8
Avg. Dist. to Rail [m]	3.7	2.1	2.4	1.1	1.8	2.6	3.6
Avg. Stride Freq. [Hz]	2.4	2.4	2.3	2.3	2.3	2.3	2.3
Avg. Stride Length [m]	6.0	7.5	7.3	7.5	7.3	7.3	7.2

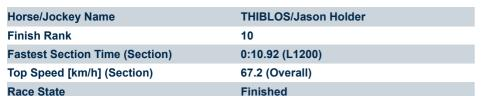




Ranking at each section and finish

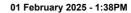
:--.- No data available at this section







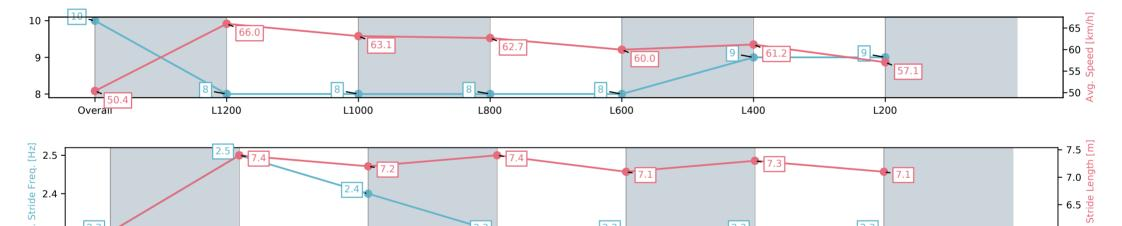
Race 3: AIG Security Maiden Plate - 1400m



Track Rating: Good 4, Weather: Fine, Rail Position: True



Section	Overall	L1200	L1000	L800	L600	L400	L200
Section Times	1:24.68[10] (0:14.28)	1:10.39[8] (0:10.92)	0:59.47[8] (0:11.42)	0:48.05[8] (0:11.49)	0:36.56[8] (0:12.05)	0:24.51[9] (0:11.88)	0:12.63[9] (0:12.63)
Average Speed [km/h]	50.4	66.0	63.1	62.7	60.0	61.2	57.1
Top Speed [km/h]	65.9	67.2	64.2	63.4	60.9	61.8	61.0
Avg. Dist. to Rail [m]	1.5	0.8	0.5	0.2	1.1	5.0	8.2
Avg. Stride Freq. [Hz]	2.3	2.5	2.4	2.3	2.3	2.3	2.3
Avg. Stride Length [m]	6.0	7.4	7.2	7.4	7.1	7.3	7.1



L600

L400

L800



L1200

L1000

[] Ranking at each section and finish

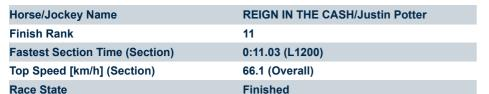
:--.- No data available at this section

Overall

NA No data available




L200





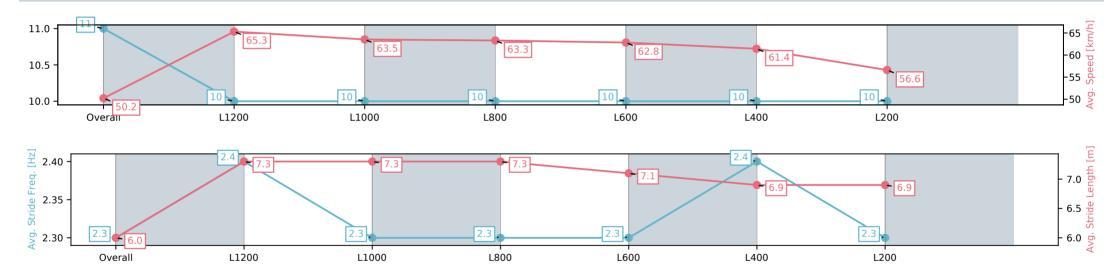
Race 3: AIG Security Maiden Plate - 1400m

01 February 2025 - 1:38PM





Section	Overall	L1200	L1000	L800	L600	L400	L200
Section Times	1:24.82[11] (0:14.36)	1:10.46[10] (0:11.03)	0:59.43[10] (0:11.53)	0:47.90[10] (0:11.47)	0:36.43[10] (0:11.81)	0:24.62[10] (0:11.92)	0:12.70[10] (0:12.70)
Average Speed [km/h]	50.2	65.3	63.5	63.3	62.8	61.4	56.6
Top Speed [km/h]	64.1	66.1	64.8	64.4	63.9	62.3	60.8
Avg. Dist. to Rail [m]	5.9	3.2	3.3	3.4	5.4	7.8	10.1
Avg. Stride Freq. [Hz]	2.3	2.4	2.3	2.3	2.3	2.4	2.3
Avg. Stride Length [m]	6.0	7.3	7.3	7.3	7.1	6.9	6.9





Ranking at each section and finish

:--.- No data available at this section

